


ATLASOFTHE UNIVERSED EDITION

SIR PATRICK MOORE

The best introduction to astronomy The Journal of the British Astronomical Association





ATLASOF THE UNIVERSE

REVISED EDITION SIR PATRICK MOORE

FOREWORD BY PROFESSOR SIR ARNOLD WOLFENDALE, FRS ASTRONOMER ROYAL 1991-94

Contents

- 7 Foreword by
- Professor Sir Arnold Wolfendale, FRS
- 9 Introduction by Sir Patrick Moore

10 EXPLORING THE UNIVERSE


- **12** Astronomy through the Ages
- **14** Telescopes and the Stars
- **16** Observatories of the World
- **18** Great Telescopes
- 20 Invisible Astronomy
- 22 Rockets into Space
- 24 Satellites and Space Probes
- 26 Man in Space
- **28** Space Stations
- 30 The Hubble Space Telescope



32 THE SOLAR SYSTEM

- **34** The Sun's Family
- 36 The Earth in the Solar System
- **38** The Earth as a Planet
- **40** The Earth's Atmosphere and Magnetosphere
- 42 The Earth–Moon System
- **44** Features of the Moon
- **46** Lunar Landscapes
- 48 The Far Side of the Moon
- 50 Missions to the Moon
- 52 Clementine and Prospector
- 54 The Moon: First Quadrant
- 56 The Moon: Second Quadrant
- 58 The Moon: Third Quadrant
- 60 The Moon: Fourth Quadrant
- **62** Movements of the Planets
- 64 Mercury
- **66** Features of Mercury
- 68 Map of Mercury
- 70 Venus
- 72 Mapping Venus
- 74 The Magellan Mission

- 76 Mars
- **78** Missions to Mars
- **80** Satellites of Mars
- 82 Map of Mars
- **84** Hubble Views of Mars
- **85** Mars from Global Surveyor
- 86 The Search for Life on Mars
- 88 The Pathfinder Mission
- **89** Spirit and Opportunity
 - 90 Asteroids
 - **92** Exceptional Asteroids
- 94 Jupiter
- 96 The Changing Face of Jupiter
- 98 Missions to Jupiter
- **100** Impacts on Jupiter
- **102** Satellites of Jupiter
- 104 The Galilean Satellites from Galileo
- 106 Maps of Jupiter's Satellites
- 108 Saturn
- **IIO** Rings of Saturn
- **112** Details of Saturn's Rings
- **114** Missions to Saturn
- **116** Satellites of Saturn
- **118** Maps of Saturn's Icy Satellites
- 120 Titan
- 122 Uranus
- **124** Missions to Uranus
- **126** Satellites of Uranus
- **128** Maps of the Satellites of Uranus
- 130 Neptune
- **132** Satellites of Neptune
- 134 Pluto
- **136** The Surface of Pluto
- 137 Boundaries of the Solar System
- 138 Comets
- 139 Short-period Comets
- 140 Halley's Comet
- **142** Great Comets
- 144 Millennium Comets
- 146 Meteors
- **148** Meteorites
- **150** Meteorite Craters



This new edition 2005

2-4 Heron Quays, London E14 4JP

© 1994, 2003, 2005 Philip's

a division of Octopus Publishing Group Ltd,

First published in 1994

by Philip's

A CIP catalogue record for this book is available from the British Library.

ISBN-13 978-0-540-08791-4 ISBN-10 0-540-08791-2

All rights reserved. Apart from any fair dealing for the purpose of private study, research, criticism or review, as permitted under the Copyright, Designs and Patents Act, 1988, no part of this publication may be reproduced, stored in a retrieval system, or transmitted in any form or by any means, electronic, electrical, chemical, mechanical, optical, photocopying, recording, or otherwise, without prior written permission. All enquiries should be addressed to the Publisher.

Printed in Spain


Details of other Philip's titles and services can be found on our website at: www.philips-maps.co.uk

HALF-TITLE PAGE: Star formation is taking place in the spiral galaxy NGC 6946, also known as the 'Fireworks Galaxy'.

OPPOSITE TITLE PAGE: The centre of the massive galaxy cluster Abell 1689, photographed by the Hubble Space Telescope.

152 THE SUN

- 154 Our Star: the Sun
- **156** The Surface of the Sun
- **158** The Solar Spectrum
- **160** Eclipses of the Sun
- **162** The Sun in Action



164 THE STARS

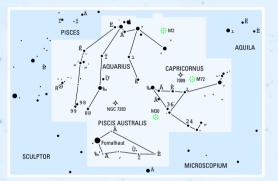
- **166** Introduction to the Stars
- 168 The Celestial Sphere
- 170 Distances and Movement of the Stars
- **172** Different Types of Stars
- **174** The Lives of the Stars
- **176** Double Stars
- **178** Variable Stars
- 180 Novae
- 182 Supernovae
- **184** Black Holes
- **186** Stellar Clusters
- 188 Nebulae
- 190 Views from the Very Large Telescope



- 192 THE UNIVERSE
- 194 The Structure of the Universe
- 196 Our Galaxy
- **198** The Local Group of Galaxies
- **200** The Outer Galaxies
- 202 Quasars
- 204 The Expanding Universe
- **206** The Early Universe
- **208** Life in the Universe

210 STAR MAPS

- **212** Whole Sky Maps
- 214 Seasonal Charts: North
- 216 Seasonal Charts: South
- 218 Ursa Major, Canes Venatici, Leo Minor
- **220** Ursa Minor, Draco
- 222 Cassiopeia, Cepheus, Camelopardalis, Lacerta
- 224 Boötes, Corona Borealis, Coma Berenices
- 226 Leo, Cancer, Sextans
- 228 Virgo, Libra
- 230 Hydra, Corvus, Crater
- 232 Lyra, Cygnus, Aquila, Scutum, Sagitta, Vulpecula, Delphinus, Equuleus
- 234 Hercules
- 236 Ophiuchus, Serpens
- 238 Scorpius, Sagittarius, Corona Australis
- 240 Andromeda, Triangulum, Aries, Perseus
- 242 Pegasus, Pisces



- 244 Capricornus, Aquarius, Piscis Australis
- 246 Cetus, Eridanus (northern), Fornax
- 248 Orion, Canis Major, Canis Minor, Monoceros, Lepus, Columba
- 250 Taurus, Gemini
- 252 Auriga, Lynx
- 254 Carina, Vela, Pyxis, Antlia, Pictor, Volans, Puppis
- **256** Centaurus, Crux Australis, Triangulum Australe, Circinus, Ara, Telescopium, Norma, Lupus
- **258** Grus, Phoenix, Tucana, Pavo, Indus, Microscopium, Sculptor
- **260** Eridanus (southern), Horologium, Caelum, Dorado, Reticulum, Hydrus, Mensa, Chamaeleon, Musca, Apus, Octans

262 THE PRACTICAL ASTRONOMER

- 264 The Beginner's Guide to the Sky
- **266** Choosing a Telescope
- **268** Home Observatories
- 270 Glossary
- 280 Index
- 288 Acknowledgements



Foreword

f there is a field of human enquiry that is pre-eminent in exciting mankind it is surely astronomy. What is out there in the cosmos? How did the universe start? Where is it heading? What will be the fate of the Earth? Is anyone else out there – and if so, how should we react to them? These are some of the great questions that we should all like to have answered. Of course, practising astronomers are involved in solving small parts of these puzzles, but most people – and the many amateur astronomers lead the way – provide considerable stimulus by their interest.

This *Atlas of the Universe*, relating as it does to all these questions, attempts the impossible – and succeeds! Not only does it contain, as its name implies, maps of the heavens, but it covers a wealth of related detail, all fascinating material which will provide excitement, and knowledge, for readers of all ages.

Just as the universe has evolved and, on a very much shorter time scale, mankind's knowledge of it, so has this particular *Atlas*. The first edition was written in 1970 and the most recent in 2005. As we have seen, progress in astronomy has been rapid and dramatic. Thus, the new *Atlas* contains maps and data from the very latest space probes and the increasingly complex ground-based telescopes. The information is not in an indigestible form, however. Patrick Moore – a master in the art of synthesis and simplification, yet without compromising on accuracy – has marshalled everything magnificently, with the result that the book is a work of art as well as a work of science.

I recommend this *Atlas* to all who have an interest in the heavens – and in our own place in it.

Jar Wolfendel.

PROFESSOR SIR ARNOLD WOLFENDALE, FRS ASTRONOMER ROYAL, 1991–94

The Trifid Nebula (M20), in the constellation of Sagittarius, is an emission and reflection nebula. The reddish emission nebula is split by three dark dust lanes, which give it its popular name.



Introduction

When I wrote the first edition of *The Atlas of the Universe*, in 1970, the great astronomical revolution was just beginning. Electronic devices had started to take over from photographic plates, and computers had become a real force even though they were very crude compared with those of today. Space research was in full swing: men had already landed on the Moon, probes had been sent out to the nearer planets, and the first astronomical observatories were in orbit round the Earth.

Since then a great deal has happened. Great new telescopes have been built, allowing us to explore the far reaches of the universe; new theories have forced us to change or even abandon many of the older ideas, even if we have yet to solve fundamental problems such as that of the origin of the universe itself.

The progress of space research has been less smooth. There have been spectacular triumphs, but also some serious setbacks. However, there is one very encouraging note; all nations are working together in space, and the International Space Station now orbiting the Earth really is completely international.

Undoubtedly there will be further problems during the next few decades, but all in all the outlook remains bright. There are still people who question the value of the space programmes, but the cost of a planetary probe does not seem excessive when compared with that of, say, a nuclear submarine, and there are many benefits to mankind: for example, medical research is now closely linked with astronautics.

There is a major difference between this *Atlas* and others. We are used to the superb, highly coloured images produced by the world's greatest telescopes, but in general the colours are added to help in scientific analysis. Obviously I have included some of these falsecolour pictures here, but I have concentrated upon things which can actually be seen by an observer who is adequately equipped. This is not always possible, but I have kept to my rule as far as I can.

Since the previous edition, in 2003, much has happened, and for this latest edition I have made further amendments; I hope we are now up to date to May 2005.

Patriok Mook

PATRICK MOORE

< Interacting galaxies in

the constellation of Pavo. The barred spiral galaxy NGC 6872 is accompanied by the smaller galaxy IC 4970 (above centre). The bluish objects in the upper left spiral arm of NGC 6872 are regions of star formation. Other fainter galaxies can also be seen in the image.



Exploring the Universe

Space walk: Michael
 Gernhardt during his
 extravehicular activity on
 16 September 1995. Space
 Shuttle Endeavour can be
 seen reflected in his visor.
 Gernhardt is attached to the
 Shuttle's remote manipulator
 system. The cube that can be
 seen towards the right
 monitors the temperature.

Astronomy through the Ages

A stronomy is certainly the oldest of all the sciences. Our remote cave-dwelling ancestors must have looked up into the sky and marvelled at what they saw there, but they can have had no idea what the universe is really like, or how vast it is. It was natural for them to believe that the Earth is flat, with the sky revolving round it once a day carrying the Sun, the Moon and the stars.

Early civilizations in China, Egypt and the Middle East divided the stars up into groups or constellations, and recorded spectacular phenomena such as comets and eclipses; a Chinese observation of a conjunction of five bright planets may date back as far as 2449 BC. Probably the earliest reasonably good calendars were drawn up by the Egyptians. They paid great attention to the star Sirius (which they called Sothis), because its 'heliacal rising', or date when it could first be seen in the dawn sky, gave a reliable clue as to the annual flooding of the Nile, upon which the whole Egyptian economy depended. And, of course, there is no doubt that the Pyramids are astronomically aligned.

The first really major advances came with the Greeks. The first of the great philosophers, Thales of Miletus, was born around 624 BC. A clear distinction was drawn between the stars, which seem to stay in the same positions relative to each other, and the 'wanderers' or planets, which shift slowly about from one constellation to another. Aristotle, who lived from around 384 to 325 BC, gave the first practical proofs that the Earth is a globe, and in 270 BC Eratosthenes of Cyrene measured the size of the globe with remarkable accuracy. The value he gave was much better than that used by Christopher Columbus on his voyage of discovery so many centuries later.

The next step would have been to relegate the Earth to the status of a mere planet, moving round the Sun in a period of one year. Around 280 BC one philosopher, Aristarchus of Samos, was bold enough to champion this idea, but he could give no firm proof, and found few supporters. The later Greeks went back to the theory of a

central Earth. Ptolemy of Alexandria, last of the great astronomers of Classical times, brought the Earth-centred theory to its highest state of perfection. He maintained that all paths or orbits must be circular, because the circle is the 'perfect' form, but to account for the observed movements of the planets he was forced to develop a very cumbersome system; a planet moved in a small circle or epicycle, the centre of which – the deferent – itself moved round the Earth in a perfect circle. Fortunately, Ptolemy's great work, the *Almagest*, has come down to us by way of its Arab translation.

Ptolemy died in or about the year AD 180. There followed a long period of stagnation, though there was one important development; in AD 570 Isidorus, Bishop of Seville, was the first to distinguish between true astronomy and the pseudo-science of astrology (which still survives, even though no intelligent person can take it seriously).

The revival of astronomy at the end of the Dark Ages was due to the Arabs. In 813 Al Ma'mun founded the Baghdad school, and during the next few centuries excellent star catalogues were drawn up. In 1433 Ulugh Beigh, grandson of the Oriental conqueror Tamerlane, set up an elaborate observatory at Samarkand, but with his murder, in 1449, the Baghdad school of astronomy came to an end.

The first serious challenge to the Ptolemaic theory came in 1543 with the publication of a book by the Polish churchman Mikołaj Kopernik, better known by his Latinized name Copernicus. He realized the clumsiness and artificial nature of the old theory could be removed simply by taking the Earth away from its proud central position and putting the Sun there. He also knew there would be violent opposition from the Church, and he was wise enough to withhold publication of his book until the end of his life. His fears were well founded; Copernican theory was condemned as heresy, and Copernicus' book, *De Revolutionibus Orbium Coelestium (Concerning the Revolutions of the Celestial Orbs)* was placed on the Papal Index. It remained there until 1835.

> An orrery, made in 1790; the name commemorates the Earl of Cork and Orrery, for whom the first orrery was made. The Sun is represented by a brass ball in the centre. Around it move the three innermost planets, Mercury, Venus and the Earth; an ingenious system of gears makes the planets move round the Sun in the correct relative periods, though not at the correct relative distances. The Moon's orbit round the Earth is inclined at the correct angle. When the mechanism is moved, by turning a handle, the planets revolve round the Sun and the Moon revolves round the Earth. The Zodiacal signs are shown around the edge of the disk.

▲ Copernicus – the Latinized name of Mikołaj Kopernik, the Polish churchman whose book, De Revolutionibus Orbium Coelestium, published in 1543, revived the theory that the Earth is a planet moving round the Sun.

▲ Galileo Galilei, the pioneer telescopic observer, was also the real founder of the science of experimental mechanics. He lived from 1564 to 1642; in 1633 he was brought to trial, and condemned for daring to teach the Copernican theory. The Church finally pardoned him – in 1992!

▲ Isaac Newton (1643–1727), whose book the Principia, published in 1687, has been described as the 'greatest mental effort ever made by one man', and marked the true beginning of the modern phase of astronomy. Ironically, the next character in the story, the Danish astronomer Tycho Brahe, was no Copernican. He believed in a central Earth, but he was a superbly accurate observer who produced a star catalogue which was much better than anything compiled before. He also measured the positions of the planets, particularly Mars. When he died, in 1601, his work came into the possession of his last assistant, the German mathematician Johannes Kepler. Kepler had implicit faith in Tycho's observations, and used them to show that the Earth and the planets do indeed move round the Sun – not in circles, but in ellipses.

Kepler's Laws of Planetary Motion may be said to mark the beginning of modern-type astronomy. The first two Laws were published in 1609, though the change in outlook was not really complete until the publication of Isaac Newton's *Principia* almost 80 years later. Meanwhile, the first telescopes had been turned towards the sky.

> ◄ The Ptolemaic theory – the Earth lies in the centre of the universe, with the Sun, Moon, planets and stars moving round it in circular orbits. Ptolemy assumed that each planet moved in a small circle or epicycle, the centre of which – the deferent – itself moved round the Earth in a perfect circle.

The Copernican theory

 placing the Sun in the centre removed many of the difficulties of the Ptolemaic theory, but Copernicus kept the idea of circular orbits, and was even reduced to bringing back epicycles.

Stonehenge is probably the most famous of all 'stone circles' It stands on Salisbury Plain, and is a well-known tourist attraction! Contrary to popular belief, it has nothing to do with the Druids; its precise function is still a matter for debate, but it is certainly aligned astronomically. It has, of course, been partially ruined, but enough remains to show what it must originally have looked like.

▲ The Tychonic theory –

Tycho Brahe retained the Earth in the central position, but assumed that the other planets moved round the Sun. In effect this was a rather uneasy compromise, which convinced comparatively few people. Tycho adopted it because although he realized that the Ptolemaic theory was unsatisfactory, he could not bring himself to believe that the Earth was anything but of supreme importance.

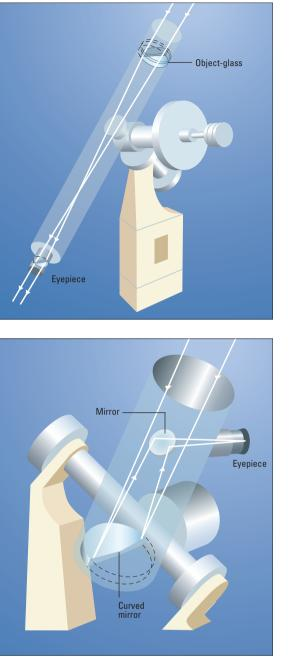
▲ Kepler's Laws:

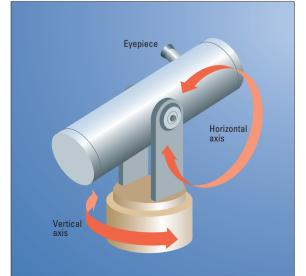
Law 1 A planet moves in an ellipse; the Sun is one focus, while the other is empty. Law 2 The radius vector – the line joining the centre of the planet to that of the Sun – sweeps out equal areas in equal times (a planet moves fastest when closest in). Law 3 For any planet, the square of the revolution period (p) is proportional to the cube of the planet's mean distance from the Sun (a). Once the distance of any planet is known, its period can be calculated, or vice versa. Kepler's Laws make it possible to draw up a scale model of the Solar System; only one absolute distance has to be known, and the rest can then be calculated.

Telescopes and the Stars

▶ Principle of the refractor. The light from the object under observation passes through a glass lens (or combination of lenses), known as an object-glass or objective. The rays are brought to a focus, where the image is enlarged by a second lens, known as the eyepiece or ocular.

▶ Principle of the Newtonian reflector. The light passes down an open tube and falls upon a curved mirror. The light is then sent back up the tube on to a smaller, flat mirror placed at an angle of 45°; the flat directs the rays on to the side of the tube, where they are brought to focus and the image is magnified by an eyepiece.





◄ The altazimuth mounting. The telescope can move freely in either altitude (up and down) or azimuth (east to west). This involves making constant adjustments in both senses, though today modern computers make altazimuth mountings practicable for very large telescopes.

► The equatorial mounting.

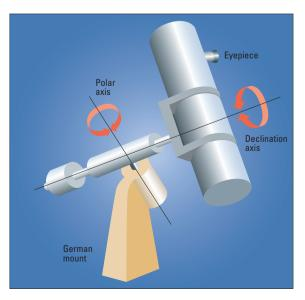
The telescope is mounted upon an axis directed towards the celestial pole, so that when the telescope is moved in azimuth the up-or-down motion looks after itself. Until recently all large telescopes were equatorially mounted. N obody can be sure just when telescopes were invented, but there is strong evidence that Leonard Digges, in England, built a workable telescope in or around the year 1550. Apparently it used both a lens and a mirror; we do not know exactly what it looked like, and there is no firm evidence that it was ever turned skywards.

The first telescopes of which we have definite knowledge date back to 1608, and came from Holland. During 1609 Thomas Harriot, one-time tutor to Sir Walter Raleigh, drew a telescopic map of the Moon which shows recognizable features, but the first systematic observations were made from 1610 by Galileo Galilei, in Italy. Galileo made his own telescopes, the most powerful of which magnified 30 times, and used them to make spectacular discoveries; he saw the mountains and craters of the Moon, the phases of Venus, the satellites of Jupiter, spots on the Sun and the countless stars of the Milky Way. Everything he found confirmed his belief that Copernicus had been absolutely right in positioning the Sun in the centre of the planetary system - for which he was accused of heresy, brought to trial in Rome, and forced into a hollow and completely meaningless recantation of the Copernican theory.

These early 17th-century telescopes were refractors. The light is collected by a glass lens known as an objective or object-glass; the rays of light are brought together, and an image is formed at the focus, where it can be magnified by a second lens termed an eyepiece.

Light is a wave-motion, and a beam of white light is a mixture of all the colours of the rainbow. A lens bends the different wavelengths unequally, and this results in false colour; an object such as a star is surrounded by gaudy rings which may look pretty, but are certainly unwanted. To reduce this false colour, early refractors were made with very long focal length, so that it was sometimes necessary to fix the object-glass to a mast. Instruments of this kind were extremely awkward to use, and it is surprising that so many discoveries were made with them. A modern objective is made up of several lenses, fitted together and made up of different types of glass, the faults of which tend to cancel each other out.

Isaac Newton adopted a different system, and in 1671 he presented the first reflector to the Royal Society of London. Here there is no object-glass; the light passes down an open tube and falls upon a curved mirror, which reflects the light back up the tube on to a smaller, flat mirror inclined at 45 degrees. The inclined mirror reflects



the light to the side of the tube, where an image is formed and enlarged by an eyepiece as before. A mirror reflects all wavelengths equally, so that there is no false colour problem. Newtonian reflectors are still very popular, particularly with amateur astronomers, but there are other optical systems such as the Cassegrain and the Gregorian, where the light is reflected back to the eyepiece through a hole in the centre of the main mirror.

Newton's first reflector used a mirror only 2.5 centimetres (1 inch) in diameter, but before long larger telescopes were made. In 1789 William Herschel, a Hanoverian-born musician who lived in England, built a reflector with a 124.5-centimetre (49-inch) mirror, though most of his work was carried out with much smaller instruments. Then, in 1845, came the giant 183-centimetre (72-inch) reflector made in Ireland by the third Earl of Rosse, who discovered the spiral forms of the star systems we now call galaxies. The Rosse reflector remained the world's largest until the completion of the Mount Wilson 2.5-metre (100-inch) reflector in 1917.

Admittedly the Rosse telescope was clumsy to use, because it was slung between two massive stone walls and could reach only a limited portion of the sky. Moreover, a celestial object moves across the sky, by virtue of the Earth's rotation, and the telescope has to follow it, which is not easy when high magnification is being used. In 1824 the German optician Josef Fraunhofer built a 23-centimetre (9-inch) refractor which was mechanically driven and was set up on an equatorial mount, so that the telescope rides the axis pointing to the pole of the sky; only the east-to-west motion has to be considered, because the up-or-down movement will look after itself. Until the development of modern-type computers, all large telescopes were equatorially mounted.

The late 19th century was the age of the great refractors, of which the largest, at the Yerkes Observatory in Wisconsin, USA was completed in 1897. The telescope has a 1-metre (40-inch) object-glass, and is still in regular use. It is not likely to be surpassed, because a lens has to be supported round its edge, and if it is too heavy it will start to distort under its own weight, making it useless. Today almost all large optical telescopes are of the reflecting type, and are used with photographic or electronic equipment. It is not often that a professional astronomer actually looks through an eyepiece these days. The modern astronomer observes the skies on a computer or TV screen.

► The Rosse reflector.

This telescope was built by the third Earl of Rosse, and completed in 1845. It had a 183-cm (72-inch) metal mirror: the tube was mounted between two massive stone walls, so that it could be swung for only a limited distance to either side of the meridian. This imposed obvious limitations; nevertheless, Lord Rosse used it to make some spectacular discoveries, such as the spiral forms of the galaxies. The telescope has now been fully restored, and by 2001 was again fully operational. This photograph was taken in 1997.

▲ Herschel's 'forty-foot'

reflector was completed in 1789. The mirror was 124 cm (49 inches) in diameter, and was made of metal; there was of course no drive, and the mounting was decidedly cumbersome. The optical system used was the Herschelian; there is no flat, and the main mirror is tilted so as to bring the rays of light directly to focus at the upper edge of the tube – a system which is basically unsatisfactory.

▲ The Yerkes refractor.

This has a 101-cm (40-inch) object-glass. It was completed in 1897, due to the work of George Ellery Hale, and remains the largest refractor in the world; it is not likely that it will ever be surpassed, because a lens has to be supported round its edge, and if too heavy will distort, making it useless.

Observatories of the World

Observatory sites. There are major observatories in all inhabited continents. The modern tendency is to establish large new observatories in the southern hemisphere, partly because of the clearer skies and partly because some of the most significant objects lie in the far south of the sky.



▼ Domes on Mauna Kea. Mauna Kea, in Hawaii, is an extinct volcano over 4000 m (14,000 feet) high. On its summit several large telescopes have been erected. One of the most recent, Gemini North, is seen in the forearound. The main advantage of the site is the thinness of the atmosphere, and the fact that most of the atmospheric water vapour lies below. The main disadvantage is that one's lungs take in less than 39 per cent of the normal amount of oxygen, and care must be taken. t is the Earth's atmosphere which is the main enemy of the astronomer. Not only is it dirty and unsteady, but it also blocks out some of the most important radiations coming from space. This is why most modern observatories are sited at high altitude, often on the tops of mountains, where the air is thin and dry.

Of course, this is not always possible. For example there are no high peaks in Australia, and the observatory at Siding Spring, near Coonabarabran in New South Wales, lies at an altitude of less than 1150 metres (3800 feet), though this does at least mean that it is easily accessible (provided that one avoids driving into the kangaroos which roam the Warrumbungle range; the animals have absolutely no road sense!). Another modern hazard is light pollution, which is increasing all the time. The Hooker reflector at Mount Wilson in California was actually mothballed for some years during the 1980s because of the lights of Los Angeles, and even the great Palomar reflector, also in California, is threatened to some extent. Another indifferent site is Mount Pastukhov, where the Russians have erected a 6-metre (236-inch) reflector. The altitude is just over 2000 metres (6600 feet) but conditions



▼ Dome of the William Herschel telescope at La Palma. It has a 4.2-m (165-inch) mirror. It is sited on the summit of Los Muchachos, an extinct volcano in the Canary Islands, at an altitude of 2332 m (7648 feet). The Isaac Newton Telescope is also on Los Muchachos; it has a 256-cm (101-inch) mirror, and was transferred to La Palma in 1983.




are not very good, and the site was selected only because there are no really favourable locations in the old USSR.

Against this, the mountain observatories are spectacular by any standards. The loftiest of all is the summit of Mauna Kea, the extinct volcano in Hawaii, at well over 4000 metres (13,800 feet). At this height one's lungs take in only 39 per cent of the normal amount of oxygen, and care is essential; nobody actually sleeps at the summit, and after a night's observing the astronomers drive down to the 'halfway house', Hale Pohaku, where the air is much denser. There are now many telescopes on Mauna Kea, and others are planned. Almost equally awe-inspiring is the top of the Roque de los Muchachos (the Rock of the Boys), at La Palma in the Canary Islands. The altitude is 2332 metres (7648 feet), and it is here that we find the largest British telescope, the 4.2-metre (165-inch) William Herschel reflector. The 'Rock' is truly international; La Palma is a Spanish island, but there are observatories not only from Britain but also from Scandinavia, Germany, Italy and other countries. Another superb site is the Atacama Desert of Northern Chile, where there are four major observatories: La Silla (run by the European Southern Observatory), Cerro Tololo and Las Campanas (run by the United States), and the new observatory for the VLT or Very Large Telescope, at Cerro Paranal in the northern Atacama. The VLT has four 8.2-metre (323-inch) mirrors working together; the mirrors are named Antu, Kueyen, Yepun and Melipal. They can also be used separately.

A modern observatory has to be almost a city in itself, with laboratories, engineering and electronic workshops, living quarters, kitchens and much else. Yet today there is a new development. Telescopes can be operated by remote control, so that the astronomer need not be in the observatory at all – or even in the same continent. For example, it is quite practicable to sit in a control room in Cambridge and operate a telescope thousands of kilometres away in Chile or Hawaii.

Observatories are now world-wide. There is even an observatory at the South Pole, where viewing conditions are excellent even though the climate is somewhat daunting. The AST/RO (Antarctic Submillimetre Telescope and Remote Observatory) is in constant use; AST/RO has an aperture of 67 inches (1.7 metres). ▼ Antarctic Submillimetre Telescope and Remote Observatory AST/RO, at the South Pole, where conditions for this kind of research are exceptionally good.



Peak is the US national research facility for groundbased optical astronomy. Its largest optical telescope, seen at top right, is the Mayall reflector, with a 3.81-m (150-inch) mirror; the altitude is 2064 m (6770 feet). The triangular building in the foreground is the McMath–Pierce Solar Facility, the world's largest solar telescope.

Kitt Peak, Arizona. Kitt



▲ Dome of the Palomar 5.08-m (200-inch) reflector. The Hale reflector was brought into action in 1948, and was for many years in a class of its own. Though it is no longer the world's largest, it maintains its position in the forefront of research, and is now used with electronic equipment, so that it is actually far more effective than it was when first completed.

Great Telescopes

▲ The New Technology Telescope (NTT) at La Silla. The NTT, at the site of the European Southern Observatory, has a mirror 3.5 m (138 inches) in diameter. The telescope is of very advanced design; it moves only in altitude. and the entire observatory rotates. New techniques such as active and adaptive optics have been introduced, and the NTT has proved to be extremely successful. It was completed in 1989.

F or many years the Mount Wilson 2.5-metre (100-inch) reflector was not only the world's largest telescope, but was in a class of its own. It was set up through the untiring energy of George Ellery Hale, an American astronomer who not only planned huge telescopes but also had the happy knack of persuading friendly millionaires to pay for them! Hale had already been responsible for the Yerkes refractor; later he planned the 5-metre (200-inch) Palomar reflector, though he died before the telescope was completed in 1948. The Palomar telescope is still in full operation, and is indeed more effective than it used to be, because it is now used with the latest electronic equipment. What is termed a CCD, or Charge-Coupled Device, is far more sensitive than any photographic plate.

In 1975 the Russians completed an even larger telescope, with a 6-metre (236-inch) mirror, but it has never been a success, and is important mainly because of its mounting, which is of the altazimuth type. With an altazimuth, the telescope can move freely in either direction – up or down (*alt*itude) or east to west (*azimuth*). This means using two driving mechanisms instead of only one, as with an equatorial, but this is easy enough with the latest computers, and in all other respects an altazimuth mounting is far more convenient. All future large telescopes will be mounted in this way.

The New Technology Telescope (NTT), at La Silla in Chile, looks very different from the Palomar reflector. It is short and squat, with a 3.5-metre (138-inch) mirror which is only 24 centimetres (10 inches) thick and weighs 6 tonnes (13,440 pounds). Swinging a large mirror around means distorting it, and with the NTT two systems are used to compensate for this. The first is termed 'active optics', and involves altering the shape of the mirror so that it always retains its perfect curve; this is done by computer-controlled pads behind the mirror. With 'adaptive optics' an extra computer-controlled mirror is inserted in the telescope, in front of a light-sensitive detector. By monitoring the image of a relatively bright star in the field of view, the mirror can be continuously modified to compensate for distortions in the image due to air turbulence.

The VLT or Very Large Telescope, at Cerro Paranal in the northern Atacama Desert of Chile, is operated by the European Southern Observatory. It has four 8.2-metre (323-inch) mirrors working together. The first two were operational by mid-1999, and the other two in 2001.

The Keck Telescope on Mauna Kea has a 9.8-metre (387-inch) mirror which has been made from 36 hexagonal segments, fitted together to form the correct optical curve; the final shape has to be accurate to a limit of one thousandth the width of a human hair. A twin Keck has been built beside it, and when the two telescopes are operating together they could, in theory, be capable of distinguishing a car's headlights separately from a distance of over 25,000 kilometres (over 15,000 miles).

Some telescopes have been constructed to meet special needs. With a Schmidt telescope, the main advantage is a very wide field of view, so that large areas of the sky can be photographed with a single exposure; the United Kingdom Infra-Red Telescope (UKIRT) on Mauna Kea was designed to collect long-wavelength (infra-red) radiations, though in fact it has proved to be so good that it can be used at normal wavelengths as well.

◄ VLT Kueyen, the second unit of the VLT (Very Large Telescope). The VLT, at Paranal in Chile, is much the most powerful telescope ever built. It has four 8.2-metre (323-inch) mirrors, working together, named Antu (the Sun), Kueyen (Moon), Melipal (Southern Cross) and Yepun (Sirius). Kueyen, shown here, came into operation in 1999, following Antu in 1998. These names come from the Mapuche language of the people of Chile south of Santiago.



✓ Very Large Telescope (VLT). Shown here are (from left to right) Antu, Kueyen, Melipal and Yepun. Working together as an interferometer, these instruments deliver resolution equivalent to that of a single 16-m (624-inch) telescope.

THE WORLD'S LARGEST TELESCOPES											
Telescopes	Observatory	Aperture m in		Lat.	Long.	Elev., m	Completed				
REFLECTORS											
Keck I	W. M. Keck Observatory, Mauna Kea, Hawaii, USA	9.82	387	19° 49′ N	155° 28' W	4150	1992				
Keck II	W. M. Keck Observatory, Mauna Kea, Hawaii, USA	9.82	387	19° 49' N	155° 28' W	4150	1996				
Hobby-Eberly Telescope	Mt Fowlkes, Texas, USA	9.2	362	30° 40′ N	101° 01' W	2072	1998				
Subaru Telescope	Mauna Kea, Hawaii, USA	8.3	327	19° 50' N	155° 28' W	4100	1999				
Antu (first unit of VLT)	Cerro Paranal, Chile	8.2	323	24° 38′ S	70° 24' W	2635	1998				
Kueyen (second unit of VLT)	Cerro Paranal, Chile	8.2	323	24° 38′ S	70° 24' W	2635	1999				
Melipal (third unit of VLT)	Cerro Paranal, Chile	8.2	323	24° 38′ S	70° 24' W	2635	2000				
Yepun (fourth unit of VLT)	Cerro Paranal, Chile	8.2	323	24° 38′ S	70° 24' W	2635	2001				
Gemini North (Frederick C. Gillett Telescope)	Mauna Kea, Hawaii, USA	8.0	315	19° 50' N	155° 28' W	4100	1999				
Gemini South	Cerro Pachón, Chile	8.0	315	39° 33′ S	70° 98' W	2737	2002				
Mono-Mirror Telescope	Mount Hopkins Observatory, Arizona, USA	6.5	256	31° 04′ N	110° 53′ W	2608	1999				
Bolshoi Teleskop Azimutalnyi	Special Astrophysical Observatory, Mt Pastukhov, Russia	6.0	236	43° 39′ N	41° 26' E	2100	1975				
Hale Telescope	Palomar Observatory, Palomar Mtn, California, USA	5.08	200	33° 21′ N	116° 52' W	1706	1948				
William Herschel Telescope	Obs. del Roque de los Muchachos, La Palma, Canary Is	4.2	165	28° 46' N	17° 53′ W	2332	1987				
Victor Blanco Telescope	Cerro Tololo Interamerican Observatory, Chile	4.001	158	30° 10′ S	70° 49' W	2215	1976				
Anglo-Australian Telescope (AAT)	Anglo-Australian Telescope Siding Spring, Australia	3.893	153	31° 17′ S	149° 04' E	1149	1975				
Nicholas U. Mayall Reflector	Kitt Peak National Observatory, Arizona, USA	3.81	150	31° 58′ N	111° 36' W	2120	1973				
United Kingdom Infra-Red Telescope (UKIRT)	Joint Astronomy Centre, Mauna Kea, Hawaii, USA	3.802	150	19° 50' N	155° 28' W	4194	1978				
Canada-France-Hawaii Telescope (CFH)	Canada-France-Hawaii Tel. Corp., Mauna Kea, Hawaii, USA		141	19° 49′ N	155° 28' W	4200	1979				
3.6-m Telescope	European Southern Observatory, La Silla, Chile	3.57	141	29° 16′ S	70° 44′ W	2387	1977				
3.5-m Telescope	Calar Alto Observatory, Calar Alto, Spain	3.5	138	37° 13′ N	02° 32′ W	2168	1984				
New Technology Telescope (NTT)	European Southern Observatory, La Silla, Chile	3.5	138	29° 16′ S	70° 44′ W	2353	1989				
Astrophys. Research Consortium (ARC)	Apache Point, New Mexico, USA	3.5	138	32° 47′ N	105° 49' W	2800	1993				
WIYN	Kitt Peak, Arizona, USA	3.5	138	31° 57′ N	111° 37′ W	2100	1998				
Starfire	Kirtland AFB, New Mexico, USA	3.5	138	classified	classified	1900	1998				
Galileo	La Palma, Canary Islands	3.5	138	28° 45′ N	17° 53′ W	2370	1998				
C. Donald Shane Telescope	Lick Observatory, Mt Hamilton, California, USA	3.05	120	37° 21′ N	121° 38' W	1290	1959				
Nodo (liquid mirror)	New Mexico, USA	3.0	118	32° 59' N	105° 44' W	2758	1999				
NASA Infra-Red Facility (IRTF)	Mauna Kea Observatory, Mauna Kea, Hawaii, USA	3.0	118	19° 50' N	155° 28' W	4208	1979				
Harlan Smith Telescope	McDonald Observatory, Mt Locke, Texas, USA	2.72	107	30° 40′ N	104° 01' W	2075	1969				
UBC-Laval Telescope (LMT)	Univ. of Brit. Col. and Laval Univ., Vancouver, Canada	2.7	106	49° 07' N	122° 35' W	50	1992				
Shajn 2.6-m Reflector	Crimean Astrophys. Observatory, Crimea, Ukraine	2.64	104	44° 44′ N	34° 00' E	550	1960				
Byurakan 2.6-m Reflector	Byurakan Observatory, Mt Aragatz, Armenia	2.64	104	40° 20' N	44° 18' E	1500	1976				
Nordic Optical Telescope (NOT)	Obs. del Roque de los Muchachos, La Palma, Canary Is	2.56	101	28° 45′ N	17° 53' W	2382	1989				
Irénée du Pont Telescope	Las Campanas Observatory, Las Campanas, Chile	2.54	100	29° 00' N	70° 42' W	2282	1976				
Hooker Telescope (100 inch)	Mount Wilson Observatory, California, USA	2.5	100	34° 13′ N	118° 03' W	1742	1917				
Isaac Newton Telescope (INT)	Obs. del Roque de los Muchachos, La Palma, Canary Is	2.5	100	28° 46′ N	17° 53' W	2336	1984				
Sloan Digital Sky Survey	Apache Point, New Mexico, USA	2.5	100	32° 47′ N	105° 49' W	2788	1999				
Hubble Space Telescope (HST)	Space Telescope Science Inst., Baltimore, USA	2.4	94	orbital	orbital		1990				
REFRACTORS											
Yerkes 40-inch Telescope	Yerkes Observatory, Williams Bay, Wisconsin, USA	1.01	40	42° 34′ N	88° 33' W	334	1897				
36-inch Refractor	Lick Observatory, Mt Hamilton, California, USA	0.89	35	37° 20' N	121° 39' W	1290	1888				
33-inch Meudon Refractor	Paris Observatory, Meudon, France	0.83	33	48° 48′ N	02° 14' E	162	1889				
Potsdam Refractor	Potsdam Observatory, Germany	0.8	31	52° 23' N	13° 04' E	107	1899				
Thaw Refractor	Allegheny Observatory, Pittsburgh, USA	0.76	30	40° 29' N	80° 01' W	380	1985				
Lunette Bischoffscheim	Nice Observatory, France	0.74	29	43° 43′ N	07° 18' E	372	1886				
SCHMIDT TELESCOPES											
2-m Telescope	Karl Schwarzschild Observatory, Tautenberg, Germany	1.34	53	50° 59' N	11° 43′ E	331	1950				
Oschin 48-inch Telescope	Palomar Observatory, California , USA	1.24	49	33° 21′ S	116° 51' W	1706	1948				
United Kingdom Schmidt Telescope (UKS)	Royal Observatory, Edinburgh, Siding Spring, Australia	1.24	49	31° 16′ S	149° 04' E	1145	1973				
Kiso Schmidt Telescope	Kiso Observatory, Kiso, Japan	1.05	41	35° 48′ N	137° 38' E	1130	1975				
3TA-10 Schmidt Telescope	Byurakan Astrophys. Observatory, Mt Aragatz, Armenia	1.00	39	40° 20' N	44° 30' E	1450	1961				
Kvistaberg Schmidt Telescope	Uppsala University Observatory, Kvistaberg, Sweden	1.00	39	59° 30' N	17° 36' E	33	1963				
ESO 1-m Schmidt Telescope	European Southern Observatory, La Silla, Chile	1.00	39	29° 15′ S	70° 44' W	2318	1972				
Venezuela 1-m Schmidt Telescope	Centro F. J. Duarte, Merida, Venezuela	1.00	39	08° 47′ N	70° 52′ W	3610	1978				

Invisible Astronomy

▼ Antarctic Submillimetre Telescope, at the Amundsen-Scott South Pole Station. The extremely cold and dry conditions are ideal for observations at

submillimetre wavelengths.



The Lovell Telescope.

This 76-m (250-foot) 'dish' at Jodrell Bank, in Cheshire, UK, was the first really large radio telescope: it has now been named in honour of Professor Sir Bernard Lovell, who master-minded it It came into use in 1957 – just in time to track Russia's Sputnik 1, though this was not the sort of research for which it was designed! It has been 'upgraded' several times. The latest upgrade was in 2002; the telescope was given a new galvanized steel surface and a more accurate pointing system. Each of the 340 panes making up the surface was adjusted to make the whole surface follow the optimum parabolic shape to an accuracy of less than 2 mm; the frequency range of the telescope was quadrupled. The telescope is frequently linked with telescopes abroad to obtain very high resolution observations.

The colour of light depends upon its wavelength – that is to say, the distance between two successive wavecrests. Red light has the longest wavelength and violet the shortest; in between come all the colours of the rainbow – orange, yellow, green and blue. By everyday standards the wavelengths are very short, and we have to introduce less familiar units. One is the Ångström (Å), named in honour of the 19th-century Swedish physicist Anders Ångström; the founder of modern spectroscopy, one Å is equal to one ten-thousand millionth of a metre. The other common unit is the nanometre (nm). This is equal to one thousand millionth of a metre, so that 1 nanometre is equivalent to 10 Ångströms.

Visible light extends from 400 nm or 4000 Å for violet up to 700 nm or 7000 Å for red (these values are only approximate; some people have greater sensitivity than others). If the wavelength is outside these limits, the radiations cannot be seen, though they can be detected in other ways; for example, if you switch on an electric fire you will feel the infra-red, in the form of heat, well before the bars become hot enough to glow. To the longwave end of the total range of wavelengths, or electromagnetic spectrum, we have infra-red (700 nanometres to 1 millimetre), microwaves (1 millimetre to 0.3 metre) and then radio waves (longer than 0.3 metre). To the short-wave end we have ultra-violet (400 nanometres to 10 nanometres), X-rays (10 nanometres to 0.01 nanometre) and finally the very short gamma rays (below 0.01 nanometre). Note that what are called cosmic rays are not rays at all; they are high-speed sub-atomic particles coming from outer space.

Initially, astronomers had to depend solely upon visible light, so that they were rather in the position of a pianist trying to play a waltz on a piano which lacks all its notes except for a few in the middle octave. Things are very different now; we can study the whole range of wavelengths, and what may be called 'invisible astronomy' has become of the utmost importance.

Radio telescopes came first. In 1931 Karl Jansky, an American radio engineer of Czech descent, was using a home-made aerial to study radio background 'static' when he found that he was picking up radiations from the Milky Way. After the end of the war Britain took the lead, and Sir Bernard Lovell master-minded the great radio ► UKIRT. The United Kingdom Infra-Red Telescope, on the summit of Mauna Kea in Hawaii. It has a 3.8-m (150-inch) mirror. UKIRT proved to be so good that it can also be used for ordinary optical work, which was sheer bonus.

▼ The Arecibo Telescope.

The largest dish radio telescope in the world, it was completed in 1963; the dish is 304.8 m (approximately 1000 feet) in diameter. However, it is not steerable; though its equipment means that it can survey wide areas of the sky.





telescope at Jodrell Bank in Cheshire; it is a 'dish', 76 metres (250 feet) across, and is now known as the Lovell Telescope.

Just as an optical collects light, so a radio telescope collects and focuses radio waves; the name is somewhat misleading, because a radio telescope is really more in the nature of an aerial. It does not produce an opticaltype picture, and one certainly cannot look through it; the usual end product is a trace on a graph. Many people have heard broadcasts of 'radio noise' from the Sun and other celestial bodies, but the actual noise is produced in the equipment itself, and is only one way of studying the radiations.

Other large dishes have been built in recent times; the largest of all, at Arecibo in Puerto Rico, is set in a natural hollow in the ground, so that it cannot be steered in the same way as the Lovell telescope or the 64-metre (210foot) instrument at Parkes in New South Wales. Not all radio telescopes are the dish type, and some of them look like collections of poles, but all have the same basic function. Radio telescopes can be used in conjunction with each other, and there are elaborate networks, such as MERLIN (Multi-Element Radio Link Interferometer Network) in Britain. Resolution can now be obtained



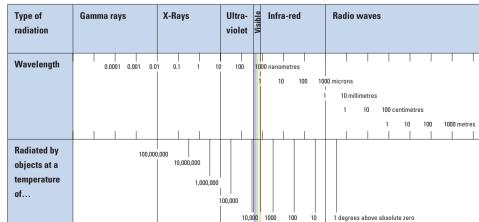


down to 0.001 of a second of arc, which is the apparent diameter of a cricket ball seen from a range of 16,000 kilometres (10,000 miles).

The sub-millimetre range of the electromagnetic spectrum extends from 1 millimetre down to 0.3 of a millimetre. The largest telescope designed for this region is the James Clerk Maxwell Telescope (JCMT) on Mauna Kea, which has a 15-metre (50-foot) segmented metal reflector; sub-millimetre and microwave regions extend down to the infra-red, where we merge with more 'conventional' telescopes; as we have noted, the UKIRT in Hawaii can be used either for infra-red or for visual work. The infra-red detectors have to be kept at a very low temperature, as otherwise the radiations from the sky would be swamped by those from the equipment. High altitude – the summit of Mauna Kea is over 4000 metres (14,000 feet) – is essential, because infra-red radiations are strongly absorbed by water vapour in the air.


Some ultra-violet studies can be carried out from ground level, but virtually all X-rays and most of the gamma rays are blocked by layers in the upper atmosphere, so that we have to depend upon artificial satellites and space probes. This has been possible only during the last few decades, so all these branches of 'invisible astronomy' are very young. But they have added immeasurably to our knowledge of the universe. ▲ The Very Large Array, in New Mexico, is one of the world's premier radio observatories. Its 27 antennae can be arranged into four different Y-shaped configurations. Each antenna is 25 m (82 feet) in diameter, but when the signals are combined electronically it functions as one giant dish, with the resolution of an antenna 36 km (22 miles) across.

▼ The electromagnetic spectrum extends far beyond what we can see with the human eye. These days, gamma-ray, X-ray and ultra-violet radiation from hotter bodies and infra-red radiation and radio waves from cooler are also studied.



Rockets into Space

▲ Tsiolkovskii. Konstantin Eduardovich Tsiolkovskii is regarded as 'the father of space research'; it was his work which laid down the general principles of astronautics.



▲ Goddard. Robert Hutchings Goddard, the American rocket engineer, built and flew the first liquid-propellant rocket in 1926. His work was entirely independent of that of Tsiolkovskii.

▼ The V2 weapon. The V2 was developed during World War II by a German team, headed by Wernher von Braun. The idea of travelling to other worlds is far from new. As long ago as the second century AD a Greek satirist, Lucian of Samosata, wrote a story in which a party of sailors passing through the Strait of Gibraltar were caught up in a vast waterspout and hurled on to the Moon. Even Johannes Kepler wrote 'science fiction'; his hero was taken to the Moon by obliging demons! In 1865 Jules Verne published his classic novel in which the travellers were put inside a projectile and fired moonward from the barrel of a powerful gun. This would be rather uncomfortable for the intrepid crew members, quite apart from the fact that it would be a one-way journey only (though Verne cleverly avoided this difficulty in his book, which is well worth reading even today).


The first truly scientific ideas about spaceflight were due to a Russian, Konstantin Eduardovich Tsiolkovskii, whose first paper appeared in 1902 – in an obscure journal, so that it passed almost unnoticed. Tsiolkovskii knew that ordinary flying machines cannot function in airless space, but rockets can do so, because they depend upon what Isaac Newton called the principle of reaction: every action has an equal and opposite reaction. For example, consider an ordinary firework rocket of the type fired in England on Guy Fawkes' night. It consists of a hollow tube filled with gunpowder. When you 'light the blue touch paper and retire immediately' the powder starts to burn; hot gas is produced, and rushes out of the exhaust, so 'kicking' the tube in the opposite direction. As long as the gas streams out, the rocket will continue to fly.

This is all very well, but – as Tsiolkovskii realized – solid fuels are weak and unreliable. Instead, he planned a liquid-fuel rocket motor. Two liquids (for example, petrol and liquid oxygen) are forced by pumps into a combustion chamber; they react together, producing hot gas which is sent out of the exhaust and makes the rocket fly. Tsiolkovskii also suggested using a compound launcher made up of two separate rockets joined together. Initially the lower stage does all the work; when it has used up its propellant it breaks away, leaving the upper stage to continue the journey by using its own motors. In effect, the upper stage has been given a running start.

Tsiolkovskii was not a practical experimenter, and the first liquid-propellant rocket was not fired until 1926, by the American engineer Robert Hutchings Goddard (who at that time had never even heard about Tsiolkovskii's work). Goddard's rocket was modest enough, moving for a few tens of metres at a top speed of below 100 kilometres per hour (60 miles per hour), but it was the direct ancestor of the spacecraft of today.

A few years later a German team, including Wernher von Braun, set up a 'rocket-flying field' outside Berlin and began experimenting. They made progress, and the Nazi Government stepped in, transferring the rocket workers to Peenemünde, an island in the Baltic, and ordering them to produce military weapons. The result was the V2, used to bombard England in the last stages of the war (1944-5). Subsequently, von Braun and many other Peenemünde scientists went to America, and were largely responsible for the launching of the first United States artificial satellite, Explorer 1, in 1958. But by then the Russians had already ushered in the Space Age. On 4 October 1957 they sent up the first of all man-made moons, Sputnik 1, which carried little on board apart from a radio transmitter, but which marked the beginning of a new era

Remarkable progress has been made since 1957. Artificial satellites and space stations have been put into orbit; men have reached the Moon; unmanned probes have been sent past all the planets apart from Pluto, and controlled landings have been made on the surfaces of Mars, Venus and a small asteroid, Eros. Yet there are still people who question the value of space research. They forget – or choose to ignore – the very real benefits to meteorology, physics, chemistry, medical research and many other branches of science, quite apart from the practical value of modern communications satellites. Moreover, space research is truly international.



▲ Wernher von Braun, who master-minded the launch of the first US artificial satellite, Explorer 1.

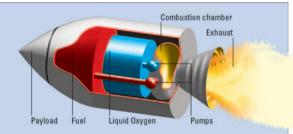
Principle of the rocket The liquid-propellant rocket uses a 'fuel' and an 'oxidant'; these are forced into a combustion chamber, where they react together, burning the fuel. The gas produced is sent out from the exhaust; and as long as gas continues to stream out, so the

▲ Launch of Ulysses.

Ulysses, the spacecraft designed to survey the poles of the Sun, was launched from Cape Canaveral on 6 October 1990; the probe itself was made in Europe. The photograph here shows the smoke trail left by the departing spacecraft.

Russian rocket launch

1991. This photograph was taken from Baikonur, the Russian equivalent of Cape Canaveral. It shows a Progress unmanned rocket just before launch; it was sent as a supply vehicle to the orbiting Mir space station.



rocket will continue to fly. It does not depend upon having atmosphere around it, and is at its best in outer space, where there is no air-resistance.

Satellites and Space Probes

▲ Sputnik 1. Launched on 4 October 1957, by the Russians; this was the first artificial satellite, and marked the opening of the Space Age. It orbited the Earth until January 1958, when it burned up.



▲ Lunik 1 (or Luna 1). This was the first space probe to pass by the Moon. It was launched by the Russians on 2 January 1959, and bypassed the Moon at a range of 5955 km (3700 miles) on 4 January.

▼ **ROSAT** – the Röntgen satellite. It provided a link between studies of the sky in X-radiation and in EUV (Extreme Ultra-Violet); it carried a German X-ray telescope and also a British wide-field camera.

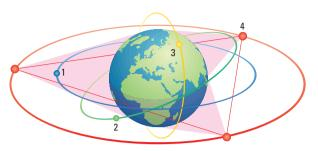
f an artificial satellite is to be put into a closed path round the Earth, it must attain 'orbital velocity', which means that it must be launched by a powerful rocket; the main American launching ground is at Cape Canaveral in Florida, while most of the Russian launches have been from Baikonur in Kazakhstan. If the satellite remains sufficiently high above the main part of the atmosphere it will be permanent, and will behave in the same way as a natural astronomical body, obeying Kepler's Laws; but if any part of its orbit brings it into the denser air, it will eventually fall back and burn away by friction. This was the fate of the first satellite, Sputnik 1, which decayed during the first week of January 1958. However, many other satellites will never come down - for example Telstar, the first communications vehicle, which was launched in 1962 and is presumably still orbiting, silent and unseen, at an altitude of up to 5000 kilometres (3000 miles).

Communications satellites are invaluable in the modern world. Without them, there could be no direct television links between the continents. Purely scientific satellites are of many kinds, and are used for many different programmes; thus the International Ultra-violet Explorer (IUE) has surveyed the entire sky at ultra-violet wavelengths and operated until 1997, while the Infra-Red Astronomical Satellite (IRAS) carried out a full infra-red survey during 1983. There are X-ray satellites, cosmic-ray vehicles and long-wavelength vehicles, but there are also many satellites designed for military purposes – something which true scientists profoundly regret.

To leave the Earth permanently a probe must reach the escape velocity of 11.2 kilometres per second (7 miles per second). Obviously the first target had to be the Moon, because it is so close, and the first successful attempts were made by the Russians in 1959. Lunik 1 bypassed the Moon, Lunik 2 crash-landed there, and Lunik 3 went on a 'round trip' sending back the first pictures of the far side of the Moon which can never be seen from Earth because it is always turned away from us. During the 1960s controlled landings were made by both Russian and American vehicles, and the United States Orbiters circled the Moon, sending back detailed photographs of the entire surface and paving the way for the manned landings in 1969.

Contacting the planets is much more of a problem, because of the increased distances involved and because the planets do not stay conveniently close to us. The first successful interplanetary vehicle was Mariner 2, which bypassed Venus in 1962; three years later Mariner 4 sent back the first close-range photographs of Mars. During the 1970s controlled landings were made on Mars and Venus,





▲ Satellites can orbit the Earth in the plane of the equator (1) or in inclined orbits (2). Polar orbiting satellites (3) require less

powerful rockets than those in geostationary orbits (4), which need to be much higher at 36,000 km (22,500 miles) above the Earth.



and Mariner 10 made the first rendezvous with the inner planet Mercury. Next came the missions to the outer planets, first with Pioneers 10 and 11, and then with the two Voyagers. Pride of place must go to Voyager 2, which was launched in 1977 and bypassed all four giants - Jupiter (1979), Saturn (1981), Uranus (1986) and finally Neptune (1989). This was possible because the planets were strung out in a curve, so that the gravity of one could be used to send Voyager on to a rendezvous with its next target. This situation will not recur for well over a century, so it came just at the right moment. The Voyagers and the Pioneers will never return; they are leaving the Solar System for ever, and once we lose contact with them we will never know their fate. (In case any alien civilization finds them, they carry pictures and identification tapes, though one has to admit that the chances of their being found do not seem



to be very high.) Neither must we forget the 'armada' to Halley's Comet in 1986, when no less than five separate satellites were launched in a co-ordinated scientific effort. The British-built Giotto went right into the comet's head and sent back close-range pictures of the icy nucleus.

On 22 September 2001 the probe Deep Space 1 passed the nucleus of Borrelly's comet at a range of 2120 km (1317 miles), and sent back excellent images. By 2003 all the planets had been surveyed, apart from Pluto, as well as numbers of asteroids.

Finance is always a problem, and several very interesting and important missions have had to be postponed or cancelled, but a great deal has been learned, and we now know more about our neighbour worlds than would have seemed possible in October 1957, when the Space Age began so suddenly.

outpouring of light visible hundreds of miles away, the Space Shuttle Discovery thunders skywards from Launch Pad 39B at 01 29h EDT, 8 April 1993. Aboard for the second Space Shuttle mission of 1993 are a crew of five and the Atmospheric Laboratory for Applications and Science 2 (ATLAS 2), which was to study the energy output from the Sun and the chemical composition of the Earth's middle atmosphere.

▼ The Chandra X-ray satellite was launched on 23 July 1999. The main instruments were a CCD imaging spectrometer and high-resolution camera; it was far more sensitive than any previous X-ray satellite.



▼ IUE. The International Ultra-violet Explorer, launched on 26 January 1978, operated until 1997, though its planned life expectancy was only three years! It has carried out a full survey of the sky at ultra-violet wavelengths, and has actually provided material for more research papers than any other satellite.

Man in Space



▲ The Mercury astronauts. The original seven astronauts chosen for the Mercury programme were: (front row, left to right) Walter M. Schirra, Jr, Donald K. Slayton, John H. Glenn, Jr, and Scott Carpenter; (back row, left to right) Alan B. Shepard, Jr, Virgil I. Grissom and L. Gordon Cooper.

▼ Yuri Gagarin, the first man in space; on 12 April 1961 he completed a full circuit of the Earth in Vostok 1. The maximum altitude was 327 km (203 miles), and the flight time 1h 48m. Tragically, Gagarin later lost his life in an ordinary aircraft accident. Manned spaceflight began on 12 April 1961, when Major Yuri Gagarin of the Soviet Air Force was launched in the spacecraft Vostok 1 and made a full circuit of the Earth before landing safely in the pre-arranged position. His total flight time was no more than 1 hour 40 minutes, but it was of immense significance, because it showed that true spaceflight could be achieved.

Up to that time nobody was sure about the effects of weightlessness, or zero gravity. Once in orbit, all sensation of weight vanishes, because the astronaut and the spacecraft are in 'free-fall', moving in the same direction at the same rate. (Lie a coin on top of a book, and drop both to the floor; during the descent the coin will not press on the book – with reference to the book, it has become weightless.) In fact, zero gravity did not prove to be uncomfortable. The stage was set for further flights, and these were not long delayed.

The Russians had taken the lead, but the Americans soon followed, with their Mercury programme. All the 'original seven' made spaceflights (though Deke Slayton had to wait until long after the Mercury missions), and one, Alan Shepard, went to the Moon with Apollo 14 in 1971. Shepard was actually the first American in space; he made a brief sub-orbital 'hop' in 1961.

The first American to orbit the Earth was John Glenn, on 20 February 1962; his flight lasted for 4 hours 55 minutes 23 seconds. His capsule, *Friendship* 7, was tiny and decidedly cramped. In October 1998 Glenn made his second spaceflight, in the Shuttle *Discovery*; the contrast between the *Discovery* and *Friendship* 7 is indeed striking! At the age of 77 Glenn was much the oldest of all astronauts.

By then there had been many space missions, with elaborate, multi-crewed spacecraft; there had been men and women astronauts from many countries, though the vehicles used were exclusively Russian or American.



Inevitably there have been casualties. Two Space Shuttles have been lost; in 1986 Challenger exploded shortly after launch, and on 1 February 2003 Columbia broke up during re-entry into the atmosphere. Yet, all in all, progress has been amazingly rapid. The first flight in a heavier-than-air machine was made by Orville Wright, in 1903; Yuri



Gagarin entered space 54 years later, and only 12 years elapsed between Gagarin's flight and Neil Armstrong's 'one small step' on to the surface of the Moon. It is worth noting that there could have been a meeting between Wright, Gagarin and Armstrong. Their lives overlapped, and I have had the honour of knowing all three! The launch of Mercury 6, Friendship 7. On 20 February 1962 the first manned orbital flight was launched, carrying John Glenn into orbit.



► The rendezvous of Geminis 6 and 7. Walter Schirra and Thomas Stafford (Gemini 6) met up with Frank Borman and James Lovell (Gemini 7) on 4 December 1965. It is easy to understand why the open 'jaws' were likened to an angry alligator.



◀ Valentina Tereshkova,

the first woman in space; she flew in Vostok 6 from 16–18 June 1963. At the same time, Vostok 5 was in orbit piloted by Valery Bykovsky. During her spaceflight she carried out an extensive research programme, and has since been active in the educational and administrative field. I took this photograph of her in 1992.

◄ The first American space walk. Major Edward White remained outside Gemini 4 for 21 minutes on 3 June 1965. Tragically White later lost his life in a capsule fire on the ground.

Space Stations

▼ The Von Braun Wheel

was never actually built, and is shown here in an artist's impression. As well as the space station, the picture shows a space telescope, a space taxi, and a reusable shuttle vehicle. They are depicted orbiting approximately 1730 km (1075 miles) above Central America. Space stations date back a long way – in fiction, but only in modern times have they become fact. One early postwar design was due to Wernher von Braun, who planned a Space Wheel; the crew would live in the rim, and rotation of the wheel would simulate gravity for the astronauts. The Von Braun Wheel never progressed beyond the planning stage; it would certainly have been graceful.

The first real space station was the US Skylab, which was manned by three successive crews in 1973–4, and was very successful; a great deal of work was carried out. It remained in orbit until 11 July 1979, when it re-entered the atmosphere and broke up, showering fragments widely over Australia – fortunately without causing any damage or casualties.



Then came Soviet Russia's Mir, launched on 20 February 1986. It remained in orbit until 23 March 2001, when it was deliberately brought down into the Pacific. For most of the time between 1986 and 2000 it was inhabited, and research of all kinds was undertaken. Problems arose during its last few years, after the end of its planned lifetime, but it was an outstanding success. It was visited by astronauts from many nations (including Britain). Without it, the setting-up of the International Space Station (ISS) would have been far more difficult.

The ISS was assembled in orbit, more than 350 kilometres (220 miles) above the Earth. In-orbit assembly began on 20 November 1998, with the launch of the Russian-built Zarya (Sunrise) control module; the Station was scheduled to be complete by 2004. It is truly international, and crew members are changed regularly; flights to and from it, in Space Shuttle craft, have become routine. Research covers all fields of science, and the ISS has ushered in the new era of space research.



▲ Mir in orbit. The core module, known as the base block, was launched on 20 February 1986. Modules were added to the core in 1987, 1989, 1990 and 1995. During its lifetime, the space station hosted 28 long-term crews. It re-entered Earth's atmosphere in March 2001.

◄ Skylab. The first true space station; during 1973–4 it was manned by three successive crews. It continued in orbit until 11 July 1979, when it broke up in the atmosphere.



► The International Space Station in December 2001.

The robot manipulator arm is clearly visible in this photograph, as are several modules and solar arrays. The image was taken by a member of the Space Shuttle Endeavour crew as they departed from the Station. Endeavour had brought three new astronauts for the Station to replace three who were returning to Earth after a four-month stay.

▼ The International Space Station in June 2002. It is shown here soon after its separation from the Space Shuttle Endeavour, following the undocking of the two spacecraft over western Kazakhstan. The International Space Station will be the largest international, civil, cooperative programme ever attempted.





The Hubble Space Telescope

► The HST mirror.

The mirror of the Hubble Space Telescope was perfectly made – but to the wrong curve! Human error resulted in an unacceptable amount of spherical aberration. Fortunately, the 1993 repair mission restored the situation.




O ne of the most ambitious experiments in the history of science began on 24 April 1990, with the launch of the Hubble Space Telescope (HST) – named in honour of the American astronomer Edwin Hubble, who was the first to prove that the objects once called spiral nebulae are independent star-systems. The HST is a reflector with a 2.4-metre (94-inch) mirror; it is 13 metres (43 feet) long, and weighs 11,000 kilograms (24,200 pounds). It was launched in the Space Shuttle *Discovery*, and put into a near-circular orbit which takes it round the Earth in a period of 94 minutes at a distance of almost 600 kilometres (370 miles).


It is an American project, controlled by NASA, but with strong support from the European Space Agency; the solar panels, which provide the power for the instruments, were made by British Aerospace in Bristol. Five main instruments are carried, of which the most important are probably the Wide Field and Planetary Camera (WFPC) and the Faint Object Camera (FOC). Operating under conditions of perfect seeing, high above the atmosphere, the HST was expected to far outmatch any Earth-based telescope, even though its mirror is so much smaller than that of instruments such as the Keck.

The first images were received on 20 May 1990, and it was at once plain that the results would indeed be superb; the HST can 'see' more than any ground-based instrument could hope to do. Moreover, its range extends from visible light well into the ultra-violet. Yet there was also an unwelcome discovery. The mirror had been wrongly made, and was of an incorrect shape; it was too 'shallow' a curve. The error was tiny – no more than 0.002 of a millimetre – but it was enough to produce what is termed spherical aberration. Images were blurred, and it was said, rather unkindly, that the telescope was short-sighted. Some of the original programmes had to be modified or even abandoned.

Regular servicing missions had been planned during the estimated operating time of fifteen years. The first of these was undertaken in December 1993 by a team of astronauts sent up in the Space Shuttle *Endeavour*. They 'captured' the telescope, brought it into the Shuttle bay, and carried out extensive repairs and maintenance before putting it back into orbit. The WFPC was replaced, and extra optical equipment was introduced to compensate for the error in the main mirror.

Several servicing missions have since been carried out, and the HST has surpassed all expectations. In 10 years or so it will be succeeded by the James Webb Space Telescope, which will have a much larger mirror, but will be so far from Earth that servicing missions will not be possible.










▲ The Bubble Nebula (above left) imaged by the WFPC2 aboard the HST. The expanding shell of glowing gas surrounds a hot massive star in our Galaxy. The Cartwheel Galaxy (above right) is a system in Sculptor, 500 million light-years away. The nucleus is the bright object in the centre of the image; the spoke-like structures are wisps of material connecting the nucleus to the outer ring of young stars.

◄ The Cone Nebula as taken by the Advanced Camera for Surveys (ACS) aboard the HST in 2002. This was one of the first images released after the new Camera was installed on a servicing mission in March that year.

► The repaired HST, 1994. During the repair mission, the faulty solar panels were replaced. This picture was taken just after the telescope was released from the Shuttle bay; the new solar panels are in place.





The Solar System

◄ Saturn from Cassini,

in a spectacularly detailed mosaic of 126 images obtained over two hours on 6 October 2004. The spacecraft was about 6.3 million kilometres (3.9 million miles) from the planet, and the smallest features visible are 38 kilometres (24 miles) across.

The Sun's Family

The Solar System is the only part of the universe which we can explore with spacecraft of the kind we can build today. It is made up of one star (the Sun), nine planets (of which the Earth comes third in order of distance), and various lesser bodies, such as the satellites, asteroids, comets and meteoroids.

The Sun is a normal star (astronomers even relegate it to the status of a dwarf), but it is the supreme controller of the Solar System, and all the other members shine by reflected sunlight. It is believed that the planets formed by accretion from a cloud of material which surrounded the youthful Sun; the age of the Earth is known to be about 4.6 thousand million years, and the Solar System itself must be rather older than this.

It is very noticeable that the Solar System is divided into two parts. First there are four small, solid planets: Mercury, Venus, Earth and Mars. Then comes a wide gap, in which move thousands of midget worlds known variously as asteroids, planetoids and minor planets. Beyond we come to the four giants: Jupiter, Saturn, Uranus and Neptune, together with a maverick world, Pluto, which is too small and lightweight to be classed as a bona-fide planet.

Pluto's status does indeed seem questionable. Numerous asteroid-sized bodies have been found moving round the Sun close to and beyond the orbit of Pluto; these make up what is called the Kuiper Belt (after G.P. Kuiper, who suggested its existence). One Kuiper Belt object, discovered in 2002 and named Quaoar, is 1250 kilometres (780 miles) in diameter – more than half the size of Pluto – and there may well be others which are even larger. It is entirely possible that Pluto is merely the largest member of the Kuiper swarm.

Even more remarkable is Sedna, discovered in November 2003. It may be larger than Quaoar (though smaller than Pluto) and has a period of 12,300 years; at its greatest distance from the Sun it is 990 astronomical units away, and it always remains outside the Kuiper Belt. There have even been suggestions that it was captured from the planetary system of another star.


It seems that the four inner planets lost their original light gases because of the heat of the Sun, so that they are solid and rocky; the giants formed in a colder region, and so could retain their light gases – mainly hydrogen. The Earth has one satellite: our familiar Moon, which is much the closest natural body in the sky (excluding occasional wandering asteroids). Of the other planets, Mars has two satellites, Jupiter has over 60, Saturn over 30, Uranus 23 and Neptune 11. However, most of these are very small and probably ex-asteroids; only four planetary satellites (three in Jupiter's system, one in Saturn's) are larger than our Moon.

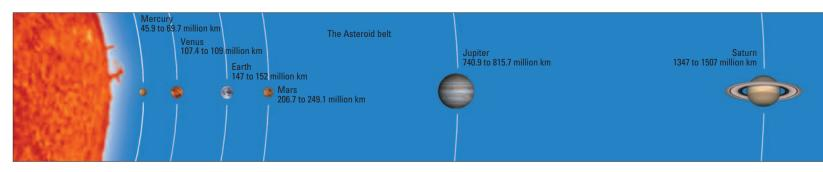
Comets may be spectacular (as Comet Hale–Bopp was, in 1997), but are of very low mass. The only substantial part of a comet is the nucleus, which has been described as a 'dirty ice-ball'. When a comet nears the Sun the ices begin to evaporate, and the comet may produce a gaseous head, with a long tail. Bright comets have very eccentric orbits, so that they come back to the inner part of the Solar System only at intervals of many centuries, and we cannot predict them. There are many shortperiod comets which return regularly, but all these are faint; each time a comet passes relatively close to the Sun it loses a certain amount of material, and the short-period comets have to a great extent wasted away.

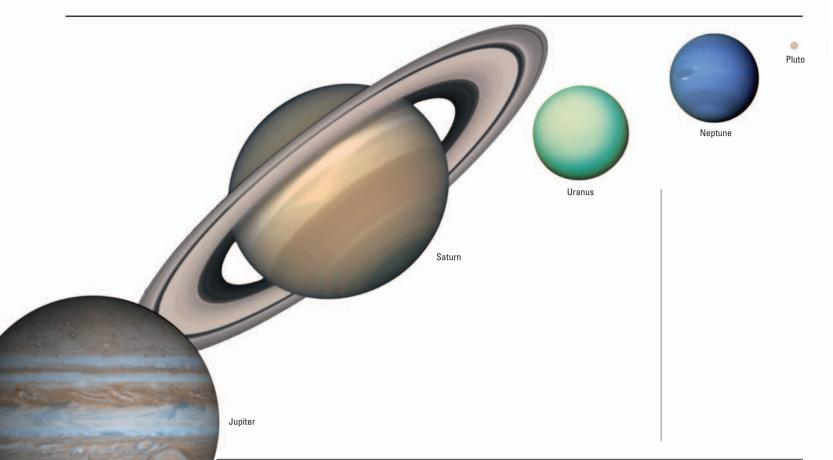
As a comet moves along it leaves a 'dusty trail' behind it. When the Earth ploughs through one of these trails it collects dusty particles, which burn away in the upper air and produce the luminous streaks which we call shooting-stars. Larger objects, which may survive the fall to the ground, are termed meteorites; they come from the asteroid belt, and are not associated either with comets or with shooting-star meteors.

How far does the Solar System extend? This is not an easy question to answer. It is possible that there is another planet beyond Neptune and Pluto, and it is thought that comets come from a cloud of icy objects orbiting the Sun at a distance of around one to two lightyears, but we cannot be sure. The nearest star beyond the Sun is just over four light-years away, so that if we give the limit of the Solar System as being at a distance of two light-years we are probably not very far wrong.

Earth







PLANETARY DATA											
	Mercury	Venus	Earth	Mars	Jupiter	Saturn	Uranus	Neptune	Pluto		
Distance from ma	x. 69.7	109	152	249	816	1507	3004	4537	7375		
Sun, millions me	an 57.9	108.2	149.6	227.9	778	1427	2870	4497	5900		
of km mi	n. 45.9	107.4	147	206.7	741	1347	2735	4456	4425		
Orbital period	87.97d	224.7d	365.3d	687.0d	11.86y	29.46y	84.01y	164.8y	247.7y		
Synodic period, days	115.9	583.92	—	779.9	398.9	378.1	369.7	367.5	366.7		
Rotation period (equatorial)	58.646d	243.16d	23h 56m 04s	24h 37m 23s	9h 55m 30s	10h 13m 59s	17h 14m	16h 7m	6d 9h 17s		
Orbital eccentricity	0.206	0.00	0.017	0.093	0.048	0.056	0.047	0.009	0.248		
Orbital inclination, °	7.0	3.4	0	1.8	1.3	2.5	0.8	1.8	17.15		
Axial inclination, °	2	178	23.4	24.0	3.0	26.4	98	28.8	122.5		
Escape velocity, km/s	4.25	10.36	11.18	5.03	60.22	32.26	22.5	23.9	1.18		
Mass, Earth =1	0.055	0.815	1	0.11	317.9	95.2	14.6	17.2	0.002		
Volume, Earth = 1	0.056	0.86	1	0.15	1319	744	67	57	0.01		
Density, water =1	5.44	5.25	5.52	3.94	1.33	0.71	1.27	1.77	2.02		
Surface gravity, Earth =1	0.38	0.90	1	0.38	2.64	1.16	1.17	1.2	0.06		
Surface temp., °C	+427	+480	+22	-23	-150	-180	-214	-220	-230		
Albedo	0.06	0.76	0.36	0.16	0.43	0.61	0.35	0.35	0.4		
Diameter, km (equatorial)	4878	12,104	12,756	6794 [·]	143,884	120,536	51,118	50,538	2324		
Maximum magnitude	-1.9	-4.4	—	-2.8	-2.6	-0.3	+5.6	+7.7	+14		

Neptune 4456 to 4537 million km

Pluto 4425 to 7375 million km

Uranus 2735 to 3004 million km

Asteroid belt

The Earth in the Solar System

▼ Planet Earth, seen from the command module of the lunar spacecraft Apollo 10 in May 1969. The Earth is coming into view as the spacecraft moves out from the far side of the Moon. The lunar horizon is sharp, as there is no atmosphere to cause blurring. Why do we live on the Earth? The answer must be: 'Because we are suited to it'. There is no other planet in the Solar System which could support Earth-type life except under very artificial conditions. Our world has the right sort of temperature, the right sort of atmosphere, a plentiful supply of water, and a climate which is to all intents and purposes stable – and has been so for a very long time.

The Earth's path round the Sun does not depart much from the circular form, and the seasons are due to the tilt of the rotational axis, which is $23\frac{1}{2}$ degrees to the perpen-







dicular. We are actually closer to the Sun in December, when it is winter in the northern hemisphere, than in June – but the difference in distance is not really significant, and the greater amount of water south of the equator tends to stabilize the temperature.

The axial inclination varies to some extent, because the Earth is not a perfect sphere; the equatorial diameter is 12,756 kilometres (7927 miles), the polar diameter only 12,714 kilometres (7901 miles) – in fact, the equator bulges out slightly. The Sun and Moon pull on this bulge, and the result is that over a period of 25,800 years the axis sweeps out a cone of angular radius about $23^{\circ}26'$ around the perpendicular to the plane of the Earth's orbit. Because of this effect – termed precession – the positions of the celestial poles change. At the time when the Egyptian Pyramids were built, the north pole star was Thuban in the constellation of Draco; today we have Polaris in Ursa Minor, and in 12,000 years from now the pole star of the northern hemisphere will be the brilliant Vega, in Lyra.

We have found out a great deal about the history of the Earth. Its original atmosphere was stripped away, and was replaced by a secondary atmosphere which leaked out from inside the globe. At first this new atmosphere contained much more carbon dioxide and much less free oxygen than it does now, so that we would have been quite unable to breathe it. Life began in the sea; when plants spread on to the lands, around 430 million years ago, they removed much of the carbon dioxide by the process known as photosynthesis, replacing it with oxygen.

Life was slow to develop, as we know from studies of fossils; we can build up a more or less complete geological record, and it has been found that there were several great 'extinctions', when many life-forms died out. One of these occurred about 65 million years ago, when the dinosaurs became extinct – for reasons which are still not clear, though it has been suggested that the cause was a major climatic change due to the impact of a large asteroid. In any case, man is a newcomer to the terrestrial scene. If we give a time-scale in which the total age of the Earth is represented by one year, the first true men will not appear until 11pm on 31 December.

Throughout Earth history there have been various cold spells or Ice Ages, the last of which ended only 10,000 years ago. In fact, the last Ice Age was not a period of continuous glaciation; there were several cold spells interrupted by warmer periods, or 'interglacials', and it is by no means certain that we are not at the moment simply in the middle of an interglacial. The reasons for the Ice Ages is not definitely known, and may be somewhat complex, but we have to remember that even though the Sun is a steady, well-behaved star its output is not absolutely constant; in historical times there have been marked fluctuations – for example, the so-called 'little ice age' between 1645 and 1715, when the Sun was almost free of spots and Europe, at least, was decidedly colder than it is at the present moment.

Neither can the Earth exist for ever. Eventually the Sun will change; it will swell out to become a giant star, and the Earth will certainly be destroyed. Luckily there is no immediate cause for alarm. The crisis will not be upon us for several thousands of millions of years yet, and it is probably true to say that the main danger to the continued existence of life on Earth comes from ourselves.

Earth's history is divided into different 'eras', which are subdivided into 'periods'. The most recent periods are themselves subdivided into 'epochs'. The main divisions and subdivisions are shown on the table opposite.

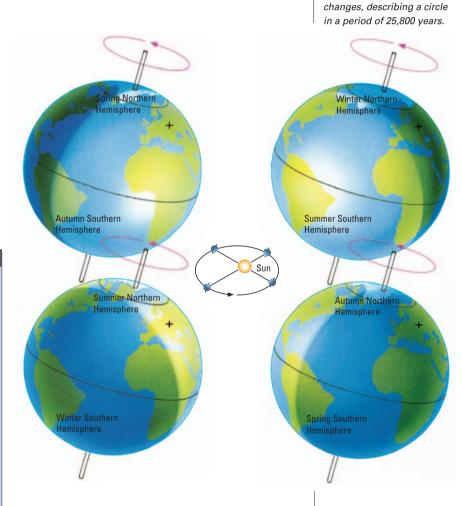
Cheops. Although it is essentially a tomb, the Great Pyramid is astronomically aligned with the position of the north pole of the sky at the time of the ancient Egyptians. Due to precession

the position of the pole

◀ The Great Pyramid of

► The seasons are due not to the Earth's changing distance from the Sun, but to the fact that the axis of rotation is inclined at 23'/2° to the perpendicular to the plane of the Earth's orbit around the Sun. During northern summer, the northern hemisphere is inclined towards the Sun; during southern summer it is the turn of the southern hemisphere. The Sun crosses the celestial equator around 22 March (vernal equinox – the Sun moving from south to north) and 22 September (autumnal equinox – the Sun moving from north to south). The solstices are the times when the Sun is at its furthest from the equator of the sky. The dates of the equinoxes and solstices are not quite constant, owing to the vagaries of our calendar.

	Began	Ended	
		years ago)	
PRE-CAMB	RIAN	ERA	
Archæan	3800	2500	Start of life
Proterozoic	2500	590	Life in the seas
PALAEOZO	IC ER	A	
Cambrian	590	505	Sea life
Ordovician	505	438	First fishes
Silurian	438	408	First land plants
Devonian	408	360	Amphibians
Carboniferous	360	286	First reptiles
Permian	286	248	Spread of reptiles
MESOZOIC	ERA		
Triassic	248	213	Reptiles and early mammals
Jurassic	213	144	Age of dinosaurs
Cretaceous	144	65	Dinosaurs, dying out at the end
CENOZOIC	ERA		
ertiary Period			
Palaeocene	65	55	Large mammals
Eocene	55	38	Primates begin
Oligocene	38	25	Development of primates
Miocene	25	5	Modern-type animals
Pliocene	5	2	Ape-men
Quaternary Peri	od		
Pleistocene	2	0.01	Ice Ages. True men
Holocene	0.01	Present	Modern men



▲ Stromatolites, Australia, 1993. These are made up of calcium carbonate, precipitated or accumulated by blue-green algae. They date back for at least 3,500,000 years, and are among the oldest examples of living organisms.

The Earth as a Planet



Divergent plate boundaries
 Convergent plate boundaries
Uncertain plate boundaries
Direction of plate

▲ The Earth's crust is divided into six large tectonic plates and a number of minor ones. They are separated by mid-ocean ridges, deep-sea trenches, active mountain belts and fault zones. Volcanic eruptions and earthquakes are largely confined to the areas where plates meet. During the geological history of the Earth, these plates have moved around, creating and re-creating continents.

The Earth's crust, on which we live, does not extend down very far – some 10 kilometres (6 miles) below the oceans and 50 kilometres (30 miles) below the continents. Temperature increases with depth, and at the bottom of the world's deepest mines, those in South Africa, the temperature rises to 55 degrees C. Below the crust we come to the mantle, where the solid rocks behave as though plastic. The mantle extends down to 2900 kilometres (1800 miles), and then we come to the iron-rich liquid core. Inside this is the solid core, which accounts for only 1.7 per cent of the Earth's mass and has been said to 'float' in the liquid. The central temperature is thought to be 4000–5000 degrees C.

A glance at a world map shows that if the continents could be cut out in the manner of a jigsaw puzzle, they would fit neatly together. For example, the bulge on the east coast of South America fits into the hollow of west Africa. This led the Austrian scientist Alfred Wegener to suggest that the continents were once joined together, and have now drifted apart. His ideas were ridiculed for many years, but the concept of 'continental drift' is now well established, and has led on to the relatively young science of plate tectonics.

The Earth's crust and the upper part of the mantle (which we call the lithosphere) is divided into wellmarked plates. When plates are moving apart, hot mantle material rises up between them to form new oceanic crust. When plates collide, one plate may be forced beneath another – a process known as subduction – or they may buckle and force up mountain ranges. Regions where the tectonic plates meet are subject to earthquakes and volcanic activity, and it is from earthquake waves that we have drawn much of our knowledge of the Earth's internal constitution.

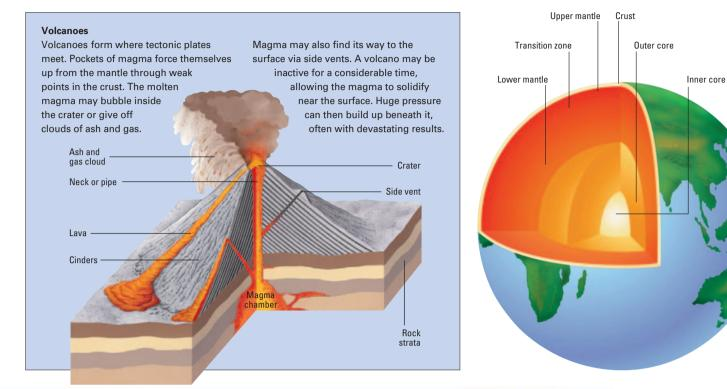
The point on the Earth's surface vertically above the origin or 'focus' of an earthquake is termed the epicentre. Several types of waves are set up in the globe. First there are the P or primary waves, which are waves of compression and are often termed 'push' waves; there are also S or secondary waves, which are also called 'shake-waves' because they may be likened to the waves set up in a mat


when it is shaken by one end. Finally there are the L or long waves, which travel round the Earth's surface and cause most of the damage. The P waves can travel through liquid, but the S waves cannot, and by studying how they are transmitted through the Earth it has been possible to measure the size of the Earth's liquid core.

If earthquakes can be destructive, then so can volcanoes, which have been called 'the Earth's safety valves'. The mantle, below the crust, contains pockets of magma (hot, fluid rock), and above a weak point in the crust the magma may force its way through, building up a volcano. When the magma reaches the surface it solidifies and cools, to become lava. Hawaii provides perhaps the best example of long-continued vulcanism. On the main island there are two massive shield volcanoes, Mauna Kea and Mauna Loa, which are actually loftier than Everest, though they do not rise so high above the surface because, instead of rising above the land, they have their roots deep in the ocean-bed. Because the crust is shifting over the mantle, Mauna Kea has moved away from the 'hot spot' and has become extinct - at least, one hopes so, because one of the world's major observatories has been built upon its summit. Mauna Loa now stands over the 'hot spot', and is very active indeed, though in time it too will be carried away and will cease to erupt.

Other volcanoes, such as Vesuvius in Italy, are coneshaped. The magma forces its way up through a vent, and if this vent is blocked the pressure may build up until there is a violent explosion – as happened in AD 79, when the Roman cities of Pompeii and Herculaneum were destroyed. There have been many devastating volcanic eruptions, one of the latest being that of Mount Pinotubo in the Philippines, which sent vast quantities of dust and ash into the upper atmosphere.

The Earth is not the only volcanic world in the Solar System. There are constant eruptions upon Io, one of the satellites of Jupiter; there are probably active volcanoes on Venus, and we cannot be certain that all the Martian volcanoes are extinct. However, it does not seem that plate tectonics can operate upon any other planet or satellite, so that in this respect the Earth is unique in our experience.





the inner structure of the Earth. The crust is only thick beneath the oceans and 50 km (30 miles) thick beneath the land. Below is the 2900-km-thick (1800 miles) mantle of hot, plastic rock. Inside that is an outer liquid core, with a solid core inside it, 2700 km (1700 miles) in diameter.

Secondary (S) Waves

Primary (P) Waves

▲ An earthquake occurs along a fault line when the crust on either side is being forced to move in different directions. The focus, where the fault gives, can be up

to 700 km (450 miles) below the surface. The epicentre is the point on the surface directly above the focus where the damage is usually most severe.

Seismic waves.

P waves are compression waves that travel through solid and fluid alike. S waves are transverse waves that only travel through solids.

The Earth's Atmosphere and Magnetosphere

Aurora: 18 April 2001, as seen from Québec, Canada, by Dominic Cantin. During the 2000–2001 period, when the Sun was near the maximum of its cycle of activity, there were several exceptionally brilliant aurorae.

▼ The Earth's

magnetosphere is the region of space in which Earth's magnetic field is dominant. On the sunward side of the Farth the solar wind compresses the magnetosphere to within eight to ten Earth radii (RE). On the opposite side, interaction with the solar wind draws the field lines out into a magnetotail, extending well beyond the orbit of the Moon. The boundary of the magnetosphere, across which the solar wind cannot easily flow, is the magnetopause; a bow shock is produced in the solar wind preceding the magnetopause by three to four Earth radii.

As seen from space the Earth is truly magnificent, as we have been told by all the astronauts – particularly those who have observed it from the Moon, although it is quite impossible to see features such as the Great Wall of China, as has often been claimed! The outlines of the seas and continents show up clearly, and there are also clouds in the atmosphere, some of which cover wide areas.

The science of meteorology has benefited greatly from space research methods, because we can now study whole weather systems instead of having to rely upon reports from scattered stations. The atmosphere is made up chiefly of nitrogen (78 per cent) and oxygen (21 per cent), which does not leave much room for anything else; there is some argon, a little carbon dioxide, and traces of gases such as krypton and xenon, together with a variable amount of water vapour.

The atmosphere is divided into layers. The lowest of these, the troposphere, extends upwards for about 8 kilometres (5 miles) out to more than 17 kilometres (over 10 miles) – it is deepest over the equator. It is here that we find clouds and weather. The temperature falls with increasing height, and at the top of the layer has dropped to -44 degrees C; the density is, of course, very low.

Above the troposphere comes the stratosphere, which extends up to about 50 kilometres (30 miles). Surprisingly, the temperature does not continue to fall; indeed it actually rises, reaching +15 degrees C at the top of the layer. This is because of the presence of ozone, the molecule of which is made up of three oxygen atoms instead of the usual two; ozone is warmed by short-wave radiations from the Sun. However, the rise in temperature does not mean increased heat. Scientifically, temperature is defined by the rate at which the atoms and molecules fly around; the greater the speeds, the higher the temperature. In the stratosphere, there are so few molecules that the 'heat' is negligible. It is the 'ozone layer' which shields us from harmful radiations coming from space. Whether it is being damaged by our own activities is a matter for debate, but the situation needs to be watched.

Above the stratosphere comes the ionosphere, which extends from about 50 to 600 kilometres (30 to 370 miles); it is here that some radio waves are reflected back to the ground, making long-range communication possible. In the ionosphere we find the lovely noctilucent clouds, which are quite unlike ordinary clouds, and may possibly be due to water droplets condensing as ice on to meteoritic particles; their average height is around 80 kilometres (50 miles). The ionosphere is often divided into the mesosphere, up to 80 kilometres (50 miles), and the thermosphere, up to 200 kilometres (125 miles). Beyond comes the exosphere, which has no definite boundary, but simply thins out until the density is no more than that of the interplanetary medium. There is also the Earth's geocorona, a halo of hydrogen gas which extends out to about 95,000 kilometres (60,000 miles).

Aurorae, or polar lights – aurora borealis in the northern hemisphere, aurora australis in the southern – are also found in the ionosphere; the usual limits are from 100 to 700 kilometres (60 to 440 miles), though these limits may sometimes be exceeded. Aurorae are seen in various forms: glows, rays, bands, draperies, curtains and 'flaming patches'. They change very rapidly, and can be

> ► The Earth's atmosphere consists of the troposphere, extending from ground level to a height of between 8 and 17 km (5–10 miles); the stratosphere extends up to around 50 km (30 miles); the mesosphere, between 50 and around 80 km (50 miles); the thermosphere from around 80 up to 200 km (125 miles); beyond this height lies the exosphere.

extremely brilliant. They are due to electrified particles from space, mainly originating in the Sun, which collide with atoms and molecules in the upper atmosphere and make them glow. Because the particles are electrically charged, they tend to cascade down towards the magnetic poles, so that aurorae are best seen from high latitudes. They are very common in places such as Alaska, northern Norway, northern Scotland and Antarctica, but are much rarer from lower latitudes such as those of southern England, and from the equator they are hardly ever seen. Auroral activity is more or less permanent around the so-called auroral ovals, which are 'rings' placed asymmetrically round the magnetic poles. When there are violent disturbances in the Sun, producing high-speed particles, the ovals broaden and expand, producing displays further from the main regions. Aurorae have been known for many centuries. The Roman emperor Tiberius, who reigned from AD 14 to 37, once dispatched his fireengines to the port of Ostia because a brilliant red aurora led him to believe that the whole town was ablaze.

The Earth has a strong magnetic field. The region over which this field is dominant is called the magnetosphere; it is shaped rather like a tear-drop, with its tail pointing away from the Sun. On the sunward side of the Earth, it extends to about 65,000 kilometres (40,000 miles), but on the night side it spreads out much further.

Inside the magnetosphere there are two zones of strong radiation; they were detected by the first successful American satellite, Explorer 1 of February 1958, and are known as the Van Allen zones, in honour of the scientist who designed the equipment. There are two main zones, one with its lower limit at just under 8000 kilometres (5000 miles) and the other reaching out to 37,000 kilometres (23,000 miles). The inner belt, composed chiefly of protons, dips down towards the Earth's surface over the South Atlantic, because the Earth's magnetic field is offset from the axis of rotation, and this 'South Atlantic Anomaly' presents a distinct hazard to sensitive instruments carried in artificial satellites.

It cannot be said that we understand the Earth's magnetic field completely, and there is evidence of periodic reversals, as well as changes in intensity. At least it is certain that the field is due to currents in the iron-rich liquid core. Incidentally, it is worth noting that the Moon and Venus have no detectable magnetic fields, and that of Mars is extremely weak, though that of Mercury is stronger than might have been expected. Magnetically, Earth is quite unlike the other inner planets.

Noctilucent clouds.

These strange, beautiful clouds can often become conspicuous; their origin is uncertain, but they may be due to water droplets condensing on meteoritic particles. This photograph was taken from Alaska in January 1993 (A. Watson).

The Earth—Moon System

The Moon is officially classed as the Earth's satellite, but in many ways it may be better to regard the Earth– Moon system as a double planet; the mass ratio is 81 to 1, whereas for example Titan, the largest satellite of Saturn, has a mass only 1/4150 that of Saturn itself – even though Titan is considerably larger than our Moon.

We are by no means certain about the origin of the Moon. The attractive old theory according to which it simply broke away from the Earth, leaving the hollow now filled by the Pacific Ocean, has long been discounted. It may be that the Earth and the Moon were formed together from the solar nebula, but there is increasing support for the idea that the origin of the Moon was due to a collision between the Earth and a large wandering body, so that the cores of the Earth and the impactor merged, and debris from the Earth's mantle, ejected during the collision, formed a temporary ring round the Earth from which the Moon subsequently built up. The Earth's mantle is much less massive than its core, and this theory would explain why the Moon is not so dense as the Earth; moreover, analyses of the lunar rocks show that the Moon and the Earth are of about the same age.

It is often said that 'the Moon goes round the Earth'. In a way this is true. To be strictly accurate the two bodies move together round their common centre of gravity, or barycentre; however, since the barycentre lies deep inside the Earth's globe, the simple statement is good enough for most purposes.

The orbital period is 27.3 days, and everyone is familiar with the phases, or apparent changes of shape, from new to full. When the Moon is in the crescent stage, the 'dark' side may often be seen shining faintly. There is no mystery about this; it is due to light reflected on to the Moon from the Earth, and is therefore known as earthshine. It can be quite conspicuous. Note, incidentally, that because the Earth and the Moon are moving together round the Sun, the synodic period (that is to say, the interval between one New Moon and the next) is not 27.3 days, but 29.5 days.

The Moon's axial rotation period is equal to its orbital period. This is due to tidal friction over the ages. During its early history, the Moon was much closer to the Earth than it is now, and the Earth's rotation period was shorter; even today the 'day' is becoming longer, while the Moon is being driven outwards from the Earth. However, these effects are very slight. The Moon's distance is increasing at a rate of less than 4 centimetres (1.5 inches) per year.

The captured or 'synchronous' rotation means that there is a part of the Moon which is always turned away from us, so that until 1959, when the Russians sent their probe Lunik 3 on a 'round trip', we knew nothing definite

The New Moon (1 and 9) occurs when the Moon is closest to the Sun. In the Crescent Moon (2), Mare Crisium is prominent between the eastern limb and the terminator. Earthshine is often seen.

The Half Moon, First

Quarter (3) reveals Mare Serenitatis with the great chain of craters near the central meridian. Since the Sun is still low over the area that can be seen, the features are well defined.

The Gibbous Moon (4)

reveals the great ray-craters Tycho and Copernicus. Although the craters are well illuminated and readily identifiable, their spectacular rays are not yet as striking as they will soon become. The Full Moon (5). There are no shadows, and the rays from Tycho and Copernicus are so prominent that crater identification becomes difficult. The lunar maria take on a decidedly dark hue against the brilliant rays.

The Waning Moon (6). This is not as brilliant as the waxing Gibbous Moon. More of the dark maria which were once thought to be seas are illuminated. They are, in fact, gigantic plains of volcanic lava.

about it. In fact it has proved to be basically the same as the region we have always known, though the surface features are arranged in a somewhat different manner.

The Moon has a crust, a mantle and a core. There is a loose upper layer, termed the regolith, from 1 to 20 metres (3 to 65 feet) deep; below comes a layer of shattered bedrock about 1 kilometre (0.6 miles) thick, and then a layer of more solid rock going down to about 25 kilometres (15 miles). Next comes the mantle, and finally the core, which is metal-rich and is probably between 1000 and 1500 kilometres (600 to 930 miles) in diameter. The core is hot enough to be molten, though the central temperature is much less than that of the Earth.

The Moon's low escape velocity means that it has been unable to retain much atmosphere. A trace remains, and was detected by instruments taken to the Moon by Apollo 17 in 1972; the main constituents are helium (due to the solar wind) and argon (seeping out from below the crust). The atmosphere seems to be in the form of a collisionless gas, and the total weight of the entire atmosphere can be no more than about 30 tons. The density is of the order of around 10^{-14} that of the Earth's.

LUNAR	DATA							
Distance from Earth, centre to centre:								
max. (apogee)	406,697 km (252.681 miles)							
mean	384,400 km (238,828 miles)							
min. (perigee)	356,410 km (221,438 miles)							
Orbital period	27.321661 days							
Axial rotation period	27.321661 days							
Synodic period (interval be	tween							
successive New Moons)	29d 12h 44m 3s							
Mean orbital velocity	3680 km/h (2286 miles/h)							
Orbital inclination	5° 9′							
Apparent diameter:	max. 33' 31″							
	mean 31' 6″							
	min. 29' 22"							
Density, water = 1	3.34							
Mass, Earth = 1	0.012							
Volume, Earth = 1	0.020							
Escape velocity	2.38 km/s (1.48 miles/s)							
Surface gravity, Earth = 1	0.165							
Albedo	0.07							
Mean magnitude at Full:	-12.7							
Diameter	3476.6 km (2160 miles)							

▼ The tides are largely raised by the Moon, but the Sun also has an effect. When they act together, the tides are strong (spring tides). When they act at right angles, the tides are weak (neap tides).

The Half Moon, Last Quarter

(7). The rays are less striking; shadows inside the large craters are increasing. The Old Moon (8) occurs just before the New, seen in the dawn sky. Earthshine may often be seen.

43

Features of the Moon

The Moon is much the most spectacular object in the sky to the user of a small telescope. There is an immense amount of detail to be seen, and the appearance changes dramatically from one night to the next because of the changing angle of solar illumination. A crater which is imposing when close to the terminator, or boundary between the daylight and night hemispheres, may be almost impossible to identify near Full Moon, when there are virtually no shadows.

The most obvious features are the wide dark plains known as seas or maria. For centuries now it has been known that there is no water in them (and never has been!), but they retain their romantic names such as the Mare Imbrium (Sea of Showers), Sinus Iridum (Bay of Rainbows) and Oceanus Procellarum (Ocean of Storms). They are of various types. Some, such as the Mare Imbrium, are essentially circular in outline, with mountainous borders; the diameter of the Mare Imbrium is 1300 kilometres (800 miles). Other seas, such as the vast Oceanus Procellarum, are irregular and patchy, so that they give the impression of being lava 'overflows'. There are bays, such as the Sinus Iridum which leads off the Mare Imbrium and is a superb sight when the Sun is rising or setting over it, catching the mountain-tops while the floor is still in shadow and producing the appearance often nicknamed the 'Jewelled Handle'.

Most of the major maria form a connected system. There is, however, one exception: the isolated, wellformed Mare Crisium, near the Moon's north-east limb, which is easily visible as a separate object with the naked eye. It appears elongated in a north–south direction, but this is because of the effect of foreshortening; the north–south diameter is 460 kilometres (285 miles), while the east–west diameter is 590 kilometres (370 miles). Maria still closer to the limb are so foreshortened that they can be made out only under favourable conditions.

The whole lunar scene is dominated by the craters, which range from vast enclosures such as Bailly, 293 kilometres (182 miles) in diameter, down to tiny pits. No part of the Moon is free from them; they cluster thickly in the uplands, but are also to be found on the floors of the maria and on the flanks and crests of mountains. They break into each other, sometimes distorting each other so completely the original forms are hard to trace; some have had their walls so reduced by lava flows that they have become 'ghosts', and some craters have had their seaward walls so breached that they have become bays. Fracastorius, at the edge of the Mare Nectaris, is a good example of this.

Riccioli, a Jesuit astronomer who drew a lunar map in 1651, named the main craters after various personalities, usually scientists. His system has been followed up to the present time, though it has been modified and extended, and later astronomers such as Newton have come off second-best. Some unexpected names are found. Julius Caesar has his own crater, though this was for his association with calendar reform rather than his military prowess.

Central peaks, and groups of peaks, are common, and the walls may be massive and terraced. Yet in profile a crater is not in the least like a steep-sided mine-shaft. The walls rise to only a modest height above the outer surface, while the floor is sunken; the central peaks never rise as high as the outer ramparts, so that in theory a lid could be dropped over the crater! Some formations, such as Plato in the region of the Alps and Grimaldi near the western limb, have floors dark enough to make them identifiable under any conditions of illumination; Aristarchus, in the Oceanus Procellarum, is only 37 kilometres (23 miles) across, but has walls and central peak so brilliant that when lit only by earthshine it has sometimes been mistaken for a volcano in eruption. One crater, Wargentin in the south-west limb area, has been filled with lava to its brim, so that it has taken on the form of a plateau. It is almost 90 kilometres (55 miles) across.

The most striking of all the craters are Tycho, in the southern uplands, and Copernicus in the Mare Nubium. Under high light they are seen to be the centres of systems of bright rays, which spread out for hundreds of kilometres. They are surface features, casting no shadows, so that they are well seen only when the Sun is reasonably high over them; near Full Moon they are so prominent that they drown most other features. Interestingly, the Tycho rays do not come from the centre of the crater, but are tangential to the walls. There are many other minor raycentres, such as Kepler in the Oceanus Procellarum and Anaxagoras in the north polar area.

The main mountain ranges form the borders of the regular maria; thus the Mare Imbrium is bordered by

▼ The Alps. Part of the Mare Imbrium; the craters to the lower part of the picture are Archimedes (left), Aristillus and Autolycus. The low-walled formation with two interior craterlets is Cassini. The Alpine Valley can be seen cutting through the Alpine range near the top of the picture. the Alps, Apennines and Carpathians. Isolated peaks and hills abound, and there are also domes, which are low swellings often crowned by summit craterlets. One feature of special interest is the Straight Wall, in the Mare Nubium – which is not straight, and is not a wall! The land to the west drops by about 300 metres (1000 feet), so that the 'wall' is simply a fault in the surface. Before Full Moon its shadow causes it to appear as a black line; after full it reappears as a bright line, with the Sun's rays shining on its inclined face. It is by no means sheer, and the gradient seems to be no more than 40 degrees. In the future it will no doubt become a lunar tourist attraction....

Valleys are found here and there, notably the great gash cutting through the Alps. The so-called 'Rheita Valley' in the south-eastern uplands is really a chain of craters which have merged, and crater-chains are very common on the Moon, sometimes resembling strings of beads. There are also rills - alternatively known as rilles or clefts - which are crack-like collapse features. Some of these, too, prove to be crater-chains either wholly or in part. The most celebrated rills are those of Hyginus and Ariadaeus, in the region of the Mare Vaporum, but there are intricate rill-systems on the floors of some of the large craters, such as Gassendi, near the northern boundary of the Mare Humorum, and Alphonsus, the central member of a chain of great walled plains, near the centre of the Moon's disk of which the flat-floored, 148-kilometre (92-mile) Ptolemaeus is the largest crater.

Many of the maria are crossed by ridges, which are low, snaking elevations of considerable length. Ridges on the seas are often the walls of ghost craters which have been so completely inundated by lava that they are barely recognizable.

It is now agreed that the craters were produced by a violent meteoritic bombardment which began at least 4500 million years ago and ended about 3850 million years ago. There followed widespread vulcanism, with

magma pouring out from below and flooding the basins. The lava flows ended rather suddenly about 3200 million years ago, and since then the Moon has shown little activity apart from the formation of an occasional impact crater. It has been claimed that the ray-craters Tycho and Copernicus may be no more than a thousand million years old, though even this is ancient by terrestrial standards. Even the youngest craters are very ancient by terrestrial standards.

There is little activity now; there are occasional localized glows and obscurations, known as Transient Lunar Phenomena (TLP), thought to be due to gaseous release from below the crust, but all in all the Moon today is essentially changeless.

▲ Copernicus. Stadius and Eratosthenes. Copernicus is the large crater to the lower left; it is one of the major ray-centres of the Moon. Eratosthenes, smaller but equally well formed, is to the upper right, at the end of the Apennine range. Stadius, to the right of Copernicus, is a 'ghost' crater whose walls have been levelled by the mare lava to such an extent that they are now barely traceable.

Ptolemaeus group.

A great chain of walled plains near the centre of the Moon's disk. Ptolemaeus is to the top of the picture, at the centre; below it comes Alphonsus, with a reduced central peak and dark patches on its floor; below Alphonsus is Arzachel, smaller but with higher walls and a central peak. The walled plain Albategnius lies to the left of Ptolemaeus.

Lunar Landscapes

L unar photographs taken with even small telescopes can show a surprising amount of detail, and there always appears to be something new to see. It is not hard to compile one's own lunar photographic atlas.

NAMED NEAR-SIDE SEAS (MARIA)

Sinus Aestuum Mare Australe Mare Crisium Palus Epidemiarum Mare Foecunditatis Mare Frigoris Mare Humboldtianum Mare Humorum Mare Imbrium Sinus Iridum Mare Marginis Sinus Medii Lacus Mortis Palus Nebularum Mare Nectaris Mare Nubium Mare Orientale Oceanus Procellarum **Palus Putredinis** Sinus Roris Mare Serenitatis Mare Smythii Palus Somnii Lacus Somniorum Mare Spumans Mare Tranquillitatis Mare Undarum Mare Vaporum

The Bay of Heats The Southern Sea The Sea of Crises The Marsh of Epidemics The Sea of Fertility The Sea of Cold Humboldt's Sea The Sea of Humours The Sea of Showers The Bay of Rainbows The Marginal Sea The Central Bay The Lake of Death The Marsh of Mists The Sea of Nectar The Sea of Clouds The Eastern Sea The Ocean of Storms The Marsh of Decav The Bay of Dews The Sea of Serenity Smyth's Sea The Marsh of Sleep The Lake of the Dreamers The Foaming Sea The Sea of Tranquility The Sea of Waves The Sea of Vapours

▲ Sinus Iridum –

the 'Jewelled Handle' appearance. The Sun is rising over the bay, and the rays are catching the mountainous border while the lower-lying land is still in shadow. The two small craterlets to the right of the Bay are Helicon and Le Verrier.

The Posidonius area.

This region is the largewalled plain at the bottom of the picture; its smaller companion is Chacornac. The two large craters at the top are Atlas and Hercules; to their left is Bürg, with the dark plain of the Lacus Mortis and an extensive system of rills.

> ◄ Lunar rills. Two of the best-known rills are shown here. The Hyginus Rill, near the centre, is actually a crater-chain; the largest feature, Hyginus, is 6 km (4 miles) in diameter. The long Ariadaeus Rill, to the right, is more 'cracklike'; Ariadaeus itself is 15 km (9 miles) in diameter. To the right are the dark-floored Boscovich and Julius Caesar.

MAIN MOUNTAIN RANGES

Alps	Northern border of Imbrium
Altai Scarp	South-west of Nectaris, from Piccolomini
Apennines	Bordering Imbrium
Carpathians	Bordering Imbrium to the south
Caucasus	Separating Serenitatis and Nebularum
Cordillera	Limb range, near Grimaldi
Haemus	Southern border of Serenitatis
Harbinger	Clumps of peaks in Imbrium, near Aristarchus
Jura	Bordering Iridum
Percy	NW border of Humorum; not a major range
Pyrenees	Clumps of hills bordering Nectaris to the east
Riphaeans	Short range in Nubium
Rook	Limb range, associated with Orientale
Spitzbergen	Mountain clump in Iridum, north of Archimedes
Straight Range	In Imbrium, near Plato; very regular
Taurus	Mountain clumps east of Serenitatis
Tenerife	Mountain clumps in Imbrium, south of Plato
Ural	Extension of the Riphaeans

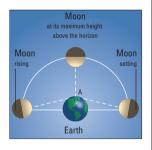
 Thebit and the straight wall. Thebit, on the edge of the Mare Nubium, is 60 km (37 miles) in diameter. It is interrupted by a smaller crater, Thebit A, which is in turn broken by the smaller Thebit F – demonstrating the usual arrangement of lunar cratering. To the left of Thebit is the fault misnamed the Straight Wall; to the left of the Wall is the well-formed, 18-km (11-mile) crater Birt, associated with a rill which ends in a craterlet.

The Far Side of the Moon



▲ Libration in longitude. X is the centre of the Moon's

disk, as seen from Earth. At position 1 the Moon is at perigee. After a quarter of its orbit it has reached position 2; but since it has travelled from perigee it has moved slightly faster than its mean rate, and has covered 96° instead of 90° As seen from Earth, X lies slightly east of the apparent centre of the disk. and a small portion of the far side has come into view in the west. After a further quarter-month the Moon has reached position 3. It is now at apogee, and X is again central. A further 84° is covered between positions 3 and 4, and X is displaced towards the west, so that an area beyond the mean eastern limb is uncovered. At the end of one orbit the Moon has arrived back at 1. and X is once more central on the Moon's disk as seen from Earth.



L ook at the Moon, even with the naked eye, and you will see the obvious features such as the principal maria. The positions of these features on the disk are always much the same, because of the synchronous rotation. Yet there are slight shifts, due to the effects known as librations. All in all we can examine a grand total of 59 per cent of the lunar surface, and only 41 per cent is permanently averted, though of course we can never see more than 50 per cent.

The most important libration – the libration in longitude – is due to the fact that the Moon's path round the Earth is elliptical rather than circular, and it moves at its fastest when closest to us (perigee). However, the rate of axial rotation does not change, so that the position in orbit and the amount of axial spin become periodically 'out of step'; we can see a little way round alternate mean limbs. There is also a libration in latitude, because the Moon's orbit is inclined by over 5 degrees, and we can see for some distance beyond the northern and southern limbs. Finally there is a diurnal or daily libration, because we are observing from the surface, not the centre of the globe.

All these effects mean that the 'libration regions' are carried in and out of view. They are so foreshortened that it is often difficult to distinguish between a crater and a ridge, and before 1959 our maps of them were very imperfect. About the permanently hidden regions nothing definite was known. It was reasonable to assume that they were basically similar to the familiar areas - though some strange ideas had been put forward from time to time. The last-century Danish astronomer Andreas Hansen once proposed that all the Moon's air and water had been drawn round to the far side, which might well be inhabited! The first pictures of the far side were obtained in October 1959 by the Russian space probe Lunik 3 (also known as Luna 3). It went right round the Moon, taking pictures of the far side and later sending them back by television techniques. The pictures are very blurred and lacking in detail, but they were good enough to show that, as expected, the far side is just as barren and just as craterscarred as the areas we have always known. Later spacecraft, both manned and automatic, have enabled us to draw up very complete maps of the entire lunar surface.

There is a definite difference between the near and the far sides, no doubt because the Moon's rotation has been synchronous since a fairly early stage in the evolution of the Earth–Moon system; the crust is thickest on the far side. One major sea, the Mare Orientale, lies mainly on the hidden regions; only a small part of it can be seen from Earth, and then only under conditions of favourable libration. The spacecraft pictures have shown it to be a vast, multi-ringed structure which is probably the youngest of all the lunar seas. Otherwise there are no large maria on the far side, and this is the main difference between the two hemispheres.

One very interesting object is Tsiolkovskii, 240 kilometres (150 miles) in diameter. It has a dark floor which gives the impression of being shadowed in many photographs, though the real cause of the darkness is the hue of the floor itself; there is no doubt that we are seeing a lake of solidified lava, from which a central peak rises. In many ways Tsiolkovskii seems to be a sort of link between a crater and a mare. It intrudes into a larger but less regular basin, Fermi, which has the usual light-coloured interior.

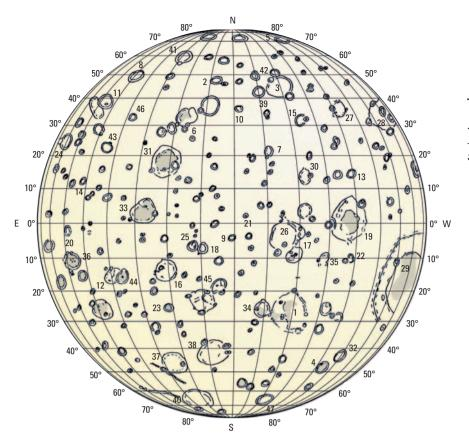
Many of the familiar types of features are seen on the far side, and the distribution of the craters is equally nonrandom; when one formation breaks into another, it is always the smaller crater which is the intruder. Valleys, peaks and rays systems exist. Though the Moon has no overall magnetic field that we can detect, there are regions of localized magnetism here and there; one of these lies near the rather irregular far-side crater Van de Graaff. It has been suggested that the Moon used to have a definite magnetic field which has now died away.

On the original Lunik 3 picture a long, bright feature running for hundreds of kilometres was shown, and was thought to be a mountain range which was promptly named in honour of the Soviet Union. Alas, it was later found that the feature is nothing more than a surface ray, and the Soviet Mountains were tactfully deleted from the maps. However, it was surely right to name the most imposing far-side feature in honour of Konstantin Eduardovich Tsiolkovskii, the great pioneer who was writing about spaceflight almost a hundred years ago.

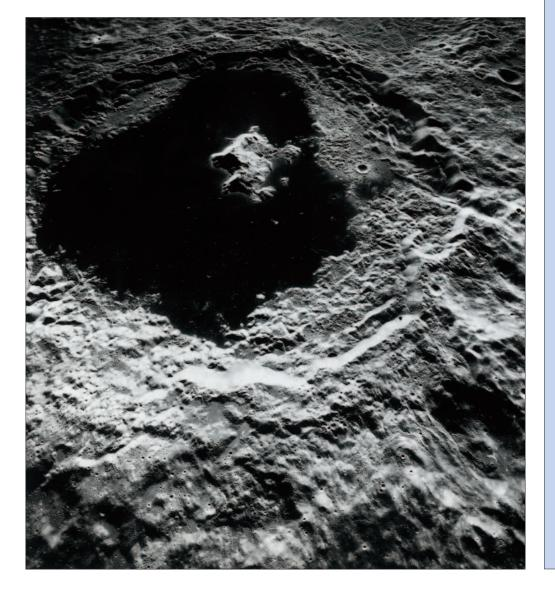
◄ Diurnal libration. We are observing from the Earth's surface at A, not its centre, so that we can see a little way alternately round the northern and southern limbs.

► Van de Graaff is a large but rather irregular formation, perhaps compound, notable because of the amount of remnant magnetism in and near it. Its floor contains several smaller craters. The wall is broken (top right-hand corner) by Birkeland, a well-formed crater with a prominent central peak.





▼ **Tsiolkovskii** is exceptional in many ways. It is 240 km (150 miles) in diameter, with terraced walls and a massive central mountain structure. The darkness is caused by lava; in fact Tsiolkovskii seems to be intermediate in type of lunar feature, falling somewhere between a crater and a mare, or sea.



The far side of the Moon							
- first recorded from the							
Soviet space probe Lunik 3 in							
1959, and now fully mapped.							


FAR-SIDE	FEATU	RES
Name	Lat. °	Long. °
1 Apollo	37 S	153 W
2 Avogadro	64 N	165 E
3 Birkhoff	59 N	148 W
4 Boltzmann	55 S	115 W
5 Brianchon	77 N	90 W
6 Campbell	45 N	152 E
7 Cockcroft	30 N	164 W
8 Compton	55 N	104 E
9 Daedalus	6 S	180
10 Dunér	45 N	179 E
11 Fabry	43 N	100 E
12 Fermi	20 S	122 E
13 Fersman	18 N	126 W
14 Fleming	15 N	109 E
15 Fowler	43 N	145 W
16 Gagarin	20 S	150 E
17 Galois	16 S	153 W
18 Heaviside	10 S	167 E
19 Hertzsprung	0	130 W
20 Hirayama	6 S	93 E
21 Icarus	6 S	173 W
22 Joffe	15 S	129 W
23 Jules Verne	36 S	146 E
24 Joliot	26 N	94 E
25 Keeler	10 S	162 E
26 Korolev	5 S	157 W
27 Landau	42 N	119 W
28 Lorentz	34 N	100 W
29 Lowell	13 S	103 W
30 Mach	18 N	149 W
31 Mare Moscoviense		147 E
32 Mendel	49 S	110 W
33 Mendeléev	6 N	141 E
34 Oppenheimer	35 S	166 W
35 Paschen	14 S	141 W
36 Pasteur	12 S	105 E
37 Planck	57 S	135 E
38 Poincaré	57 S	161 E
39 Rowland	57 N	163 W
40 Schrödinger	75 S	133 E
41 Schwarzschild	71 N	120 E
42 Sommerfeld	65 N	161 W
43 Szilard	34 N	106 E
44 Tsiolkovskii	21 S	129 E
45 Van de Graaff	27 S	172 E
46 H. G. Wells	41 N	122 E
47 Zeeman	75 S	135 W

Missions to the Moon

▼ Apollo 15. The first mission in which a 'Moon Car'. or Lunar Roving Vehicle, was taken to the Moon, enabling the astronauts to explore much greater areas. Astronaut Irwin stands by the Rover, with one of the peaks of the Apennines in the background. The electrically powered Rovers performed faultlessly. The peak is much further from the Rover than may be thought; distances on the Moon are notoriously difficult to estimate

The Russians took the lead in exploring the Moon with spacecraft. Their Luniks contacted the Moon in 1959, and they were also the first to make a controlled landing with an automatic probe. Luna 9 came gently down in the Oceanus Procellarum, on 3 February 1966, and finally disposed of a curious theory according to which the lunar seas were coated with deep layers of soft dust. Later, the Russians were also able to send vehicles to the Moon, collect samples of lunar material, and bring them back to Earth. It is now known that they had planned a manned landing there in the late 1960s, but had to abandon the idea when it became painfully clear that their rockets were not sufficiently reliable. By 1970 the 'Race to the Moon' was definitely over.

American progress had been smoother. The Ranger vehicles crash-landed on the Moon, sending back data and pictures before being destroyed; the Surveyors made soft landings, obtaining a tremendous amount of information; and between 1966 and 1968 the five Orbiters went round and round the Moon, providing very detailed and accurate maps of virtually the entire surface. Meanwhile, the Apollo programme was gathering momentum.



By Christmas 1968 the crew of Apollo 8 were able to go round the Moon, paving the way for a landing. Apollo 9 was an Earth-orbiter, used to test the lunar module which would go down on to the Moon's surface. Apollo 10, the final rehearsal, was another lunar orbiter; and then, in July 1969, first Neil Armstrong, then Edwin 'Buzz' Aldrin, stepped out on to the bleak rocks of the Mare Tranquillitatis from the *Eagle*, the lunar module of Apollo 11. Millions of people on Earth watched Armstrong make his immortal 'one small step' on to the surface of the Moon. The gap between our world and another had at last been bridged.

Apollo 11 was a preliminary mission. The two astronauts spent more than two hours outside their module, setting up the first ALSEP (Apollo Lunar Surface Experimental Package), which included various instruments - for example a seismometer, to detect possible 'moon-quakes'; a device for making a final search for any trace of lunar atmosphere, and an instrument designed to collect particles from the solar wind. Once their work was completed (interrupted only briefly by a telephone call from President Nixon) the astronauts went back into the lunar module; subsequently they lifted off, and rejoined Michael Collins, the third member of the expedition, who had remained in lunar orbit. The lower part of the lunar module was used as a launching pad, and was left behind, where it will remain until it is collected and removed to a lunar museum. The return journey to Earth was flawless.

Apollo 12 (November 1969) was also a success; astronauts Conrad and Bean were even able to walk over to an old Surveyor probe, which had been on the Moon ever since 1967, and bring parts of it home. Apollo 13 (April 1970) was a near-disaster; there was an explosion during the outward journey, and the lunar landing had to be abandoned. With Apollo 14 (January 1971) astronauts Shepard and Mitchell took a 'lunar cart' to carry their equipment, and with the three final missions, Apollo 15 (July 1971), 16 (April 1972) and 17 (December 1972) a Lunar Roving Vehicle (LRV) was used, which increased the range of exploration very considerably. One of the Apollo 17 astronauts, Dr Harrison Schmitt, was a professional geologist who had been given training specially for the mission.

The Apollo programme has increased our knowledge of the Moon beyond all recognition – and yet in a way it

▲ Apollo 16. The Lunar Module ascends from the Moon's surface towards the Command Module, Mare Fecunditatis can be seen in the background. The Rover performed faultlessly. Astronauts Duke and Young explored a wide area, and set up a number of scientific experiments in the Apollo Lunar Surface Experimental Package (ALSEP). The Lunar Module was designed to make a landing on the Moon and return the astronauts to orbit. The upper section has one ascent engine only, and there can be no second chance. The photograph was taken from the orbiting Command Module.

was limited; the missions were really in the nature of reconnaissances. The various ALSEPs continued operating for some years, until they were eventually switched off mainly on financial grounds.

No men have been to the Moon since 1972, though there have been a few unmanned missions. In 1993 the Japanese probe Hiten crashed on the Moon near the crater Furnerius, and images were also sent back by the Galileo probe en route to Jupiter. We may hope for the establishment of a Lunar Base and a Lunar Observatory in the foreseeable future. To quote Eugene Cernan, commander of Apollo 17, when I talked with him:

'I believe we'll go back. We went to the Moon not initially for scientific purposes, but for national and political ones which was just as well, because it enabled us to get the job done! When there is real motivation, for instance to use the Moon as a base for exploring other worlds in the Solar System, or set up a full-scale scientific base, then we'll go back. There will be others who will follow in our steps.'



▲ The scene from Apollo 17. The Lunar Rover is well shown. The sky is of course jet-black; one is reminded of Buzz Aldrin's description of the Moon as 'magnificent desolation'.




▲ Earthrise. This picture was taken from Apollo 17, the last manned lunar mission. It shows the crescent Earth rising over the limb of the Moon; when the photograph was taken, Apollo 17 was in lunar orbit.

► Apollo 17. During one of the Moon walks, Dr Schmitt, the geologist, suddenly called attention to what seemed to be orange soil inside a small crater, unofficially named Shorty. At first it was thought to indicate recent fumarole activity, but the colour was due to very small, very ancient glassy 'beads'.



Clementine and Prospector

Clementine. The latest American lunar probe was paid for by the Department of Defense. It weighed 140 kg (300 lb), and carried an array of sensors.



The 1994 mission to the Moon, Clementine, was named after an old American mining song – because, after the lunar part of its programme, the probe was scheduled to go on to an asteroid, and it has been suggested that in the future it may be possible to carry out mining operations on asteroids.

Clementine was funded partly by NASA and partly by the US Department of Defense. The military authorities were anxious to test instruments and techniques capable of locating hostile ballistic missiles, and the only way to circumvent the strict regulations about this sort of activity was to go to the Moon. Therefore, the Department could test its anti-ballistic missile system and do some useful scientific work as well.

Clementine was launched on 24 January 1994 from the Vandenburg Air Force Base in California, and began its Earth programme. It weighed 140 kilograms (300 lb) and carried an array of advanced sensors. After completing this part of its mission several manoeuvres were carried out, and Clementine entered lunar orbit on 21 February 1995. For $2^{1}/_{2}$ months it orbited the Moon in a highly inclined path, which took it from 415 kilometres (260 miles) to 2940 kilometres (1830 miles) from the Moon; a full research programme was successfully completed.

Clementine surveyed the whole of the Moon. Many gravity measurements were made, and superb images obtained; the inclined orbit meant that the polar regions could be mapped more accurately than ever before. For example, there were detailed views of the vast South Pole–Aitken Basin which is 2250 kilometres (1400 miles) in diameter and 12 kilometres (7 miles) deep. There was also the Mendel-Rydberg Basin, 630 kilometres (390 miles) across, which is less prominent because it lies under a thick blanket of debris from the adjacent Mare Orientale.

It was claimed that Clementine had detected indications of ice inside some of the polar craters, whose floors are always in shadow – but ice did not seem at all probable on a world such as the Moon. Clementine left lunar orbit on 3 May 1995; it had been hoped to rendezvous with a small asteroid, Geographos, but a programming error ruled this out. The next lunar probe, Prospector, was launched on 3 January 1998, and carried out an extensive mapping survey. On 31 July 1999 it was deliberately crashed into a polar crater, in the hope that water might be detected in the debris, but no signs of water were found and the idea of lunar ice has been generally abandoned.

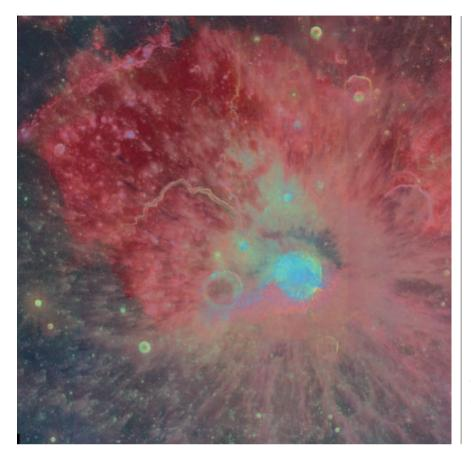


Launch of Clementine.

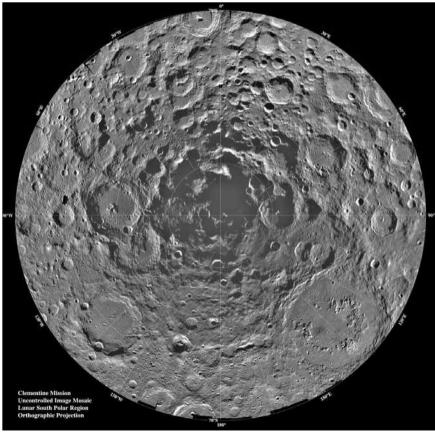
The probe was launched on 24 January 1994 from the Vandenburg Air Force Base, and put into a circular orbit round the Earth. It departed for lunar orbit on 21 February, and spent two months mapping the Moon – particularly the polar areas, which were less well known than the rest of the surface.

Colour mosaic of

Clementine images of the Aristarchus plateau, on the Moon's near side. The bright blue area in this false-colour image is the Aristarchus crater, which is 42 km (26 miles) in diameter. Pyroclastics (fragmental volcanic ejecta), which appear reddish here, surround the crater. The pyroclastics probably formed from gas-driven eruptions that leave deposits rich in glass droplets frozen from the spray of molten lava.




▼ An impression of Prospector. The spacecraft was deliberately crashed on to the Moon in the search for ice.



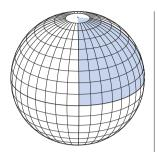
▲ The South Polar Region of the Moon as imaged from Clementine, showing some of the huge craters.

► The impact site of Prospector, in the lunar south polar region near the craters Moretus and Short.





The Moon: First Quadrant (North-east)



The First Quadrant is occupied largely by sea. The whole of the Mare Serenitatis and Mare Crisium are included, and most of the Mare Tranquillitatis and the darkish Mare Vaporum, with parts of the Mare Frigoris and Mare Foecunditatis. There are also some small seas close to the limb (Smythii, Marginis, Humboldtianum) which are never easy to observe because they are so foreshortened. There are also large walled plains close to the limb, such as Neper and Gauss.

In the south, the Mare Serenitatis is bordered by the Haemus Mountains, which rise to 2400 metres (7800 feet). The Alps run along the southern border of the Mare Frigoris, and here we find the magnificent Alpine Valley, which is 130 kilometres (80 miles) long and is much the finest formation of its type on the Moon; a delicate rill runs along its floor, and there are obscure parallel and transverse valleys. Mont Blanc, in the Alps, rises to 3500 metres (11,500 feet). Part of the Apennine range extends into this quadrant, with lofty peaks such as Mount Bradley and Mount Hadley, both over 4000 metres (13,000 feet) high. There are several major rill systems (Ariadaeus, Hyginus, Triesnecker, Ukert, Bürg) and an area near Arago which is rich in domes. The Apollo 11 astronauts landed in the Mare Tranquillitatis, not far from Maskelyne, and Apollo 17 came down in the area of Littrow and the clumps of hills which are called the Taurus Mountains.

Agrippa A fine crater with a central peak and terraced walls. It forms a notable pair with its slightly smaller neighbour **Godin**.

Arago A well-formed crater, with the smaller, bright **Manners** to the south-east. Close to Arago is a whole collection of domes – some of the finest on the Moon; many of them have summit craterlets.

Archytas The most prominent crater on the irregular Mare Frigoris. It has bright walls and a central peak.

Ariadaeus A small crater associated with a major rill system. The main rill is almost 250 kilometres (150 miles) long, and has various branches, one of which connects the system with that

Crater	Diameter, km	Lat. °N	Long. °E	Crater	Diameter, km	Lat. °N	Long. °E
Agrippa	48	4	11	Hyginus	6	8	6
Apollonius	48	5	61	Jansen	26	14	29
Arago	29	6	21	Julius Caesar		9	15
Archytas	34	59	5	Le Monnier	55	26	31
Ariadaeus	15	5	17	Linné	11	28	12
Aristillus	56	34	1	Littrow	35	22	31
Aristoteles	97	50	18	Macrobius	68	21	46
Atlas	69	47	44	Main	48	81	9
Autolycus	36	31	1	Manilius	36	15	9
Bessel	19	22	18	Manners	16	5	20
Bond, W.C.	160	64	3	Maskelyne	24	2	30
Boscovich	43	10	11	Mason	31	43	30
Bürg	48	45	28	Menelaus	32	16	16
Cassini	58	40	5	Messala	128	39	60
Cauchy	13	10	39	Neper	113	7	83
Cayley	13	4	15	Peirce	19	18	53
Challis	56	78	9	Picard	34	15	55
Chacornac	48	30	32	Plana	39	42	28
Cleomedes	126	27	55	Plinius	48	15	24
Condorcet	72	12	70	Posidonius	96	32	30
De la Rue	160	67	56	Proclus	29	16	47
Democritus	37	62	35	Rømer	37	25	37
Dionysius	19	3	17	Ritter	32	2	19
Endymion	117	55	55	Sabine	31	2	20
Eudoxus	64	44	16	Sulpicius Gall	us 13	20	12
Firmicus	56	7	64	Taquet	10	17	19
Gärtner	101	60	34	Taruntius	60	6	48
Gauss	136	36	80	Thales	39	59	41
Geminus	90	36	57	Theaetetus	26	37	6
Gioja	35	Nor	th polar	Tralles	48	28	53
Godin	43	2	10	Triesnecker	23	4	4
Hercules	72	46	39	Ukert	23	8	1
Hooke	43	41	55	Vitruvius	31	18	31

of **Hyginus** – which is curved, and is mainly a craterlet-chain. Another complex rill system is associated with **Triesnecker** and **Ukert**. All these features are visible with a small telescope under good conditions.

Aristillus This makes up a group together with **Archimedes** (which is shown on the map of the Second Quadrant) and **Autolycus**. All three are very prominent. Under high illumination Autolycus is also seen to be the centre of a minor raysystem.

Aristoteles This and **Eudoxus** form a prominent pair of walled plains. Aristoteles has walls rising to 3300 metres (11,000 feet) above the floor. **Atlas** and **Hercules** form another imposing pair. Atlas has complex floor-detail, while inside Hercules there is one very bright crater.

Bessel The main formation on the Mare Serenitatis; a wellformed crater close to a long ray which crosses the mare and seems to belong to the Tycho system.

Bürg A crater with a concave floor; the very large central peak is crowned by a craterlet (**Rømer** is another example of this.) Bürg stands on the edge of a dark plain which is riddled with rills.

Challis This and **Main** form a pair of 'Siamese twins' – a phenomenon also found elsewhere, as with Steinheil and Watt in the Fourth Quadrant.

Cleomedes A magnificent enclosure north of Mare Crisium. The wall is interrupted by one very deep crater, **Tralles**.

Dionysius One of several very brilliant small craterlets in the rough region between Mare Tranquillitatis and Mare Vaporum; others are **Cayley, Whewell** and **Silberschlag**.

Endymion A large enclosure with a darkish floor. It joins the larger but very deformed **De la Rue**.

Gioja The north polar crater – obviously not easy to examine from Earth. It is well formed, and intrudes into a larger but low-walled formation.

Julius Caesar This and Boscovich are low-walled, irregular formations, notable because of their very dark floors.

Le Monnier A fine example of a bay, leading off the Mare Serenitatis. Only a few mounds of its seaward wall remain.

Linné A famous formation. It was once suspected of having changed from a craterlet into a white spot at some time between 1838 and 1866, but this is certainly untrue. It is a small, bowl-shaped crater standing on a white patch.

Manilius A fine crater near Mare Vaporum, with brilliant walls; it is very prominent around the time of Full Moon. So too is **Menelaus**, in the Haemus Mountains.

Picard This and **Peirce** are the only prominent craters in the Mare Crisium.

Plinius A superb crater 'standing sentinel' on the strait between Mare Serenitatis and Mare Tranquillitatis. It has high, terraced walls; the central structure takes the form of a twin crater.

Posidonius A walled plain with low, narrow walls and a floor crowded with detail. It forms a pair with its smaller neighbour **Chacornac**.

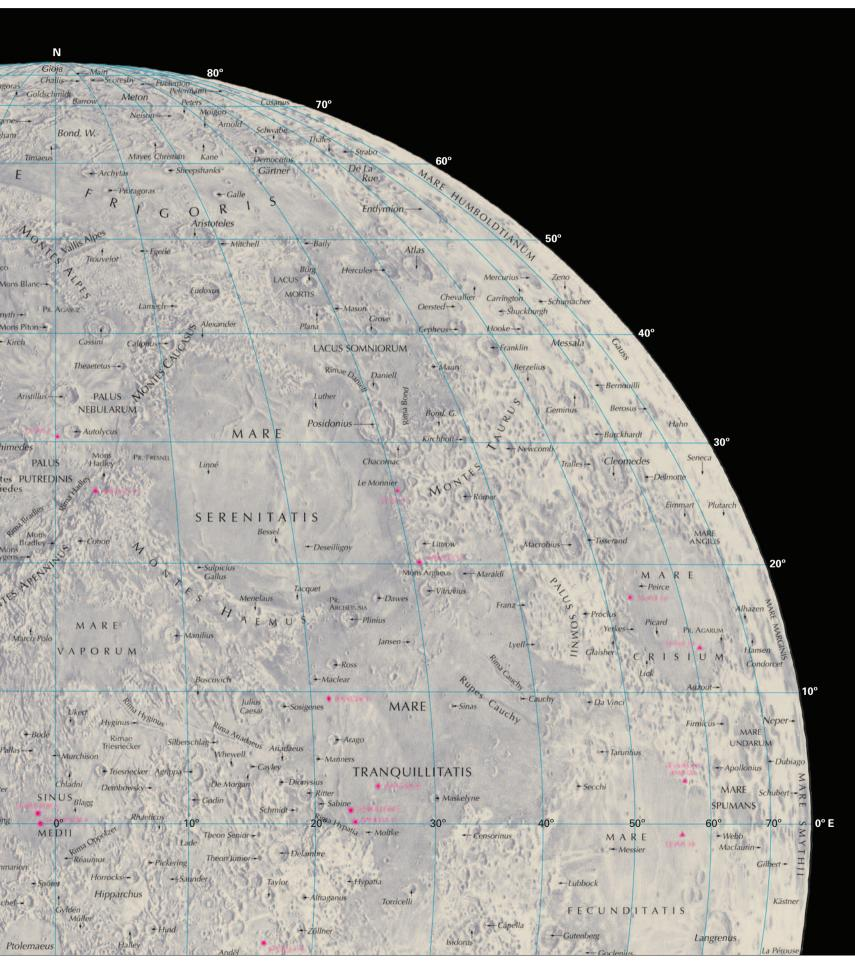
Proclus One of the most brilliant craters on the Moon. It is the centre of an asymmetrical ray system; two rays border the **Palus Somnii**, which has a curiously distinctive tone.

Sabine This and **Ritter** make up a pair of almost perfect twins – one of many such pairs on the Moon.

Taruntius A fine example of a concentric crater. There is a central mountain with a summit pit, and a complete inner ring on the floor. This sort of arrangement is difficult to explain by random impact.

Thales A crater near De la Rue, prominent near Full Moon because it is a ray-centre.

Vitruvius On the Mare Tranquillitatis, near the peak of Mount Argaeus. It has bright walls, with a darkish floor and a central peak.



ATLAS OF THE UNIVERSE

The Moon: Second Quadrant (North-west)



This is the 'marine quadrant', containing virtually the whole of the Mare Imbrium and most of the Oceanus Procellarum, as well as the Sinus Aestuum, Sinus Roris, a small part of the Sinus Medii and a section of the narrow, irregular Mare Frigoris. The Sinus Iridum, leading off the Mare Imbrium, is perhaps the most beautiful object on the entire Moon when observed at sunrise or sunset, when the solar rays catch the top of the Jura Mountains which border it. There are two prominent capes, Laplace and Heraclides; the seaward wall of the bay has been virtually levelled. It was in this area that Russia's first 'crawler', Lunokhod 1, came down in 1970.

The Apennines make up the most conspicuous mountain range on the Moon; with the lower Carpathians in the south, they make up much of the border of the Mare Imbrium. The Straight Range, in the northern part of the Mare, is made up of a remarkable line of peaks rising to over 1500 metres (5000 feet); the range is curiously regular, and there is nothing else quite like it on the Moon. The Harbinger Mountains, in the Aristarchus area, are made up of irregular clumps of hills. Isolated peaks include Pico and Piton, in the Mare Imbrium. Pico is very conspicuous, and is 2400 metres (7900 feet) high; the area between it and Plato is occupied by a ghost ring which was once called Newton, though the name has now been transferred to a deep formation in the southern uplands and the ghost has been relegated to anonymity.

Anaxagoras A well-formed crater with high walls and central peak. It is very bright, and is the centre of a major ray-system, so that it is easy to find under all conditions of illumination.

Archimedes One of the best-known of all walled plains; regular, with a relatively smooth floor. It forms a splendid trio with Aristillus and Autolycus, which lie in the First Quadrant.

Aristarchus The brightest crater on the Moon. Its brilliant walls and central peak make it prominent even when lit only by earthshine; there are strange darkish bands running from the central peak to the walls. Close by is **Herodotus**, of similar size but normal brightness. This is the area of the great **Schröter Valley**, which begins in a 6-kilometre (4-mile) crater outside Herodotus; broadens to 10 kilometres (6 miles), producing the feature nicknamed the Cobra-Head, and then winds its way across the plain. The total length is 160 kilometres (100 miles), and the maximum depth 1000 metres (3300 feet). It was discovered by the German astronomer Johann Schröter, and is called after him, though Schröter's own crater is a long way away in the area of Sinus Medii and Sinus Aestuum. Many TLP have been recorded in this area.

Beer This and **Feuillé** are nearly identical twins – one of the most obvious craterlet-pairs on the Moon.

Birmingham Named not after the city, but after an Irish astronomer. It is low-walled and broken, and one of several formations of similar type in the far north; others are **Babbage**, **South** and **John Herschel**.

Carlini One of a number of small, bright-walled craterlets in the Mare Imbrium. Others are *Caroline Herschel*, *Diophantus*, *De l'Isle* and *Gruithuisen*.

Copernicus The 'Monarch of the Moon', with high, terraced walls and a complex central mountain group. Its ray-system is second only to that of Tycho, so that at or near Full Moon it dominates the entire area.

Einstein A great formation in the limb region, beyond the low, double and very reduced **Struve**. Einstein has a large central crater. It is visible only under conditions of favourable libration (and is not shown on the map) – as when I discovered it in 1945, using my 30-centimetre (12-inch) reflector.

Eratosthenes A magnificent crater, with massive walls and a high central peak; it marks one end of the Apennines, and

is very like Copernicus apart from the fact that it lacks a comparable ray-system. West of it is **Stadius**, a typical ghost ring; it has a diameter of 70 kilometres (44 miles), but its walls have been so reduced that they are barely traceable. Probably the walls can be nowhere more than about 10 metres (33 feet) high.

Hevelius One of the great chain which includes Grimaldi and Riccioli (in the Third Quadrant) and **Cavalerius**. Hevelius has a convex floor and a low central peak; a system of rills lies on the floor. West of Hevelius is **Hedin**, visible only under conditions of extreme libration; it is 98 kilometres (61 miles) in diameter, with irregular, broken walls.

Kepler A bright crater, and the centre of a major ray-system. Its southern neighbour, **Encke**, is of about the same size, but is much less bright and has no comparable ray-system.

Le Verrier This and *Helicon* make up a prominent crater-pair in the Mare Imbrium, near Sinus Iridum.

Lichtenberg A small crater which glows against the dark mare surface. Unusual coloration effects have been reported here.

Plato A large walled plain with fairly low walls, and an irongrey floor which makes it readily identifiable under any conditions of illumination. There are a few craterlets on the floor, some of which can be 'missed' when they ought logically to be visible. Plato is perfectly circular, though as seen from Earth it is foreshortened into an oval.

Pythagoras Were it further on the disk, Pythagoras would be truly magnificent, with its high, terraced walls and massive central peak. Further along the limb, to the south, is the smaller, similar but still very imposing **Xenophanes**.

Timocharis A well-marked formation with a central crater (a

peculiarity which it shares with Lambert). Timocharis is the

centre of a rather obscure system of rays.

Gruithuisen

Harding

Harpalus

Herodotus

Herschel, Caroline

Herschel, John

Helicon

Hevelius

16

23

52

29

37

13

145

122

33

43

53

40

23

34

62

2

40

70

43

23

50

31

41

67

Sömmering

South

Struve

Timaeus

Timocharis

Ulugh Beigh

Xenophanes

27

98

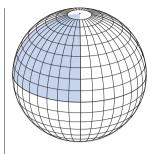
160

34

35

70

108



ç	SFLECT	FD CF	RATERS	SECOND	QUADR	ANT	
Crater	Diameter, km			Crater	Diameter, km		L
Anaxagoras	52	75	10	Horrebow	32	59	
Anaximander	87	66	48	Hortensius	16	6	
Anaximenes	72	75	45	Kepler	35	8	
Archimedes	75	30	4	Kirch	11	39	
Aristarchus	37	24	48	Krafft	51	17	
Beer	11	27	9	Kunowsky	31	3	
Bessarion	15	14	37	Lambert	29	26	
Bianchini	40	49	34	Lansberg	42	0	
Birmingham	106	64	10	Lavoisier	71	36	
Bode	18	7	2	Le Verrier	25	40	
Briggs	38	26	69	Lichtenberg	19	32	
Cardanus	52	13	73	Marius	42	12	
Carlini	8	34	24	Mayer, Tobias	35	16	
La Condamine	48	53	28	Milichius	13	10	
Copernicus	97	10	20	Oenopides	68	57	
De l'Isle	22	30	35	Olbers	64	7	
Diophantus	18	28	34	Pallas	47	5	
Encke	32	5	37	Philolaus	74	75	
Epigenes	52	73	4	Piazzi Smyth	10	42	
Einstein	160	18	86	Plato	97	51	
Eratosthenes	61	15	11	Pythagoras	113	65	
Euler	25	23	29	Pytheas	19	21	
Feuillé	13	27	10	Reinhold	48	3	
Gay-Lussac	24	14	21	Repsold	140	50	
Gambart	26	1	15	Schiaparelli	29	23	
Gérard	87	44	75	Schröter	32	3	
Goldschmidt	109	75	0	Seleucus	45	21	

ong. °W

41

28

38

6

72

32 21

26

70

20

68

51

29 30

65

78

2

33

3

9

65 20

23

70

59

7

66

7

50

75

1

13

85

77

0

57

25

63

27

32

57

The Moon: Third Quadrant (South-west)



H ighlands occupy a large part of the Third Quadrant, though part of the huge Mare Nubium is included together with the whole of the Mare Humorum. There are some high mountains on the limb, and a very small part of the Mare Orientale can be seen under really favourable libration; otherwise the main mountains are those of the small but prominent Riphaean range, on the Mare Nubium. Of course the most prominent crater is Tycho, whose rays dominate the entire surface around the time of Full Moon. This quadrant also includes two of the most prominent chains of walled plains, those of Ptolemaeus and Walter; the dark-floored Grimaldi and Riccioli; the celebrated plateau Wargentin, and the inappropriately named Straight Wall. The most important rill systems are those of Sirsalis, Ramsden, Hippalus and Mersenius.

Bailly One of the largest walled plains on the Moon, but unfortunately very foreshortened. It has complex floor detail, and has been described as 'a field of ruins'.

Billy This and **Crüger** are well-formed, and notable because of their very dark floors, which make them easily identifiable.

Bullialdus A particularly fine crater, with massive walls and central peak. It is not unlike Copernicus in structure, though it is not a ray-centre.

Capuanus A well-formed crater, with a darkish floor upon which there is a whole collection of domes.

Clavius A vast walled plain, with walls rising to over 4000 metres (13,000 feet). The north-western walls are broken by a large crater, **Porter**, and there is a chain of craters arranged in an arc across the floor. Near the terminator, Clavius can be seen with the naked eve.

Euclides A small crater near the Riphæan Mountains, easy to find because it is surrounded by a bright nimbus.

Fra Mauro One of a group of low-walled, reduced formations on the Mare Nubium (the others are **Bonpland**, Parry and Guericke). Apollo 14 landed near here.

Gassendi A grand crater on the north border of the Mare Humorum. The wall has been reduced in places, and is broken in the north by a large crater. There is a rill-system on the floor, and TLP have been seen here. North of Gassendi is a large bay, Letronne.

Grimaldi The darkest formation on the Moon. The walls are discontinuous, but contain peaks rising to 2500 metres (8000 feet). Adjoining it is **Riccioli**, which is less regular but has one patch on its floor almost as dark as any part of Grimaldi.

Hippalus A fine bay in the Mare Humorum, associated with a system of rills. Like another similar bay, **Doppelmayer**, Hippalus has the remnant of a central-peak.

Kies A low-walled crater on the Mare Nubium, with a flooded floor. Near it lies a large dome with a summit craterlet.

Maginus A very large formation with irregular walls; other large walled plains of the same type in the area are **Longomontanus** and **Wilhelm I.** Maginus is curiously obscure around the time of Full Moon.

Mercator This and **Campanus** form a notable pair. They are alike in form and shape, but Mercator has the darker floor.

Mersenius A prominent walled plain closely west of the Mare Humorum, associated with a fine system of rills.

Moretus A very deep formation in the southern uplands, with a particularly fine central peak.

Newton One of the deepest formations on the Moon, but never well seen because it is so close to the limb.

Pitatus This has been described as a 'lagoon' on the coast of the Mare Nubium. It has a dark floor and a low central peak. A pass connects it with the neighbour **Hesiodus**, which is associated with a long rill extending south-westwards.

Ptolemaeus The largest member of the most imposing line of walled plains on the Moon. Ptolemaeus has a flattish floor with

one large crater, **Ammonius**; **Alphonsus** has a central peak and a system of rills on its floor; **Arzachel** is smaller, but with higher walls and a more developed central peak. Several TLP have been seen in Alphonsus. Nearby is **Alpetragius**, with regular walls and a central peak crowned by a craterlet.

Purbach One of a line of three major walled plains on the edge of the Mare Nubium. The other members are **Walter**, which has fairly regular walls, and **Regiomontanus**, which gives the impression of having been squashed between Walter to the south and Purbach to the north.

Scheiner This and Blancanus are two large, important walled plains close to Clavius.

Schickard One of the major walled plains on the Moon. The walls are rather low and irregular; the floor contains some darkish patches as well as various hills and craterlets.

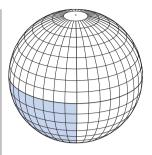
Schiller A compound formation, produced by the fusion of two old rings.

Sirsalis One of 'Siamese twins' with its neighbour. It is associated with a long and very prominent rill.

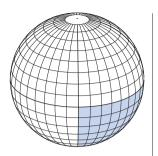
Thebit Near the Straight Wall, the crater is broken by Thebit A, which is in turn broken by Thebit F.

Tycho The great ray-crater. Its bright walls make it prominent even in low illumination. Near Full Moon it is clear the rays come tangentially from the walls rather than from the centre.

	SELECT	ED C	RATERS:	THIRD Q	UADRA	NT	
Crater	Diameter, km	Lat. °S	Long. °W	Crater	Diameter, km	Lat. °S	Long. °W
Agatharchides	48	20	31	Lalande	24	4	8
Alpetragius	43	16	4	Lassell	23	16	8
Alphonsus	129	13	3	Le Gentil	140	73	80
Arzachel	97	18	2	Letronne	113	10	43
Bailly	294	66	65	Lexell	63	36	4
Bayer	52	51	35	Lohrmann	45	1	67
Bettinus	66	63	45	Longomontanus	145	50	21
Billy	42	14	50	Maginus	177	50	6
Birt	18	22	9	Mercator	38	29	26
Blancanus	92	64	21	Mersenius	72	21	49
Bonpland	58	8	17	Moretus	105	70	8
Bullialdus	50	21	22	Mösting	26	1	6
Byrgius	64	25	65	Nasireddin	48	41	0
Campanus	38	28	28	Newton	113	78	20
Capuanus	56	34	26	Nicollet	15	22	12
Casatus	104	75	35	Orontius	84	40	4
Clavius	232	56	14	Parry	42	8	16
Crüger	48	17	67	Phocylides	97	54	58
Cysatus	47	66	7	Piazzi	90	36	68
Damoiseau	35	5	61	Pictet	48	43	7
Darwin	130	20	69	Pitatus	86	30	14
Davy	32	12	8	Ptolemaeus	148	9	3
Deslandres	186	32	6	Purbach	120	25	2
Doppelmayer	68	28	41	Regiomantanus	129 imes105	28	0
Euclides	12	7	29	Riccioli	160	3	75
Flammarion	72	3	4	Rocca	97	15	72
Flamsteed	19	5	44	Saussure	50	43	4
Fra Mauro	81	6	17	Scheiner	113	60	28
Gassendi	89	18	40	Schickard	202	44	54
Gauricus	64	34	12	Schiller	180 imes 97	52	39
Grimaldi	193	6	68	Segner	74	59	48
Gruemberger	87	68	10	Short	70	76	5
Guericke	53	12	14	Sirsalis	32	13	60
Hainzel	97	41	34	Thebit	60	22	4
Hansteen	36	11	52	Tycho	84	43	11
Heinsius	72	39	18	Vieta	52	29	57
Hell	31	32	8	Vitello	38	30	38
Herigonius	16	13	34	Walter	129	33	1
Herschel	45	6	2	Wargentin	89	50	60
Hesiodus	45	29	16	Weigel	55	58	39
Hippalus	61	25	30	Wichmann	13	8	38
Inghirami	97	48	70	Wilhelm I	97	43	20
Kies	42	26	23	Wilson	74	69	33
Kircher	74	67	45	Wurzelbauer	80	34	16
Klaproth	119	70	26	Zucchius	63	61	50
Lagrange	165	33	72	Zupus	26	17	52



The Moon: Fourth Quadrant (South-east)



The Fourth Quadrant is made up mainly of highland, though it does contain the Mare Nectaris, part of the Mare Foecunditatis and the irregular limb-sea Mare Australe. There are some large ruined enclosures such as Janssen and Hipparchus, and three imposing formations in a group – Theophilus, Cyrillus and Catharina. We also find four members of the great Eastern Chain: Furnerius, Petavius, Vendelinus and Langrenus. There are two cratervalleys, those of Rheita and Reichenbach, plus the fascinating little Messier, which was once (wrongly) suspected of recent structural change. The feature once called the Altai Mountain range is now known as the Altai Scarp, which is certainly a better name for it; it is concentric with the border of the Mare Nectaris, and runs north-west from the prominent crater Piccolomini.

Alfraganus A small, very bright crater; minor ray-centre. Aliacensis This crater and its neighbour Werner are very regular. There are several rather similar crater-pairs in the Fourth Quadrant; others are Abenezra-Azophi and Almanon-Abulfeda. Capella Crater cut by a valley, with a particularly large cen-

tral peak with summit pit. Adjoins **Isidorus**, of similar size. **Fracastorius** A great bay opening out of the Mare Nectaris. Its seaward wall has been virtually destroyed. Between it and Theophilus is a smaller bay, **Beaumont**.

	SELECT	ED CR	A T E R S :	FOURTH	QUADR	ANT	
Crater	Diameter, km	Lat. °S	Long. °E	Crater	Diameter, km	Lat. °S	Long. °E
Abenezra	43	21	12	La Pérouse	72	10	78
Abulfeda	64	14	14	Legendre	74	29	70
Airy	35	18	6	Licetus	74	47	6
Alfraganus	19	6	19	Lilius	52	54	6
Aliacensis	84	31	5	Lindenau	56	32	25
Apianus	63	27	8	Lockyer	48	46	37
Azophi	43	22	13	Maclaurin	45	2	68
Barocius	80	45	17	Mädler	32	11	30
Beaumont	48	18	29	Magelhaens	40	12	44
Blanchinus	53	25	3	Manzinus	90	68	25
Boguslawsky		75	45	Marinus	48	40	75
Bohnenberge	er 35	16	40	Messier	13	2	48
Brisbane	47	50	65	Metius	81	40	44
Buch	48	39	18	Mutus	81	63	30
Büsching	58	38	20	Neander	48	31	40
Capella	48	8	36	Nearch	61	58	39
Catharina	89	18	24	Oken	80	44	78
Cyrillus	97	13	24	Palitzsch	97 imes32	28	64
Delambre	52	2	18	Parrot	64	15	3
Demonax	121	85	35	Petavius	170	25	61
Donati	35	21	5	Phillips	120	26	78
Fabricius	89	43	42	Piccolomini	80	30	32
Faraday	64	42	18	Pitiscus	80	51	31
Faye	35	21	4	Playfair	43	23	9
Fermat	40	23	20	Pons	32	25	22
Fernelius	64	38	5	Pontécoulant	97	59	65
Fracastorius	97	21	33	Rabbi Levi	80	35	24
Furnerius	129	36	60	Réaumur	45	2	1
Goclenius	52	10	45	Reichenbach	48	30	48
Gutenberg	72	8	41	Rheita	68	37	47
Hagecius	81	60	46	Riccius	80	37	26
Halley	35	8	6	Rosse	16	18	35
Hecataeus	180	23	84	Sacrobosco	84	24	17
Helmholtz	97	72	78	Steinheil	70	50	48
Hind	26	8	7	Stevinus	70	33	54
Hipparchus	145	6	5	Stöfler	145	41	6
Albategnius	129	12	4	Tacitus	40	16	19
Hommel	121	54	33	Theon Junior	16	2	16
Horrocks	29	4	6	Theon Senior	17	1	15
Humboldt,	193	27	81	Theophilus	101	12	26
Wilhelm				Torricelli	19	5	29
Isidorus	48	8	33	Vendelinus	165	16	62
Janssen	170	46	40	Vlacq	90	53	39
Kant	30	11	20	Watt	72	50	51
La Caille	53	24	1	Webb	26	1	60
Langrenus	137	9	61	Werner	66	28	3

Goclenius. A fairly regular crater, making up a group with less perfect **Gutenberg** and deformed **Magelhaens**.

Hipparchus A very large enclosure not far from Ptolemaeus. It is very broken, but under low light is still impressive. It adjoins **Albategnius**, which is rather better preserved and has a low central peak.

Humbolt, Wilhelm A huge formation, too foreshortened to be well seen – though the space probe pictures show that it has considerable floor detail, including a system of rills. It adjoins the smaller formation of **Phillips**, which is of similar type.

Janssen A vast enclosure, but in a very poor state of repair. Its walls are broken in the north by **Fabricius** and in the south by the bright-walled **Lockyer**.

Langrenus One of the great Eastern Chain. It has high, terraced walls, rising to over 3000 metres (10,000 feet), and a bright twin-peaked central elevation. Near full moon, Langrenus appears as a bright patch. Disturbances inside Langrenus have been photographed by A. Dollfus – the best proof to date of the reality of lunar transient phenomena.

Mädler A prominent though irregular crater on the Mare Nectaris. It is crossed by a ridge.

Messier This and its twin, Messier A (formerly known as W. J. Pickering) lie on the Mare Foecunditatis. They show remarkable changes in appearance over a lunation, though there has certainly been no real change in historic times. The unique 'comet' ray extends to the west.

Metius A well-formed walled plain near Janssen.

Oken A crater along the limb from the Mare Australe, easy to identify because of its darkish floor.

Petavius A magnificent crater – one of the finest on the Moon. Its walls rise to over 3500 metres (11,500 feet) in places; the slightly convex floor contains a complex central mountain group, and a prominent rill runs from the centre to the south-west wall. Oddly enough, Petavius is none too easy to identify at full moon. Immediately outside it is **Palitzsch**, once described as a 'gorge'. In fact, it is a craterchain – several major rings which have coalesced.

Piccolomini The prominent, high-walled crater at the arc of the Altai Scarp.

Rheita A deep crater with sharp walls. Associated with it is the so-called 'Valley' over 180 kilometres (110 miles) long and in places up to 25 kilometres (15 miles) broad; it is not a true valley, but is made up of craterlets. Not far away is the **Reichenbach** valley, which is of similar type but is not so conspicuous or so well-formed.

Steinheil This and its neighbour **Watt** make up a pair of 'Siamese twins', not unlike Scheiner and Blancanus in the Third Quadrant.

Stöfler A grand enclosure, with an iron-grey floor which makes it easy to find. Part of the rampart has been destroyed by the intrusion of **Faraday**.

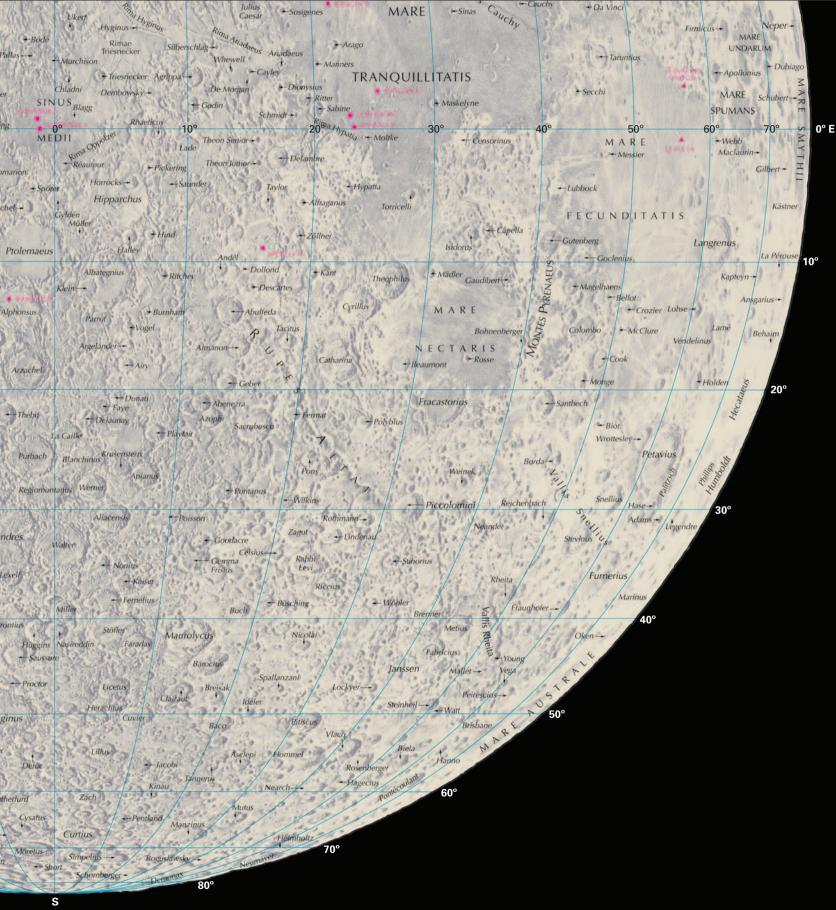
Theon Senior and **Theon Junior**. Very bright craterlets near the regular, conspicuous **Delambre**. In many ways they resemble Alfraganus.

Theophilus One of the most superb features of the Moon, and in every way the equal of Copernicus except that it is not a ray-centre. It is very deep, with peaks rising to 4400 metres (14,400 feet) above the floor. There is a magnificent central mountain group. It adjoins **Cyrillus**, which is less regular and in turn adjoins very rough-floored **Catharina**.

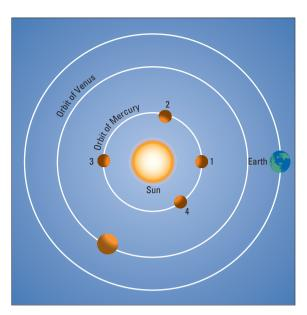
Vendelinus. A member of the Eastern Chain, but less regular than Langrenus or Petavius, and presumably older. It has no central peak, and in places the walls are broken.

Vlacq A deep, well-formed crater with a central peak; it is a member of a rather complex group, of which other members are **Hommel** and **Hagecius**.

Webb A crater very near the lunar equator, with a darkish floor and a central hill; centre of system of short, faint rays.

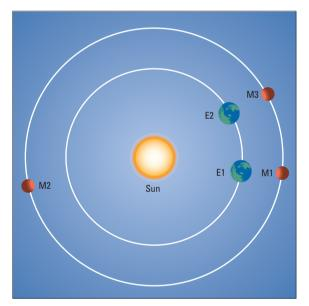


Movements of the Planets



◄ Phases of Mercury.

(1) New. (2) Dichotomy (half-phase). (3) Full. (4) Dichotomy. For the sake of clarity, I have not taken the Earth's movement round the Sun into account in this diagram.




► Retrograde motion of Mars. As the Earth catches Mars up and passes it, the movement will seem to be retrograde, so that between 3 and 5 Mars will appear to go backwards in the sky – east to west, against the stars, instead of west to east.

▲ Movements of Mars.

With the Earth at E1 and Mars at M1, Mars is in opposition. A year later the Earth has come back to E1, but Mars has only reached M2. The Earth has to catch Mars up before there is another opposition, with the Earth at E2 and Mars at M3. The word 'planet' really means 'wanderer', and the planets were first identified in ancient times by their movements against the starry background. Because their orbits are not greatly inclined to that of the Earth – less than 4° for all the planets apart from Mercury and the exceptional Pluto – they seem to keep to a well-defined band around the sky, termed the Zodiac. There are twelve official Zodiacal constellations, though a thirteenth, Ophiuchus (the Serpent-bearer) does cross the zone for some distance.

The 'inferior' planets, Mercury and Venus, are closer to the Sun than we are, and have their own way of behaving. They seem to stay in the same general area of the sky as the Sun, which makes them awkward to observe – particularly in the case of Mercury, where the greatest elongation from the Sun can never be as much as 30 degrees. They show phases similar to those of the Moon, from new to full, but there are marked differences. At new phase, the dark side of the planet is turned towards us, and we cannot see it at all unless the alignment is perfect, when the planet will appear in transit as a dark disk crossing the face of the Sun. This does not happen very often; Venus was last in transit in 1882, and will not be so again until 8 June 2004. Transits of Mercury are less uncommon; the last was on



6 November 1993; followed by that of 15 November 1999. (*En passant*, there can surely be nobody now living who can remember seeing a transit of Venus!)

When an inferior planet is full, it is on the far side of the Sun, and is to all intents and purposes out of view. At other times the phase may be crescent, half (dichotomy), or gibbous (between half and full). At new, the planet is at inferior conjunction; when full, it is at superior conjunction. These movements mean that the inferior planets are best seen either in the west after sunset, or in the east before sunrise. They never remain above the horizon throughout a night.

The superior planets, the orbits of which lie beyond that of the Earth in the Solar System, can reach superior conjunction – though for obvious reasons they can never pass through inferior conjunction. When seen at right angles to the Sun, they are said to be at quadrature. When near quadrature Mars can show an appreciable phase – down to 85 per cent – so that when viewed through a telescope its shape resembles that of the Moon a day or two from full. The giant planets are so far away that their phases are inappreciable.

When the Sun, the Earth and a planet are lined up, with the Earth in the mid position, the planet is at opposi-

◄ Saturn near the Moon.

Saturn almost occulted by the Moon, photographed through a 30-cm (12-inch) reflector. Note the smallness of Saturn!

tion; it is exactly opposite to the Sun in the sky, and is best placed for observation. The interval between one opposition and the next is known as the synodic period.

The movements of Mars are shown in the next two diagrams. It is clear that oppositions do not occur every year; the Earth has to 'catch Mars up', and the mean synodic period is 780 days. Oppositions of Mars occur in 1999, 2001 and 2003, but not in 1998 or 2000. As the Earth 'passes' Mars, there is a period when the planet will move against the stars in an east-to-west or retrograde direction. The giant planets are so much further away, and move so much more slowly, that they come to opposition every year. Jupiter's synodic period is 399 days, but that of Neptune is only 367.5 days, so that it comes to opposition less than two days later every year.

There should be no trouble in identifying Venus and Jupiter, because they are always so brilliant; Mercury is unlikely to be seen unless deliberately looked for, while Uranus is on the fringe of naked-eye visibility, and Neptune and Pluto are much fainter. Mars at its best can actually outshine all the planets apart from Venus, but when at its faintest it is little brighter than the Pole Star, though its strong red colour will usually betray it. Saturn is brighter than most of the stars, and because it takes almost 30 years to complete one journey round the Zodiac it can be found without difficulty once initially identified.

Planets can pass behind the Moon, and be occulted. The planets themselves may occult stars, and these events are interesting to watch, but they do not happen very often, and an occultation of a bright star by a planet is very rare.

Mercury

Mercury, the innermost planet, is never easy to study from Earth. It is small, with a diameter of only 4878 kilometres (3030 miles); it always stays in the same region of the sky as the Sun, and it never comes much within 80 million kilometres (50 million miles) of us. Moreover, when it is at its nearest it is new, and cannot be seen at all except during the rare transits.

Mercury has a low escape velocity, and it has always been clear that it can have little in the way of atmosphere. The orbital period is 88 days. It was once assumed that

PLANETARY DATA - MERCURY

87.969 days

Sidereal period **Rotation period** Mean orbital velocity **Orbital inclination Orbital eccentricity** Apparent diameter Reciprocal mass, Sun = 1 Density, water = 1 Mass, Earth = 1 Volume, Earth = 1 Escape velocity Surface gravity, Earth = 1 Mean surface temperature Oblateness Albedo Maximum magnitude Diameter

Farth

58.6461 days
47.87 km/s (29.76 miles/s)
7° 00′ 15″.5
0.206
max. 12".9, min. 4".5
6,000,000
5.5
0.055
0.056
4.3 km/s (2.7 miles/s)
0.38
350°C (day); -170°C (night)
Negligible
0.06
-1.9
4878 km (3030 miles)

▼ Mariner 10. So far, this is the only spacecraft to have by-passed Mercury; it was also the first to use the gravity-assist technique. It has provided us with our only good maps of the surface, and has shown that the Earth-based maps (even Antoniadi's) were very inaccurate. Even so, it was able to image less than half the surface, so that our knowledge of the topography of Mercury is still very incomplete.



this was also the length of the axial rotation period, in which case Mercury would always keep the same face turned towards the Sun, just as the Moon does with respect to the Earth; there would be an area of permanent day, a region of everlasting night, and a narrow 'twilight zone' in between, over which the Sun would bob up and down over the horizon – because the orbit of Mercury is decidedly eccentric, and there would be marked libration effects. However, this has been shown to be wrong. The real rotation period is 58.6 days, or two-thirds of a Mercurian year, and this leads to a very curious calendar indeed. To an observer on the planet's surface, the interval between sunrise and sunset would be 88 Earth-days.

The orbital eccentricity makes matters even stranger, because the heat received at perihelion is $2\frac{1}{2}$ times greater than at aphelion. At a 'hot pole', where the Sun is overhead at perihelion, the temperature rises to +127 degrees C, but at night a thermometer would register -183 degrees C. Mercury has an extremely uncomfortable climate.


To an observer situated at a hot pole, the Sun will rise when Mercury is at aphelion, and the solar disk will be at its smallest. As the Sun nears the zenith, it will grow in size, but for a while the orbital angular velocity will be greater than the constant spin angular velocity; our observer will see the Sun pass the zenith, stop, and move backwards in the sky for eight Earth-days before resuming its original direction of motion. There are two hot poles, one or the other of which will always receive the full blast of solar radiation when Mercury is at perihelion. An observer 90 degrees away will have a different experience; the Sun will rise at perihelion, so that after first coming into view it will sink again before starting its climb to the zenith. At sunset it will disappear, and then rise again briefly before finally departing, not to rise again for another 88 Earth-days.

Mercury has a globe which is denser than that of any other planet apart from the Earth. There seems to be an iron-rich core about 3600 kilometres (2250 miles) in diameter (larger than the whole of the Moon), containing about 80 per cent of the total mass; by weight Mercury is 70 per cent iron and only 30 per cent rocky material. The core is presumably molten, and above it comes a 600-kilometre (370-mile) mantle and crust composed of silicates.


Most of our detailed knowledge of Mercury has been obtained from one probe, Mariner 10. It was launched on 3 November 1973, and after by-passing the Moon made rendezvous with Venus on 5 February 1974. The gravity field of Venus was used to send Mariner in towards an encounter with Mercury, and altogether there were three active passes before contact was lost: on 29 March and 21 September 1974, and 16 March 1975, by which time the equipment was starting to fail. The last messages were received on 24 March 1975, though no doubt Mariner is still orbiting the Sun and still making periodical approaches to Mercury.

As expected, the atmosphere proved to be almost nonexistent. The ground pressure is about 1/10,000,000,000 of a millibar, and the main constituent is helium, presumably drawn from the solar wind. A magnetic field was detected, with a surface value about one per cent of the Earth's field; there are two magnetic poles of opposite polarity, inclined by 11 degrees to the rotational axis. The polarity of the field is the same as ours; that is to say, a compass needle would point north. The field is just strong enough to deflect the solar wind away from the planet's surface.

It has to be admitted that Mercury is not a rewarding telescopic object, and little will be seen apart from the characteristic phase. Any form of life there seems to be totally out of the question.



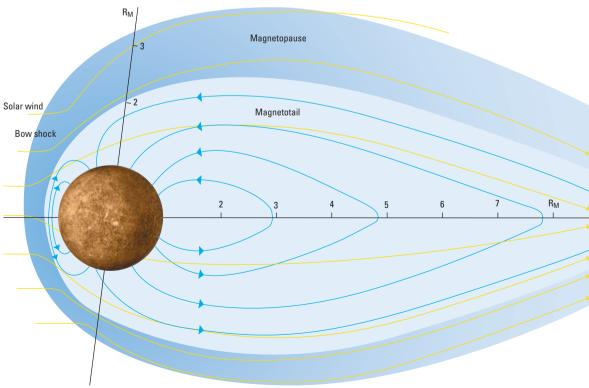
◄ Mercury from Mariner 10. Six hours after its closest approach, Mariner 10 took this series of 18 images of Mercury's surface, which have been combined to make a photomosaic. Note that, in general, the arrangement of the craters follows the lunar pattern; small craters break into larger ones, not vice versa. There are also ray centres. The north pole is at the top.




▲ The cratered surface of Mercury. This is also an image from Mariner 10. The most obvious difference between Mercury and the Moon is that Mercury lacks broad plains similar to the lunar maria.

The magnetosphere

of Mercury. The discovery of a Mercurian magnetic field was something of a surprise. No radiation belts can form, but there is a definite interaction between the Mercurian field and the solar wind; there is a well-defined bow-shock. The presence of a magnetic field is certainly due to the comparatively large iron-rich core of the planet.



Features of Mercury



▲ Brahms is a large crater north of the Caloris Basin. It has a central peak complex, terraced walls, and displays ejecta deposits.

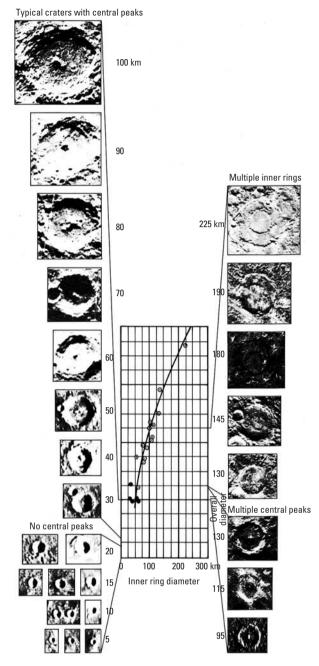
▼ Degas is a bright raycrater. Craters such as this are thought to be relatively young, for rays emanating from them cross all other formations. These high albedo, wispy filaments consist of fine particles of ejecta. The black streak towards the left indicates a portion of the surface not imaged by Mariner 10. M ercury is above all a cratered world. The formations range from small pits up to colossal structures larger than anything comparable on the Moon. (Beethoven, Mercury's largest crater, is well over 600 kilometres [370 miles] across.) Small craters below 20 kilometres (12 miles) in diameter are, in general, bowl-shaped; larger craters have flatter floors, often with terraced walls and central peaks. As with the Moon, the distribution is nonrandom. There are lines, chains and groups, and where one formation breaks into another it is virtually always the smaller crater which is the intruder. Between the heavily cratered areas are what are termed intercrater plains, with few large structures but many craterlets in the 5 to 10 kilometres (3 to 6 miles) range; these are not found on the Moon or Mars. Neither are the lobate scarps, cliffs from 20 to 500 kilometres (12 to 300 miles) long and up to 3 kilometres (almost 2 miles) high; they seem to be thrust faults, cutting through features and displacing older ones.

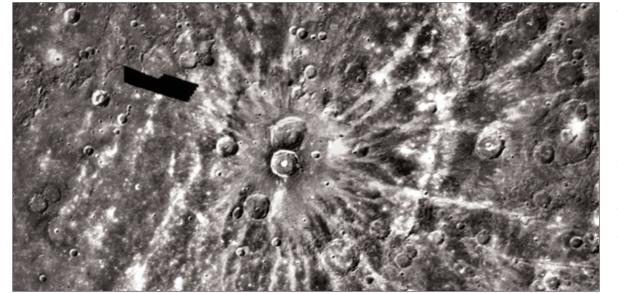
Of the basins, much the most imposing is Caloris, which has some points in common with the lunar Mare Imbrium. It is 1500 kilometres (over 900 miles) in diameter and surrounded by mountains rising to between 2000 and 3000 metres (6600 and 10,000 feet) above the floor.

Antipodal to the Caloris Basin is the 'hilly and lineated terrain', often called 'weird terrain'. It covers 360,000 square kilometres (139,000 square miles), and consists of hills, depressions and valleys which have destroyed older features. Evidently the formation of this terrain is linked with the origin of Caloris.

Presumably the ages of the surface features are much the same as those of the Moon. It has been estimated that the Caloris Basin is about 4000 million years old, and that extensive vulcanism ended about 3900 million years ago. Certainly there can be virtually no activity there now. It has been suggested, on the basis of radar observations, that there may be ice inside some of the polar craters, whose floors are always shadowed and are therefore intensely cold, but the idea of ice on a world such as Mercury does not seem very plausible.


It is a pity that our coverage of Mercury is so incomplete; for example, only half the Caloris Basin was in sunlight during the three active passes of Mariner 10. For more detailed information we must await the results from a new spacecraft. The next mission, Messenger (Mercury Surface, Space Environment, Geochemistry and Ranging mission), will be an orbiter, scheduled for launch in 2004.





▲ Crater morphology is similar to the Moon's.

Craters are generally circular, have ejecta rim deposits, fields of secondary craters, terraced inner walls and central peaks, or even concentric inner rings. The smallest craters are bowl-shaped: with increasing size there may be a central peak, then inner terracing of the walls. Still larger craters have more frequent central peaks, and in the very largest structures complete or partial concentric inner rings may develop. The change from one type to the next occurs at lower diameters on Mercury than on the Moon.



The Caloris Basin.

This composite mosaic was compiled from Mariner 10 images which have different resolution limits, so that the degree of detail is not the same everywhere. The floor of the basin, with its central fractures and its outer region of sinuous ridges, is well shown. There are many small craters on the outer eastern floor; the large crater in the extreme north-east corner of the image is Van Eyck, 235 km (156 miles) in diameter. The Basin is 1500 km (over 900 miles) in diameter, and is bounded by a ring of smooth mountain blocks rising 1 to 2 km (0.6 to 1.2 miles) above the surrounding surface. Unfortunately only part of it was recorded from Mariner 10; at each encounter the same regions were available. About 80 per cent of 10–20 km (6–12 mile) Mercurian craters are terraced; on the Moon only 12 per cent of craters in the same class are.

Map of Mercury

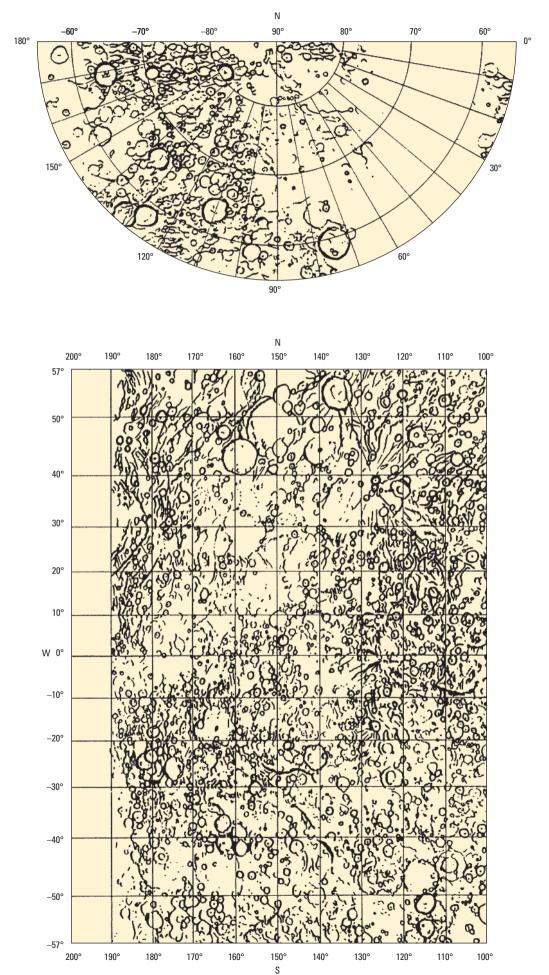
The first serious attempts at mapping Mercury were made between 1881 and 1889 by the Italian astronomer G. V. Schiaparelli, who used 22-centimetre ($8\frac{1}{2}$ -inch) and 49-centimetre (19inch) refractors. Schiaparelli observed in broad daylight, when both Mercury and the Sun were high in the sky. He believed the rotation period to be synchronous, so that the same regions were always in sunlight, and he recorded various bright and dark features.

A more detailed map was published in 1934 by E. M. Antoniadi, who used the 83-centimetre (33-inch) refractor at the Meudon Observatory, near Paris. He too believed in a synchronous rotation, and also thought (wrongly) that the Mercurian atmosphere was dense enough to support clouds. He drew various features, and named them; thus a large dark patch was called the Solitudo Hermae Trismegisti (the Wilderness of Hermes the Thrice Greatest). However, when the Mariner 10 results were received, it was found that the earlier maps were so inaccurate that their nomenclature had to be abandoned.

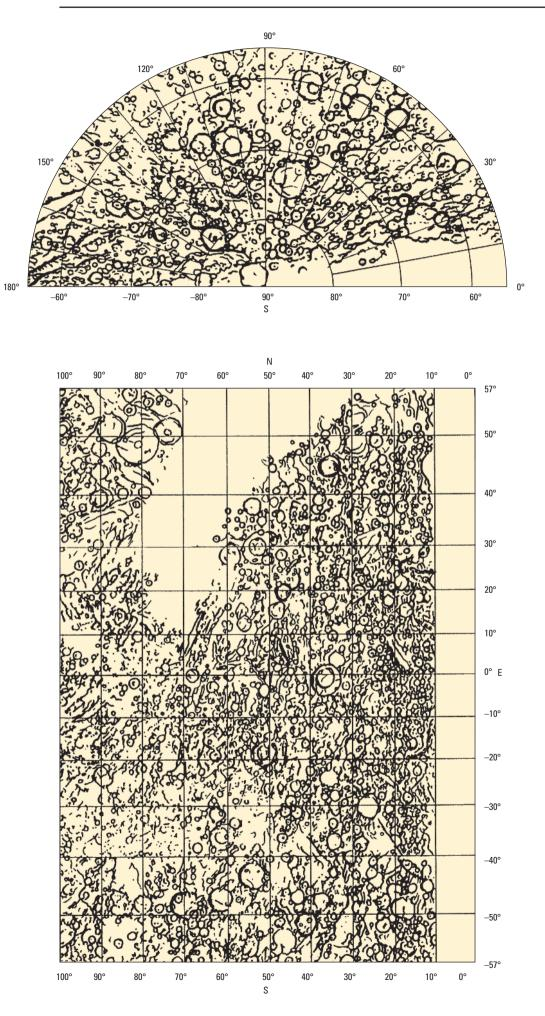
Mariner mapped less than half the total surface; at each active pass the same regions were sunlit, but there is no reason to believe that the remaining areas are basically different. Superficially the surface looks very like the Moon; it is coated with a layer of porous silicate 'dust' forming a regolith which probably extends downwards for a few metres or a few tens of metres (10 to 100 feet). There are craters, which have been named after people; plains (planitia) named from the names of Mercury in different languages; mountains (montes); valleys (valles) named after radar installations; scarps (dorsa) named after famous ships of exploration and discovery; and ridges (rupes) named after astronomers who have paid particular attention to Mercury. Some craters have ray systems, notably Kuiper, which is named after the Dutch astronomer who played such a major role in the early days of planetary exploration by spacecraft.

The south pole of Mercury lies in the crater Chao Meng Fu. It has been agreed that the 20th meridian passes through the centre of the 1.5-kilometre (1-mile) crater Hun Kal, 0.58 degrees south of the Mercurian equator. The name Hun Kal is taken from the word for the numeral 20 in the language of the Maya, who used a base-20 number system.

It has been suggested that there may be ice inside some of the polar craters, whose floors are always in shadow. However, this is now regarded as most unlikely, if only because the same effects have been recorded in areas which do receive sunlight, and where ice could not possibly exist.



 Maps of Mercury, prepared by Paul Doherty using data from Mariner 10.



MAIN FEA	TURES	ON	MERC	CURY
Craters	Lat. °	Long. °	Dia	meter,
			km	miles
Ahmad Baba Andal	58.5 N 47 S	127 38.5	115 90	71 56
Aristoxenes	82 N	11	65	40
Bach	69 S	103	225	139
Beethoven Boccaccio	20 S 80.5 S	124 30	625 135	388 84
Botticelli	64 N	110	120	75
Chao Meng Fu	87.5 S	132	150	93
Chong Chol Chopin	47 N 64.5 S	116 124	120 100	72 62
Coleridge	54.5 S	66.5	110	68
Copley*	37.5 S	85.5	30	19
Goethe Hitomaro	79.5 N 16 S	44 16	340 105	211 65
Homer	1 S	36.5	320	199
Hun Kal	0.5 S	20	1.5	0.9
Khansa Kuiper*	58.5 S 11 S	52 31.5	100 60	62 37
Lermontov	15.5 S	48.5	160	99
Mena*	0.5 N	125	20	12
Michelangelo Monteverdi	44.5 S 64 N	110 77	200 130	124 80
Murasaki	12 S	31	125	78
Nampeyp	39.5 S	50.5	40	25
Petrarch Pushkin	30 S 65 S	26.5 24	160 200	99 124
Rabelais	59.5 S	62.5	130	81
Raphael	19.5 S	76.5	350	218
Renoir Rubens	18 S 59.5 S	52 73.5	220 180	142 93
Shakespeare	40.5 N	151	350	218
Sholem Aleichem		86.5	190	118
Snorri* Stravinsky	8.5 S 50.5 N	83.5 73	20 170	12 106
Strindborg	54 N	136	165	103
Tansen*	4.5 S	72	25	16
Tolstoj Turgenev	15 N 66 N	165 135	400 110	250 68
Valmiki	23.5 S	141.5	220	137
Van Eyck	43.5 N	159	235	146
Verdi Vivaldi	64.5 N 14.5 N	165 86	150 210	93 130
Vyasa	48.5 N	80	275	170
Wagner	67.5 S	114	135	84
Wang Meng Wren	9.5 N 24.5 N	104 36	120 215	75 134
OTHER FEATURI Montes	: S Lat	t. °	Lor	ng. °
Caloris	22–4	0 N	18	0
Planitiae				
Borealis Budh	70 18		8 14	0 8
Caloris	30		19	-
Odin	25		17	
Sobkou Suisei	40 62		13 15	-
Tir	3		17	-
Dorsa				
Antoniadi	28			0
Schiaparelli	24	N	16	4
Rupes Adventure	64	S	0	3
Discovery	64 53			8
Heemskerck	25	N	12	5
Pourquoi-Pas Santa Maria	58 6		15	6 0
Vostok	38			9
Valles				
Arecibo	27			9
Goldstone	15 5			2
Haystack Simeiz	5 12.			6.5 5
(* = ray centre)				

Venus



▲ Venus drawn with my 31-cm (12¹/2-inch) reflector. All that could be seen were very vague, cloudy shadings which are necessarily rather exaggerated in the sketch, together with slightly brighter areas near the cusps. The terminator appeared essentially smooth. The internal structure of Venus may not be too unlike that of the Earth, but with a thicker crust and an iron-rich core which is smaller both relatively and absolutely. There is no detectable magnetic field and, like Mercury, Venus has no satellite.

Venus, the second planet in order of distance from the Sun, is as different from Mercury as it could possibly be. It is far brighter than any other star or planet, and can cast strong shadows; very keen-sighted people can see the phase with the naked eye during the crescent stage, and binoculars show it easily. Yet telescopically Venus is a disappointment. Little can be seen, and generally the disk appears blank. We are looking not at a solid surface, but at the top of a layer of cloud which never clears. Before the Space Age, we knew very little about Venus as a world.

We knew the size and mass; Venus is only very slightly inferior to the Earth, so that the two are near-twins. The orbital period is 224.7 days, and the path round the Sun is almost circular. Estimates of the rotation period ranged from less than 24 hours up to many months, but the favoured value was about a month. The vague shadings sometimes visible on the disk were much too indefinite to give any reliable results. There was also the Ashen Light, or dim visibility of the 'night' side, when Venus was in

PLANETARY DATA - VENUS

224.701 days

35.02 km/s (21.76 miles/s)

10.36 km/s (6.43 miles/s)

cloud-tops 33°C

surface +480°C

243.16 days

3°23' 39".8

max. 65".2

mean 37".3

min. 9".5

408,520

5.25 0.815

0.86

0.903

0

0.76


-44

0.007

Sidereal period Rotation period Mean orbital velocity Orbital inclination Orbital eccentricity Apparent diameter

Reciprocal mass, Sun = 1 Density, water = 1 Mass, Earth = 1 Volume, Earth = 1 Escape velocity Surface gravity, Earth = 1 Mean surface temperature

Oblateness Albedo Maximum magnitude Diameter



the crescent phase. It seemed to be real, but few people agreed with the 19th-century astronomer Franz von Paula Gruithuisen that it might be due to illuminations on the planet's surface lit by the local inhabitants to celebrate the accession of a new emperor!

It was suggested that Venus might be in the condition of the Earth during the Coal Forest period, with swamps and luxuriant vegetation of the fern and horse-tail variety; as recently as the early 1960s many astronomers were confident that the surface was mainly covered with water, though it was also thought possible that the surface temperature was high enough to turn Venus into a raging dust-desert. Certainly it had been established that the upper part of the atmosphere, at least, was made up mainly of carbon dioxide, which tends to shut in the Sun's heat.

The first positive information came in December 1962, when the American spacecraft Mariner 2 passed by Venus at a range of less than 35,000 kilometres (21,800 miles) and sent back data which at once disposed of the attractive 'ocean' theory. In 1970 the Russians managed to make a controlled landing with Venera 7, which transmitted for 23 minutes before being put out of action, and on 21 October 1975 another Russian probe, Venera 9, sent back the first picture direct from the surface. It showed a forbidding, rock-strewn landscape, and although the rocks are grey they appear orange by reflection from the clouds above. The atmospheric pressure was found to be around 90 times that of the Earth's air at sea level, and the temperature is over 480°C.

Radar measurements have shown that the rotation period is 243.2 days – longer than Venus' 'year'; moreover, the planet rotates from east to west, in a sense opposite to that of the Earth. If it were possible to see the Sun from the surface of Venus, it would rise in the west and set in the east 118 Earth-days later, so that in its way the calendar of Venus is every bit as strange as that of Mercury. The reason for this retrograde rotation is not known. According to one theory, Venus was hit by a massive body early in its evolution and literally knocked over. This does not sound very plausible, but it is not easy to think of anything better.

It has been found that the top of the atmosphere lies around 400 kilometres (250 miles) above the surface, and that the upper clouds have a rotation period of only 4 days. The upper clouds lie at an altitude of 70 kilometres (44 miles), and there are several definite cloud-layers, though below 30 kilometres (19 miles) the atmosphere is relatively clear and calm. The atmosphere's main constituent is indeed carbon dioxide, accounting for over 96 per cent of the whole; most of the rest is nitrogen. The clouds are rich in sulphuric acid; at some levels there must be sulphuric acid 'rain' which evaporates before reaching ground level.

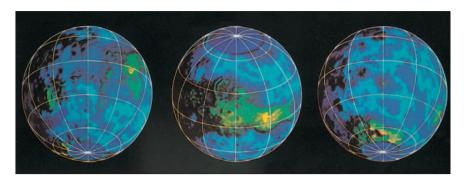
> ◄ Four photographs of Venus taken on the same scale. As the phase shrinks, the apparent diameter increases.



This picture was taken on 6 February 1974, one day after Mariner 10 flew past Venus en route for Mercury. The images were taken in ultra-violet light; the blueness is 'false colour', not the actual hue of the planet. The photograph was made by first computerenhancing several television frames, and then forming a mosaic and retouching them. Note the difference in appearance near the planet's poles, which correspond to the cusps as seen from Earth.

▼ Venera 13 on the surface of Venus in March 1982. Part of the spacecraft is shown in this picture; the temperature was measured at 457°C (855°F) and the pressure at 89 atmospheres. The rock was reddish-brown, and the sky brilliant orange.

Mapping Venus



▲ Topographic globes

of Venus. Pioneer Venus 2 visited Venus in 1978 The mission involved an entry probe and a 'bus' which dispatched several small landers which sent back data during their descent. The map was compiled as a false-colour representation with blue indicating low levels and yellow and red higher areas. Ishtar and Aphrodite stand out verv clearly. It has been suggested that in the future it may be possible to 'seed' the atmosphere, breaking up the carbon dioxide and sulphuric acid and releasing free oxygen.

B ecause we can never see the surface of Venus, the only way to map it is by radar. It has been found that Venus is a world of plains, highlands and lowlands; a huge rolling plain covers 65 per cent of the surface, with lowlands accounting for 27 per cent and highlands for only 8 per cent. The higher regions tend to be rougher than the lowlands, and this means that in radar they are brighter (in a radar image, brightness means roughness).

There are two main upland areas, Ishtar Terra and Aphrodite Terra. Ishtar, in the northern hemisphere, is 2900 kilometres (1800 miles) in diameter; the western part, Lakshmi Planum, is a high, smooth, lava-covered plateau. At its eastern end are the Maxwell Mountains, the highest peaks on Venus, which rise to 11 kilometres (nearly 7 miles) above the mean radius and 8.2 kilometres (5 miles) above the adjoining plateau. Aphrodite straddles the equator; it measures 9700 \times 3200 kilometres (6000 \times 2000 miles), and is made up of several volcanic massifs, separated by fractures. Diana Chasma, the deepest point on Venus, adjoins Aphrodite.


(*En passant*, it has been decreed that all names of features in Venus must be female. The only exception is that of the Maxwell Mountains. The Scottish mathematician James Clerk Maxwell had been placed on Venus before the official edict was passed!)

A smaller highland area, Beta Regio, includes the shield volcano, Rhea Mons and the rifted mountain Theia Mons. Beta, which is cut by a huge rift valley rather like the Earth's East African Rift, is of great interest. It is likely that Rhea is still active, and there can be no doubt that the whole surface of Venus is dominated by vulcanism. Venus' thick crust will not slide over the mantle in the same way as that of the Earth, so that plate tectonics do no apply; when a volcano forms over a hot spot it will remain there for a very long period. Lava flows are found over the whole of the surface.

Craters are plentiful, some of them irregular in shape while others are basically circular. The largest, Mead, has a diameter of 280 kilometres (175 miles), though small craters are less common than on Mercury, Mars or the Moon.


There are circular lowland areas, such as Atalanta Planitia, east of Ishtar; there are systems of faults, and there are regions now called tesserae – high, rugged tracts extending for thousands of square kilometres and characterized by intersecting ridges and grooves. Tesserae used to be called 'parquet terrain', but although the term was graphic it was abandoned as being insufficiently scientific.

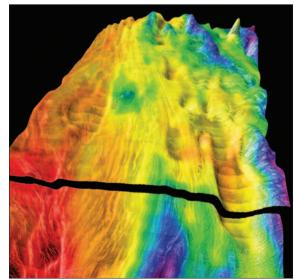
Venus has been contacted by fly-by probes, radarcarrying orbiters and soft-landers; in 1985 the two Russian probes *en route* for Halley's Comet even dispatched two balloons into the upper atmosphere of the planet, so that information could be sent back from various levels as the balloons drifted around. The latest probe, Magellan, has confirmed and extended the earlier findings that Venus is overwhelmingly hostile.





▼► The topography of Venus, in perspective views generated by computer using Magellan data. They are, of course, false colour. The image immediately

below shows lowland plain in Sedna Planitia. The other two images show the typically Venusian highland terrain of Ovda Regio, bordered by plains.













◀► The topography of Venus. These images were obtained by the Magellan radar altimeter during its 24 months of systematic mapping of the surface of Venus. Colour is used to code elevation, and simulated shading to emphasize relief. Red corresponds to the highest, blue to the lowest elevations. At left are the two polar regions in orthographic projection. The image at far left is centred on the North Pole, and that at near left on the South Pole. The four images at right are hemispheric views centred on (from top to bottom) 0 degrees east, 90 degrees east, 180 degrees east and 270 degrees east longitude. North is at the top. The resolution of detail on the surface is about 3 km (2 miles). A mosaic of the Magellan images forms the base for the maps; gaps in the coverage were filled with images from the Earth-based Arecibo radar, with extra elevation data from the Venera spacecraft and the US Pioneer Venus missions.










	FEATURES O	N VENUS – SELECTED LIST	
	Feature	Lat.°	Long.°
TERRAE	Aphrodite Ishtar	40 S–5 N 52–75 N	140–000 080–305
REGIONES	Alpha Asteria Beta	29–32 S 18–30 N 20–38 N	000 228–270 292–272

ILGIONEO	Alphu	25 52 0	000
	Asteria	18–30 N	228-270
	Beta	20–38 N	292-272
	Metis	72 N	245-255
	Phoebe	10–20 N	275-300
	Tellus	35 N	080
	Thetis	02–15 S	118–140
PLANITIA	Atalanta	54 N	162
	Lakshmi Planum	60 N	330
	Lavinia	45 S	350
	Leda	45 N	065
	Niobe	138 N–10 S	132–185
	Sedna	40 N	335
C H A S M A	Artemis	30–42 S	121–145
	Devana	00	289
	Diana	15 S	150
	Heng-O	00–10 N	350-000
	Juno	32 S	102–120
CRATERS	Colette	65 N	322
	Lise Meitner	55 S	322
	Pavlova	14 N	040
	Sacajewa	63 N	335
	Sappho	13 N	027
VOLCANO	Rhea Mons	31 N	285
MOUNTAIN	Theia Mons	29 N	285

The Magellan Mission



▲ Magellan. Released from the cargo bay of the space Shuttle Atlantis on 4 May 1989, the spacecraft reached Venus on 10 August 1990. After 37 silent minutes while it swung around the back of the planet, it emerged in a perfect orbit. Its radar mapping programme was completed by September 1992, and it began a cycle of gravity mapping. Magellan has set a record for the amount of data gathered by a space mission.

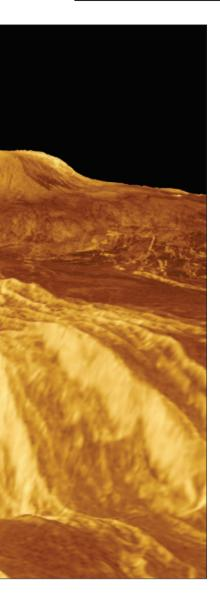


The various American and Russian spacecraft to Venus, launched between 1961 and 1984, had provided a great deal of information about the planet, but there was still need for better radar coverage. This was the purpose of the Magellan probe, launched from the Shuttle *Atlantis* on 4 May 1989. It was hoped that the resolution would be far better than anything achieved by the earlier missions, and so it proved. Radar mapping began in September 1990, and by 1993 over 98 per cent of the planet's surface had been covered. Cycle 4 ended on 24 May of that year. One cycle is 243 Earth-days, during which Venus rotates completely beneath the spacecraft's orbital plane. When Magellan first went into orbit round Venus, the period was 3.2 hours, and the minimum distance was 289 kilometres (180 miles), though in September 1992 this was reduced to 184 kilometres (115 miles).

Magellan could resolve features down to 120 metres (400 feet). The main dish, 3.7 metres (12 feet) across, sent down a pulse at an oblique angle to the spacecraft, striking the surface below much as a beam of sunlight will do on Earth. The surface rocks modify the pulse before it is reflected back to the antenna; rough areas are radar-bright, smooth areas are radar-dark. A smaller antenna sends down a vertical pulse, and the time-lapse between transmission and return gives the altitude of the surface below to an accuracy of 10 metres. Magellan has shown fine details on the volcanic surface. There are for example

multiple lava flows, with varying radar reflectivity indicating rocky and smoother areas. There are flows which have clearly been due to very liquid lava, and even show river-like meandering. The features known as tesserae are high, rugged tracts extending for several thousands of kilometres; one of these is Alpha Regio, shown on the facing page. Magellan showed many 'coronae', caused by plumes of hot material rising from below the surface. Arachnoids, so far found only on Venus, are so named because of their superficial resemblance to spiders' webs; they are circular to ovoid in shape, with concentric rings and intricate outward-extending features. They are similar in form to the coronae - circular volcanic structures surrounded by ridges, grooves and radial lines. There are strange-looking objects which have been nicknamed 'pancakes'; these too are of volcanic origin. There are strong indications of explosive vulcanism here and there. The crater Cleopatra on the eastern slopes of the Maxwell Montes is about 100 kilometres (62 miles) in diameter.


The scale and colours of the images shown here are products of the computer processing; for example, the vertical scale in the image of Gula Mons seen at top right in the main picture has been deliberately increased to accentuate its features. The colours are not as they would be seen by an observer on the planet – assuming that he or she could get there. For example, the bright patches representing lava flows would not appear so to the naked eye.

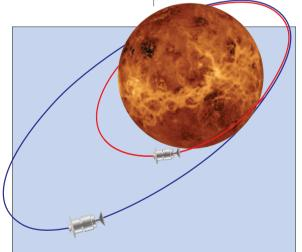


▲ Eistla Regio. This false-colour perspective of the western part of the Eistla Regio region of Venus depicts the view looking north-west from a point 700 km (440 miles) from the crater of Gula Mons, the mountain seen at top right which stands 3 km (2 miles) above the surrounding plain. The foreground is dominated by a large rift valley.

► Alpha Regio. This mosaic of radar images shows part of the eastern edge of Alpha Regio. The area contains seven dome-like hills, three of which are visible here, averaging 25 km (16 miles) in diameter and 750 m (2400 feet) in height. They may have been formed by successive lava eruptions. Maxwell Montes. The Maxwell Mountains are seen as a large bright patch below centre in this image. They are the highest mountains on the planet, with peaks extending more than 7 km (4.5 miles) above the surface. Atalanta Planitia. This vast plain can be seen to the right of the fault lines which radiate from near the central region.

Lakshmi Planum. The Lakshmi Plateau lies just to the left of the Maxwell Mountains. It stands 2.5–4 km (1.5–2.5 miles) above the surface and is covered by lava.





Movements of Magellan

North Pole. The north pole of Venus

lies at the very centre of the image.

Longitude zero is to the right. There

is major faulting above the pole.

The Magellan space probe was put into an orbit around Venus, and mapped the surface in a series of 20-kilometre (12.5-mile) swathes. When this programme was completed, the probe was put into a more elliptical orbit. When the whole of the surface had been mapped, in 1993, Magellan entered a circular orbit to undertake gravitational studies of the planet.

◄ The northern hemisphere of Venus. This false colour projection of the surface of Venus was created from data gathered during the three cycles of Magellan's radar mapping observations. The Magellan data was supplemented with earlier Pioneer Venus data, and the general colour hue comes from the Russian Venera lander's images taken whilst on the surface of the planet in 1972.

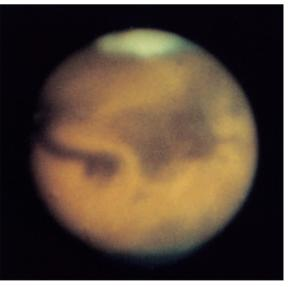
Mars

Mars, the first planet beyond the orbit of the Earth, has always been of special interest, because until relatively recently it was thought that life might exist there. Less than a century ago, there was even a prize (the Guzman Prize) offered in France to be given to the first man to establish contact with beings on another world – Mars being specifically excluded as being too easy!

Mars is considerably smaller and less dense than the Earth, and in size it is intermediate between the Earth and the Moon. The escape velocity of 5 kilometres per second (3.1 miles per second) is high enough to hold down a thin atmosphere, but even before the Space Age it had become clear that the atmosphere is not dense enough to support advanced Earth-type life; neither could oceans exist on the surface. The axial tilt is much the same as ours, so that the seasons are of similar type even though they are much longer. The orbital period is 687 days. The axial rotation period, easily measured from observations of the surface markings, is 24 hours 37 minutes 22.6 seconds, so that a Martian 'year' contains 668 Martian days or 'sols'.

The orbit of Mars is decidedly eccentric. The distance from the Sun ranges between 249 million and 207 million kilometres (between 155 million and 129 million miles), and this has a definite effect upon Martian climate. As with Earth, perihelion occurs during southern summer, so that on Mars the southern summers are shorter and warmer than those of the north, while the winters are longer and colder.

At its nearest to us, Mars may come within 59 million kilometres (36 million miles) of the Earth, closer than any other planet apart from Venus. Small telescopes will then



show considerable surface detail. First there are the polar ice-caps, which vary with the seasons; at its greatest extent the southern cap may extend down to latitude 50° , though at minimum it becomes very small. Because of the more extreme climate in the southern hemisphere, the variations in the size of the cap are greater than those in the north.

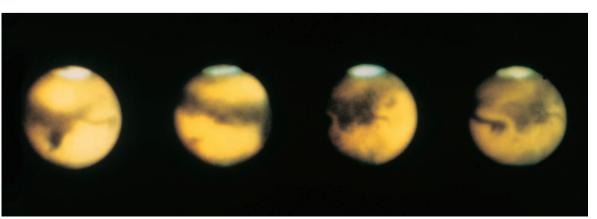
The dark areas are permanent, though minor variations occur; as long ago as 1659 the most conspicuous dark feature, the rather V-shaped patch now known as the Syrtis Major, was recorded by the Dutch astronomer Christiaan Huygens. Originally it was assumed that the dark areas were seas, while the ochre tracts which cover the rest of the planet represented dry land. When it was found that the atmospheric pressure is too low for liquid water, it was believed that the dark areas were old sea-beds filled with vegetation. This view was generally accepted up to the time of the first fly-by made by Mariner 4, in 1965.

There are various bright areas, of which the most prominent is Hellas, in the southern part of the planet. At times it is so bright that it has been mistaken for an extra polar cap, and it was once thought to be a snow-covered plateau, though it is now known to be a deep basin.

In general the Martian atmosphere is transparent, but clouds can be seen in it, and there are occasional duststorms which may spread over most of the planet, hiding the surface features completely. What apparently happens is that if the windspeed exceeds 50 to 100 metres per second (160 to 320 feet per second), tiny grains of surface material are whipped up and given a 'skipping' motion, known technically as saltation. When they strike the surface they force still smaller grains into the atmosphere, where they remain suspended for weeks. Widespread duststorms are commonest when Mars is near perihelion, and the surface winds are at their strongest.

The first reasonably reliable maps of Mars date back to the 1860s. The various features were named, mainly after astronomers; the old maps show Mädler Land, Lassell Land, Beer Continent and so on. (The latter name honoured Wilhelm Beer, a German pioneer of lunar and planetary observation.) Then, in 1877, G. V. Schiaparelli produced a more detailed map and renamed the features, so that, for example, the most prominent dark marking on Mars, the V-shaped feature drawn by Huygens so long ago, and formerly known as the Kaiser Sea, was renamed Syrtis Major. It is Schiaparelli's nomenclature, modified and extended, which we use today.

Schiaparelli also drew strange, artificial-looking lines across the ochre deserts, which he called *canali* or channels; inevitably this was translated as 'canals' and the suggestion was made that the features might be artificial waterways. This view was championed by Percival Lowell, who built the great observatory at Flagstaff in



► Mars photographed by Charles Capen with the 61-cm (24 inch) Lowell refractor. The south polar cap. at top. is prominent. The very dark feature to the left is Meridiani Sinus. which includes the small crater which makes the zero for Martian longitude. To the right of Meridiani is the dark mass which includes Margaritifer Sinus and Aurorae Sinus. (According to the new nomenclature, 'Sinus' has become 'Planum'.)

► The rotation of Mars.

A series of images taken by Charles Capen with the Lowell refractor. The Vshaped Syrtis Major appears on the left-hand picture; the extreme right-hand picture shows the Meridiani Sinus. The south polar cap is much in evidence. The main markings shown on these pictures can be seen with moderate-sized telescopes when Mars is well placed. Arizona mainly to study Mars, and equipped it with an excellent 61-centimetre (24-inch) refractor. Lowell believed that the canals represented a planet-wide irrigation system, built by the local inhabitants to pump water from the ice-caps at the poles through to the equator. Disappointingly, it has now been proved that the canals do not exist; they were merely tricks of the eye, and Lowell's Martians have been banished to the realm of science fiction.

The best pre-Space Age maps of Mars were those drawn up by E. M. Antoniadi in the 1920s and early 1930s. The telescope used was the Meudon 83-centimetre (33-inch) refractor, and Antoniadi's charts proved to be amazingly accurate, but the real 'breakthrough' came with Mariner 4 in 1965.

Schiaparelli's charts

of Mars, compiled from observations made between 1877 and 1888. The main dark features are clearly shown – but so too are the canals, which are now known to be non-existent! Schiaparelli's map uses the nomenclature which he introduced in 1877, and which is still followed today.

◄ The Lowell 61-cm (24-inch) refractor at Flagstaff, used by Percival Lowell to draw the Martian 'canals'.

▼ Sketch of Mars that I made on 23 February 1981, using a magnification of ×815 on the Lowell telescope. The main features are clearly shown – but no canals!

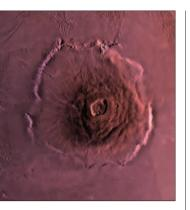
PLANETARY DATA – MARS

Sidereal period Rotation period Mean orbital velocity **Orbital inclination Orbital eccentricity Apparent diameter** Reciprocal mass, Sun = 1 Density, water = 1 Mass, Earth = 1 Volume, Earth = 1 Escape velocity Surface gravity, Earth = 1 Mean surface temperature Oblateness Albedo Maximum magnitude **Diameter (equatorial)**

686.980 days 24h 37m 22s.6 24.1 km/s (15 miles/s) 1° 50' 59".4 0.093 max. 25".7, min. 3".5 3.098.700 3.94 0.107 0.150 5.03 km/s (3.1 miles/s) 0.380 -23°C 0.009 0.16 -2.8 6794 km (4222 miles)

Earth

Missions to Mars



▲ Olympus Mons, the highest volcano on Mars; it is 25 km (15 miles) above the outer surface, and has a base measuring 600 km (375 miles). It is crowned by an 85-km (53-mile) caldera It is a huge shield volcano, far larger and more massive than terrestrial shield volcanoes such as Mauna Kea and Mauna Loa. This view is a composite of images obtained from the Viking orbiter.

Mariner 4 bypassed Mars on 14 July 1965, at a range of 9789 kilometres (6080 miles). It carried cameras, and the images showed that Mars is a cratered world rather than having a smooth, gently undulating surface, as had been generally believed. Other probes followed, mainly American; even now the Russians have had very little luck with their Martian spacecraft. Then, on 13 November 1971, Mariner 9 entered a closed orbit, and for the next eleven months sent back splendid pictures of much of the surface. The minimum distance from Mars was 1640 kilometres (1020 miles), over 7000 images were received, and contact was not lost until October 1972.

Mariner 9 changed many of our ideas about Mars. First the atmosphere turned out to be much thinner than anticipated. It had been estimated that the ground pressure should be about 87 millibars, equivalent to the pressure in the Earth's air at rather less than twice the height of Everest, and that the main constituent was likely to be nitrogen; in fact the pressure is below 10 millibars everywhere - so that it corresponds to what we regard as a reasonably good laboratory vacuum - and most of the atmosphere is made of carbon dioxide, with only small amounts of nitrogen and other gases.

It is now known that the polar caps are made chiefly of water ice, with a variable coating of carbon dioxide ice. The caps are not identical; the carbon dioxide layer is thicker in the south, and never vanishes completely. During the southern winter, which is colder than that of the northern, carbon dioxide condenses out of the atmosphere on to the polar cap, and there is a temporary fall in atmospheric pressure.

The pictures of the surface were dramatic; naturally, it had not been realized that all the earlier probes had surveyed the least interesting areas of the planet. For the first time we could examine the giant volcanoes, such as the majestic Olympus Mons, which has an altitude of 25 kilometres (15 miles) - three times the height of Everest with a 600-kilometre (375-mile) base and an 85-kilometre (50-mile) caldera at its summit. It was found that there are two marked bulges in the Martian crust, those of Tharsis

and Elysium, and it is here that most of the volcanoes lie, though there are minor volcanoes elsewhere. Tharsis is the major feature; along it lie the volcanoes of Ascraeus Mons, Arsia Mons and Pavonis Mons, with Olympus Mons not far away. All these had been seen by Earthbased observers, but there had been no way of finding out just what they were; Olympus Mons had been known as Nix Olympia, the Olympic Snow, as it sometimes shows up telescopically as a white patch. North of Tharsis lies Alba Patera, only a few kilometres high but more than 2400 kilometres (1500 miles) across. The Elysium bulge is smaller than that of Tharsis, and the volcanoes are lower.


The two hemispheres of Mars are not alike. In general the southern part of the planet is the higher, more heavily cratered and more ancient, though it does contain two deep and well formed basins, Hellas and Argyre. The northern hemisphere is lower, younger and less cratered, though it does contain part of the Tharsis bulge.

The Mariner Valley (Valles Marineris), just south of the equator, has a total length of 4500 kilometres (2800 miles), with a maximum width of 600 kilometres (375 miles); the deepest part of the floor is 7 kilometres (4 miles) below the rim. There are complex systems, such as Noctis Labyrinthus (once taken for a lake, and named Noctis Lacus), with canyons from 10 to 20 kilometres (6 to 12 miles) wide making up the pattern which has led to the nickname of the Chandelier. There are features which can hardly be anything other than old riverbeds, so that in the past Mars must have had a warmer climate and a denser atmosphere than it does now; and of course there are the craters, which are everywhere and some of which are more than 400 kilometres (250 miles) across. Here and there we find 'islands', and there is strong evidence of past flash-flooding.

Whether there is any active vulcanism going on now on Mars is a matter for debate. There is a crust, probably between 15 and 20 kilometres (9 to 12 miles) deep, which overlies a mantle. A magnetic field has been detected but is very weak.



photographed by Viking Lander 2. In the shadows of rocks and boulders a white condensate can be seen, either water ice or frozen carbon dioxide (dry ice), or a combination of the two precipitated on to the around as snow or frost. Or it could have come to the surface from below, by cryopumping. Several small trenches can be seen in the centre foreground; they were dug by the lander's soil-sampler arm as it gathered material for Viking soil experiments. The soil scoop's cover lies to the right of the trenches, where it was dropped when the lander's mission began. Most rocks in the scene are approximately 50 cm (19–20 inches) across.



◄ Mars from Viking 2. This photo of Mars was taken by Viking 2 from 419,000 km (260,000 miles) away as the spacecraft approached the planet on 5 August 1976. Viking 2 was preceded to Mars by Viking 1. In this view of the crescent-lit planet, contrast and colour ratios have been enhanced to improve visibility of subtle surface topography and colour variations. Water-cloud plumes extend north-west from the western flank of Ascraeus Mons, northernmost of the three great volcanoes that line Tharsis Ridge. The middle volcano, Pavonis Mons, is just visible on the dawn terminator, below and west of Ascraeus Mons. Valles Marineris, the great system of rift canyons, extends from the centre of the picture at the terminator downwards to the east. Including the huge complex at its west and named Noctis Labyrinthus, Valles Marineris stretches nearly 4800 km (3000 miles). The bright basin near the bottom of the photo is the Argyre Basin, one of the largest basins on Mars. The ancient crater lies near the south pole (not visible in this photo) and is brightened by the icy frosts and fogs that lie in the bottom of the basin and are characteristic of the near-polar regions of Mars when each pole is experiencing its winter season.

Satellites of Mars

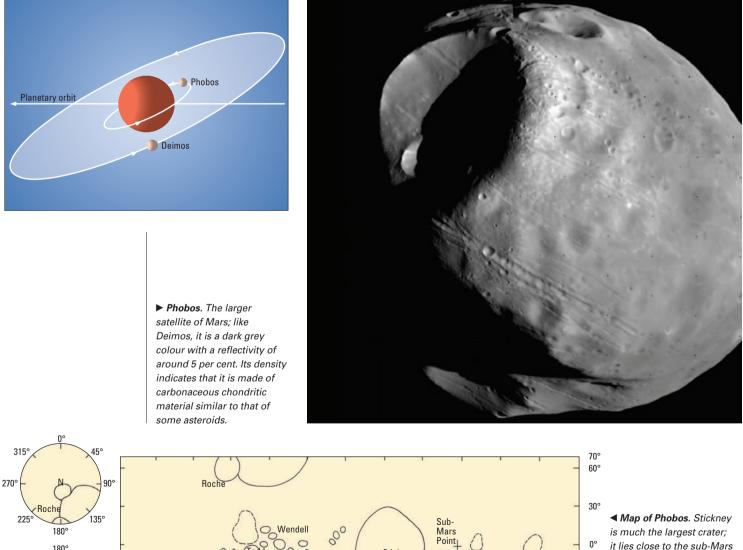
Mars has two satellites, Phobos and Deimos, both discovered in 1877 by Asaph Hall, using the large refractor at Washington Observatory; previous searches, by William Herschel and Heinrich D'Arrest, had been unsuccessful. Both are very small, and are not easy telescopic objects, because they are so close to Mars. It is interesting to recall that Jonathan Swift, in his Voyage to Laputa (one of Gulliver's Travels), had described how astronomers on the curious flying island had discovered two Martian satellites, one of which revolved round the planet in a time less than that of the planet's axial rotation - as Phobos actually does. However, Swift's reasoning was not strictly scientific. If the Earth had one moon and Jupiter four, how could Mars possibly manage with less than two?

The satellite orbits.

Both Phobos and Deimos are very close to Mars: Phobos moves in a circular orbit 9270 km (5800 miles) from the centre of Mars Deimos orbits at 23,400 km (14,500 miles).

Phobos moves at less than 6000 kilometres (3700 miles) above the planet's surface, and the orbital period is only 7 hours 39 minutes, so that to an observer on Mars Phobos would rise in the east and set in the east $4\frac{1}{2}$ hours later, during which time it would go though more than half its cycle of phases from new to full; the interval between successive risings would be no more than 11 hours. Yet Phobos would be of little use as a source of illumination at night. From Mars it would have an apparent diameter of less than half that of our Moon seen from Earth, and would give little more light than Venus does to us; an observer at a latitude of more than 69° would never see it at all, and for long periods it would be eclipsed by Mars' shadow. It would transit the Sun 1300 times in every Martian year, taking 19 seconds to cross the solar disk.

Phobos is a dark, irregularly shaped body, with a longest diameter of 27 kilometres (17 miles). Its surface is coated with a 'dusty' regolith, and spacecraft images show that it is cratered; the largest crater, 10 kilometres (6 miles) across, is named Stickney in honour of Asaph Hall's wife (this was her maiden name, and it was she who urged her husband to continue hunting for satellites when he was on the verge of giving up). Other craters, one of which is named after Hall, are around 5 kilometres (3 miles) across; there are also ridges, hills, and strange parallel grooves inclined to the equator at 30°. These grooves are from 100 to 200 metres (330 to 660 feet) wide, and 10 to 20 metres (33 to 66 feet) deep. It has been calculated that



Stickney

Kepler Dorsum 0 0

30°

60°

0

3309

300°

0°

0

0

120°

0

909

is much the largest crater; it lies close to the sub-Mars point. From Stickney there extends a well-marked ridge, Kepler Dorsum. Of the other main craters, Roche lies in the north and Hall in the south

0

-30

-60°

-709

270°



315

270

225

180

U,

Hall

1359

45°

270°

240°

210°

180°

150°


Phobos is spiralling slowly downwards at the rate of about 18 metres (60 feet) per century, in which case it may crash on to Mars in about 40 million years from now.

In July 1988 the Soviet Union launched two probes towards Mars, the main aim being to land on Phobos and examine its surface (in fact, the gravitational pull of the tiny satellite is so slight that an encounter would be more in the nature of a docking operation). Unfortunately, both missions failed. Phobos 1 was lost during the outward journey because of a faulty command sent out by the controllers. Phobos 2 was scheduled to touch down on Phobos, 'hook' on to the surface and then use an ingenious mechanism to hop around the satellite, but contact was lost before Phobos was reached, though some images were obtained. The Russians' ill-fortune with Mars continued, though the failure of America's sophisticated Mars Observer probe in 1993 was even more of a loss. New probes to Mars were launched in 1996 and 1997.

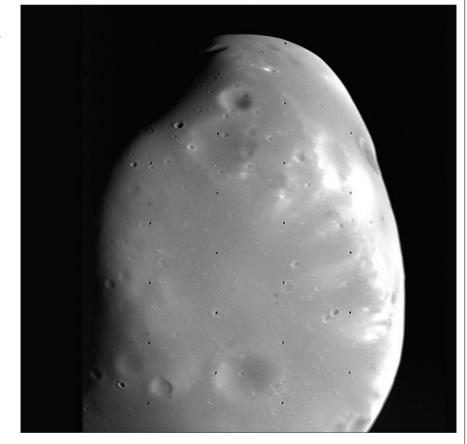
Deimos is even smaller than Phobos, with a longest diameter of no more than 15 kilometres (9 miles). Its regolith is deeper, so that the surface is more subdued;

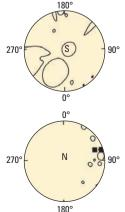
▶ Deimos. The outer of the two satellites, Deimos is smaller and more irregular in shape. Neither of the satellites is massive enough to become spherical; both have synchronous rotations, always keeping the same face to their parent planet. craters and pits are seen. The apparent diameter of Deimos as seen from Mars would be only about twice the maximum apparent diameter of Venus as seen from Earth, and with the naked eye the phases would be none too easy to see. Deimos would remain above the Martian horizon for two and a half 'sols' consecutively; it would transit the Sun about 130 times a Martian year, each passage taking 1 minute 48 seconds, and of course Deimos too would often be eclipsed by the shadow of Mars. It would be invisible to a Martian observer at a latitude higher than 82° North or South. The orbit, unlike that of Phobos, seems to be stable.

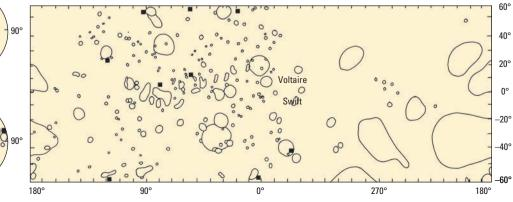
The Martian satellites are quite unlike our massive Moon, and it is very probably that they are ex-asteroids which were captured by Mars long ago. This idea is supported by the fact that the first two asteroids surveyed from close range by a spacecraft (Gaspra and Ida) seem to be very similar to Phobos, and are of much the same size. Photographs show similar irregular shapes and cratered surfaces. All in all, Phobos and Deimos are interesting little bodies – and one day they will no doubt be pressed into service as natural space stations.



▲ Stickney. The largest crater on Phobos, it is 10 km (6 miles) across. Boulders visible near Stickney are assumed to have been produced by the impact that formed the crater.







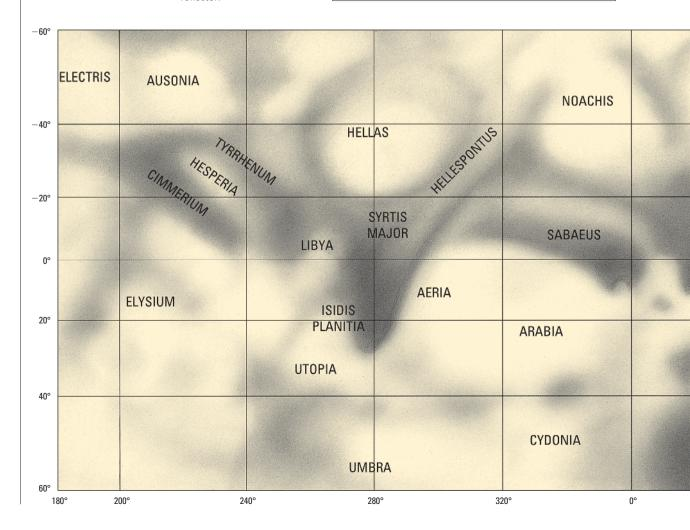
Amap of Deimos. This
satellite shows fewer
well-marked features than
Phobos; the sub-Mars point
lies some way south of
Swift, one of the two named
craters.

Map of Mars

The map of Mars given here shows many features which can be seen with an adequate telescope, such as a 30-centimetre (12-inch) reflector, under good conditions, though others, such as craters, are out of range. The map is drawn with south at the top, as this is the normal telescopic view. The most prominent feature is the triangular Syrtis Major, once thought to be an old seabed filled with vegetation but now known to be a plateau. A band of dark markings (the 'Great Diaphragm') runs round the planet rather south of the equator, and there are some features of special interest, such as the Solis Planum, which shows variations in shape and intensity. There are two large basins, Hellas and Argyre, which can sometimes be very bright, Hellas particularly so; this is the deepest basin on Mars, and at the bottom the atmospheric pressure is 8.9 millibars, though this is still not high enough to allow liquid water to exist. In the north the main feature is the wedge-shaped Acidalia Planitia. Observers sometimes continue to use the pre-Space Age names, so that Solis Planum is 'Solis Lacus' and Acidalia Planitia is 'Mare Acidalium'.

Map of Mars prepared	
by Paul Doherty from my	
observations using my	
39-cm (15-inch) Newtonian	
reflector	

SELECI	IED FEAT	URES OF	MARS
	Lat.°	Long.°	Diameter, km
CATENA			
Coprates	14 S–16 S	067–058	505
Ganges	02 S–03 S	071–067	233
Tithonia	06 S–05 S	087–080	400
CHAOS			
Aromatum	01 S	044	-
Aureum	02 S–07 S	030-024	365
Margaritifer	07 S–13 S	017-025	430
CHASMA			
Australe	80 S–89 S	284–257	501
Candor	04 S–08 S	078-070	400
Capri	15 S–03 S	053-031	1275
Coprates	10 S–16 S	069-053	975
Gangis	06 S–09 S	055-043	575
Tithonium	03 S–07 S	092-077	880
CRATERS			
Antoniadi	22 N	299	380
Barabashov	47 N	069	130
Becquerel	22 N	008	675
Cassini	24 N	328	440
Copernicus	50 S	169	280
Flaugergues	17 S	341	230
Herschel	14 S	230	320
Huygens	14 S	304	495
Kepler	47 S	219	238
Lowell	52 S	081	200
Lyot	50 N	331	220
Newton	40 S	158	280
Ptolemaeus	46 S	158	160
Proctor	48 S	330	160
Schiaparelli	03 S	343	500
Schroter	02 S	304	310
Prouvelot	16 N	013	150



	Lat.°	Long.°	Diameter, km
MONS			
Arsia	09 S	121	500
Ascraeus	12 S	104	370
Elysium	25 N	213	180
Olympus	18 N	133	540
Pavonis	01 N	113	340
MONTES			
Charitum	50 S–59 S	060-027	1279
Hellespontes	35 S–50 S	319–310	854
Libya	15 N–02 S	253–282	2015
Nereidum	50 S–38 S	060–030	1626
Phlegra	30 N–46 N	195	919
Tharsis	12 S–16 N	125–101	2175
PLANITIA			
Acidalia	55 N–14 S	060-000	2615
Amazonia	00–40 N	168–140	2416
Arcadia	55 N–40 S	195–110	3052
Argyre	45 S–36 S	043–051	741
Chryse	19 S–30 N	051–037	840
Elysium	10 S–30 S	180–260	5312
Hellas	60 S–30 S	313–272	1955
Isidis	04 S–20 S	279–255	800
Syrtis Major	20 N–01 S	298–293	1262
Utopia	35 N–50 N	310–195	3276
PLANUM			
Aurorae	09 S–15 S	053-043	565
Hesperia	10 S–35 S	258-242	2125
Lunae	05 N–23 N	075–060	1050
Ophir	06 S–12 S	063–054	550
Sinai	09 S–20 S	097–070	1495
Solis	20 S–30 S	098–088	1000
Syria	10 S–20 S	112-097	900
TERRAE			
Arabia	00-43 N	024–280	5625

	Lat.°	Long.°	Diameter, km
Cimmeria	45 S	210	-
Margaritifer	02 N–27 S	012-045	1924
THOLUS			
Albor	19 N	210	115
Ceraunius	24 N	097	135
Hecates	32 N	210	152
Uranius	26 N	098	65
Meridiani	05 N	000	-
Noachis	15 S–83 S	040-300	1025
Promethei	30 S–65 S	240-300	2967
Sabaae	01 S	325	-
Sirenum	50 S	150	-
Tempe	24 N–54 N	050-093	1628
Tyrrhena	10 S	280	-
Xanthe	19 N–13 S	015-065	2797
VASTITAS			
Borealis	Circumpola	r 9999	
LABYRINTHUS			
Noctis	04 S–14 S	110-095	1025
VALLIS			
Augakuh	30 N–27 N	300-297	195
Huo Hsing	34 N–28 N	299–292	662
Kasei	27 N–18 N	075-056	1090
Ma' adim	28 S–16 S	184–181	955
Mangala	04 S-09 S	150-152	272
Marineris	01 N–18 S	024–113	5272
Tiu	03 N–14 N	030-035	680
MONTES			
Charitum	50 S–59 S	060-027	1279
Hellespontes	35 S–50 S	319–310	854
Libya	15 N–02 S	253-282	2015
Nereidum	50 S-38 S	060-030	1626
Phlegra	30 N–46 N	195	919
Tharsis	12 S–16 N	125-101	2175

ARGYRE	ASIA	PHAETHONTIS
AURORAE PLANUM	SOLIS PLANUM	SIRENUM MEMNONIA AMAZONIS
LUNAE PLANUM CHRYSE	THARSIS	OLYMPUS MONS
NILIACUS ACIDALIA PLANITIA	TEMPE	ARCADIA
40° 80)° 1:	20° 160° 180°

MAIN TYPES OF FEATURES

Catena – line or chain of craters,
e.g. Tithonia Catena.
Chaos – areas of broken terrain.
e.g. Aromatum Chaos.
Chasma – very large linear chain,
e.g. Capri Chasma.
Colles – hills, e.g. Deuteronilus Colles.
Dorsum – ridge, e.g. Solis Dorsum.
Fossa – ditch: long, shallow, narrow
depression, e.g. Claritas Fossae.
Labyrinthus – canyon complex. Noctis
Labyrinthus is the only really major example.
Mensa – small plateau or table-land,
e.g. Nilosyrtis Mensae.
Mons – mountain or volcano,
e.g. Olympus Mons.
Patera – saucer-like volcanic structure,
e.g. Alba Patera.
Planitia – smooth, low-lying plain,
e.g. Hellas Planitia.
Planum – plateau; smooth high area,
e.g. Hesperia Planum.
Rupes – cliff, e.g. Ogygis Rupes.
Terrae – lands, names often given to
classical albedo features, e.g. Sirenum Terra,
formerly known as Mare Sirenum.
Tholus – domed hill, e.g. Uranius Tholus.
Vallis – valley, e.g. Vallis Marineris.
Vastitas – extensive plain. Vastitas Borealis is
the main example.

Hubble Views of Mars

E xcellent images of Mars have been obtained from the Hubble Space Telescope, which has the advantage of being able to monitor the planet over long periods. (Note that the images given here have north at the top, as is the NASA custom.)

The Hubble results were particularly valuable in 1997, prior to the 4 July Pathfinder touchdown in the region of the Ares Vallis and the arrival of Mars Global Surveyor in the following September. Fortunately there were no wide-



▼ Mars: Hubble Space Telescope. North is at the top. The south polar ice is evident, as is the frost in the north. Syrtis Major is seen to the right, Acidalia Planitia lower left, Sabaeus near the centre of the image. Hellas is visible below Syrtis Major, but is not cloud-filled.

spread dust-storms of the type which hampered the initial work of Mariner 9 in 1971.

Dust-storms and ice clouds can be followed, giving valuable information about the circulation and behaviour of the Martian atmosphere. The Hubble Space Telescope can also keep track of the changes in the polar ice caps. [Credit: Steve Lee (University of Colorado), Phil James (University of Toledo), and Mike Wolff (University of Toledo), and NASA.]



▲▼ Mars: Hubble Space Telescope. North is at the top. Comparison of the two images above, taken on 17 May and 27 June 1997, reveals that a dust storm has developed in the intervening period. It is visible as a streak of vellow cloud towards the southern edge of Mars' disk in the June image. It fills the Valles Marineris canvons. Thick water ice clouds can be seen towards the northwest in both images. The north polar cap is also


well seen. The south polar cap, however, is tilted away from us, and only the polar hood - made up of water ice clouds - is visible. The image below shows the equatorial region of the planet on 27 June 1997. The green cross marks the Pathfinder landing site. The dust storm is well seen, tracing the Valles Marineris canyon system. The images were taken by the Wide Field and Planetary Camera on the Hubble Space Telescope.



Mars from Global Surveyor

Mars Global Surveyor, launched on 7 November 1996, was a complete success, and sent back hundreds of

high-quality images. It entered Mars orbit in September 1997, and was still operating excellently in 2003.



▲ Mars' north pole in spring. This striking image mosaic was obtained by the Mars Orbiter Camera aboard the Mars Global Surveyor in May 2002. Mars' north polar cap is the bright white region at top, comprising frozen carbon dioxide. The temperature difference between this cold

region and the warmer ground surrounding it results in swirling winds, and the clouds of several dust storms be seen clearly.



▲ Volcanoes on Mars. This Mars Global Surveyor image was obtained by the Mars Orbiter Camera in March 2002. Visible are two volcanoes – Ceraunius Tholus (left) and Uranius Tholus (right). Craters can be seen on both these volcanoes, indicating that they are old and no longer active. Dust from the global dust storm of 2001 lies on the slopes of Ceraunius Tholus, towards the left in this image. The caldera of this volcano is about 25 km (16 miles) wide.





▲▼ Launch of Mars Global Surveyor on its 10-month journey to Mars. Its five instruments are similar to or backups for those lost when the Mars Observer mission failed in 1993. Below is an artist's impression of the spacecraft in orbit about the planet.

The Search for Life on Mars


▼ The search for life.


Viking 1 drew in material from the red 'desert', analysed it, and sent back the results. It had been expected that signs of organic activity would be detected, but this proved not to be the case. It is too early to say definitely that Mars is totally lifeless. but this does seem to be indicated by the available evidence. Both the Viking landers have long since ceased to operate, so that for a final decision we must await the results from a new spacecraft. There are already plans to send a probe to Mars, collect material, and return it to Earth for analysis.

The most successful Mars probes to date have been the two Vikings, each of which consisted of an orbiter and a lander. Viking 1 was launched on 20 August 1975, and in the following June was put into a closed orbit round Mars. It continued the mapping programme of Mariner 9, and some of the images were very detailed; one showed a rock on which light and shadow effects gave an uncanny look of a human face - a fact which was not overlooked by scientific eccentrics. On 20 July 1976, the lander was separated from the orbiter, and was brought gently down partly by parachute braking (useful even in the thin Martian atmosphere) and partly by rocket braking. The landing site was Chryse, (the Golden Plain) at latitude 22 degrees North, longitude 47.5 degrees West. The first images showed a red, rock-strewn landscape under a pink sky; temperatures were very low, reaching a maximum of -31 degrees C near noon and a minimum of -86degrees C just after dawn.

The main task of Viking 1 was to search for life. Material was scooped up, drawn into the spacecraft and analysed chemically for traces of organic substances. The results were sent back to Earth and were at first decidedly puzzling, but it has to be admitted that no positive signs of life were found. The results from Viking 2, which landed in the more northerly plain of Utopia on 3 September 1976, were similar. Windspeeds were measured, and the first analyses of the surface material carried out; the main constituent is silica (over 40 per cent).

If there is any life on Mars today it must be very lowly indeed. Whether the situation was different in the past is not certain because of the evidence of old riverbeds; at some periods Mars may have been less unfriendly than it is now, and it is at least possible that life appeared, dying out when conditions deteriorated. We will know for





▲ First colour picture from Viking 1. The lander of Viking 1 came down in the 'golden plain' of Chryse, at latitude 22.4°N, longitude 47.5°W. The picture shows a red, rock-strewn landscape; the atmospheric pressure at the time was approximately 7 millibars. The first analysis of the surface material was made from Viking: 1-44 per cent silica, 5.5 per cent alumina, 18 per cent iron, 0.9 per cent titanium and 0.3 per cent potassium.



◄ Gullies cut by water? Newton is a large crater, 287 km (178 miles) across, at latitude 41.1°S, longitude 159.8°W. Inside it is a 7 km (4.4 mile) crater, imaged by Mars Global Surveyor in 2000. Debris carried with the water created lobed deposits at the base of the crater wall. If there is liquid water not far below the surface, these gullies may be fairly recent.

▼ Launch of Mars Odyssey on 7 April 2001.



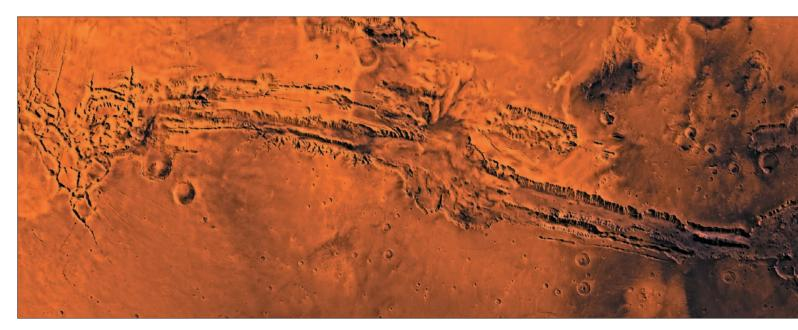
certain only when we can examine Martian material in our laboratories, and this should be possible before long; an automatic probe should be able to land there and return to Earth with specimens for analysis.

It now seems that there is much more ice below the Martian surface than used to be thought. The Odyssey probe, launched on 7 April 2001, has confirmed that icerich soil covers much of the planet, and that the southern polar cap is composed mainly of water ice, with only an upper coating of carbon dioxide ice. It has been estimated

that if all the frozen water were released at once, the entire surface would be covered ankle deep in water.

It has been claimed that some meteorites found in Antarctica have come from Mars, blasted away from the Red Planet by a giant impact, and that they contain traces of past primitive organisms. This is an interesting possibility, but the evidence is far from conclusive. We do not know for certain that the meteorites are of Martian origin, or that the features contained in them are indeed indicative of past life.

▼ Valles Marineris (Mars Global Surveyor). A vast canyon system, dwarfing anything found on Earth.



The Pathfinder Mission

 0^{n} 2 December 1996 a new probe was launched towards Mars: Pathfinder, which carried a small 'rover', Sojourner. This time there was to be no gentle, controlled landing. Pathfinder was encased in tough airbags, and was designed to land at high speed, bouncing several times before coming to rest. It would enter the Martian atmosphere at a speed of 26,700 kilometres (16,600 miles) per hour; the touchdown would undoubtedly be violent, so that everything depended upon the airbags. Once Pathfinder had settled down and assumed an upright position, its 'petals' would open, so that Sojourner could crawl down a ramp on to the Martian surface. It was an ambitious project by any standards, and Sojourner itself was also unusual; it was about the size of a household




microwave, but it was in fact a highly sophisticated probe, capable of carrying out on-the-spot analyses of the Martian rocks.

Data began to come through even during the descent. The Martian atmosphere was both clearer and colder than it had been during the Viking landings of 1976; at a height of 80 kilometres (50 miles) above the ground the temperature was -160 degrees C. But everything went according to plan, and on 4 July 1997 – America's Independence Day – Pathfinder landed safely on the old flood plain at the end of Ares Vallis. After a journey of over 480 million kilometres (300 million miles), Pathfinder came down within 20 kilometres (12 miles) of the planned impact point. It was then 190 million kilometres (120 million miles) from Earth; the ground temperature reached a maximum noon value of -13 degrees C, though it plummeted to well below -75 degrees C during the night.

Almost at once, the main station used its camera to transmit a panorama of the entire scene; it seemed more interesting than Chryse or Utopia had been. The site, at the end of Ares Vallis, had been carefully chosen. The valley had once been a raging torrent of water, bringing down rocks of all kinds on to the flood plain, and this did indeed prove to be the case. Next, Sojourner emerged and began its work (there had been a minor delay because one of the airbags had not deflated completely after landing, and had to be manoeuvred away from the ramp). The rocks around were given distinctive nicknames, such as Barnacle Bill, Yogi and Soufflé (the main station itself had already been named in honour of Carl Sagan, the American planetary astronomer who had died not long before the mission). Sojourner's track marks showed that the Martian 'soil' might be compared with the very fine-grained silt found in places such as Nebraska, USA; the grains were less than 50 microns in diameter, which is finer than talcum powder.

Sedimentary rocks were identified, and this was not surprising, since water had once covered the region. There was, however, one major surprise. Though the rocks were essentially basaltic, andesite was also found. This occurs on Earth at the edges of tectonic plates, for instance round the border of the Pacific, but there is no evidence that plate tectonics also applied to Mars, so that the origin of the andesite remains a puzzle.



▶ Pathfinder landing site. The hills in the distance are about 30 m (100 feet) high and approximately 1 km (less than a mile) away.

▼ Pathfinder on Mars. The lander was renamed the Sagan Memorial Station in honour of Carl Sagan. This panoramic view was obtained by the Mars Pathfinder Imager. Lander petals, ramps and deflated air bags are clearly visible, as is the Sojourner rover, which is using its Alpha Proton X-Ray Spectrometer (APXS) to analyse the rock at right.



◄ On Ares Vallis. Nicknamed Yogi, this rock was 5 metres (16 feet) northwest of the Pathfinder lander. It was examined by Sojourner's X-ray spectrometer.

▼ Ares Vallis, from Pathfinder. The Sojourner rover is seen approaching the rock Yogi, on the Ares Vallis. Rocks of several different types can be seen on this old flood plain.





Pathfinder was not designed to search for traces of life; this will be the task of later missions, and even as Sojourner was crawling around in Ares Vallis, moving at a maximum rate of half a kilometre (one-third of a mile) per hour, a new spacecraft, Mars Global Surveyor, was on its way. It entered orbit round Mars in September 1997, and began sending back images of amazingly good quality. One crater, Galle – 230 kilometres (140 miles) across, on

the edge of Argyre – gave the impression of a happy smiling face!

As yet we still do not know whether there is any trace of life there. However, we ought to find out in the near future, when Martian samples will be brought back for study in our laboratories. But whether or not life exists, Mars remains a planet which is, to us, of surpassing interest. ▲ Crater Galle, on the edge of the Argyre basin. Certainly it does recall a happy human face!

Asteroids



▲ Mathilde, imaged by the spacecraft NEAR in 1997. The albedo is very low, and there are huge 'holes'.

▼ The Celestial Police.

This is an old picture of the observatory at Lilienthal, owned by Johann Hieronymus Schröter. It was here that the 'Celestial Police' met to work out the way in which to search for the missing planet moving between the orbits of Mars and Jupiter. Schröter's main telescope was a 48-cm (19-inch) reflector, but he also used telescopes made by William Herschel. **B** eyond the orbit of Mars lies the main belt of asteroids or minor planets. Only one (Ceres) is as much as 900 kilometres (560 miles) in diameter, and only one (Vesta) is ever visible with the naked eye; most of the members of the swarm are very small indeed, and there are fewer than 20 main-belt asteroids which are as much as 250 kilometres (150 miles) across.

Ceres, the largest member of the swarm, was discovered on 1 January 1801 - the first day of the new century - by G. Piazzi at the Palermo Observatory. He was not looking for anything of the sort; he was compiling a new star catalogue when he came across a star-like object which moved appreciably from night to night. This was somewhat ironical in view of the fact that a planethunt had been organized by a team of astronomers who called themselves the 'Celestial Police'. A mathematical relationship linking the distances of the known planets from the Sun had led to the belief that there ought to be an extra planet between the paths of Mars and Jupiter, and the 'Police' had started work before Piazzi's fortuitous discovery. They did locate three more asteroids - Pallas, Juno and Vesta - between 1801 and 1808, but the next discovery, that of Astraea, was delayed until 1845, long after the 'Police' had disbanded. Since 1847 no year has passed without new discoveries, and the current total of asteroids whose paths have been properly worked out is considerably more than 40,000. Some small bodies have been found, lost and subsequently rediscovered; thus 878 Mildred, originally identified in 1916, 'went missing' until its rediscovery in 1990.

The asteroids are not all alike. The largest members of the swarm are fairly regular in shape, though No. 2, Pallas, is triaxial, measuring $580 \times 530 \times 470$ kilometres $(360 \times 330 \times 290$ miles), and smaller asteroids are certainly quite irregular in outline; collisions must have been – and still are – relatively frequent. Neither are the compositions the same; some asteroids are carbonaceous, others siliceous, and others metal-rich. No. 3, Vesta, has a surface covered with igneous rock; 16 Psyche is iron-rich; 246 Asporina and 446 Aeternitas seem to be almost pure olivine, while in 1990 it was found that there are indications of organic compounds on the surfaces of a few asteroids, including the unusually remote 279 Thule. Some asteroids are fairly reflective, while others, such as 95 Arethusa, are blacker than a blackboard. Obviously, no surface details can be seen from Earth, and almost all our information has been obtained spectroscopically.

No asteroid has an escape velocity high enough to retain atmosphere. The three largest members (Ceres, Pallas and Vesta) account for 55 per cent of the total mass of the main-belt bodies. Two asteroids, 951 Gaspra and 243 Ida, have been surveyed from close range by the Galileo spacecraft, which passed through the main zone during its journey to Jupiter; in 1997 another asteroid, Mathilde, was imaged by the NEAR spacecraft on its way to rendezvous with the asteroid Eros in December 1998.

Asteroids appear so small that to record surface detail in them is far from easy. However, in 1994 Vesta was imaged by the Hubble Space Telescope; the asteroid's apparent diameter was a mere 0.42 of an arc second. There are bright and dark features; part of the surface seems to be covered with quenched lava flows, while another part indicates molten rock which cooled and solidified underground, to be later exposed by impacts on the surface.

Most main-belt asteroids have reasonably circular orbits, though some are highly inclined by 34 degrees in the case of Pallas, for example. They tend to group in 'families', with definite regions which are less populated. This is due to the powerful gravitational pull of Jupiter, and it seems certain that it was Jupiter's disruptive influence which prevented a larger planet from forming.

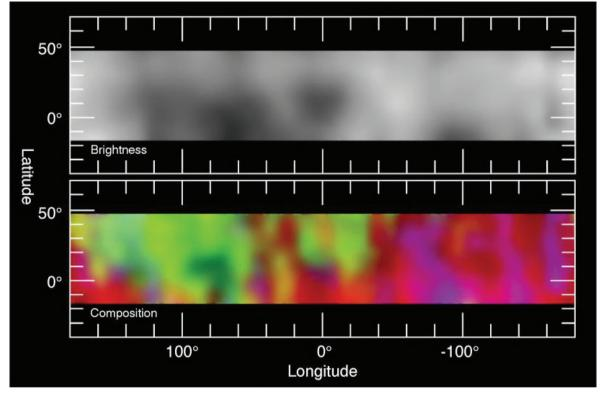


► Gaspra. This was the first close-range picture of a main-belt asteroid, obtained by the Galileo probe on 13 November 1991 from a range of 16,000 km (less than 10,000 miles). Gaspra (asteroid 951) proved to be wedge-shaped, with a darkish, crater-scarred surface. Gaspra is irregular in shape; it is 16 km (10 miles) long by 12 km (7.5 miles); and the smallest features recorded are only 55 metres (180 feet) across.



SOME MAIN-BELT ASTEROIDS							
		from Sun, iical units	Period, years	Туре	Diameter, km	Mag.	Rotation period
	min.	max.			max.		hour
1 Ceres	2.55	2.77	4.60	С	940	7.4	9.08
2 Pallas	2.12	2.77	4.62	CU	580	8.0	7.81
3 Juno	1.98	2.87	4.36	S	288	8.7	7.21
4 Vesta	2.15	2.37	3.63	V	576	6.5	5.34
5 Astraea	2.08	2.57	4.13	S	120	9.8	16.81
10 Hygeia	2.76	3.13	5.54	С	430	10.2	17.50
16 Psyche	2.53	2.92	5.00	Μ	248	9.9	4.20
44 Nysa	2.06	2.42	3.77	S	84	10.2	5.75
72 Feronia	1.99	2.67	3.41	U	96	12.0	8.1
132 Aethra	1.61	2.61	4.22	SU	38	11.9	?
253 Mathilde	9 1.94	3.35	5.63	С	66×48×46	10.0	?
279 Thule	4.22	4.27	8.23	D	130	15.4	?
288 Glauke	2.18	2.76	4.58	S	30	13.2	1500
704 Interamı	nia 2.61	3.06	5.36	E	338	11.0	8.7
243 Ida	2.73	2.86	4.84	S	52	14.6	5.0

ASTEROID TYPES							
Designa	ationType Example						
С	Carbonaceous; spectra resemble chondrites	e carbonaceous 1 Ceres					
S	Silicaceous; generally reddish; s chondrites	spectra resemble 5 Astraea					
Μ	Metallic; perhaps metal-rich core bodies which have been broker						
E	Enstatite; rare, resemble some for in which enstatite (MgSiO ₃) is a	0					
D	Reddish; surface rich in clays	336 Lacadiera					
А	Almost pure olivine	446 Aeternitas					
Р	Peculiar spectra; not too unlike t	type M 87 Sylvia					
Q	Close-approach asteroids; resen	mble chondrites 4581 Asclepius					
V	Igneous rock surfaces; Vesta is t example	the only large 4 Vesta					
U	Unclassifiable	72 Feronia					



Preliminary map of Vesta,


from the Hubble Space Telescope in 1994 (blue light). The dark circular feature (Olbers) may be a 200-km (125-mile) crater. The lower panel is a false-colour composite of visible and near-infra-red images, indicating that different minerals dominate the hemisphere of Vesta on the left and right.

▼ Vesta, from the Hubble Space Telescope, in November–December 1994. The images in each row were taken in red light, 9 minutes apart; the axial spin is clearly demonstrated.



Asteroid 243 Ida with

its satellite, Dactyl, imaged on 28 August 1993 by the Galileo spacecraft. Ida is a member of the Koronis group of asteroids, moving around the Sun at a mean distance of 430 million km (267 million miles) in a period of 4.84 years. It measures $56 \times 24 \times 21$ km (35 $\times 15 \times 13$ miles); Dactyl has a diameter of about 1 km (0.6 mile). The separation is about 100 km (60 miles). Both bodies were probably formed at the same time when a larger object broke up during a collision.



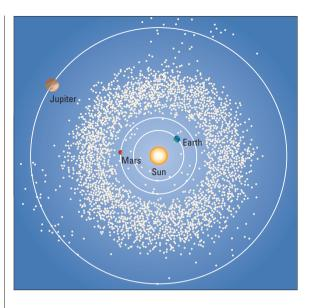
Exceptional Asteroids

Asteroid positions.

This diagram shows the positions of known asteroids in 1990. The orbits of the Earth, Mars and Jupiter are shown. It is clear that most of the asteroids lie in the main belt, between the orbits of Mars and Jupiter; some depart from the main swarm, but the 'close-approach' asteroids are all very small, while the Trojans move in the same orbit as Jupiter.

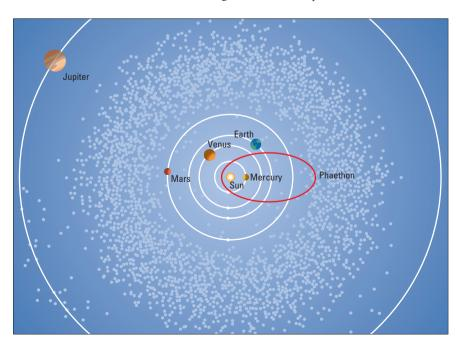
▼ Orbit of Phaethon.

3200 Phaethon, discovered in 1983. is about 5 km (3 miles) in diameter. Its orbit carried it within that of Mercury; the distance from the Sun ranges between 21 million km (13 million miles) and 390 million km (242 million miles). The orbital period is 1.43 years. and the rotation period 4 hours. Phaethon may well be the 'parent' of the Geminid meteor stream. Another asteroid known to cross Mercury's orbit is 1566 Icarus.



ot all asteroids are confined to the main swarm. There are N the Trojans, for example, which move in the same orbit as Jupiter, occupying what are termed Lagrangian points. In 1772, the French mathematician Joseph Lagrange drew attention to the 'problem of the three bodies', which applies when a massive planet and a small asteroid move round the Sun in the same plane, with virtually circular orbits and in equal periods; if they are 60 degrees apart, they will always remain 60 degrees apart. Therefore, the Trojans are in no danger of being swallowed up, even though they do oscillate to some extent round the actual Lagrangian points. By asteroidal standards they are large; 588 Achilles, the first-known member of the group, is 116 kilometres (72 miles) in diameter and 624 Hektor as much as 232 kilometres (145 miles), though it has been suggested that Hektor may be double. Because of their remoteness, the Trojans are very faint; many hundreds are now known. There are also three known Martian Trojans, of which the brightest is 5261 Eureka, and no doubt others exist.

Some small asteroids have very eccentric orbits. The first to be discovered was 944 Hidalgo, with a path which takes it between 300 million and 870 million kilometres (190 and 540 million miles) from the Sun. 5335 Damocles has an orbit crossing those of Mars, Jupiter, Saturn and Uranus; the



period is 40.9 years, and the high inclination (60.9 degrees) means that at the present epoch there is no fear of collision with a planet. It is no more than 15 kilometres (9 miles) across. A few other asteroids with similarly eccentric orbits are known, and are classed as Damocloids.

Many 'close-approach' asteroids have been found, and have been divided into three groups. Amor asteroids have orbits which cross that of Mars, but not that of the Earth; Apollo asteroids do cross the Earth's orbit and have mean distances from the Sun greater than one astronomical unit, while Aten asteroids have paths which lie mainly inside that of the Earth, so that their periods are less than one year.

One member of the Aten group, 2340 Hathor, is only 500 metres (1600 feet) across. At present the holder of the 'approach record' is 1994 XM_1 (yet to be named), which brushed past us on 9 December 1994 at a mere 112,000 kilometres (70,000 miles). Though it is no more than 7 to 12 metres (23 to 40 feet) across, it would have caused tremendous global devastation if it had collided with the Earth.

All the close-approach asteroids are midgets. One, 4179 Toutatis, was contacted by radar and found to be a contact binary, with components 4 kilometres (2.5 miles) and 2.5 kilometres (1.5 miles) across touching each other and moving round their common centre of gravity in 10.5 days.

New close-approach asteroids are being found regularly, and it seems that they are much commoner than used to be thought, so occasional impacts cannot be ruled out. There have been suggestions that we should keep a watch out for them, so that if we see one homing in on us we can try to divert it by sending up a nuclear missile. Indeed, in 2001 the Spaceguard organization in Britain set up an observatory specially to observe them and to act as an information centre.

Some asteroids, such as Icarus and Phaethon, have paths which take them inside the orbit of Mercury, so that at perihelion they must be red-hot. 3200 Phaethon moves in much the same orbit as the Geminid meteor stream, and it may well be an ex-comet which has lost all its volatiles.

It is also true that Asteroid 4015, discovered in 1979, has been identified with an object seen in 1949 and classed as a comet (Wilson–Harrington), while a tailed comet, Elst– Pizarro, moves wholly within the main asteroid belt, and has been given an asteroid number –7968 – a case of celestial 'dual nationality'! Evidently the distinction between comets and asteroids is not nearly so clear-cut as used to be thought. Small though they may be, the asteroids are fascinating bodies. We no longer regard them as the 'vermin of the skies'.

The first asteroid found to come well within the orbit of Mars was 433 Eros, discovered by Witt in 1898. It can approach Earth to 23 million kilometres (14 million miles). It is sausage-shaped, with a longest diameter of 23 kilometres (14 miles). It has been surveyed from the spacecraft NEAR (Near Earth Asteroid Rendezvous, later named after the American geologist Eugene Shoemaker). NEAR was launched in March 2000, and entered orbit around Eros; on 12 February 2001 it made a controlled landing there. Eros is an S-type asteroid, with an escape velocity of 10 metres per second; the rotation period is 5 hours, and the temperature is 100 degrees C on the day side and -150 degrees C on the dark side. NEAR approach pictures showed many craters up to 1000 metres (3300 feet) in diameter, but there were fewer small craters than expected, and a scarcity of large boulders. NEAR touched down just south of the saddle-shaped structure Himeros. Studies of the surface features indicate that most of the larger rocks were caused by a single meteoritic impact, perhaps 1000 million years ago.

The last signals from NEAR were received on 28 February 2001. The probe remains on the edge of Himeros, and there it will stay until some future astronaut collects it!

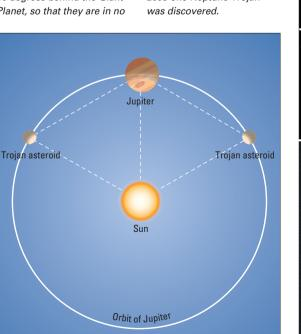
▲ Asteroid 4015. This was discovered by Eleanor Helin in 1979. It was subsequently found to be identical with Comet Wilson-Harrington, 1949. The picture at left shows it in 1949, with a cometary tail; at right it is seen in its 1979 guise, when in appearance it was purely asteroidal. This seems to support the suggestion that at least some closeapproach asteroids are extinct comets.


▼ The Trojan asteroids. The Trojans move in the same orbit as Jupiter, but keep prudently either 60 degrees ahead of or 60 degrees behind the Giant Planet, so that they are in no



danger of collision – though naturally they oscillate to some extent round their mean points. Several Mars Trojans are known, and in 2003 one Neptune Trojan was discovered.







◄ Eros, from orbit. Images were obtained on 12 February 2000 by the camera aboard the NEAR spacecraft. At left is a single image; at right is a composite of 20 images. Computer processing has been used to bring out details.

Asteroid 4179 Toutatis.

The four images at top were constructed using radar information from NASA's Goldstone and Arecibo radar telescopes. The asteroid appears to consist of two irregularly shaped, cratered objects, a few kilometres wide, which are probably in contact with each other. Below is a composite of five exposures, obtained with the 3.5-m ESO New Technology Telescope on 21 December 1992. At this time, Toutatis was about 13 million km (8 million miles) from Earth. The unusually rapid motion of Toutatis is well illustrated on the photo. The first exposure (at the arrow) was obtained at 8:05 UT; the next (moving towards the upper right) at 8:10; the next at 8:15, and the last two (near the right edge of the photo) at 8:59 and 9:01. During this one-hour interval, Toutatis moved a distance of more than 3 arc minutes in the sky.

Jupiter

Jupiter, first of the giant planets, lies well beyond the main asteroid zone. It is the senior member of the Sun's family; indeed, it has been said that the Solar System is made up of the Sun, Jupiter and various minor bodies. Though it has only 1/1047 of the mass of the Sun, it is more massive than all the other planets combined. Despite its distance, it shines more brightly than any other planet apart from Venus and, very occasionally, Mars.

A casual look at Jupiter through a telescope is enough to show that it is quite unlike the Earth or Mars. Its surface is made up of gas; it is yellow, and is crossed by dark streaks which are always called cloud belts. The disk is obviously flattened, because of the rapid rotation. Jupiter's 'year' is almost 12 times ours, but the 'day' amounts to less than ten hours, and this makes the equator bulge out; the polar diameter is over 10,000 kilometres (over 6200 miles) shorter than the diameter measured through the equator. With Earth, the difference is a mere 42 kilometres (26 miles). Jupiter is almost 'upright'; the axial tilt is only just over 3 degrees to the perpendicular.

Until less than a century ago it was believed that the giant planets were miniature suns, warming their satellite systems. In fact the outer clouds are very cold indeed. According to the latest theoretical models, Jupiter has a silicate central core about 15 times as massive as the Earth, and this is admittedly hot; the temperature is rather uncertain, but 30,000 degrees C may be reasonably near the truth. Around the core there is a thick shell of liquid hydrogen, so compressed that it takes on the characteristics of a metal. Further away from the centre there is a shell of liquid molecular hydrogen, and above this comes the gaseous atmosphere, which is of the order of 1000 kilometres (over 600 miles) deep, and is made up of well over 80 per cent hydrogen; most of the rest is helium, with traces of other elements. Spectroscopic

analysis shows evidence of uninviting hydrogen compounds such as ammonia and methane.

It is no surprise to find that Jupiter consists mainly of hydrogen, which is, after all, much the most abundant element in the universe. In its make-up Jupiter is not very unlike the Sun, but it would be misleading to describe it as a 'failed star'. For stellar nuclear reactions to be triggered, the temperature must reach 10 million degrees C.


It has been found that Jupiter sends out 1.7 times as much energy as it would do if it depended entirely upon what it receives from the Sun. This is probably because it has not had time to lose all the heat built up during its formation, between four and five thousand million years ago – though it has also been suggested that the excess may be gravitational energy, produced because Jupiter is slowly contracting at a rate of less than a millimetre per year.

The Jovian atmosphere is in constant turmoil. It seems that there are several cloud layers, of which one, at a considerable depth, may be made up of water droplets – with a giant planet it is not easy to define just where the 'atmosphere' ends and the real body of the planet begins! Higher up there are cloud layers of ice crystals, ammonia crystals and ammonium hydrosulphide crystals.

Jupiter is a powerful source of radio waves; this was discovered in 1955 by American researchers (it must be admitted that the discovery was accidental). The main emissions are concentrated in wavelengths of tens of metres (decametric) and tenths of metres (decimetric), and from their variations it seems that the rotation period of the Jovian core is 9 hours 55.5 minutes. It was also found, very unexpectedly, that the decametric radiation is affected by the position in orbit of Io, Jupiter's innermost large satellite – for reasons which did not become clear until the space missions of the 1970s showed that Io is a violently volcanic world.

Conjunction of Venus

and Jupiter, June 1991. The two planets are seen close together low in the sky; the bright red glow is an inconvenient light from a neighbouring house! The picture was taken from Selsey, in Sussex. Planetary conjunctions are not uncommon, but the actual occultation of one planet by another is a very rare event. ▼ Three views of Jupiter: photographs taken from the Cassini vehicle in October 2000. The effects of the planet's rotation are very evident. The Great Red Spot can be seen towards the east (right) in the first frame, but has moved out of view on to the night side by the next frame. Ammonia clouds are responsible for the white colour of the equatorial zone.



◄ Jupiter, as imaged from the Cassini vehicle on 7 December 2000. At this time the Great Red Spot was very much in evidence; to the left and below the Spot there is s series of white ovals. The black circle towards the left is the shadow cast by Europa on to the planet. This photograph was generated in a computer by combining four separate images.

▼ The south-east quadrant of Jupiter: 18 November 2001, seen from the Cassini vehicle. The Great Red Spot, to the right, is about to be carried out of view by virtue of Jupiter's rotation. Ganymede, the largest of Jupiter's moons, is visible at bottom right. The image is a colour composite, produced by combining images taken with different filters.

PLANETARY DATA - JUPITER


Sidereal period Rotation period (equatorial) 9h 55m 21s Mean orbital velocity **Orbital inclination Orbital eccentricity Apparent diameter** Reciprocal mass, Sun = 1 Density, water = 1 Mass, Earth = 1 Volume, Earth = 1 **Escape velocity** Surface gravity, Earth = 1 Mean surface temperature **Oblateness** Albedo Maximum magnitude Diameter (equatorial) Diameter (polar)

4332.59 days 13.06 km/s (81 miles/s) 1° 18' 15".8 0.048 max. 50".1, min. 30".4 1047.4 1.33 317.89 1318.7 60.22 km/s (37.42 miles/s) 2.64 -150°C 0.06 0.43 -2.6 143,884 km (89,424 miles) 133,700 km (83,100 miles)





The Changing Face of Jupiter



▲ North Polar Region

Lat. $+90^{\circ}$ to $+55^{\circ}$ approx. Usually dusky in appearance and variable in extent. The whole region is often featureless. The North Polar Current has a mean period of 9hrs 55mins 42secs. North North North Temperate Belt Mean Lat. +45° An ephemeral feature often indistinguishable from the NPR.

North North Temperate Zone Mean Lat. +41°

Often hard to distinguish from the overall polar duskiness.

North North Temperate Belt Mean Lat. +37° Occasionally prominent, sometimes fading altogether, as in 1924. North Temperate Zone Mean Lat. +33° Very variable, both in width and brightness. North Temperate Belt

Mean Lat. +31° to +24° Usually visible, with a maximum extent of about 8° latitude. Dark spots at southern edge of the North Temperate Belt are not uncommon

North Tropical Zone

Mean Lat. +24° to +20° At times very bright. The North Tropical Current, which overlaps the North Equatorial Belt, has a period of 9hrs 55mins 20secs. North Equatorial Belt Mean Lat. $+20^{\circ}$ to $+7^{\circ}$ The most prominent of all the Jovian belts. This region is extremely active and has a large amount of detail. Equatorial Zone Mean Lat. +7° to -7°

Covering about one-eighth of the entire surface of Jupiter, the EZ exhibits much visible detail. Equatorial Band

Mean Lat. -0.4° At times the EZ appears divided into two components by a narrow belt, the EB, at or near to the equator of Jupiter.

South Equatorial Belt

Mean Lat. - 7° to -21° The most variable belt. It is often broader than the NEB and is generally divided into two components by an intermediate zone. The southern component contains the Red Spot Hollow (RSH)

South Tropical Zone

Mean Lat. -21° to -26° Contains the famous Great Red Spot. The STrZ was the site of the long-lived South Tropical Disturbance. Great Red Spot Mean Lat. -22° Although there are other

spots visible on Jupiter's surface, both red and white, the Great Red Spot is much the most prominent. It rotates in an anticlockwise direction.

South Temperate Belt

Mean Lat. -26° to -34° Very variable in width and intensity; at times it appears double.

South Temperate Zones

Mean Lat. - 38° Often wide: may be extremely bright. Spots are common.

South South Temperate Belt

Mean Lat. -44° Variable, with occasional small white spots. South South South Temperate Belt Mean Lat. - 56° South Polar Region Lat. -58° to -90° approx. Like the NPR, very variable in extent

upiter is a favourite target for users of small or moderate telescopes. The main features are the belts and the bright zones; there are also spots, wisps and festoons, with the Great Red Spot often very much in evidence.

Jupiter's rapid spin means that the markings are carried from one side of the disk to the other in less than five hours, and the shifts are noticeable even after a few minutes' observation. Jupiter has differential rotation - that is to say, it does not spin in the way that a rigid body would do. There is a strong equatorial current between the two main belts, known as System I; the main rotation period is 9 hours 50 minutes 30 seconds, while over the rest of the planet (System II) it is 9 hours 55 minutes 41 seconds. However, various discrete features have rotation periods of their own, and drift around in longitude, though the latitudes do not change appreciably.

Generally there are two main belts, one to either side of the equator. The North Equatorial Belt (NEB) is almost always very prominent, and shows considerable detail, but the South Equatorial Belt (SEB) is much more variable, and has been known to become so obscure that it almost vanishes, as happened for a while in 1993. The other belts also show variations in breadth and intensity. Very obvious colours can often be seen on the disk, due to peculiarities of Jovian chemistry.

The most famous of all the features is the Great Red Spot, which has been seen, on and off (more on than off) ever since the first telescopic observations of Jupiter were made, during the 17th century. It is oval, and at its maximum extent it may be 40,000 kilometres (25,000 miles) long by 14,000 kilometres (8700 miles) wide, so that its surface area is then greater than that of the Earth. At times it may be almost brick-red, though at other times the colour fades and the Spot may even disappear completely for a few months or a few years. It forms a hollow in the southern edge of the South Equatorial Belt, and this hollow can sometimes be seen even when the Spot itself cannot. Though its latitude is to all intents and purposes constant at 22° south, the longitude drift over the past century has amounted to 1200 degrees. Between 1901 and 1940 there was also a feature known as the South Tropical Disturbance, which lay in the same latitude as the Spot and took the form of a shaded area between white patches. The rotation period of the South Tropical Disturbance was shorter than that of the Red Spot, so that periodically the Spot was caught up and passed, producing most interesting interactions.

The Disturbance has vanished, and there is no reason to suppose that it will return, but the Red Spot is still with us, though it may be rather smaller than it used to be, and it may not be permanent. For many years it was assumed to be a solid or semi-solid body floating in Jupiter's outer gas, but the space missions have shown that it is a whirling storm - a phenomenon of Jovian 'weather'. It rotates anticlockwise, with a period of 12 days at its edge and 9 days nearer its centre; the centre itself is 8 kilometres (5 miles) above the surrounding clouds, and it is here that material rises, spiralling outwards towards the edge. The cause of the colour is not definitely known, but it may be due to phosphorus, produced by the action of sunlight upon phosphine sent up from the planet's interior. At any rate, the Spot is decidedly colder than the adjacent regions.

Many other spots are seen, some of which are bright, white and well-defined, but generally these features do not last for long. The Great Red Spot itself may be so longlived simply because of its exceptional size.

Amateur observers have carried out important studies of Jupiter. In particular, they make estimates of the rotation periods of the various features. The procedure is to time the moment when the feature crosses the central meridian of the planet. The central meridian is easy to locate, because of the polar flattening of the globe, and the timings can be made with remarkable accuracy. The longitude of the feature can then be found by using tables given in yearly astronomical almanacs. When Jupiter is suitably placed in the sky, a whole rotation can be covered during a single night's observing.

Jupiter is certainly one of the Solar System's most intriguing worlds. There is always plenty to see, and noone knows just what will happen next! ▼ Cassini view of Jupiter taken on 31 December 2000. The smallest features visible are approximately 60 km (40 miles) across.



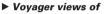
Missions to Jupiter

S everal spacecraft have now passed by Jupiter. First there were Pioneer 10 (December 1973) and Pioneer 11 (December 1974), which carried out preliminary surveys; Pioneer 11 was subsequently sent on to a brief encounter with Saturn. Next came the much more sophisticated Voyagers, No. 1 (March 1979) and No. 2 (July of the same year). Both these then went on to carry out detailed studies of Saturn and its satellite system; Voyager 2 went on to encounter Uranus and Neptune as well. All these four early probes are now on their way out of the Solar System permanently. In February 1992 the Ulysses solar polar probe passed close to Jupiter, mainly to use the strong gravitational pull of the giant planet to send Ulysses soaring far out of the plane of the ecliptic, but observations of Jupiter were also made - the opportunity was too good to be missed. The latest mission, Galileo, was dispatched in October 1990, though it followed a somewhat circuitous route and did not reach its target until 1996.


The most important results have come from the Voyagers. Particular attention was paid to the magnetosphere, which is very extensive. It is not spherical, but has a long 'magnetotail' stretching away from the direction of the Sun and extends out to well over 700 million kilometres (over 400 million miles), so that at times it may even engulf the planet Saturn. There are zones of radiation ten thousand times stronger than the Van Allen zones of the Earth, so that any astronaut foolish enough to venture into them would quickly die from radiation poisoning. Indeed, the unexpectedly high level of radiation almost crippled the equipment in Pioneer 10, the first probe to pass by the planet, and subsequent spacecraft were aimed so as to pass quickly over the equatorial region, where the danger is at its worst. The Voyagers were carefully constructed so as to tolerate twice the anticipated dose of radiation; only minor effects were noted when Voyager 1 approached Jupiter to within 350,000 kilometres (220,000 miles), but Voyager 2, passing at the greater distance of 650,000 kilometres (400,000 miles), found the level to be three times stronger. Evidently the zones are very variable. The magnetic field itself is extremely complicated, and is reversed relative to that of the Earth, so that a compass needle would point south; the magnetic axis is inclined to the rotational axis by 10 degrees.

An obscure ring was discovered, made up of three components which are now known as Halo, Main and Gossamer. The ring system reaches up to 50,000 kilometres (31,000 miles) above the cloud tops, and is so faint that it would have been well nigh impossible to detect from Earth. It is quite unlike the glorious icy ring-system of Saturn.

Superb pictures of the planet's surface were obtained, showing the turbulent, vividly coloured clouds and spots. Aurorae and lightning flashes were recorded on the night side, and observations of all kinds were made. It was seen that marked changes had occurred between the Pioneer and Voyager passes, and even in the interval between the Voyager 1 and 2 encounters, the shape of the Red Spot was different, for example. Jupiter is a turbulent place, and the ancients were indeed justified in naming it in honour of the King of the Gods.



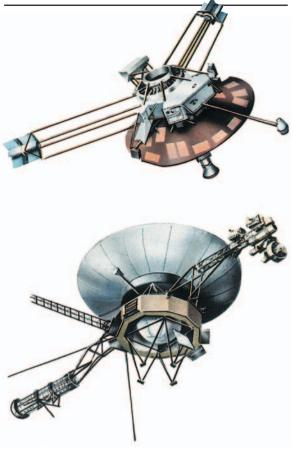
Jupiter. The photograph at top left shows the Great Red Spot from Voyager 1 on 1 March 1979. Long subject to observation, the Spot forms a hollow in the adjoining belt, and though it periodically disappears for a while, it always returns. Top right shows the North Equatorial Belt from Voyager 2, taken on 28 June 1979; the colours have been deliberately enhanced to bring out more detail. The wisp-like plumes of the equatorial zone can be seen across the middle of the image. Bottom left shows the region just east of the Great Red Spot in a view from Voyager 1. The colours have again been exaggerated to bring out subtle variations in shading. The view at bottom right was taken by Voyager 2 on 29 June 1979. It extends from latitude 40°S to 40°N, and shows an equatorial zone similar to that at top right. A region of turbulence is visible in the bottom righthand corner, just west of the Great Red Spot, where western and eastern winds combine.







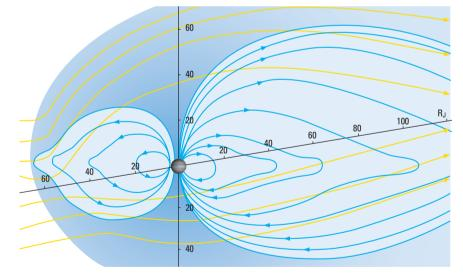




▲ Jupiter with satellites seen from Voyager. Europa is to the right, lo is in transit across Jupiter's disk, and Callisto is just visible at bottom left.

► The magnetosphere of

Jupiter. Solar wind particles approaching from the left collide with the structurally complex magnetosphere. Inside the bow shock lies the magnetopause. The whole magnetically active region is enveloped by the 'magnetosheath'.



▲ Spacecraft to Jupiter. Pioneer 10, top, launched 2 March 1972, passed Jupiter on 3 December 1973 at 132,000 km (82,500 miles). Voyager 2, above, launched 20 August 1977, made passes of Jupiter, Saturn, Uranus and Neptune.

▼ Jupiter's ring. This picture of the western portion of Jupiter's main ring was made by the Galileo spacecraft on 9 November 1996.



▼ Comet collision – a Hubble

Space Telescope image showing numerous Comet

sites on Jupiter shortly after the collision of the last

Shoemaker-Levy 9 impact

cometary fragment (north

is to the top). The impact

'smudges' lined up across

'holes' in the giant planet's atmosphere. In reality, they

'cooked' in the tremendous fireballs that exploded in

each fragment impacted the

sites appear as dark

the middle of Jupiter's southern hemisphere and

are easily mistaken for

are the chemical debris

Jupiter's atmosphere as

planet. This material was then ejected high above the

bright multicoloured cloud

tops where it was caught

in the winds of the upper

atmosphere and eventually

dispersed around the planet.

Impacts on Jupiter

There have been two recent impacts on Jupiter – one natural, one man-made. Each has provided us with a great deal of new information.

In March 1993 three American comet-hunters, Eugene and Carolyn Shoemaker and David Levy, discovered what they described as a 'squashed comet'; it was their ninth discovery, so the comet became known as Shoemaker– Levy 9 (SL9). It was unlike anything previously seen. It was orbiting Jupiter, and had been doing so for at least 20 years; calculation showed that on 7 July 1992 it had skimmed over the Jovian cloud tops at a mere 21,000 km (13,000 miles) and the nucleus had been torn apart, so that it had been transformed into a sort of string-of-pearls arrangement. Over 20 fragments were identified, and were conveniently lettered from A to W.


It was soon found that the comet was on a collision course, and that the fragments would hit Jupiter in July 1994. The first fragment, A, impacted on 16 July, just on the side of Jupiter turned away from Earth, but the planet's quick spin soon brought the impact site into view. The other fragments followed during the next several days, and produced dramatic effects; there were huge scars, visible with a very small telescope. The cometary fragments were only a few kilometres in diameter, but were travelling at tremendous speed. Spectacular pictures were obtained from ground observatories and from the Hubble Space Telescope; the effects of the impacts were detectable for months.

The Galileo probe to Jupiter was launched from the Shuttle in October 1989, and after a somewhat roundabout journey reached Jupiter in December 1994. It was made up of two parts: an entry vehicle, and an orbiter, which separated from each other well before arrival. The entry probe was scheduled to plunge into the Jovian clouds, and transmit data until it was destroyed; the orbiter would orbit Jupiter for several years, sending back images of the planet and its satellites.

The high-gain antenna, a particularly important part of the communications link, failed to unfurl; some data were lost, but much of the planned programme could be carried out. The entry probe plunged into the clouds on schedule, and continued to transmit data for 75 minutes, by which time it had penetrated to a depth of 160 kilometres (100 miles).

Some of the results were unexpected. For instance, it had been thought that the strong Jovian winds would be confined to the outer clouds, and would slacken with increasing depth, but this did not happen; by the time contact was lost, the winds were just as strong as they had been at the surface, indicating that the driving force was not the Sun, but heat radiating from the interior. There was much less lightning activity than had been expected, and, most surprising of all, the Jovian atmosphere was dry; the amount of water was very low, so that presumably the water shown after the Shoemaker–Levy impact came not from Jupiter, but from the dying comet.

Later analysis showed that the Galileo entry probe had plunged into the clouds in an unusually 'dry' area of the planet – an equivalent of a Jovian desert, so that the lack of water was not typical. One mystery at least was solved, but it cannot be claimed that we have as yet anything like a complete knowledge of the interior of Jupiter. We can hardly hope for another cometary impact, so that presumably we must wait for another deliberate entry into Jupiter's cloud layer.







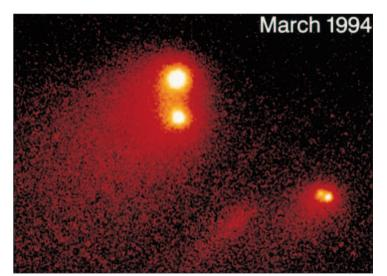
▲ Impact of the largest fragment of Comet Shoemaker-Levy 9, as viewed from the Hubble Space Telescope.

100

▼ Comet Shoemaker-Levy 9. This is a composite HST image taken in visible light showing the temporal evolution of the brightest region of the comet. In this false-colour representation, different shades of red are used to display different intensities of light: **1 July 1993** – data taken prior to the HST servicing mission. The separation of the two brightest fragments is only 0.3", so ground-based telescopes could not resolve this pair. The other two fragments just to the right of the closely spaced pair are only barely detectable due to HST's spherical aberration. **24 January 1994** – the first HST observation after the successful servicing mission. The two brightest fragments are now about 1" apart, and the two fainter fragments are much more clearly seen. The light near the faintest fragment is not as concentrated as the light from the others and is elongated in the direction of the comet's tail. **30 March 1994** – the latest HST observation shows that the faintest fragment has become a barely discernible 'puff'. Also, the second faintest fragment has clearly split into two distinct fragments by March.






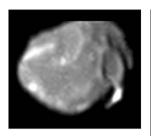


Model of the Galileo probe, at the Jet Propulsion Laboratory, California.

▼ The disruption of Comet Shoemaker-Levy 9. This HST image taken in May 1994 shows the comet broken into over 20 pieces.



Satellites of Jupiter



▲ Amalthea, Jupiter's fifth satellite, as seen in November 1999 from the Galileo spacecraft. The effective resolution is about 4 km (2.5 miles). The large impact crater towards the right is about 40 km (25 miles) in diameter. The linear bright streak towards the left has been named Ida. It is approximately 50 km (31 miles) long. Jupiter has an extensive satellite family. Four are large, and are bright enough to be seen with any small telescope; even powerful binoculars will show them under good conditions. They were observed in January 1610 by Galileo, using the first astronomical telescope, and are therefore known collectively as the Galileans, though they may have been seen slightly earlier by Simon Marius. It was Marius who gave them their names: Io, Europa, Ganymede and Callisto. Perhaps for this reason, the names were not widely used before the onset of the Space Age.

Ganymede and Callisto are much larger than our Moon, and Ganymede is actually larger than the planet Mercury, though less massive; it may have been recorded with the naked eye by the Chinese astronomer Gan De as long ago as 364 BC. Io is slightly larger than the Moon, and Europa only slightly smaller.

Callisto, outermost of the Galileans, is the faintest of the four. There is an icy, cratered crust which may go down to a depth of several hundred kilometres (two or three hundred miles), below which may come a mantle of water or soft ice surrounding a silicate core. There are no signs of past tectonic activity, and certainly Callisto seems totally inert. Ganymede is rather denser, and shows more traces of past activity than in the case of Callisto; in 1996 the Galileo probe detected a weak but appreciable magnetic field, indicating the presence of a metallic core. Europa too has an icy surface, but there are almost no

craters, and the main features are unlike anything found

elsewhere; Europa has been likened to a cracked eggshell, and is essentially smooth. According to one theory, the crust lies above an ocean of liquid water, though it is also possible that the mantle is composed of 'slushy' ice lying over the core.

Io is a remarkable world. Its surface is sulphur-coated, and during the Voyager 1 pass several active volcanoes were seen, one of which, Pele, sent a plume up to a height of 280 kilometres (175 miles). By the time of the Voyager 2 pass Pele had ceased to erupt, but several of the other volcanoes were more active than before, and there is of course no reason to suppose that Pele is extinct. The volcanoes can now be monitored by the Hubble Space Telescope, and it is clear that eruptions are going on all the time.

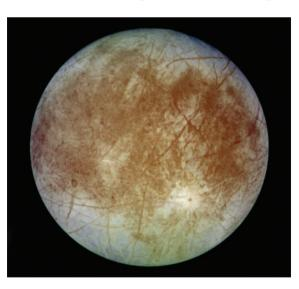
According to one theory, Io's crust may be a 'sea' of sulphur and sulphur dioxide about 4 kilometres (2.5 miles) deep, with only the uppermost kilometre solid. Heat escapes from the interior in the form of lava, erupting below the sulphur ocean, and the result is a violent outrush of a mixture of sulphur, sulphur dioxide gas, and sulphur dioxide 'snow'. Some of the volcanic vents may be as hot as 500 degrees C, though the general surface is at a temperature of below -150 degrees C.

Jupiter and its satellite Io are connected by a powerful electrical flux tube (which is why Io has a marked effect upon the radio emissions from Jupiter itself), and material from the Ionian volcanoes produces a torus round Jupiter





The four large Galilean satellites of Jupiter as photographed by the Galileo spacecraft. lo (top left) was photographed on 3 July 1999, Europa (top right) on 7 September 1996, Ganymede (bottom left) on 26 June 1996, and Callisto (bottom right) in May 2001. The two brightest satellites, lo and Europa, apparently have surfaces of verv different composition. Io is thought to be covered with sulphur and salts, and its surface shows evidence of ongoing volcanic activity. Europa's surface is mainly water ice with some rocky areas; long fractures can been seen in the crust. Ganymede has both ice and rock exposed on its surface, and the bright spots are relatively recent impact craters. Callisto's surface is primarily rock-covered ice, covered with craters. These surface properties contrast sharply with the interiors of the satellites: lo and Europa have rocky interiors, which contain large amounts of water or ice. All the images were obtained by the Solid State Imaging (SSI) system on NASA's Galileo orhiter





centred on Io's orbit. When the Ulysses space probe swung round Jupiter, on 9 February 1992, there was apprehension about what might happen during the transit of Io's torus, though in the event Ulysses emerged unscathed.


Why is Io so active? It seems that the interior is churned and heated by gravitational flexing by Jupiter and the other Galileans; the orbit of Io is somewhat eccentric, so that the tidal stresses vary. All the same, it is strange that Io should be so active while Europa, less than twice the distance of Io from Jupiter, is so inert. Incidentally, Io lies in the midst of Jupiter's radiation zones, so that it may qualify as the most lethal world in the Solar System.

The movements of the Galileans can be followed from night to night. They may pass into Jupiter's shadow, and be eclipsed; they may be occulted by the planet; they and their shadows may pass in transit across Jupiter's disk, so that they can be seen as they track slowly along – the shifts in position become evident after only a few minutes. During transits, Io and Europa are usually hard to find except when near the limb, but the less reflective Ganymede and Callisto show up as grey spots. The shadows are always jet-black.

The fifth satellite, Amalthea, was discovered by E. E. Barnard in 1892, with the aid of the great Lick refractor. Amalthea was imaged by Voyager 1, and found to be irregular in shape; the surface is reddish, so that it may have been coloured by contamination from Io. There are two bowl-shaped craters, two bright features which seem to be mountains, and a medley of ridges and troughs. No close-range images were obtained of the other small inner satellites, Metis, Adrastea and Thebe.

All the outer satellites are very small; only Himalia is as much as 100 kilometres (60 miles) in diameter. The members of the inner group, including Himalia, have direct motion, but those moving further out are retrograde, and presumably ex-asteroids.

Other small satellites were discovered between 2000 and 2003, and the total is now 53. Of these, 11 have been officially named: Themisto, Harpalke, Praxidike, Iocaste, Chaldene, Isonoe, Erinome, Taygete, Kalyke, Megaclite and Callirrhoe. All are below 10 kilometres (6 miles) in diameter. Themisto has direct motion, and has an orbit lying between those of Callisto and Leda; the others are retrograde, and move beyond the orbit of Elara. Their orbits are so strongly influenced by the Sun that they are not even approximately circular, and no two cycles are alike. No doubt many more small asteroidal satellites await discovery.

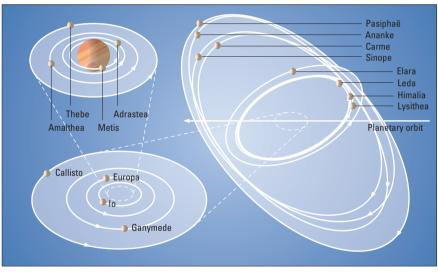


The volcanoes of lo

from Voyager. Activity, seen along the horizon, seems to be constant; the crust is certainly unstable, and material is sent up from the volcanoes to a height of hundreds of kilometres above the surface.

▼ Satellites of Jupiter.

The four large satellites, the Galileans, have almost circular orbits, and their inclinations to the Jovian equator are low. This also applies to the small inner satellites. The outer satellites fall into two groups; Leda, Himalia, Lysithea and Elara have prograde motion, while Ananke, Carme, Pasiphaë and Sinope have retrograde motion. The orbits of these outer satellites are so affected by solar gravitation that they are not even approximately circular.




SATELLITES OF JUPITER

Name	Distance from Jupiter, km	Orbital period, days	Orbital Incl.,	Orbital ecc.	Diameter, km	Density, water = 1	Escape vel., km/s	Mean opp., mag.
Metis	127,900	0.290	0	0	40	3?	0.02?	17.4
Adrastea	128,980	0.298	0	0	26 imes 20 imes 16	3?	0.01?	18.9
Amalthea	181,300	0.498	0.45	0.003	262 imes146 imes143	3?	0.16?	14.1
Thebe	221,900	0.675	0.9	0.013	110 imes 90	3?	0.8?	15.5
lo	421,600	1.769	0.04		3660 imes 3637 imes 3631	3.55	2.56	5.0
Europa	670,900	3.551	0.47	0.009	3130	3.04	2.10	5.3
Ganymede	1,070,00	7.155	0.21	0.002	5268	1.93	2.78	4.6
Callisto	1,880,000	16.689	0.51	0.007	4806	1.81	2.43	5.6
Leda	11,094,000	238.7	26.1	0.148	8	3?	0.1?	20.2
Himalia	11,480,000	250.6	27.6	0.158	186	3?	0.1?	14.8
Lysithea	11,720,000	259.2	29.0	0.107	36	3?	0.01?	18.4
Elara	11,737,000	259.7	24.8	0.207	76	3?	0.05?	16.7
Ananke	21,200,000	631*	147	0.17	30	3?	0.01?	18.9
Carme	22,600,000	692*	164	0.21	40	3?	0.02	18.0
Pasiphaë	23,500,000	735*	145	0.38	40	3?	0.02	17.7
Sinope	23,700,000	758*	153	0.28	35	3?	0.01?	18.3

The Galilean Satellites — from Galileo

Changes on lo (right and bottom right images): the right-hand picture was taken from Voyager 1 on 4 March 1979, from 862,000 km (500,000 miles). The bottom-right picture was taken from Galileo on 7 September 1996, from 487,000 km (302,000 miles); the image is centred on the face of lo which is always turned away from Jupiter. The active volcano Prometheus appears near the right centre of the disk. The black and bright red materials correspond to the most recent volcanic deposits, probably no more than a few years old.



▼ Three views of lo:

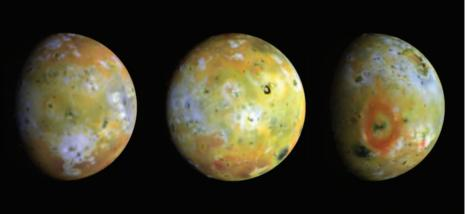
Galileo, June 1996. Some areas are truly red, while others are yellow or light greenish. The major red areas are associated with very recent pyroclastics erupted in the form of volcanic plumes. The most prominent red oval surrounds the volcano Pele (far right); an intense red spot lies near the active plume Marduk, east of Pele. Loki and Amirani are inactive, whereas Volund is active.

The orbiting section of the Galileo probe has sent back superb images of Jupiter's Galilean satellites. Ganymede and Callisto are icy and cratered; the discovery of a magnetic field on Ganymede was a great surprise. However, the most spectacular images are those of Io and Europa.

The Ionian scene has changed markedly since the Voyager passes, while the existence of an underground ocean inside Europa is a real possibility. Some surface details on the satellites can be seen with the Hubble Space Telescope, and the events on Io can be monitored, but of course the clarity of the Galileo pictures is unrivalled.

Io is the most volcanically active world in the Solar System, and eruptions are going on all the time. It is strange that there is so great a difference between Io and the inert, ice-coated Europa. Io is also the only satellite to show activity apart from Triton, in Neptune's system, with its ice geysers.





Changes on lo in

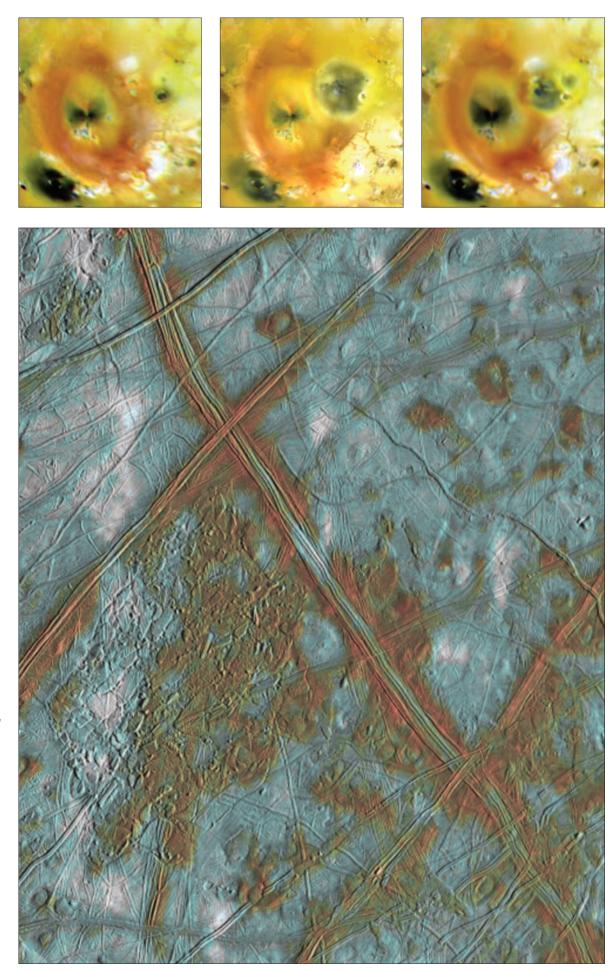
close-up: three views of the Pillan Patera region from Galileo, taken in April 1997 (left), September 1997 (middle) and July 1999 (right). Between April and September 1997 the volcano Pillan erupted, producing the dark deposit that can be sent above right centre. By 1999 the red material from Pele (at left centre) has started to cover the dark material from Pillan. It also appears that a further volcano, to the right of Pillan, has erupted since the 1997 images. The pictures cover an area approximately 1650 km wide and 1750 km high (1025 and 1090 miles).

Europa, from Galileo.

False colour has been used to enhance the visibility of certain features in this composite of three images of Europa's crust. It shows what appear to be blocks that have broken apart and settled into new positions. The icy plains, shown here in bluish hues, subdivide into units with different albedos at infra-red wavelengths, probably because of differences in the grain size of the ice. The brown and reddish hues represent regions where contaminants are present in the ice. The lines are fractures or ridges in the crust.

The composite was produced by Galileo imaging team scientists at the University of Arizona. The images were obtained during September 1996, December 1996 and February 1997 from a distance of 677,000 km (417,489 miles).

It has been suggested that beneath Europa's icy crust there may be an ocean of liquid water, perhaps even containing life. However, there is no proof that an ocean exists, and the discovery of life there would indeed be surprising.



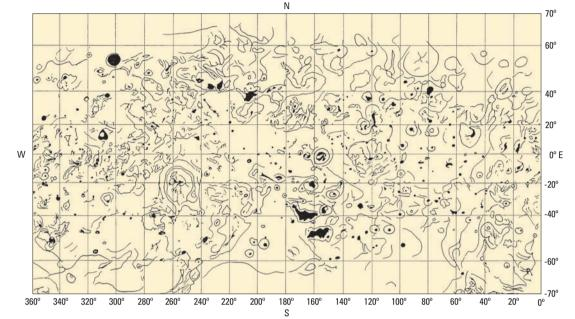
lo 🕨

Maps of Jupiter's Satellites

The four large satellites are all quite unlike each other. Each has its own special features, and it has been said there is no such thing as an uninteresting Galilean.

Io. The surface is dominated by volcanoes, notably the heartshaped Pele and the very active Loki and Prometheus. The constant activity means that the surface must be subject to marked changes even over short periods; these variations may be within the range of the Hubble Space Telescope, and useful infra-red observations can be carried out from the Earth's surface.

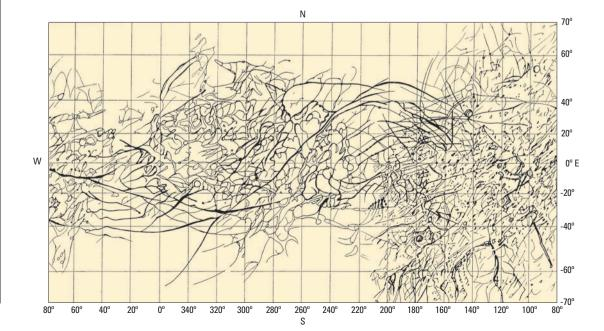
Europa. A map-maker's nightmare. The main features are the dark, often irregular patches known as maculae, and the complex linea, which are straight or curved, dark or bright elongated markings.



	10		
		Lat. °	Long. °W
VOLCANOES	Amirani	27 N	119
	Loki	19 N	30
	Marduk	28 S	210
	Masubi	45 S	053
	Maui	19 N	122
	Pele	19 S	257
	Promethens	03 S	153
	Surt	46 N	336
	Volund	22 N	177
REGIONES	Bactria	45 S	125
	Colchis	10 N	170
	Lerna	65 S	300
	Tarsus	30 S	055
PATERAE	Atar	30 N	279
	Daedalus	19 N	175
	Heno	57 S	312
	Ülgen	41 S	288
	-		

		Lat. °	Long. °V
MACULAE	Thera	45 S	178
	Thrace	44 S	169
	Tyre	34 N	144
LINEA	Adonis	38–60 S	112-122
	Belus	14–26 N	170-226
	Minos	45–31 N	199–150
CRATER	Cilix	01 N	182

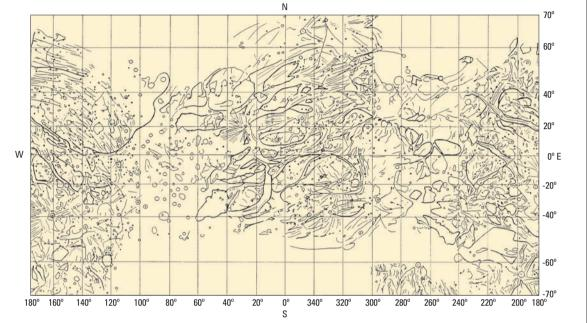
Europa 🕨



106

Ganymede. The most prominent surface features of this satellite are the dark areas, of which the largest, Galileo Regio, is 4000 kilometres (2500 miles) across, nearly equal to the continental United States. There are brighter, younger regions with 'sulci', i.e. grooves or furrows, with ridges rising to a kilometre or two (half a mile to a mile). There are many craters, some of which are ray-centres.

Callisto. The most prominent surface features on Callisto are the two huge ringed basins. The largest of these, Valhalla, is 600 kilometres (375 miles) across, and is surrounded by concentric rings, one of which has a diameter of more than 3000 kilometres (1900 miles). The other basin, Asgard, is very similar, though much smaller. The surface of Callisto is perhaps the most heavily cratered in the Solar System.

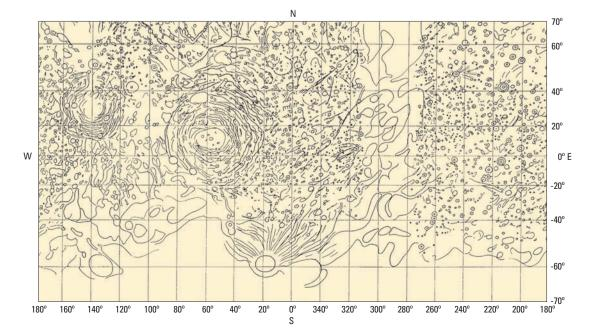


◀ Ganymede

GANYMEDE					
		Lat. °	Long. °W		
REGIONES	Bannard	22 N	010		
	Galileo	35 N	145		
	Marius	10 S	200		
	Nicholson	20 S	000		
	Perrine	40 N	030		
SULCI	Dardanus	20 S	013		
	Aquarius	50 N	010		
	Nun	50 N	320		
	Tiamat	03 S	210		
RATERS	Achelous	66 N	004		
	Eshmun	22 S	187		
	Gilgamesh	58 S	124		
	Isis	64 S	197		
	Nut	61 S	268		
	Osiris	39 S	161		
	Sebek	65 N	348		
	Tros	20 N	028		

	CALLI	CALLISTO			
	Lat. °	Long. °W			
RINGED BASINS	Asgard	30 N	140		
	Valhalla	10 N	055		
CRATERS	Adlinda	58 S	020		
	Alfr	09 S	222		
	Bran	25 S	207		
	Grimr	43 N	214		
	lgaluk	05 N	315		
	Lodurr	52 S	270		
	Rigr	69 N	240		
	Tyn	68 N	229		

Callisto





Saturn

North Polar Region

Lat. +90° to +55° approx. The northernmost part of the disk. Its colour is variable: sometimes bright, sometimes dusky. **North Temperate Zone** Lat. +70° to +40° approx. Generally fairly bright, but from Earth few details can be seen.

North Temperate Belt Lat. +40°

 Call
 +40

 One of the more active

 belts on the disk, and

 usually easy to see

 telescopically except when

 covered by the rings.

 North Tropical Zone

 Lat. +40° to +20°

A generally fairly bright zone between the two dark belts.

North Equatorial Belt Lat. +20°

A prominent belt, always easy to see and generally fairly dark. Activity within it can sometimes be observed from the Earth. Equatorial Zone

Lat. $+20^{\circ}$ to -20° The brightest part of the planet. Details can be observed in it, and there are occasional white spots. The most prominent example of a white spot in the 20th century was in 1933.

South Equatorial Belt Lat. –20°

A dark belt, usually about the same intensity as the corresponding belt in the northern hemisphere. **South Tropical Zone** Lat. –20° to –40° A generally bright zone. Little detail to be seen

telescopically. South Temperate Belt

Lat. –40°

Generally visible when not


covered by the rings. South Temperate Zone

Lat. -40° to -70°

A brightish zone, with little or no visible detail as seen from Earth.

South Polar Region

Lat. –70° to –90° approx. The southernmost part of the disk. Like the north polar region, somewhat variable in its depth of shading.



S aturn, second of the giant planets, is almost twice as remote as Jupiter, and has an orbital period of over 29 years, so that it is a slow mover across the sky – it was natural for the ancients to name it in honour of the God of Time. It can become brighter than any star apart from Sirius and Canopus, and in size and mass it is inferior only to Jupiter.

Telescopically, Saturn may lay claim to being the most beautiful object in the entire sky. It has a yellowish, obviously flattened disk crossed by belts which are much less obvious than those of Jupiter. Around the planet is the system of rings, which can be seen well with even a small telescope except when the system lies edgewise on to us (as in 1995). There are three main rings, two bright and one semi-transparent; others have been detected by the space probes which have flown past Saturn from Earth: Pioneer 11 in 1979, Voyager 1 in 1980 and Voyager 2 in 1981.

Much of our detailed information about Saturn has been drawn from these space missions, but it was already known that in make-up the globe is not unlike that of Jupiter, even though there are important differences in detail – partly because of Saturn's lower mass and smaller size, and partly because of its much greater distance from the Sun. The polar flattening is due to the rapid rotation. The period at the equator is 10 hours 14 minutes, but the polar rotation is considerably longer. Visually, the periods are much less easy to determine than with those of Jupiter because of the lack of well-defined surface markings.

The gaseous surface is made up chiefly of hydrogen, together with helium and smaller quantities of other gases. Below the clouds comes liquid hydrogen, at first molecular and then, below a depth of 30,000 kilometres (19,000 miles), metallic. The rocky core is not a great deal larger than the Earth, though it is much more massive; the central temperature has been given as 15,000 degrees C, though with considerable uncertainty.

One interesting point is that the overall density of the globe of Saturn is less than that of water – it has even been said that if the planet could be dropped into a vast ocean, it would float! Though the mass is 95 times that of the Earth, the surface gravity is only 1.16 times greater. All the same, Saturn has a very powerful gravitational pull, and has a strong perturbing effect upon wandering bodies such as comets.

Saturn, like Jupiter, sends out more energy than it would do if it relied entirely upon what it receives from the Sun, but the cause may be different. Saturn has had ample time to lose all the heat it must have acquired during its formation stage, and there are suggestions that the excess radiation may be gravitational, produced as droplets of helium sink gradually downwards through the lighter hydrogen. This would also explain why Saturn's uppermost clouds contain a lower percentage of helium than in the case of Jupiter.

Saturn emits a radio pulse with a period of 10 hours 39.4 minutes, which is presumably the rotation period of the inner core. The magnetosphere is somewhat variable in extent, but stretches out to approximately the distance of Titan, the largest of Saturn's satellites. Radiation zones exist, though they are much weaker than those of Jupiter.

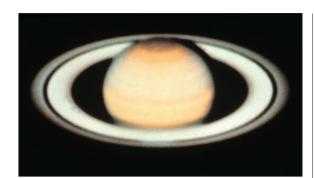
The magnetic field itself is 1000 times stronger than that of the Earth, and the magnetic axis is almost coincident with the axis of rotation, though the centre of the field is displaced northwards along the axis by about 2400 kilometres (1500 miles) and the field is stronger at the north pole than at the south.

PLANETARY DATA - SATURN

Sidereal period Rotation period (equatorial) Mean orbital velocity **Orbital inclination Orbital eccentricity** Apparent diameter Reciprocal mass, Sun = 1 Density, water = 1 Mass, Earth = 1 Volume, Earth = 1 Escape velocity Surface gravity, Earth = 1 Mean surface temperature Oblateness Albedo Maximum magnitude Diameter (equatorial) **Diameter** (polar)

10.759.20 days 10h 13m 59s 9.6 km/s (6.0 miles/s) 2° 29' 21".6 0.056 max. 20.9", min. 15.0" 3498.5 0.71 95 17 744 32.26 km/s (20.05 miles/s) 1.16 -180°C 0.1 0.61 -0.3120,536 km (74,914 miles) 108,728 km (67,575 miles)

Earth



Our view of Saturn today is very different from that of the astronomer R. A. Proctor in 1882, who wrote:

'Over a region hundreds of thousands of square miles in extent, the flowing surface of the planet must be torn by sub-planetary forces. Vast masses of intensely hot vapour must be poured forth from beneath, and rising to enormous heights, must either sweep away the enwrapping mantle of cloud which had concealed the disturbed surface, or must itself form into a mass of cloud, recognizable because of its enormous extent [Yet] If over a thousand different regions, each as large as Yorkshire, the whole surface were to change from a condition of rest to such activity as corresponds with the tormented surface of seething metal, and vast clouds formed over all such regions so as to hide the actual glow of the surface, our most powerful telescopes would fail to show the slightest trace of change.'

◄ Saturn, photographed by Charles Capen with the 24-inch (61-cm) Lowell refractor. The ring system was then wide open. The Cassini Division in the ring system is well shown; there is not a great amount of detail on the disk – Saturn's surface is much less active than that of Jupiter.

October 1999, imaged by the Wide Field and Planetary Camera 2 from the Hubble Space Telescope.

▼ Saturn from space:

The divisions in the ring are clear – including the Encke Division near the outer edge of Ring A.




Rings of Saturn















▲ Aspects of the rings as seen from the Hubble Space Telescope annually from 1994 to the year 2000.

The ring system of Saturn is unique, and quite unlike the dark, obscure rings of Jupiter, Uranus and Neptune. Saturn's rings were first seen in the 17th century, and Christiaan Huygens, in 1656, explained them; previously Saturn had even been regarded as a triple planet.

There are two bright rings (A and B) and a fainter inner ring (C) which was discovered in 1850, and is usually known as the Crêpe or Dusky Ring because it is semitransparent. The bright rings are separated by a gap known as Cassini's Division in honour of G. D. Cassini, who discovered it in 1675. Various fainter rings, both inside and outside the main system, had been reported before the Space Age, but there had been no definite confirmation. The main system is relatively close to the planet, and lies well within the Roche limit - that is to say, the minimum distance at which a fragile body can survive without being gravitationally disrupted; the outer edge of Ring A lies at 135,200 kilometres (84,000 miles) from Saturn's centre, while Mimas, the innermost of the satellites known before the space missions, is much further out at 185,600 kilometres (116,000 miles).

The full diameter of the ring system is about 270,000 kilometres (169,000 miles), but the thickness is no more than a few tens of metres (60 to 100 feet). Represent the full spread of the rings by the diameter of a cricket or baseball field, and the thickness will be no more than

that of a piece of cigarette paper. This means that when the rings are edgewise-on to us they almost disappear. Edgewise presentations occur at intervals of 13 years 9 months and 15 years 9 months alternately, as in 1966, 1980 and 1995. This inequality is due to Saturn's orbital eccentricity.

During the shorter interval, the south pole is tilted sunwards – in other words, it is summer in the southern hemisphere – and part of the northern hemisphere is covered up by the rings; during this time Saturn passes through perihelion, and is moving at its fastest. During the longer interval the north pole is turned sunwards, so that parts of the southern hemisphere are covered up; Saturn passes through aphelion, and is moving at its slowest.

The rings are at their most obscure when the Earth is passing through the main plane or when the Sun is doing so. It is wrong to claim that they vanish completely; they can be followed at all times with powerful telescopes, but they cannot be seen with smaller instruments, and at best they look like very thin, faint lines of light.

No solid or liquid ring could exist so close to Saturn (if, indeed, such a ring could ever be formed in the first place). It has long been known that the rings are made up of small particles, all moving round the planet in the manner of tiny moons. There is no mystery about their composition; they are made up of ordinary water ice.



Of the two main rings, B is the brighter. The Cassini Division is very conspicuous when the system is favourably tilted to the Earth, and before the Pioneer and Voyager missions several minor divisions had been reported, though only one (Encke's Division, in Ring A) had been confirmed, and it was believed that the other divisions were mere 'ripples' in an otherwise fairly regular and homogeneous flat ring.

In 1907 the French observer G. Fournier announced the discovery of a dim ring outside the main system; though at that time confirmation was lacking, and it became known as Ring F. There were also reports of a faint ring between the Crêpe Ring and the cloud-tops, and this was usually referred to as Ring D, though again positive confirmation was lacking.

The Cassini Division was thought to be due mainly to the gravitational pull of the 400-kilometre (250-mile) satellite Mimas, which had been discovered by William Herschel as long ago as 1789. A particle moving in the Division would have an orbital period exactly half that of Mimas, and cumulative perturbations would drive it away from the 'forbidden zone'. No doubt there is some substance in this, though the Voyager revelations showed that there must be other effects involved as well. The rings turned out to be completely different from anything which had been expected.

DISTANCES AND PERIODS OF RINGS AND INNER SATELLITES

	Distance from centre of Saturn, km	Period, h
Cloud-tops	60,330	10.66
Inner edge of 'Ring' D	67,000	4.91
Inner edge of Ring C	73,200	5.61
Inner edge of Ring B	92,200	7.93
Outer edge of Ring B	117,500	11.41
Middle of Cassini Division	119,000	11.75
Inner edge of Ring A	121,000	11.92
Encke Division	133,500	13.82
Pan	133,600	14
Outer edge of Ring A	135,200	14.14
Atlas	137,670	14.61
Prometheus	139,350	14.71
Ring F	140,600	14.94
Pandora	141,700	15.07
Epimetheus	151,420	16.65
Janus	151,420	16.68
Inner edge of Ring G	165,800	18
Outer edge of Ring G	173,800	21
Inner edge of Ring E	180,000	22
Mimas	185,540	22.60
Enceladus	238,040	32.88
Tethys	294,760	1.88 d
Dione	377,420	2.74
Outer edge of Ring E	480,000	4
Rhea	527,040	4.52

▲ Saturn from Voyager 1. This mosaic of images was taken on 30 October 1980 at a range of 18 million km (11 million miles). Saturn's satellites Tethys and Enceladus can be seen at top right. At bottom left is Mimas. ▲ Saturn, imaged by Damian Peach on 13 January 2005, with a 9¹/₄-inch reflecting telescope. The minor divisions in the rings are clearly shown. Note also the belts on the disk, and the disk's polar 'hood'.

Details of Saturn's Rings


When the first missions to Saturn were planned, it was quite naturally thought that stray ring particles might present a serious hazard. The initial foray was made by Pioneer 11, which passed within 21,000 kilometres (13,000 miles) of the cloud-tops. Estimates of its survival ranged from 99 per cent down to only 1 per cent, and it was a relief when the probe emerged unscathed. The Voyagers did not approach so closely to Saturn, 124,200 kilometres (77,000 miles) and 101,300 kilometres (63,000 miles) respectively, and they also were undamaged. The scan platform of Voyager 2 jammed during the outward journey from Saturn, and for a while it was thought that a collision with a ring particle might have been responsible, but the problem turned out to be one of insufficient lubrication. During the Uranus and Neptune encounters the scan platforms worked perfectly.

The main surprise was that the rings proved to be made up of thousands of ringlets and narrow divisions; there are even rings inside the Cassini and Encke gaps. Some sort of wave effect may be involved, though it is fair to say that even now we do not fully understand the dynamics of the system.

The innermost or D region of the system is not a true ring, as there is no sharp inner edge, and the particles may spread down almost to the cloud-tops. The C or Crêpe Ring particles seem on average to be about 2 metres (7 feet) in diameter; in the B Ring the particle sizes range from 10 centimetres to about a metre (4 to 40 inches), with temperatures of -180° C in sunlight down to -200° C in shadow. Here we find strange, darkish radial 'spokes'; they had been glimpsed earlier by Earth-based observers such as Antoniadi, but the Voyagers gave the first clear views of them. Logically they ought not to exist, because, following Kepler's Laws, the orbital speeds of the particles decrease with increasing distance from the planet, and the difference in period between the inner and outer edges of Ring B is over three hours - yet the spokes persisted for hours after emerging from the shadow of the globe, and when they broke up they were replaced by new ones coming from out of the shadow. Presumably they are due to particles elevated away from the ring-plane by magnetic or electrostatic forces. The spokes are confined entirely to Ring B.

Ring A is made up of particles ranging from fine 'dust' to larger blocks up to about 10 metres (over 30 feet) across. The main division in it, Encke's Division, was found to contain some discontinuous, irregular ringlets along with a tiny satellite, now named Pan. Another satellite, Atlas, moves close to the outer edge of Ring A, and is responsible for its sharp border.


▼ Saturn's rings. This image was obtained from Voyager 2, from a range of 4 million km (2.5 million miles). 'Spokes' can be seen in the B ring. They are known to move due to the rotation of the ring system.





The 'Braided' F Ring as imaged from Voyager 1 from a range of 750,000 km (470,000 miles). The complex structure of the ring was unexpected, and seems to be due to the gravitational effects of the small satellites Prometheus and Pandora.

► False colour Saturn's rings, from Voyager 2 on 20 August 1981. Sunlight is seen coming through the Cassini Division. The resolution is down to 56 m (180 feet).



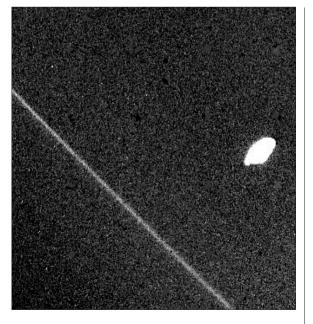
Outside the main system comes Ring F, which is faint and complex. It is stabilized by two more small satellites, Prometheus and Pandora, which act as 'shepherds' and keep the ring particles in place. Prometheus, slightly closer to Saturn than the ring, moves faster than the ring particles, and will speed up a particle if it moves inwards, so returning it to the main ring zone; Pandora, on the far side, will be moving more slowly, and will drag any errant particle back.

The outer rings (G and E) are very tenuous indeed. The brightest part of Ring E is just inside the orbit of the icy satellite Enceladus, and it has even been suggested that material ejected from Enceladus may have been concerned in the formation of the ring. It is difficult to say where Ring E ends; traces of it may extend out to as far as the orbit of the larger satellite Rhea, more than 500,000 kilometres (312,000 miles) from Saturn.

There has been considerable discussion about the origin of the rings. According to one theory, they represent the debris of an icy satellite which wandered too close to Saturn and paid the supreme penalty, though on the whole it seems more likely that the rings are formed from material which never condensed into a larger body. At any rate, they are there for our inspection, and for sheer beauty Saturn is unrivalled in the Solar System.








▲ Voyager 2's image of Saturn's F-ring and its small inner shepherding satellite Prometheus from a range of 365,000 km (227,000 miles) taken on 25 August 1981. Prometheus is more reflective than Saturn's clouds, suggesting that it is an icy, bright-surfaced object like the larger satellites and the ring particles themselves. ▲ Rings of Saturn, as seen from the Cassini spacecraft on 21 June 2004, nine days before it entered orbit about the planet. This naturalcolour image was obtained from a distance of 6.4 million kilometres (4 million miles). The B ring is the bright, sandy coloured area stretching from lower left to upper right.

Missions to Saturn

Saturn from Cassini.

This detailed mosaic of 126 images was obtained over two hours on 6 October 2004. The spacecraft was about 6.3 million kilometres (3.9 million miles) from the planet, and the smallest features visible are 38 kilometres (24 miles) across.



▼ Computer-generated

image of Saturn's rings, from data obtained by the first Saturn probe. Pioneer 11, which bypassed the planet at 21,400 km (13,300 miles) on 1 September 1979. This is not a photograph, but shows ring data taken at 6° above the plane of the rings as though it were seen from 90° above the rings (or directly over Saturn's north pole). The graphic shows the rings as though the observer were 1 million km (620,000 miles) above the north pole. The resolution of the ring bands is 500 km (300 miles); the area occupied by the planet has been filled by a selected portion of a cloud-top picture.

Four spacecraft have passed by Saturn. The first encounter, by Pioneer 11 in September 1979, was in the nature of a brief preliminary reconnaissance; Pioneer had not originally been planned to go on to Saturn after its rendezvous with Jupiter, but when it became clear that this was a possibility full advantage was taken of it. Pioneer did indeed send back useful information, but the main results have come from the Voyagers (1980 and 1981) and Cassini-Huygens (2005).

Voyager 1 was scheduled to survey not only Saturn itself, but also Titan, the largest of the satellites, which was known to have an atmosphere and to be a world of exceptional interest. Had Voyager 1 failed, then Voyager 2 would have had to study Titan – and this would have meant that it would have been unable to continue on to Uranus and Neptune. Therefore, there was great relief when Voyager 1 proved to be a success.

Saturn is a much blander world than Jupiter. The cloud structure is of the same type, but the lower temperature means that ammonia crystals form at higher levels, producing the generally hazy appearance. There are none of the vivid colours so striking on Jupiter.

The main belts are usually obvious enough, though there are long periods when a large part of one or the other




hemisphere is hidden by the rings. Spots are usually inconspicuous, but there are major outbreaks now and then. Bright white spots were seen in 1876, 1903, 1933 (discovered by W. T. Hay - perhaps better remembered by most people as Will Hay, the actor), 1960 and 1990. The most prominent of these have been the spots of 1933, which persisted for some weeks, and of 1990, which were well imaged by the Hubble Space Telescope and were clearly due to an uprush of material from below. The time intervals between these white spots have been 27, 30, 27 and 30 years respectively. This is close to Saturn's orbital period of 29¹/₂ years, which may or may not be significant; at any rate, observers will be watching out for a new white spot around the year 2020. The spots are important because they tell us a good deal about conditions below the visible surface, and also help in measuring rotation periods.

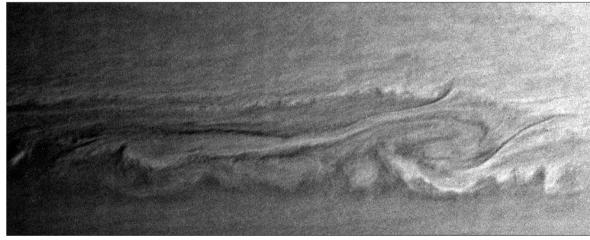
The Voyager missions confirmed that Saturn, again like Jupiter, has a surface which is in constant turmoil (even if not in the way that Proctor had supposed in 1882) and that windspeeds are very high. There is a wide equatorial jet-stream, 80,000 kilometres (50,000 miles) broad and stretching from about latitude 35°N to 35°S, where the winds reach 1800 kilometres per hour (1120 miles per hour), much faster than any on Jupiter. A major surprise was that the wind zones do not follow the light and dark bands, but instead are symmetrical with the equator. One prominent 'ribbon' at latitude 47°N was taken to be a wave pattern in a particularly unstable jet-stream.


A careful search was made for spots. There is nothing remotely comparable with the Great Red Spot on Jupiter, but one relatively large oval feature in the southern hemisphere did appear to be somewhat coloured (it was first noted by Anne Bunker, and became known as Anne's Spot), and there were other, smaller markings of the same kind, some of which were noted by Voyager 1 and were still present when Voyager 2 made its fly-by – though it is not likely that any of them are really long-lived.


Saturn's seasons are very long, and this means that there are measurable temperature differences between the two hemispheres. The Sun crossed into the northern hemisphere of the planet in 1980, but there is a definite 'lag' effect, and during the Voyager encounters the northern hemisphere was still the colder of the two; the difference between the two poles amounted to 10 degrees C.



▲ The southern hemisphere from Cassini, 14 December 2004. Note the wave-like patterns in the cloud bands.

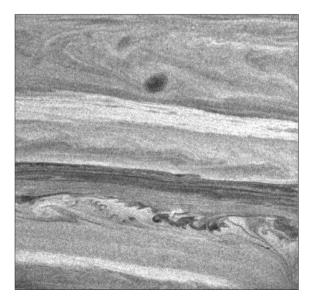






▲ A storm on Saturn, from Cassini, 6 February 2005. The atmosphere is in constant turmoil, with turbulence occurring where two air masses moving at different speeds border one another.

► The southern hemisphere from Cassini, 6 December 2004. The dark spot towards the top of the image is a storm. The dark band below is a region of apparent stability, contrasting with the turbulence seen towards the bottom of the image.



Satellites of Saturn

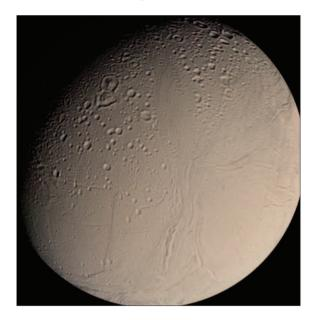
S aturn's satellite family is quite different from that of Jupiter. Jupiter has four large attendants and a dozen small ones; Saturn has one really large satellite (Titan) and seven which are medium-sized, together with the remote Phoebe, which has retrograde motion and is almost certainly a captured asteroid. Eight new satellites, all very small, were found on the Voyager images.

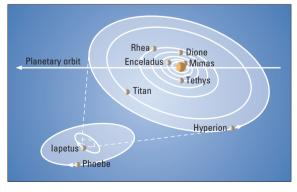
Titan, with a diameter of over 5000 kilometres (3200 miles), is the largest satellite in the Solar System apart from Ganymede, and is actually larger than the planet Mercury, though less massive. It is also unique among satellites in having a dense atmosphere; all that Voyager was able to see was the top part of a layer of orange 'smog'. The atmosphere was found to be made up chiefly of nitrogen, with a good deal of methane.

Of the icy satellites, Rhea and Iapetus are around 1500 kilometres (940 miles) in diameter, Dione and Tethys around 1110 kilometres (690 miles), and Enceladus, Hyperion and Mimas between 220 kilometres and 320 kilometres (between 140 and 320 miles), though Hyperion is decidedly irregular in shape (it has been likened, rather unromantically, to a cosmic hamburger). The globes appear to be made up of a mixture of rock and ice, though Tethys in particular has a mean density only just greater than that of water, so that rock may be a very minor constituent. Dione is much denser and more massive, with craters and bright ice cliffs; it has been tectonically much more active than Tethys.

All the icy satellites have their own special points of interest. They are not alike; for example Rhea and Mimas are very heavily cratered, while Enceladus has a surface which looks much younger, and Tethys shows a tremendous trench which reaches three-quarters of the way round the globe. Iapetus has one hemisphere which is bright and one which is dark; evidently dark material has welled up from below and covered the icy surface. This had been suspected long before the Voyager missions, because Iapetus is so variable in brightness. When west of the planet, with its reflective area turned towards us, it is easy to see with a small telescope; when east of Saturn, with its blacker side displayed, owners of small telescopes will find it very elusive.

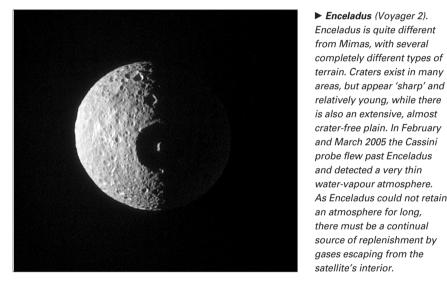
The 'new' satellites found on the Voyager images are also, presumably, icy and cratered. Pan actually moves inside the Encke Division in Ring A, while Prometheus and Pandora act as 'shepherds' to the F Ring. Epimetheus and Janus seem to take part in what may be called a game of musical chairs; their paths are almost the same, and





▲ Satellite orbits of Saturn's nine larger satellites. In addition there are at least eight smaller moons, some in very unusual orbits. For instance, two tiny satellites, Telesto and Calypso, move at the same distance as Tethys, one about 60° ahead of, and the other 60° behind Tethys in its orbit, in the same way that the Trojan asteroids travel in Jupiter's orbit.

▼ Mimas (Cassini). The surface is dominated by one very large crater, now named Herschel, which has a diameter of 130 km (80 miles) – one-third that of Mimas itself – with walls which rise to 5 km (3 miles) above the floor, the lowest part of which is 10 km (6 miles) deep and includes a massive central mountain.



SATELLITES OF SATURN

Name	Distance from Saturn, km	Orbital period, days	Orbital incl.,°	Orbital ecc.	Diameter, km	Mean
	Saturn, Kin	periou, days	mer.,	ecc.	КШ	opp. mag.
Pan	133,600	0.57	0.0	0.0	19	19
Atlas	137,670	0.602	0.3	0.002	37 imes 34 imes 27	18.1
Prometheus	s 139,350	0.613	0.8	0.004	48 imes100 imes68	16.5
Pandora	141,700	0.629	0.1	0.004	$110\times88\times62$	16.3
Epimetheus	5 151,420	0.694	0.3	0.009	194 imes190 imes154	14.5
Janus	151,470	0.695	0.1	0.007	138 imes 110 imes 110	15.5
Mimas	185,540	0.942	1.52	0.020	194 imes190 imes154	12.9
Enceladus	238,040	1.370	0.07	0.004	$\textbf{421} \times \textbf{395} \times \textbf{395}$	11.8
Tethys	294,670	1.888	1.86	0.000	1046	10.3
Telesto	294,670	1.888	2	0	30 imes 25 imes 15	19.0
Calypso	294,670	1.888	2	0	30 imes 16 $ imes$ 16	18.5
Dione	377,420	2.737	0.02	0.002	1120	10.4
Helene	377,420	2.737	0.2	0.005	35	18.5
Rhea	527,040	4.518	0.35	0.001	1528	9.7
Titan	1,221,860	15.495	0.33	0.029	5150	8.4
Hyperion	1,481,100	21.277	0.43	0.104	$360\times280\times225$	14.2
lapetus	3,561,300	79.331	7.52	0.028	1436	10 (var.)
Phoebe	12,954,000	550.4	175	0.163	30 imes 220 imes 210	16.5

Twelve new small satellites were discovered in 2000 by B.J. Gladman and his team. Of these, two move between the orbits of lapetus and Phoebe, and the rest beyond Phoebe. All are below 50 km in diameter, and five have retrograde motion, so that they are presumably asteroidal.

Tethys (Voyager 2).

Tethys seems to be made up

of almost pure ice. There is

one huge crater, Odysseus,

with a diameter of 400 km

the whole of Mimas! There

tremendous trench 2000 km

across the equator and along

(1250 miles) long, running

from near the north pole

to the south pole.

(250 miles) – larger than


is also Ithaca Chasma, a

periodically they actually exchange orbits. They do not collide – otherwise they could not continue to exist as separate bodies – but they may come within a few kilometres (a mile or two) of each other. Both are very irregular, and are unquestionably the fragments of a larger object which met with disaster in the remote past.

Telesto and Calypso move in the same orbit as Tethys, just as the Trojan asteroids do with respect to Jupiter; they oscillate around the Lagrangian points 60 degrees ahead and 60 degrees behind. Dione has two Trojan satellites, Helene and Polydeuces.

Titan is visible in almost any telescope, and very keensighted people can glimpse it with good binoculars. A 7.5-centimetre (3-inch) refracting telescope will show Iapetus (when west of Saturn) and Rhea easily, and Tethys and Dione with more difficulty. The other pre-Voyager satellites require larger apertures, though all except Phoebe are within the range of a 30-centimetre (12-inch) reflector.

In 1904 W. H. Pickering, discoverer of Phoebe, reported another satellite, moving between the orbits of Titan and Hyperion. The satellite was even given a name – Themis – but has never been confirmed, and probably does not exist.



▼ Hyperion (Voyager 2). It has been said that Hyperion is shaped like a hamburger! Its rotation is 'chaotic' rather than synchronous, and the longer axis does not point towards Saturn, as it might have been expected to do if its rotation was more settled. There are many craters, and one long scarp (Bons-Lassell) running for 300 km (190 miles). The surface is in general less reflective than those of the other icy satellites.





Iapetus (Cassini). There are dark areas, high peaks and a curious equatorial ridge.



◄ Dione (Cassini). It is icy and cratered; the wispy terrain is made up by bright ice cliffs created by tectonic fractures. The trailing hemisphere is darker than the leading side. The largest crater, Aeneas, is about 231 kilometres (144 miles) in diameter.

▶ Rhea (Cassini). Rhea is heavily cratered, but with few really large formations. As with Dione, the trailing hemisphere is darkish, with wispy features which are not unlike those in Dione, though less prominent. Rhea seems to be made up of a mixture of rock and ice in almost equal amounts.







▲ Phoebe (Cassini). This image was obtained on 11 June 2004 by the Cassini spacecraft as it entered the Saturnian system. Phoebe is cratered and was probably formed in the outer part of the Solar System.

Maps of Saturn's Icy Satellites

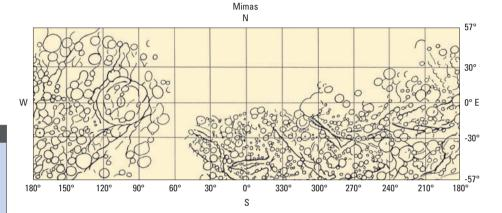
A part from planet-sized Titan, Saturn's satellites are small and icy, but they each have their unique characteristics. The eight known before the Voyager missions are mapped here with data from those missions. The Voyagers also found eight more satellites, even smaller ones.

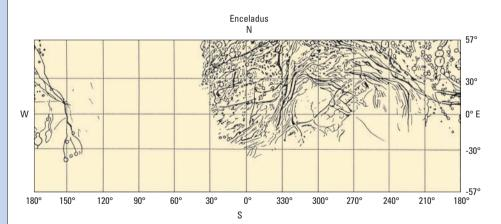
Mimas The globe seems to be composed mainly of ice, though there must be some rock as well. The surface is dominated by the huge crater now named Herschel, which is 130 kilometres (80 miles) in diameter – one third the diameter of Mimas itself – and has a massive central mountain rising to 6 kilometres (nearly 4 miles) above the floor. There are many other craters of lesser size, together with grooves (chasma) such as Oeta and Ossa.

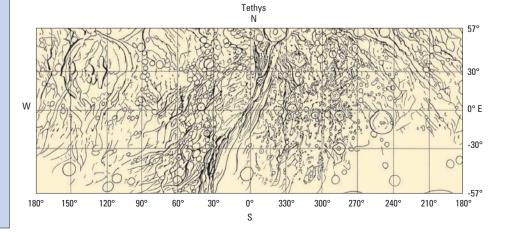
Enceladus Enceladus is quite different from Mimas. Craters exist in many areas, but look 'young', and it may be that the interior is flexed by the pull of the more massive Dione, so that at times soft ice wells out from below and covers older formations. There are also ditches (fossae) and planitia (plains) such as Diyar and Sarandib.

Tethys There is one huge crater, Odysseus, which is 400 kilometres (250 miles) across (larger than Mimas) but not very deep. The main feature is Ithaca Chasma, a tremendous trench running from the north pole across the equator to the region of the south pole. Its average width is 100 kilometres (over 60 miles), and is 4 to 5 kilometres (about 3 miles) deep, with a rim which rises to half a kilometre (1600 feet) above the outer surface. Other craters include Penelope, Anticleia and Eumaeus.

Dione Dione is much denser and more massive than Tethys, so that its globe presumably contains less ice and more rock. The trailing hemisphere is darkish; the leading hemisphere is bright. The most prominent feature is Amata, 240 kilometres (150 miles) in diameter, which may be either a crater or a basin, and is associated with bright wispy







SELECTED FEATURES

	Lat. °	Long. °
MIMAS		
Craters		
Bedivere	10 N	145
Bors	45 N	165
Gwynevere	12 S	312
Launcelot	10 S	317
Morgan	25 N	240
Chasmata		
Avalon	20–57 N	160–120
Oeta	10–35 N	130–105
Ossa	10–30 S	305–280
E N C E L A D U S		
Craters		
Dalilah	53 N	244
Dunyazad	34 N	200
Salib	06 S	000
Sindbad	66 N	210
Fossae		
Bassprah	40–50 N	023–345
Daryabar	05–10 N	020–335
Isbanir	10 S–20 N	000–350
Planitia		
Diyar	00	250
Sarandib	05 N	300
TETHYS		
Craters		
Anticleia	30 S	285
Eumaeus	27 N	047
Mentor	03 N	039
Odysseus	30 N	130
Penelope	10 S	252
Chasma		
lthaca	60 S–35 N	030-340

features which extend over the trailing hemisphere. Other major craters are Aeneas and Dido. There are also chasma (Larissa, Tibur) and linea (Carthage, Palatine).

Rhea A very ancient, cratered surface. The most prominent crater is Izanagi, but there are few others of great size, and they tend to be irregular in shape. As with Dione, the trailing hemisphere is darkish, with wispy features which are not unlike those on Dione but are less prominent.

Hyperion This is one of the few medium-sized satellites which does not have synchronous rotation, and the rotation period is indeed 'chaotic' and variable. Hyperion is less reflective than the other icy satellites, so there may be a 'dirty' layer covering wide areas. There are several craters, such as Helios, Bahloo and Jarilo, as well as a long ridge or scarp, Bond-Lassell.

lapetus Here the leading hemisphere is as black as a blackboard, with an albedo of no more than 0.05, while

150°

180°

120°

909

60°

30°

330

0° S 300°

270°

240°

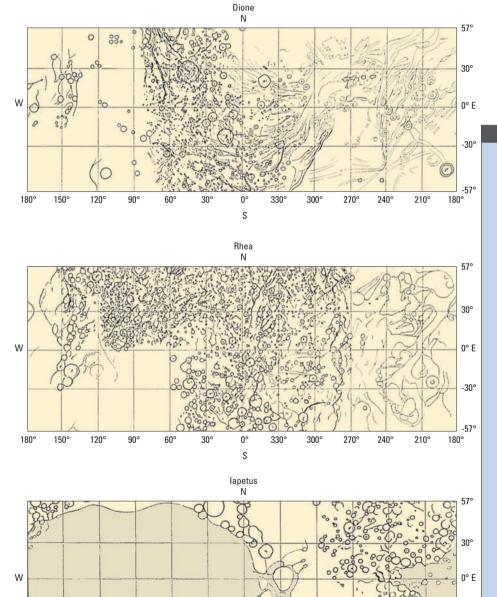
210

the trailing hemisphere is bright: albedo 0.5. The line of demarcation is not abrupt, and there is a transition zone 200 to 300 kilometres (125 to 190 miles) wide. Some craters in the bright region (Roncevaux Terra) have dark floors, but we do not know whether the dark floor material is the same as the dark area (Cassini Regio). Craters include Otho and Charlemagne.

Phoebe Whether this should be classed as an icy satellite is not clear; apparently it has a darkish surface. Unfortunately it was not closely surveyed by either Voyager. It may be very similar to the strange asteroid Chiron, and it is worth noting that in 1664 BC Chiron approached Saturn to within a distance of 16 million kilometres (10 million miles) which is not much greater than the distance between Saturn and Phoebe. Like Hyperion, the rotation period is not synchronous, and amounts to only 9.4 hours.

-30°

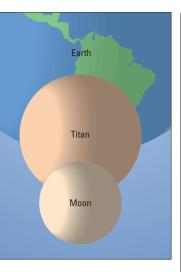
-57° 180°



SELECTED FEATURES

	Lat. °	Long.
IONE		
Craters		
Aeneas	26 N	047
Amata	07 N	287
Adrastus	64 S	040
Dido	22 S	015
Italus	20 S	076
Lausus	38 N	023
Chasmata		
Larissa	20–48 N	015–065
Latium	03–45 N	064–075
Palatine	55–73 S	075–230
Tibur	48–80 N	060–080
Linea		
Carthage	20–40 N	337–310
Padua	05 N–40 S	245
Palatine	10–55 S	285–320
HEA		
Craters		
Izanagi	49 S	298
Izanami	46 S	310
Leza	19 S	304
Melo	51 S	006
Chasmata		
Kun Lun	37–50 N	275–300
Pu Chou	10–35 N	085–115
Tapetus		
APETUS		
Craters		
Charlemagne	54 N	266
Hamon	10 N	271
Othon	24 N	344
Regio		
Cassini	48 S–55 N	210–340
Terra		
Roncevaux	30 S–90 N	300–130

Titan



▲ Comparative size of Titan as against that of the Earth and the Moon. Unlike our Moon, Titan has an atmosphere.



▲ The surface of Titan as recorded by Huygens after its descent through the moon's dense atmosphere. The rocks in the foreground are only about 15 cm (6 inches) across.

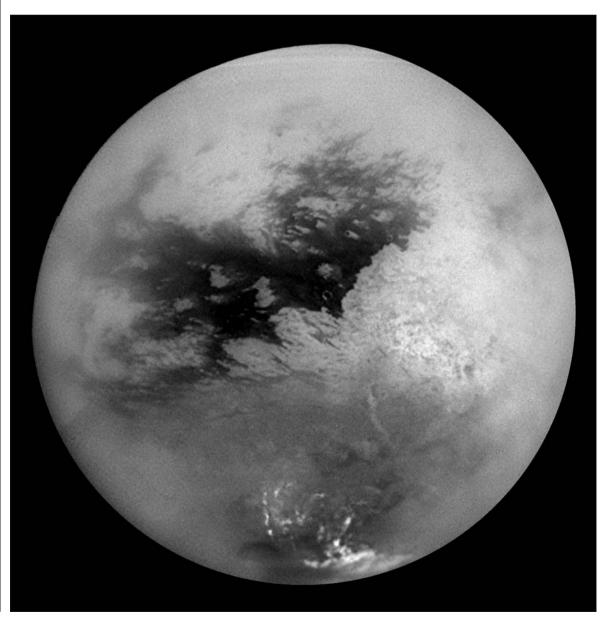
► Titan from Cassini, in a mosaic of nine images acquired on 26 October 2004, during the spacecraft's first close fly-by. Bright clouds can be seen, as well as some surface features. A part from the Galileans, Titan was the first planetary satellite to be discovered – by Christiaan Huygens, in 1656. It is actually larger than the planet Mercury, though not so massive. In 1944 G.P. Kuiper showed spectroscopically that it has a dense atmosphere, which proved to consist mainly of nitrogen, with a good deal of methane. The Voyagers could do no more than image the upper clouds, and so Titan was a prime target for the Cassini-Huygens mission. After a 7-year journey Cassini, carrying Huygens, reached Saturn in late 2004.


On 14 January 2005 the Huygens spacecraft made a controlled landing on Titan; it had been released from the Cassini probe on 25 December 2004, and made an automatic landing, involving parachutes. The descent took $2\frac{1}{2}$ hours through Titan's dense atmosphere, during which measurements were made; the touchdown speed was less than 20 km/h (13 mph). After arrival, Huygens sent back data for 72 minutes – far longer than had been expected.

Huygens came down on a thin crust, and settled down some centimetres below on spongy, hydrocarbon material with about the consistency of wet sand. The heat of Huygens' batteries caused some of the frozen surface to 'boil', causing puffs of methane. Titan is unique. There are icy pebble-sized objects near the landing site; the site was dry when Huygens arrived, but had been wet very recently. Methane rain lands on the icy uplands and washes the dark organic material off the hills; this is transported down to the plains in drainage channels, and eventually disappears. The hills themselves are of 'dirty water ice'. Huygens imaged snaking, branching river tracks; there are water-ice volcanoes, and liquid certainly flowed soon before the probe landed. There must be liquid a few centimetres below the surface.

The 'mud', as it was described, seems to be a mixture of sand, methane and complex organic molecules that form in the upper atmosphere. According to Martin Tomasko (University of Arizona): 'This smog falls out of the atmosphere and settles on everything. Then methane rain comes, washes it off the ice ridges and into rivers, then out into the broad plain where the rain settles into the ground and dries up. We are seeing evidence of Earth-like processes, but with very exotic materials.' Methane is constantly being destroyed and turned into complex chemical smog, so there must be some source inside Titan to replenish the atmosphere. Some gases, such as argon, are absent.

All the ingredients for life exist on Titan, but it seems virtually certain that the very low temperature has prevented life from appearing there. There have been suggestions that in the far future, when the Sun swells out and

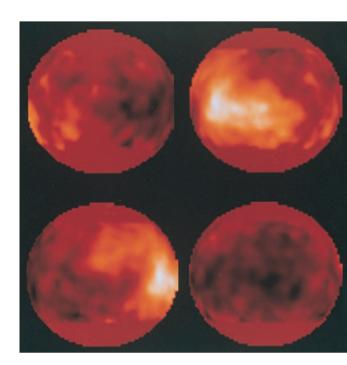




becomes much more luminous than it is now, Titan could become habitable. Unfortunately, there is a fatal objection to this idea. Titan has a low escape velocity – only 2.4 kilometres (1.5 miles) per second, almost exactly the same as that of the Moon – and it can hold on to its dense

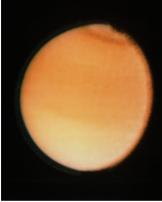
◄ Titan's surface from Huygens. Drainage channels visible near the top of this image mosaic appear to lead downhill into a dark lake bed. Although the surface was thought to be dry when the image was taken, scientists believe that liquid methane flowed in the recent past.

► Surface details on Titan, shown in infra-red from the Hubble Space Telescope. The bright area is about the size of Australia; its nature is uncertain.



atmosphere only because it is so cold; low temperatures slow down the movements of atoms and molecules. Raise the temperature, and Titan's atmosphere will promptly escape. In its way, Titan is as fascinating and puzzling a place as any world in the Sun's family.






▲ Titan from Voyager 2, 23 August 1981, from 2.3 million km (1.4 million miles). The southern hemisphere is lighter than the northern; the difference between the two is quite possibly seasonal.

◄ Titan's atmosphere from Cassini, 31 March 2005, range 9,500 km (5,900 miles). Methane molecules are broken down in the upper atmosphere by solar ultraviolet light. Lower down is a smog of complex organic molecules through which only about 10 per cent of the incoming sunlight manages to penetrate.

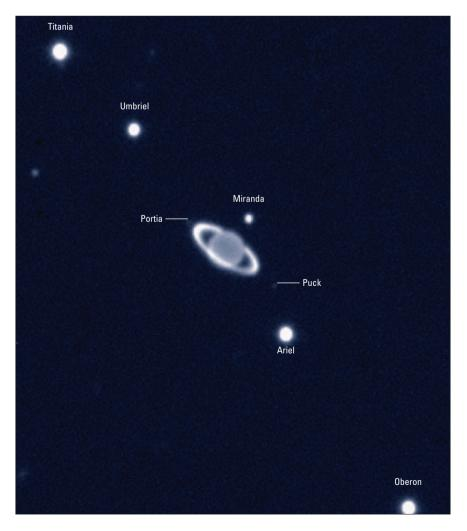
Uranus



▲ Axial inclination of Uranus. The planets' inclinations have a wide range; 2° (Mercury), 178° (Venus), 24° (Mars), 3° (Jupiter), 26.5° (Saturn), 98° (Uranus), 29° (Neptune) and 122° (Pluto). Uranus thus differs from all the other planets – discounting Pluto. U ranus, third of the giant planets, was discovered by William Herschel in 1781. Herschel was not looking for a planet; he was engaged in a systematic 'review of the heavens' with a home-made reflecting telescope when he came across an object which was certainly not a star. It showed a small disk, and it moved slowly from night to night. Herschel believed it to be a comet, but calculations soon showed it to be a planet, moving far beyond the orbit of Saturn. After some discussion it was named Uranus, after the mythological father of Saturn.

Uranus is just visible with the naked eye, and it had been seen on several occasions before Herschel's discovery. John Flamsteed, England's first Astronomer Royal, even included it in his star catalogue, and gave it a number: 34 Tauri. However, a small telescope will show its tiny, greenish disk. The equatorial diameter is 51,118 kilometres (31,770 miles), rather less than half that of Saturn; the mass is over 14 times that of the Earth, and the visible surface is made up of gas, mainly hydrogen together with a considerable amount of helium.

Irregularities in the movements of Uranus led to the tracking down of the outermost giant, Neptune, in 1846. In size and mass the two are near-twins, so that in some ways they may be considered together even though there are marked differences between them. As a pair, moreover, Uranus and Neptune are very different from Jupiter and Saturn, quite apart from being much smaller and less massive; it has been suggested that they are intermediate in type between the hydrogen- and helium-rich Jupiter and Saturn on the one hand, and the oxygen-rich metallic planets on the other. According to the so-called three-



layer model of Uranus, there is a silicate core surrounded by an ocean of liquid water which is in turn overlaid by the atmosphere; on the more convincing two-layer model there is a core surrounded by a deep layer in which gases are mixed with 'ices', mainly water, ammonia and methane. Above this comes the predominantly hydrogen atmosphere, together with around 15 per cent of helium and smaller quantities of other gases. It is not easy to decide just where the 'atmosphere' ends and the real body of the planet begins; neither is it certain whether there is a sharp boundary to the core.

What is certain is that Uranus, unlike Jupiter, Saturn and Neptune, has no appreciable source of internal heat. This means that the temperature at the cloud-tops is much the same as that of Neptune, even though Neptune is so much further from the Sun.

Uranus is a slow mover; it takes 84 years to orbit the Sun. The rotation period is 17 hours 14 minutes, though, as with the other giants, the planet does not spin in the way that a rigid body would do. The most extraordinary feature is the tilt of the axis, which amounts to 98 degrees; this is more than a right angle, so that the rotation is technically retrograde. The Uranian calendar is very curious. Sometimes one of the poles is turned towards the Sun, and has a 'day' lasting for 21 Earth years, with a corresponding period of darkness at the opposite pole; sometimes the equator is presented. In total, the poles receive more heat from the Sun than does the equator. The reason for this exceptional tilt is not known. It is often thought that at an early stage in its evolution Uranus was hit by a massive body, and literally knocked sideways. This does not sound very likely, but it is hard to think of anything better. Significantly, the satellites and the ring system lie virtually in the plane of Uranus' equator.

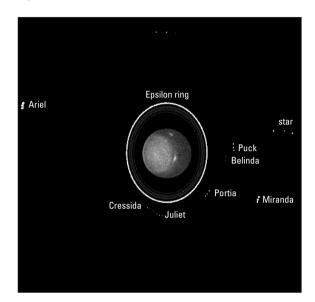
(*En passant*, which is the 'north' pole and which is the 'south'? The International Astronomical Union has decreed that all poles above the ecliptic, i.e. the plane of the Earth's orbit, are north poles, while all poles below the ecliptic are south poles. In this case it was the south pole which was in sunlight during the Voyager 2 pass of 1986. However, the Voyager team reversed this, and referred to the sunlit pole as the north pole. Take your pick!)

No Earth-based telescope will show definite markings on the disk of Uranus. Before the Voyager mission, five satellites were known – Miranda, Ariel, Umbriel, Titania and Oberon; Voyager added ten more, all close to the planet.

On 10 March 1977, Uranus passed in front of a star, and hid or occulted it. This gave astronomers an excellent chance of measuring Uranus' apparent diameter – which is not easy by sheer visual observation, because the edge of the disk is not sharp, and the slightest error in measurement will make a tremendous difference to the final value. Therefore the phenomenon was carefully observed, with surprising results. Both before and after the actual occultation the star 'winked' several times, and this could be due only to a system of rings surrounding the planet. Subsequently D. A. Allen, at Siding Spring in Australia, managed to photograph the rings in infra-red light. However, our knowledge of Uranus and its system remained decidedly meagre, and a detailed survey had to await the fly-by of Voyager 2 in January 1986.

◄ The best Earth-based views have been obtained with the Hubble Space Telescope and the Very Large Telescope in Chile. This photograph of Uranus and some of its satellites was taken in near-infra-red light by the Antu Telescope, one unit of the VLT.

◄ Uranus, 24 August 1991 – a drawing I made with a magnification of 1000 on the Palomar 60-inch (152-cm) reflector. Even with this giant telescope, no surface details could be made out; all that could be seen was a greenish disk.



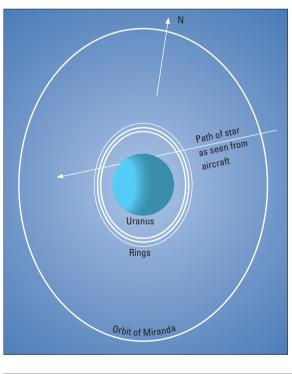
Discovery of the rings of Uranus. On 10 March 1977 Uranus occulted the star SAO 158687, magnitude 8.9, and observations from South Africa and from the Kuiper Airborne Observatory, flying over the Indian Ocean, established the existence of a ring system – confirmed by subsequent observations.

PLANETARY DATA - URANUS

Sidereal period **Rotation period** Mean orbital velocity **Orbital inclination Orbital eccentricity** Apparent diameter Reciprocal mass, Sun = 1 Density, water = 1 Mass, Earth = 1 Volume, Earth = 1 Escape velocity Surface gravity, Earth = 1 Mean surface temperature Oblateness Albedo Maximum magnitude Diameter (equatorial)

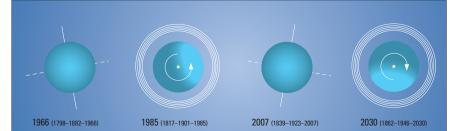
30,684.9 days 17.2 hours 6.80 km/s (4.22 miles/s) 0.773° 0.047 max. 3.7", min. 3.1" 22,800 1.27 14.6 67 22.5 km/s (14.0 miles/s) 1.17 -214°C 0.24 0.35 +5.651,118 km (31,770 miles)

Farth



▲ Uranus from Hubble in a view obtained in 1994. The picture is a composite of three images taken six minutes apart. Because the moons move fairly rapidly, their positions change noticeably over a few minutes, so each appears in the image as three dots.

▼ The changing presentation of Uranus. Sometimes a pole appears in the middle of the disk as seen from Earth; sometimes the equator is presented. Adopting the International Astronomical Union definition, it was the south pole which was in sunlight during the Voyager 2 pass in 1986.



Missions to Uranus



▲ Complete ring system of Uranus (Voyager 2). In addition to the ten rings, there is a broad sheet of material closer-in than Ring 6, extending from 39,500 to 23,000 km from Uranus. ▼ Uranus on 25 January 1986. As Voyager 2 left and set forth on its cruise to Neptune, the spacecraft used its wide-angle camera to photograph this crescent view of Uranus. Voyager 2 was then 1 million km (about 600,000 miles) beyond Uranus. The picture, a composite of images taken in blue, green and orange, resolves features 140 km (90 miles) across.



0 nly one spacecraft has so far encountered Uranus. On 24 January 1986, Voyager 2 flew past the planet at a distance of 80,000 kilometres (50,000 miles), and told us more in a few hours than we had been able to find out all through the whole of scientific history.


Several new inner satellites were discovered during Voyager's approach, but little could be seen on the disk itself; of course the planet was being seen pole-on, so that the equator lay round the rim of the disk (it was rather like aiming at the bull's eye of a dart board). Ten new satellites were discovered in all, all within the orbit of Miranda. Finally some cloud formations were made out, mainly in the range of latitudes from 20 to 45 degrees where sunlight can penetrate to slightly warmer levels, but all the clouds are very obscure, and in general Uranus appears almost featureless even from close range. Windspeeds could be measured, and, to general surprise, seem to be strongest at high levels in the atmosphere; there is a westwards air current at low latitudes, and a meandering eastwards jetstream further from the equator.

Uranus has a decidedly bluish-green hue. This is because of the abundance of methane in the upper clouds; methane absorbs red light and allows the shorter wavelengths to be reflected. In the Uranian atmosphere it seems that water, ammonia and methane condense in that order to form thick, icy cloud-layers. Methane freezes at the lowest temperature, and so forms the top layer, above which comes the hydrogen-rich atmosphere. Aurorae were seen on the planet's night side, and on the day side ultraviolet observations showed strong emissions, producing what is termed the electroglow – the origin of which is still unclear.

As expected, Uranus is a source of radio waves, and there is a fairly strong magnetic field. The surprising fact about this is that the magnetic axis is displaced by 58.6 degrees from the axis of rotation. Moreover, the magnetic axis does not even pass through the centre of the globe; it is displaced by more than 7,500 kilometres (4,700 miles), and the polarity is opposite to that of the Earth. The reason for the tilt of the magnetic axis is not known. Initially it was believed to be connected in some way with the 98-degree tilt of the axis of rotation, but since Neptune has since been found to share the same peculiarity we must think again. The windsock-shaped magnetosphere is so extensive that all the members of the satellite family are engulfed by it.

Voyager was able to make a detailed survey of the ring-system. Ten individual rings have been identified, plus a broad sheet of material closer-in than the main system; the nomenclature is frankly chaotic, and one can only hope that in the future it will be revised. All the rings are very thin, with remarkably sharp borders; their thickness cannot be more than a few tens of metres (40 to 100 feet), and they are probably made up of boulders a metre or two (3 to 7 feet) in diameter. There are not many smaller centimetre-sized objects.


All the rings of Uranus are not alike. The outer or Epsilon ring is not symmetrical. It is variable in width. The part of it closest to Uranus is around 20 kilometres (12.5 miles) wide, while the part furthest from the planet has a maximum width of around 100 kilometres (about 60 miles). All the other rings are much narrower, and some of them show definite structure. The satellites Cordelia and Ophelia act as 'shepherds' to the Epsilon ring; a close search was made for shepherd satellites of the other rings, but without success. The rings of Uranus are as black as coal-dust, and are totally unlike the magnificently colourful icy rings that surround Saturn.



▲ A true-colour photograph on 17 January 1986 by the narrow-angle camera of Voyager 2, 9.1 million km (5.7 million miles) from the planet, seven days before closest approach. The blue-green colour is due to absorption of red light by methane gas in Uranus' deep, cold and remarkably clear atmosphere.

THE	RINGS OF U	RANUS
Ring	Distance from Uranus, km	Width, km
6 5 4 (Alpha) (Beta) (Eta) (Gamma) (Delta) (Lambda)	41,800 42,200 42,600 44,700 45,700 47,200 47,600 48,300 50,000	1-3 2-3 2 4-11 7-11 2 1-4 3-9 1-2
(Epsilon)	51,150	20–96

The broad sheet of material closer-in than Ring 6, extending from 39,500 km to 23,000 km from Uranus, is sometimes regarded as a ring.



◄ Bright clouds on Uranus. This false-colour image was generated by Erich Karkoschka using data taken on 8 August 1998 with Hubble's Near Infrared Camera and Multi-Object Spectrometer. The orange clouds near the prominent bright band move at over 500 km/h (300 mph). Colours indicate altitude; green and blue show that the atmosphere is clear, so that sunlight can penetrate the atmosphere deeply. In yellow and grey regions the sunlight reflects from a higher haze or cloud layer. Orange and red colours indicate high clouds.

Satellites of Uranus

▶ Umbriel. The surface of Umbriel is much darker and more subdued than that of Ariel. The largest crater, Skynd, is 110 km (68 miles) in diameter, with a bright central peak. Wunda, diameter 140 km (87 miles), lies near Umbriel's equator; its nature is uncertain, but it is the most reflective feature on the satellite. (Remember that owing to the pole-on view, the equator lies round the limb in this picture.)



Uranus, like all the giant planets, has an extensive satellite family. The two outer members, Titania and Oberon, were discovered by William Herschel in 1787. Herschel also announced the discovery of four more satellites, but three of these are non-existent and must have been faint stars; the fourth may have been Umbriel, but there is considerable doubt. Umbriel and Ariel were found in 1851 by the English amateur William Lassell. All the four first-discovered satellites are between 1100 and 1600 kilometres (700 to 1000 miles) in diameter, so that they are comparable with the medium-sized icy satellites in Saturn's system, but their greater distance makes them rather elusive telescopic objects.

During the 1890s W. H. Pickering (discoverer of Phoebe, the outermost satellite of Saturn) searched for further members of the system, but without success. The fifth moon, Miranda, was discovered by G. P. Kuiper in 1948; it is much fainter and closer-in than the original four. Voyager 2 found another ten satellites, all moving inside





◄ Miranda. The innermost of Uranus' large satellites is seen at close range in this image from Voyager 2, taken from a distance of 35,000 km (22,000 miles). Scarps, ice-cliffs and craters are visible. ▲ Oberon. Voyager 2 took this picture from around 660,000 km (413,000 miles), with a resolution of 11 km (7 miles). Note the high peak, which is about 6 km high (3.8 miles), projecting from the lower left limb.

SATELLITES OF URANUS								
Name	Distance from Uranus, km	Orbital period, days	Orbital inclination, °	Orbital eccentricity	Diameter, km	Density, water = 1	Escape velocity, km/s	Magnitude
Cordelia	49,471	0.330	0.14	0.0005	26	?	very low	24.2
Ophelia	53,796	0.372	0.09	0.0101	32	?	very low	23.9
Bianca	59,173	0.433	0.16	0.0009	42	?	very low	23.1
Cressida	51,777	0.463	0.04	0.0001	62	?	very low	22.3
Desdemona	62,676	0.475	0.16	0.0002	54	?	very low	22.5
Juliet	64,352	0.493	0.04	0.0002	84	?	very low	21.7
Portia	66,085	0.513	0.09	0.0002	106	?	very low	21.1
Rosalind	69,941	0.558	0.08	0.0006	54	?	very low	22.5
Belinda	75.258	0.622	0.03	0.0001	66	?	very low	22.1
1986 U10	75.258	0.62	low	low	40	?	very low	23
Puck	86,000	0.762	0.31	0.0001	154	?	very low	20.4
Miranda	129,400	1.414	4.22	0.0027	481 imes 466 imes 466	1.3	0.5	16.3
Ariel	191,000	2.520	0.31	0.0034	1158	1.6	1.2	14.2
Umbriel	256,300	4.144	0.36	0.0050	1169	1.4	1.2	14.8
Titania	435,000	8.706	0.014	0.0022	1578	1.6	1.6	13.7
Oberon	583,500	13.463	0.10	0.0008	1523	1.5	1.5	13.9
Caliban	7,170,000	579	140	0.082	60	?	very low	22.3
Stephano	7,940,000	676	141.5	0.146	30	?	very low	24
Sycorax	12,214,000	1203	153	0.51	120	?	very low	20.7
Prospero	16,110,000	1993	146.3	0.327	40	?	very low	23
Setebos	18,200,000	2202	148.8	0.494	40	?	very low	23

Miranda's orbit. The only newcomer to exceed 100 kilometres (60 miles) in diameter is Puck, which was imaged from a range of 500,000 kilometres (312,000 miles) and found to be dark and roughly spherical; three craters were seen, and given the rather bizarre names of Bogle, Lob and Butz.

Incidentally, it may be asked why the names of the Uranian moons come from literature, not mythology. The names Titania and Oberon were suggested by Sir John Herschel, and the later satellites were also given names coming either from Shakespeare or from Pope's poem *The Rape of the Lock*. This is certainly a departure from the norm, and arguably an undesirable one, but the names are now well established, and all have been ratified by the International Astronomical Union.

The nine innermost satellites are presumably icy, but nothing is known about their physical make-up. Cordelia and Ophelia act as shepherds to the Epsilon ring. A careful search was made for similar shepherds inside the main part of the ring system, but without success; if any such shepherds exist, they must be very small indeed.

The four largest members of the family are not alike. In general they are denser than the icy satellites of Saturn, and so must contain more rock and less ice; the proportion of rocky material is probably between 50 and 55 per cent. All have icy surfaces, but there are marked differences between them. Umbriel is the darkest of the four, with a rather subdued surface and one bright feature, called Wunda, which lies almost on the equator - so that with the pole-on view it appears near the edge of the disk; it may be a crater, but its nature is uncertain. Umbriel is fainter than the other major satellites, and in pre-Voyager days was assumed to be the smallest, though in fact it is marginally larger than Ariel. Oberon is heavily cratered, and some of the craters such as Hamlet, Othello and Falstaff have dark floors, due perhaps to a mixture of ice and carbonaceous material erupted from the interior; on the limb, near the crater Macbeth, there is a high mountain. Titania is distinguished by high ice-cliffs, and there are broad, branching and interconnected valleys, so that there seems to have been more past internal activity than on Oberon. Ariel also has very wide, branching valleys which look as though they have been cut by liquid - though, needless to say, all the satellites are far too lightweight to retain any trace of atmosphere.

Miranda has an amazingly varied surface. There are regions of totally different types – some cratered, some relatively smooth; there are ice-cliffs up to 20 kilometres (over 12 miles) high, and large trapezoid-shaped areas or 'coronae' which were initially nicknamed 'race-tracks'. The three main coronae (Arden, Elsinore and Inverness) cover much of the hemisphere which was imaged by Voyager 2. It has been suggested that during its evolution Miranda has been broken up by collision, perhaps several times, and that the fragments have subsequently reformed. This may or may not be true, but certainly it would go some way to explaining the jumble of surface features now seen.

Five small outer satellites, with retrograde motion, have been found: they are named Caliban, Stephano, Sycorax, Prospero and Setebos. All are reddish, and presumably asteroidal.

Ariel. This Voyager 2 image was taken from 169,000 km (106,000 miles); the resolution is 3.2 km (2 miles). The surface is cratered, with fault-scarps and graben, suggesting considerable past tectonic activity, and there is evidence of erosion.



▲ Titania. Voyager 2 took this picture 24 January 1986 from 483,000 km (302,000 miles). It shows details down to 9 km (5.6 miles). The surface is generally cratered, with ice-cliffs and trench-like features; there is considerable evidence of past tectonic activity.



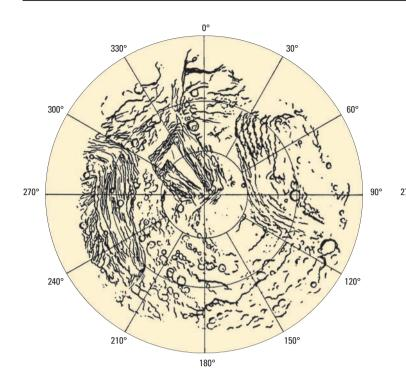
▼ Satellite orbits. Orbits of the five larger satellites. Voyager discovered ten more small moons, within the orbit of Miranda.

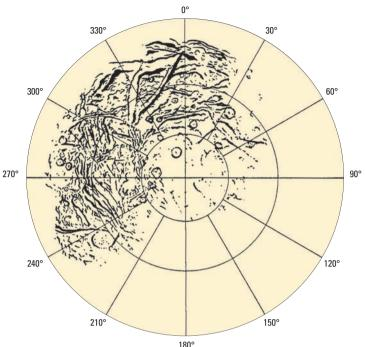


◄ Puck. Discovered on 30 December 1985 and imaged on 24 January 1986 from a range of 500,000 km (300,000 miles). Resolution is 10 km (6 miles). Three craters were recorded: Bogle, Lob and Butz. Puck is roughly spherical, with a darkish surface.



Maps of the Satellites of Uranus





MIRANDA

	Lat. °S	Long. °E
Arden Corona	10–60	30–120
Dunsinane Regio	20–75	345–65
Elsinore Corona	10–42	215-305
Ferdinand	36	208
Gonzalo	13	75
Inverness Corona	38–90	0–350
Mantua Regio	10–90	75–300
Prospero	35	323
Sicilia Regio	10–50	295–340
Trinculo	67	168

	ARIEL	
	Lat. °S	Long. °E
Ataksak	53	225
Brownie Chasma	5–21	325–357
Domovoy	72	339
Kachina Chasma	24–40	210-280
Kewpie Chasma	15–42	307–335
Korrigan Chasma	25–46	328–353
Kra Chasma	32–36	355-002
Laica	22	44
Mab	39	353
Sylph Chasma	45–50	328-015
Yangoor	68	260

When Voyager 2 flew by Uranus in January 1986, it allowed detailed maps of the planet's satellites to be made for the first time.

Miranda The landscape is incredibly varied, and something of a jumble. The main features are the three coronae: Elsinore, Arden ('the Race-Track') and Inverness ('the Chevron'). There are few large craters. Voyager 2 passed Miranda at only 3000 kilometres (1880 miles), and the pictures sent back gave a resolution down to 600 metres (2000 feet), so that the views of Miranda are more detailed than those of any other world except those upon which spacecraft have actually landed.

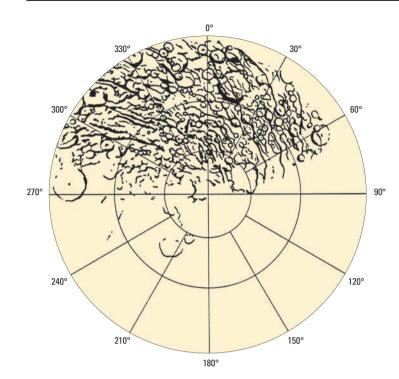
Ariel Ariel was imaged from 130,000 kilometres (81,000 miles), giving a resolution down to 2.4 kilometres (1.5 miles). There are many craters, some with bright rims and ray-systems, but the main features are the broad, branching, smooth-floored valleys such as Korrigan Chasma and Kewpie Chasma. There are also grooves, sinuous scarps, and faults. Ariel's surface seems to be younger than those of the other major satellites.

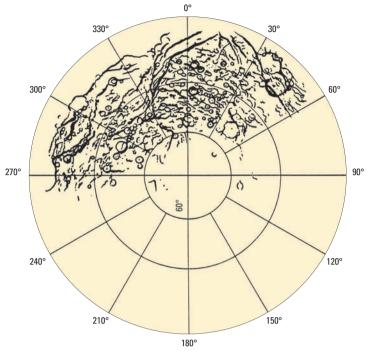
Umbriel The most detailed picture of the Umbriel's darkish, rather subdued surface was taken from a range of 537,000 kilometres (335,000 miles), giving a resolution of about 10 kilometres (6 miles). The most prominent crater is Skynd, on the terminator; it is 110 kilometres (68 miles)

in diameter, with a bright central or near-central peak. The other bright feature, Wunda, is much more puzzling. It seems to be a ring about 140 kilometres (87 miles) across, but is so badly placed that its form cannot be made out, though it is probably a crater.

Titania Like Ariel, Titania seems to have experienced considerable tectonic activity in the past. On the best Voyager view, obtained from a range of 369,000 kilometres (230,000 miles), many craters are shown, together with linear troughs and fault valleys. The 200-kilometre (125-mile) crater Ursula is cut by a fault valley over 100 kilometres (62 miles) wide; the largest formation, Gertrude, may be more in the nature of a basin than a true crater. There are ice-cliffs and valleys such as Messina Chasma, which is 1500 kilometres (940 miles) long.

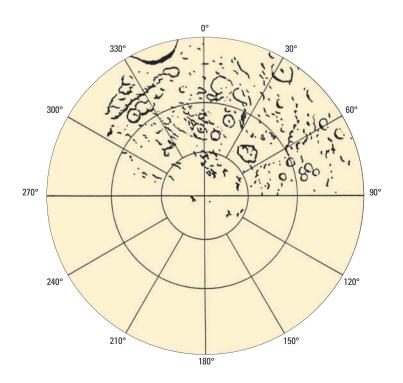
Oberon Oberon was imaged from 660,000 kilometres (412,000 miles), giving a resolution down to 12 kilometres (7.5 miles). There are many craters, some of which, such as Hamlet, Othello and Falstaff, have dark floors. One interesting feature is a lofty mountain, about 6 kilometres (3.75 miles) high, shown on the best Voyager picture exactly at the edge of the disk, near Macbeth, so that it protrudes from the limb (otherwise it might not be identifiable). Whether or not it is exceptional, we do not know. Only new observations will tell.






	Lat. °S	Long. °I
Kanaloa	11	351
Malingee	22	13
Setibos	31	350
Skynd	1 (N)	335
Vuver	2	311
Wunda	6	274
Zlyden	24	330

	τιτανία	
	Lat. °S	Long. °E
Belmont Chasma	4–25	25–35
Gertrude	15	288
Lucetta	9	277
Messin Chasma	8–28	325-005
Rousillon Rupes	7–25	17–38
Ursula	13	44
Valeria	34	40



	OBERON	
	Lat. °S	Long. °E
Coriolanus	11	345
Falstaff	22	19
Hamlet	46	45
Lear	5	31
Macbeth	59	112
Mommur Chasma	16–20	240–343
Othello	65	44
Romeo	28	88

Neptune




▲ Neptune's blue-green atmosphere seen by Voyager at a distance of 16 million km (10 million miles). The Great Dark Spot at the centre is about 13,000 × 6600 km (8000 imes 4100 miles). 'Cirrustype' clouds are higher.

Three prominent features reconstructed from two Voyager images. At the north (top) is the Great Dark Spot. To the south is the 'Scooter' which rotates around the globe faster than other features. Still further south is the feature called 'Dark Spot 2'. Each moves eastwards at a different velocity.

▼ Neptune's clouds two hours before Voyager 2's closest approach. In this view, reminiscent of Earth from an airliner, fluffy white clouds are seen high above Neptune. Cloud shadows have not been seen on any other planet.

Neptune is too faint to be seen with the naked eye; its

Though Uranus and Neptune are near-twins, they are

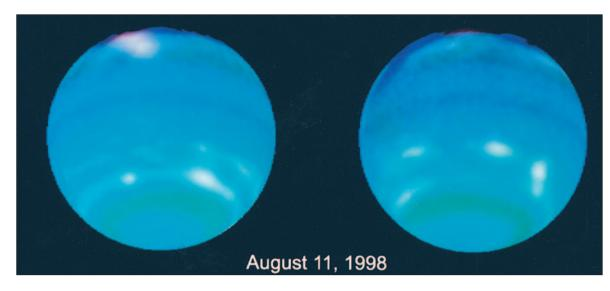


PLANETARY DATA - NEPTUNE

Sidereal period	
Rotation period	
Mean orbital velocity	
Orbital inclination	
Orbital eccentricity	
Apparent diameter	
Reciprocal mass, Sun = 1	
Density, water = 1	
Mass, Earth = 1	
Volume, Earth = 1	
Escape velocity	
Surface gravity, Earth = 1	
Mean surface temperature	
Oblateness	
Albedo	
Maximum magnitude	
Diameter	

60.190.3 days 16h 7m 5.43 km/s (3.37 miles/s) 1° 45' 19.8" 0.009 max. 2.2", min. 2.0" 19,300 1.77 17.2 57 23.9 km/s (14.8 miles/s) 1.2 -220°C 0.02 0.35 +7750,538 km (31,410 miles)





quite likely that the core is not sharply differentiated from the ice components.

Almost all our detailed knowledge of Neptune has been provided by one spacecraft, Voyager 2, which flew past the planet on 25 August 1989 – at 4425 million kilometres (2750 million miles) from the Earth. Voyager passed over the darkened north pole at a relative velocity of just over 17 kilometres (10 miles) per second; at that time the southern hemisphere was having its long 'summer'.

Well before Voyager closed in, the images showed that Neptune is a far more dynamic world than Uranus. The most conspicuous feature on the blue surface was a huge oval, the Great Dark Spot, at latitude 8 degrees 28 minutes south; it had a rotation period of over 18 hours, so that it drifted westwards relative to the nearby clouds at 30 metres (100 feet) per second. It rotated in an anticlockwise direction, and showed more or less predictable changes in shape and orientation. Above it lay wispy clouds made of methane crystals ('methane cirrus') and between these and the main cloud deck there was a 50-kilometre (31-mile) clear zone. Further south (latitude 42 degrees S) was a smaller, very variable feature with a bright centre, which had a shorter rotation period and was nicknamed the 'Scooter'; still further south (latitude 55 degrees S) was a second dark spot.

Neptune is a windy place. At the equator the winds blow westwards (retrograde) at up to 450 metres (1500 feet) per second; further south the winds slacken, and beyond latitude 50 degrees they become eastwards, reaching 300 metres (1000 feet) per second but decreasing once more near the south pole. Temperature measurements show that there are cold mid-latitude regions with a warmer equator and pole.

The upper atmosphere is made up chiefly of hydrogen (85 per cent), with a considerable amount of helium and a little methane. There are various cloud layers, above which lies the general methane haze.


Neptune is a source of radio waves, which was only to be expected, but the magnetic field proved to be very surprising. The magnetic axis makes an angle of 47 degrees with the axis of rotation, so that in this respect Neptune resembles Uranus more than Jupiter or Saturn; here also the magnetic axis does not pass through the centre of the globe, but is displaced by 10,000 kilometres (6200 miles). The magnetic field itself is weaker than those of the other giants. Aurorae were confirmed, though they are of course brightest near the magnetic poles.

Voyager confirmed that Neptune has a ring system, though it is much less evident than those of the other

giants. Altogether there seem to be five separate rings, plus the so-called 'plateau', a diffuse band of material made up of very small particles. There may also be 'dust' extending down almost to the cloud-tops.

The rings have been named in honour of astronomers who were involved in Neptune's discovery. The Adams ring is the most pronounced and is 'clumpy' with three brighter arcs which may be due to the gravitational pull of Galatea, one of the newly discovered small satellites. The ring at 62,000 kilometres (38,750 miles) is close to Galatea's orbit. The rings are dark and ghostly, and the fainter sections were only just above the threshold of visibility from Voyager.

Details on Neptune are now within the range of the Hubble Space Telescope – and, to general surprise, the images taken in August 1996 (and subsequently) showed no trace of the Great Dark Spot. Smaller features were seen, and there seems no escape from the conclusion that the Great Dark Spot has disappeared. Other spots have been recorded, and it is becoming clear that Neptune is much more variable than had been expected.



ТН	E RINGS OF NEP	TUNE
Name	Distance from centre of Neptune, km	Width, km
Galle	41,900	50
Le Verrier	53,200	50
'Plateau'	53,200-59,100	4000
_	62,000	30
Adams	62,900	50

◄ Views of Neptune's

weather. on opposite hemispheres. Taken on 11 August 1998 with Hubble's Wide Field Planetary Camera 2, these composite images show Neptune's blustery weather. The predominant blue colour is a result of the absorption of red and infra-red light by its methane atmosphere. Clouds elevated above most of the methane absorption appear white, while the verv highest clouds tend to be yellow-red. Neptune's powerful equatorial jet where winds blow at nearly 1500 km/h (900 mph) – is centred on the dark blue belt just south of Neptune's equator. Further south, the green belt indicates a region where the atmosphere absorbs blue light.

◄ Neptune's two main rings, about 53,000 km (33,000 miles) and 63,000 km (39,000 miles) from the centre of the planet, were backlit by the Sun as Voyager 2 swept past. Neptune's rings appear bright as microscopic ring particles scatter sunlight towards the camera. Particle-size distribution in Neptune's rings is quite different from that in Uranus' rings.

Satellites of Neptune



Two satellites of Neptune were known before the Voyager fly-by: Triton and Nereid. Each was exceptional in its own way. Triton, discovered by Lassell a few weeks after Neptune itself had been found, is large by satellite standards but has retrograde motion; that is to say, it moves round Neptune in a sense opposite to that in which Neptune rotates. This makes it unique among major satellites, since all other attendants with retrograde motion (the four outermost members of Jupiter's system,

◄ Neptune's small moon Proteus was discovered in June 1989, early enough for Voyager personnel to target it. The image was taken on 25 August 1989 from a distance of 146,000 km (90,500 miles). It has an average diameter of over 400 km (250 miles). It is dark (reflecting only 6 per cent of light it receives) and spectrally grey. Craters and grooves can be seen, and one major surface feature – a depression in the southern hemisphere, named Pharos.



▲ A detailed view of Triton taken by Voyager 2 on 25 August 1989 from 40,000 km (25,000 miles). The frame is about 220 km (140 miles) across and shows details as small as 750 m (0.5 miles). Most of the area is covered by roughly circular depressions separated by rugged ridges. This terrain covers Triton's northern hemisphere, and is unlike anything seen elsewhere in the Solar System.

► Triton on 25 August 1989. This view is about 500 kilometres (300 miles) across. It encompasses two depressions that have been extensively modified by flooding, melting, faulting, and collapsing.



and Phoebe in Saturn's) are asteroidal. Nereid is only 240 kilometres (140 miles) across; and though it moves in the direct sense its eccentric orbit is more like that of a comet than a satellite; the distance from Neptune varies by over 8 million kilometres (5 million miles), and the revolution period is only one week short of an Earth year, so that obviously the axial rotation is not synchronous.

Voyager discovered six new inner satellites, one of which (Proteus) is actually larger than Nereid, but is virtually unobservable from Earth because of its closeness to Neptune. Proteus and one of the other new discoveries, Larissa, were imaged from Voyager, and both turned out to be dark and cratered; Proteus shows a major depression, Pharos, in its southern hemisphere, with a rugged floor. No doubt the other inner satellites are of the same type. Nereid was in the wrong part of its orbit during the Voyager pass, and only one very poor image was obtained, but Triton more than made up for this omission.

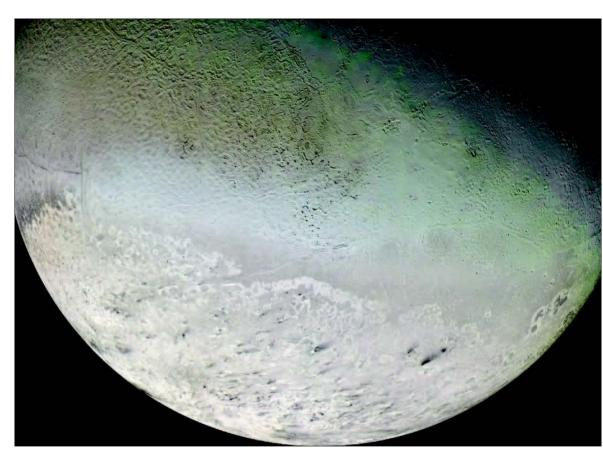
Three new satellites – S/2002 N1, N2 and N3 – were discovered in 2002 by a team of astronomers led by M. Holman and J. J. Kavelaars, using the 4-metre Blanco Telescope at Cerro Tololo and the 6-metre CFH Telescope in Hawaii. They were missed by Voyager 2 because they are very faint (mag. 25) and very distant from Neptune, with highly inclined orbits. S/2002 N1 is in a retrograde orbit; the other two are prograde. Their diameters are probably between 30 and 40 km (19 and 25 miles).

Estimates of the diameter of Triton had been discordant, and at one time it was even thought to be larger than Mercury, with an atmosphere dense enough to support clouds similar to those of Titan. Voyager proved otherwise. Triton is smaller than the Moon, and is well over twice as dense as water, so that its globe is made up of more rock than ice. The surface temperature is around -236° C, so that Triton is the chilliest world so far encountered by a spacecraft.

The escape velocity is 1.4 kilometres (0.9 miles) per second, and this is enough for Triton to retain a very tenuous atmosphere, made up chiefly of nitrogen with an appreciable amount of methane. There is considerable haze, seen by Voyager above the limb and which extends to at least 6 kilometres (3.7 miles) above the surface; it is probably composed of tiny particles of methane or nitrogen ice. Winds in the atmosphere average about 5 metres (16 feet) per second in a westwards direction.

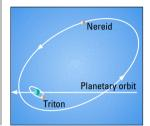
The surface of Triton is very varied, but there is a general coating of water ice, overlaid by nitrogen and methane ices. There are very few craters, but many flows which are probably due to ammonia-water fluids; surface relief is very muted, and certainly there are no mountains. The most striking feature is the southern polar cap, which is pink and makes Triton look quite different from any other planet or satellite. The pink colour must be due to nitrogen ice and snow. The long Tritonian season means that the south pole has been in constant sunlight for over a century now, and along the borders of the cap there are signs of evaporation. North of the cap there is an 'edge' which looks darker and redder, perhaps because of the action of ultra-violet light upon methane, and running across this region is a slightly bluish layer, caused by the scattering of incoming light by tiny crystals of methane.

The surface imaged from Voyager 2 is divided into three main regions: Uhlanga Regio (polar), Monad Regio (eastern equatorial) and Bubembe Regio (western equatorial). It is in Uhlanga that we find the remarkable nitrogen geysers. According to the most plausible explanation, there is a layer of liquid nitrogen 20 or 30 metres (65 to 100 feet) below the surface. If for any reason this liquid



Triton photomosaic made up of Voyager 2 images – the light southpolar cap lies at the bottom.

▼ Orbits of Triton and Nereid. Triton has an almost circular orbit, with retrograde motion; Nereid has direct motion but a highly eccentric orbit. All the six satellites discovered from Voyager 2 are closer-in than Triton; all have direct motion.



Long. E

35–81

61_65

351-14

351-14

285-25

50-90

330-90

12–16

325-37

20–28

25–29

7-19

285-0

34–38

65-72

SELECTED FEATURES ON TRITON

Lat. °

35–8S

24-315

28-48S

18–4S

25–43S

16S-17N

30S-45N

24–28S

19_14N

24–31S

3–7S

36–42N

60-0S

30–32S

21–27S

Name	Dist. from Neptune, km	Orbital period, days	Orbital incl.,°	Orbital eccentricity	Diameter, km	Mag.
Naiad	48,000	0.296	4.5	0	54	26
Thalassa	50,000	0.312	0	0	80	24
Despina	52,500	0.333	0	0	180	23
Galatea	62,000	0.429	0	0	150	23
Larissa	73,500	0.544	0	0	192	21
Proteus	117,600	1.121	0	0	416	20
Triton	354,800	5.877	159.9	0.0002	2705	13.6
Nereid	1,345,500-	360.15	27.2	0.749	240	18.7
Three more	9,688,500 outer satellites were dis	covered in 2002. All are ov	er 20 million k	m from Neptune, and a	are less than 50 km	in diamete

migrates towards the upper part of the crust, the pressure will be relaxed, and the nitrogen will explode in a shower of ice and gas, travelling up the nozzle of the geyser-like vent at a rate of up to 150 metres (500 feet) per second – fast enough to send the material up for many kilometres before it falls back. The outrush sweeps dark debris along with it, and this debris is wafted downwind, producing plumes of dark material such as Viviane Macula and Namazu Macula. Some of these plumes are over 70 kilometres (40 miles) long.

Monad Regio is part smooth and in part hummocky, with walled plains or 'lakes' such as Tuonela and Ruach; these have flat floors, and water must be the main material from which they were formed, because nitrogen ice and methane ice are not rigid enough to maintain surface relief over long periods. Bubembe Regio is characterized by the so-called 'cantaloupe terrain', a name given because of the superficial resemblance to a melon-skin. Fissures cross the surface, meeting in huge X or Y junctions, and there are subdued circular pits with diameters of around 30 kilometres (19 miles).

It may well be that there will be marked changes in Triton's surface over the coming decades, because the seasons there are very long indeed, and the pink snow may migrate across to the opposite pole – which was in darkness during the Voyager pass. Unfortunately we cannot hope for another space mission before southern midsummer on Neptune and Triton, which is not due until the year 2006. ▼ *Map of Triton* showing the main features recorded from Voyager.

North 40 30 20 10 0 -10 -20 -30 -40 -50300 320 340 20 4١ 60 80

Viviane Macula Zin Maculae

Name

Bin Sulci

Ob Sulci

Abatos Planum

Boyenne Sulci

Monad Regio

Bubembe Regio Medamothi Planitia

Namazu Macula

Ruach Planitia

Ryugu Planitia

Uhlanga Regio

Tuonela Planitia

Akupara Maculae

Pluto

E ven after the discovery of Neptune, there were still tiny irregularities in the movements of the outer giants which led Percival Lowell (of Martian canal fame) to make fresh calculations in the hope of tracking down yet another planet. In 1930, 16 years after Lowell's death, Clyde Tombaugh used a specially obtained telescope at the Lowell Observatory to identify a new planetary object only a few degrees from the predicted place. After some discussion it was named Pluto – a suitable name, since Pluto was the god of the Underworld, and the planet named after him is a gloomy place even though sunlight there would still be 1500 times brighter than full moonlight on Earth.

Pluto has a curiously eccentric orbit, and when closest to the Sun it moves well within the orbit of Neptune, though since Pluto's path is inclined by as much as 17 degrees there is no fear of collision. The last perihelion passage fell in 1989, and not until 1999 was Pluto's distance from the Sun again greater than that of Neptune. The revolution period is almost 248 years; the axial rotation period is 6 days 9 hours, and the axis of rotation is inclined by 122 degrees to the perpendicular, so that the calendar there is very complicated indeed.

The main puzzle about Pluto is its small size and mass. The diameter is a mere 2324 kilometres (1444 miles), which is less than that of the Moon or several other planetary satellites, including Triton. The mass is no more than 0.002 that of the Earth, and obviously Pluto can have no measurable effect upon the motions of giants such as Uranus and Neptune. Either Lowell's reasonably accurate prediction was sheer luck (which is hard to believe), or else the real planet for which he was hunting remains to be discovered.

The density is over twice that of water, so that there must be a fairly high percentage of rock in its globe; there could be a silicate core surrounded by a thick mantle of ice, but we have no definite information, because no spacecraft has been anywhere near Pluto. One thing we do know is that there is a thin but extensive atmosphere. When Pluto passes in front of a star, and hides or occults it, the star fades appreciably well before it is covered up, so that for a brief period its light is coming to us by way of Pluto's atmosphere. The atmosphere may be methane, nitrogen or a mixture. When Pluto moves out to the far part of its orbit the temperature will become so low that the atmosphere may freeze out on the surface, so for part of the Plutonian 'year' there is no gaseous surround at all. The next aphelion is due in 2114, but the atmosphere will probably condense out long before that.

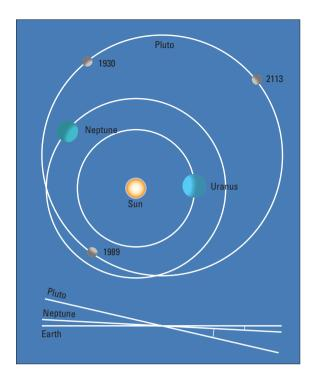
In 1977 it was found that Pluto is not a solitary traveller in space. It is associated with a secondary body, which has been named Charon in honour of the somewhat sinister boatman who used to ferry departed souls across the River Styx on their way to the Underworld. Photographs taken with the Hubble Space Telescope show the two bodies separately, even though they are less than 20,000 kilometres (12,500 miles) apart. Charon has a diameter of 1270 kilometres (790 miles), more than half that of Pluto itself; the mass is one-twelfth that of Pluto, and when the two are shining together Charon contributes only 20 per cent of the total light. Its orbital period is 6.3 days, which is the same as the axial rotation period of Pluto, so that the two are 'locked' and an observer on Pluto would see Charon hanging motionless in the sky.

By a fortunate chance there were mutual eclipse and occultation phenomena during the late 1980s - a state of affairs which will not recur for 120 years. When Charon passed behind Pluto it was completely hidden, and Pluto's spectrum could be examined alone; when Charon passed in front of Pluto the two spectra were seen together, and that of Pluto could be subtracted. Pluto appears to have a surface coated with methane ice, perhaps with some ice of

▲ *Clyde Tombaugh,* discoverer of Pluto; this photograph was taken in 1980 at the 50th anniversary of the discovery.

◄ Discovery plate of Pluto, taken by Clyde Tombaugh in 1930. Pluto is indicated by the arrows; it looks exactly like a star, and was identified only because of its motion from night to night. The very overexposed star image is that of Delta Geminorum, magnitude 3.5; the magnitude of Pluto was below 14.

▲ Size of Pluto. Pluto is shown here compared with the Moon, Triton and Charon. It is clear the Pluto–Charon pair cannot be regarded as a planet-andsatellite system; Charon has more than half the diameter of Pluto.



▲ Orbit of Pluto.

Pluto's eccentric path brings it within the orbit of Neptune, but its orbital inclination of 17° means that there is no fear of a collision occurring. Perihelion was passed in 1989, and aphelion will occur in 2114.

> ◀ The 9-inch refractor used to discover Pluto.

▼ *Pluto and Charon:* Hubble Space Telescope, 21 February 1994.



nitrogen as well, while Charon shows signs of water ice; it has no detectable atmosphere. The occultation results even gave some clues as to surface markings. Pluto has a darkish equatorial band and extensive polar caps, while Charon may have a darkish patch in one hemisphere and a brighter band in the other.

Pluto is too small to be ranked as a true planet, and is now generally regarded as the largest known Kuiper Belt object. Its magnitude is 14, so that a moderate-sized telescope will show it as a starlike point; for all we know, there may be other Kuiper Belt objects, further away, equal in size to Pluto or even larger.

▼ Dome of the telescope used to discover Pluto – then at the Lowell Observatory, now at the outstation (Anderson Mesa).

PLANETARY DATA - PLUTO

Sidereal period	90,465 days
Rotation period	6d 9h 17m
Mean orbital velocity	4.7 km/s (2.9 miles/s)
Orbital inclination	17.2°
Orbital eccentricity	0.248
Apparent diameter	< 0.25"
Reciprocal mass, Sun = 1	< 4,000,000
Mass, Earth, = 1	0.0022
Escape velocity	1.18 km/s (0.7 miles/s)
Mean surface temperature	about -220°C
Albedo	about 0.4
Maximum magnitude	14
Diameter	2324 km (1444 miles)




The Surface of Pluto

► Pluto from Hubble. The two smaller inset pictures


at the top are actual images from Hubble (north at top). Each square pixel is more than 160 km (100 miles) across. At this resolution, Hubble discerns roughly 12 major 'regions' where the surface is either bright or dark. The larger images (below) are from a global map constructed through computer image-processing performed on the Hubble data. The tile pattern is an artefact of the image enhancement technique. **Opposite hemispheres** of Pluto are seen in these two views. Some of the variations across Pluto's surface may be caused by topographic features such as basins, or fresh impact craters. However, most of the surface features unveiled by Hubble, including the prominent northern polar cap, are likely produced by the complex distribution of frosts that migrate across Pluto's surface with its orbital and seasonal cycles and chemical byproducts deposited out of Pluto's nitrogen-methane atmosphere.

The Hubble Space Telescope has allowed astronomers to view the surface of Pluto as never before. Pluto had always appeared as nothing more than a dot of light in even the largest Earth-based telescopes because its disk is much smaller than can be resolved from beneath the Earth's atmosphere.


Hubble imaged nearly the entire surface of Pluto, as it rotated through its 6.4-day period, in late June and early



▼ Map of Pluto's surface, assembled by computer image-processing software from four separate images of Pluto's disk taken with the European Space Agency's (ESA) Faint Object Camera (FOC) aboard the Hubble Space Telescope. Hubble imaged nearly the entire surface, as Pluto rotated on its axis in late June and early July 1994. The map, which covers 85 per cent of the planet's surface, confirms that Pluto has a dark equatorial belt and bright polar caps, as inferred from July 1994. These images, which were made in blue light, show that Pluto is an unusually complex object, with more large-scale contrast than any planet, except Earth. Pluto itself probably shows even more contrast and perhaps sharper boundaries between light and dark areas than is shown in the images here, but Hubble's resolution tends to blur edges and blend together small features sitting inside larger ones.



ground-based light curves obtained during the mutual eclipses that occurred between Pluto and its satellite Charon in the late 1980s. The brightness variations in this may be due to topographic features such as basins and fresh impact craters. The black strip across the bottom corresponds to the region surrounding Pluto's south pole, which was pointed away from Earth when the observations were made, and could not be imaged.



Boundaries of the Solar System


t is not easy to define where the Solar System 'ends'. The nearest star beyond the Sun is over four light-years away, corresponding to a distance of over 40 million million kilometres (25 million million miles), so that the region where the Sun's influence is dominant may extend out to roughly half this amount, but there can be no sharp boundary.

Pluto is the largest object in the far reaches of the Solar System, but in recent years many asteroid-sized bodies have been detected. In 1943 K. Edgeworth suggested the possibility of a swarm of minor bodies orbiting there, and the same suggestion was made independently in 1951 by G. Kuiper. The swarm does exist, and is known generally as the Kuiper Belt. The bodies are of various kinds.


The Centaurs are named after asteroid 2060 Chiron, found in 1977 by C. Kowal; it is about 180 kilometres (112 miles) in diameter, and moves mainly between the orbits of Saturn and Uranus in a period of 50 years. Near perihelion it develops a coma, though it seems to be much too large to be classed as a comet. Other Centaurs have been found – Pholus, Nessus and Asbolus, for example – though only Chiron develops a coma.

The Cubewanos are called after 1992 QB_1 , the first to be discovered – in 1992 by D. Jewitt and J. Luu, from Mauna Kea. Their orbits are of low eccentricity, and most of them lie in a band around 41 to 47 astronomical units from the Sun; the orbital inclinations may be high. Their diameters are of the order of 100 to 300 kilometres (60 to 190 miles).


Plutinos move 'in resonance' with Pluto, completing two orbits against Pluto's three. Most of them move at a distance of around 39 astronomical units.







▲ 1992 OB₁. These three images were taken by Alain Smette and Christian Vanderriest, using the 3.5-m (138-inch) New Technology Telescope at La Silla Observatory. The magnitude was 23; the faint image of the object is circled. The distance was then more than 6000 million km (3700 million miles) from the Sun, beyond the orbit of Pluto.



Scattered Disk objects have very eccentric orbits, taking them far beyond Neptune. Thus asteroid 1996 TL_{66} ranges between 35 and 135 astronomical units, with a period of around 800 years. It may be as much as 500 kilometres (300 miles) across. There are also the Damocloids, referred to earlier, with perihelia in the inner part of the Solar System.

Some of these trans-Neptunian objects are large. Pride of place goes to 50000 Quaoar, discovered by observers using the Oschin 48-inch telescope at Palomar and named after the creation deity of the Tongva tribe, the original inhabitants of the Los Angeles basin. Quaoar has a diameter of 1250 kilometres (776 miles), more than half that of Pluto; it has an almost circular orbit, at a distance of 6460 million kilometres (4014 million miles) from the Sun. The orbital period is 284 years. Other large trans-Neptunians are 28978 Ixion (1200 kilometres, 750 miles) and 20000 Varuna (900 kilometres, 560 miles). Only their remoteness makes them faint. Their identification does make us consider the status of Pluto; can it be regarded as a planet, or as merely the senior member of the Kuiper swarm? Moreover, there is always the chance that a new large body exists in the remote reaches of the Solar System. Searches for it have been made from time to time, but whether it actually exists is by no means certain.

▼ Pholus. Asteroid 5145, discovered in 1992 by D. L. Rabinowitz from Kitt Peak Observatory in Arizona. The magnitude was then 17. The diameter may be around 150 km (below 100 miles). The revolution period is 93 years. The distance from the Sun ranges between 1305 million and 4800 million km (810 million and 2980 million miles). In colour it is red. It may well be a planetesimal from the Kuiper Belt.



Comets

▼ West's Comet. below left. and Neat's Comet. below right. West's Comet was a bright naked-eye object for several mornings in March 1976, when this photograph was taken by Akira Fujii. As the comet receded from the Sun it showed signs of disruption in its nucleus, so that it may not be so bright when it next returns to perihelion in approximately 553,000 years! Neat's Comet (C2002 V1) is seen here in a photograph taken on 1 February 2003 by Gordon Rogers, with his 16-inch reflector. It has a very eccentric path, and an orbital period of about 37,000 years.

Comets are the least predictable members of the Solar System. All in all, a comet is a wraith-like object. The only substantial part is the nucleus, which has been aptly described as a dirty ice-ball and is never more than a few kilometres across. When the comet is heated, as it nears the Sun, the ices in the nucleus start to evaporate, so that the comet develops a head or coma, which may be huge; the coma of the Great Comet of 1811 was larger than the Sun. There may be one or more tails, though many small comets never produce tails of any sort.

A cometary nucleus is composed of rocky fragments held together with ices such as frozen ammonia, methane and water. Tails are of two kinds. A gas or ion tail is produced by the pressure of sunlight, which drives very small particles out of the head, while a dust tail is due to the pressure of the solar wind; in general an ion tail is straight, while a dust tail is curved. Tails always point more or less away from the Sun, so that when a comet is travelling outwards it moves tail-first.

Each time a comet passes through perihelion it loses material to produce a coma and (in some cases) tails; for example Halley's Comet, with a period of 76 years, loses about 300 million tons of material at each return to the Sun. This means that by cosmical standards, comets must be short-lived. Some short-period comets which used to be seen regularly have now disappeared; such are the comets of Biela, Brorsen and Westphal. (Comets are usually named after their discoverers, though occasionally after the mathematician who first computed the orbit – as with Halley's Comet.) A prefix P/ indicates that the comet is periodical. A comet leaves a 'dusty' trail behind it as it moves along, and when the Earth plunges through one of these trails the result is a shower of shooting-stars. Most meteor showers have known parent comets; for instance the main annual shower, that of early August, is associated with Comet P/Swift–Tuttle, which has a period of 130 years and last returned to perihelion in 1992.

Because a comet is so flimsy and of such low mass, it is at the mercy of planetary perturbations, and orbits may be drastically altered from one cycle to another. The classic case is that of Lexell's Comet of 1770, which became a bright naked-eye object. A few years later it made a close approach to Jupiter, and its orbit was completely changed, so that we have no idea where the comet is now.

Short-period Comets

Short-period comets come from the Kuiper Belt, but long-period comets come from the so-called Oort Cloud, a swarm of these icy bodies orbiting the Sun at a distance of more than a light-year. If one of the members of the Cloud is perturbed for any reason, it may start to fall inwards towards the Sun, and eventually it will invade the inner part of the Solar System. One of several things may happen. The comet may simply swing round the Sun and return to the Oort Cloud, not to be back for many centuries - or even thousands or millions of years. It may fall into the Sun, and be destroyed. It may be perturbed by a planet (usually Jupiter) and either thrown out of the Solar System altogether, or else forced into a shortperiod orbit which brings it back to perihelion after a few years. Or it may collide with a planet, as Comet Shoemaker-Levy 9 did in July 1994, when it impacted Jupiter. But really brilliant comets have periods so long that we cannot predict the date of their appearance, and they are always apt to arrive without warning and take us by surprise.

It is a pity that all the comets with periods of less than half a century are faint. No doubt they were much more imposing when they first plunged sunwards, but by now they are mere ghosts of their former selves. Encke's Comet, the first to be identified, is a case in point. It was originally found in 1786 by the French astronomer Pierre Méchain, when it was of the fifth magnitude, and had a short tail. It was seen again in 1795 by Caroline Herschel, William Herschel's sister, and yet again in 1805 by Thulis, from Marseilles. In 1818 it turned up once more, and was detected by Jean Louis Pons, whose grand total of comet discoveries amounted to 37. (Pons' story is unusual, because he began his career as an observatory doorkeeper and ended it as an observatory director.) The orbit was calculated by J. F. Encke, of Berlin, who concluded that the comets of 1786, 1795, 1805 and 1818 were one and the same; he gave the period as 3.3 years, and predicted a return for 1822. The comet duly appeared just where Encke had expected, and, very appropriately, was named after him. Since then it has been seen at every return except that of 1945, when it was badly placed and when most astronomers had other things on their minds.

At some returns during the last century Encke's Comet was quite prominent; in 1829 it reached magnitude 3.5, with a tail 18 minutes of arc in length. Nowadays it does not achieve such eminence, and although it is hard to be sure – estimating comet magnitudes is far from easy – it does seem to have faded. Whether it will survive into the 22nd century remains to be seen.

Encke's Comet has a small orbit; at perihelion it ventures just inside the orbit of Mercury, while at its furthest from the Sun it moves out into the asteroid zone. Modern instruments can follow it all around its path; its period is the shortest known. In 1949 a new comet, Wilson–Harrington, was believed to have a period of only 2.4 years, but it was not seen again until 1979, when it was recovered – this time as an asteroid, designated No. 4015! There is little doubt that it has changed its status, and it may well be that many of the small close-approach asteroids, such as Phaethon, are ex-comets which have lost all their volatiles.

Biela's Comet met with a sad fate. It was discovered in 1772 by Montaigne from Limoges, recovered by Pons in 1805 and again by an Austrian amateur, Wilhelm von Biela, in 1826. The period was given as between six and seven years, and it returned on schedule in 1832, when it was first sighted by John Herschel. (It was unwittingly responsible for a major panic in Europe. The French astronomer Charles Damoiseau had predicted that the orbit of the comet would cut that of the Earth; he was quite right, but at that time the comet was nowhere near the point of intersection.) Biela's Comet was missed in 1839 because of its unfavourable position in the sky, but it came back once more in 1846, when it astonished astronomers by splitting in two. The pair returned in 1852, were missed in 1859 again because they were badly placed, and failed to appear at the expected return of 1866 - in fact they have never been seen again. When they ought to have returned, in 1872, a brilliant meteor shower was seen coming from that part of the sky where the comet had been expected, and there is no doubt that the meteors represented the funeral pyre of the comet. The shower was repeated in 1885, 1892 and 1899, but no more brilliant displays have been seen since then; to all intents and purposes the shower has ceased, so that we really have, regretfully, seen the last of Biela's Comet.

Other periodical comets have been 'mislaid', only to be found again after a lapse of many years; thus Holmes' Comet, which reached naked-eye visibility in 1892 and had a period of nearly seven years, was lost between 1908 and 1965; it has since been seen at several returns, but is excessively faint.

Comet Brooks 2 made a close approach to Jupiter in 1886, when it actually moved inside the orbit of Io and was partially disrupted, spawning four minor companion comets which soon faded away. During the Jupiter encounter, the orbit was changed from 29 years to its present value of seven years.

Comet Schwassmann–Wachmann 1 is of unusual interest. Its orbit lies wholly between those of Jupiter and Saturn, and normally it is very faint, but sometimes it shows sudden outbursts which bring it within the range of small telescopes. Large instruments can follow Comet Schwassmann–Wachmann 1 all round its orbit, as is also the case with a few other comets with near-circular paths, such as Smirnova–Chernykh and Gunn. Oterma's Comet used to have a period of 7.9 years, but an encounter with Jupiter in 1973 altered this to 19.3 years, and the comet now comes nowhere near the Earth, so that its future recovery is very doubtful. ▼ Encke's Comet, as photographed by Jim Scotti on 5 January 1994, using the 0.91-m Spacewatch Telescope on Kitt Peak.



PERIODICAL COMETS WHICH HAVE BEEN OBSERVED AT TEN OR MORE RETURNS

Name	Year of discovery	Period, years	Eccentricity	Incl.		om Sun, units max.
Encke*	1786	3.3	0.85	12.0	0.34	4.10
Grigg-Skjellerup	1902	5.1	0.66	21.1	0.99	4.93
Tempel 2	1873	5.3	0.55	12.5	1.38	4.70
Pons-Winnecke	1819	6.4	0.64	22.3	1.25	5.61
D'Arrest	1851	6.4	0.66	16.7	1.29	5.59
Kopff	1906	6.4	0.55	4.7	1.58	5.34
Schwassmann–						
Wachmann 2	1929	6.5	0.39	3.7	2.14	4.83
Giacobini–Zinner	1900	6.6	0.71	13.7	1.01	6.00
Borrelly	1905	6.8	0.63	30.2	1.32	5.83
Brooks 2	1889	6.9	0.49	5.6	1.85	5.41
Finlay	1886	7.0	0.70	3.6	1.10	6.19
Faye	1843	7.4	0.58	9.1	1.59	5.96
Wolf 1	1884	8.4	0.40	27.3	2.42	5.73
Tuttle	1790	13.7	0.82	54.4	1.01	10.45
Schwassmann-						
Wachmann 1*	1908	15.0	0.11	9.7	5.45	6.73
Halley	240 вс	76.0	0.97	162.2	0.59	34.99

(* = comets which can be followed throughout their orbits)


Halley's Comet

▲ Halley's Comet as seen from Christchurch, New Zealand, 16 March 1986. Photograph by Peter Carrington.

▼ *Giotto*, the Britishbuilt spacecraft which encountered Halley's Comet and subsequently went on to an encounter with Comet P/Grigg–Skjellerup.



► Halley's Comet taken during the 1910 return. When far from the Sun, a comet has no tail; the tail starts to develop when the comet draws inward and is heated, so that the ices in its nucleus begin to evaporate. This series shows the tail increasing to a maximum.



Of all the comets in the sky There's none like Comet Halley. We see it with the naked eye, And periodically.

N obody seems to know who wrote this piece of doggerel, but certainly Halley's Comet is in a class of its own. It has been seen at every return since that of 164 BC, and the earliest record of it, from Chinese sources, may date back as far as 1059 BC. Note that the interval between successive perihelion passages is not always 76 years; like all of its kind, Halley's Comet is strongly affected by the gravitational pulls of the planets.

Edmond Halley, later to become Astronomer Royal, observed the return of 1682. He calculated the orbit, and realized that it was strikingly similar to those of comets previously seen in 1607 and 1531, so that he felt confident in predicting a return for 1758. On Christmas night of that year – long after Halley's death – the comet was recovered by the German amateur astronomer Palitzsch, and it came to perihelion in March 1759, within the limits of error given by Halley. This was the first predicted return of any comet; previously it had been thought by most astronomers that comets travelled in straight lines.

Halley's Comet has a very elliptical orbit. At its closest it is about 88 million kilometres (55 million miles) from the Sun, within the orbit of Venus; at aphelion it recedes to 5250 million kilometres (3260 million miles), beyond the orbit of Neptune and the Kuiper Belt. At its brightest recorded return, that of AD 837, it passed by the Earth at only 6 million kilometres (3.75 million miles), and contemporary reports tell us that its head was as brilliant as Venus, with a tail stretching 90 degrees across the sky. Another bright return was that of 1066, before the Battle of Hastings; the comet caused great alarm among the



Saxons, and it is shown on the Bayeux Tapestry, with King Harold toppling on his throne and the courtiers looking on aghast. In 1301 it was seen by the Florentine artist Giotto di Bondone, who used it as a model for the Star of Bethlehem in his picture The Adoration of the Magi - even though Halley's Comet was certainly not the Star of Bethlehem; it returned in 12 BC, years before the birth of Christ. At the return of 1456 the comet was condemned by Pope Calixtus III as an agent of the Devil. It was prominent in 1835 and in 1910, but unfortunately not in 1986, when it was badly placed and never came within 39 million kilometres (24 million miles) of the Earth, and though it became an easy naked-eye object it was by no means spectacular. The next return, that of 2061, will be no better. We must wait until 2137, when it will again be a magnificent sight.

The fact that Halley's Comet can still become brilliant shows that it came in fairly recently from the Oort Cloud. It loses about 250 million tonnes of material at each perihelion passage, but it should survive in more or less its present form for at least 150,000 years to come.

The comet was first photographed at the 1910 return, after which it remained out of range until 16 October 1982, when it was recovered by D. Jewitt and E. Danielson, at the Palomar Observatory, only six minutes of arc away from its predicted position; it was moving between the orbits of Saturn and Uranus. As it drew in towards perihelion, four spacecraft were sent to it: two Japanese, two Russian and one European. The European probe Giotto, named after the painter, invaded the comet's head, and on the night of 13–14 March 1986 passed within 605 kilometres (376 miles) of the nucleus. Giotto's camera functioned until about 14 seconds before closest approach, when the spacecraft was struck by a particle about the size of a rice-grain and contact was temporarily broken;



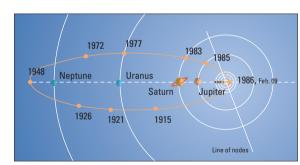
in fact the camera never worked again, and the closest image of the nucleus was obtained from a range of 1675 kilometres (about 1000 miles).

The nucleus was found to be shaped rather like a peanut, measuring $15 \times 8 \times 8$ kilometres $(9 \times 5 \times 5 \text{ miles})$, with a total volume of over 500 cubic kilometres (120 cubic miles) and a mass of from 50,000 million to 100,000 million tonnes (it would need 60,000 million comets of this mass to equal the mass of the Earth). The main constituent is water ice, insulated by an upper layer of black material which cracks in places when heated by the Sun, exposing the ice below and resulting in dust jets. Jet activity was very marked during the Giotto pass, though the jets themselves were confined to a small area on the sunward side of the nucleus. The central region of the nucleus was smoother than the ends; a bright 1.5-kilometre (one-mile) patch was presumably a hill, and there were features which appeared to be craters with diameters of around a kilometre (3280 feet). The comet was rotating in a period of 55 hours with respect to the long axis of the nucleus.

Tails of both types were formed, and showed marked changes even over short periods. By the end of April the comet had faded below naked-eye visibility, but it provided a major surprise in February 1991, when observers using the Danish 154-cm (60-inch) reflector at La Silla in Chile found that it had flared up by several magnitudes. There had been some sort of outburst, though the reason for it is unclear.

Giotto survived the Halley encounter, and was then sent on to rendezvous with a much smaller and less active comet, P/Grigg–Skjellerup, in July 1992. Despite the loss of the camera, a great deal of valuable information was obtained. Unfortunately Giotto did not have enough propellant remaining for a third cometary encounter.

◄ Comet Halley through the 1.5-m (60-inch) telescope at Mount Wilson Observatory, California. The head region, known as the coma, is well seen in this photograph from 8 May 1910 taken by G. W. Ritchey. The comet's tail flows to the right, away from the Sun. Short, straight streaks are background stars.





OBSERVED RETURNS OF HALLEY'S COMET

	I D COMEI
Year	Date of perihelion
1059 вс	3 Dec
240 вс	25 May
164 вс	12 Nov
87 BC	6 Aug
12 BC	10 Oct
ad 66	25 Jan
141	22 Mar
218	17 May
295	20 Apr
374	16 Feb
451	28 June
530	27 Sept
607	15 Mar
684	2 Oct
760	20 May
837	28 Feb
912	18 July
989	5 Sept
1066	20 Mar
1145	18 Apr
1222	28 Sept
1301	25 Oct
1378	10 Nov
1456	9 June
1531	26 Aug
1607	27 Oct
1682	15 Sept
1759	13 Mar
1835	16 Nov
1910	10 Apr
1986	9 Feb

▲ Orbit of Halley's Comet. Aphelion was reached in 1948; the comet passed perihelion in 1986, and has now receded once more as far as the orbit of Uranus. The next perihelion will be in 2061.

◄ Nucleus of Halley's Comet, from the Halley Multi-colour Camera carried in Giotto. The range was 20,000 km (12,500 miles).

Great Comets

The Great Comet of

1811, discovered by Honoré Flaugergues. This impression shows the comet on 15 October, from Otterbourne Hill, near Winchester in England.

► The Daylight Comet of

1910, Lowell Observatory. 27 January. (Many people who claim to remember Halley's Comet in 1910 actually saw the Daylight Comet, which was considerably brighter!)

Comet Arend–Roland,

1957, as photographed by E. M. Lindsay from Armagh, Northern Ireland. This comet will never return; it has been perturbed into an open orbit.

> t is not surprising that ancient peoples were alarmed whenever a brilliant comet appeared. These so-called 'hairy stars' were regarded as unlucky; remember Shakespeare's lines in *Julius Caesar* – 'When beggars die, there are no comets seen; the heavens themselves blaze forth the death of princes.' There have been various comet panics, one of which was sparked off in 1736 by no less a person than the Rev. William Whiston, who succeeded Newton as Lucasian Professor of Mathematics at Cambridge. Mainly on religious grounds, Whiston predicted that the world would be brought to an end by a collision with a comet on 16 October of that year, and the alarm in London was so great that the Archbishop of Canterbury felt bound to issue a public disclaimer!

> If the Earth were struck by a cometary nucleus a few kilometres in diameter there would undoubtedly be widespread damage, but the chances are very slight. A theory of a different type has been proposed in recent years by Sir Fred Hoyle and Chandra Wickramasinghe, who believe that comets can deposit viruses in the upper air and cause epidemics such as smallpox. It must be said, however, that these ideas have met with practically no support either from astronomers or from medical experts.

> Great comets have been rare during the present century, but many have been seen in the past. For example, de Chéseaux Comet of 1744 developed multiple tails, and a contemporary drawing of it has been likened to a Japanese fan. Even more impressive was the comet of 1811, discovered by the French astronomer Honoré Flaugergues.

The coma was 2 million kilometres (1.2 million miles) across, and the 16-million-kilometre (10-million-mile) tail stretched out to over 90 degrees, while the tail of the Great Comet of 1843 extended to 330 million kilometres (205 million miles), considerably greater than the distance between the Sun and Mars. It is not easy to remember that these huge bodies are so flimsy, and that their masses are absolutely negligible by planetary standards.

Donati's Comet of 1858 is said to have been the most beautiful ever seen, with its brilliant head, straight ion tail and curved dust-tail. Three years later came Tebbutt's Comet, discovered by an Australian amateur, which came within 2 million kilometres (1.2 million miles) of the Earth; we may even have passed through the tip of the tail, though nothing unusual was reported apart from a slight, unconfirmed yellowish tinge over the sky.

The Great Southern Comet of 1882 was bright enough to cast shadows, and to remain visible even when the Sun was above the horizon. This was the first comet to be properly photographed. Sir David Gill, at the Cape of Good Hope, obtained an excellent picture of it, and this led to an important development. Gill's picture showed so many stars that he realized that the best way to map the stellar sky was by photographic methods rather than by laborious visual measurement. The 1882 comet was a member of the Kreutz Sun-grazing group, distinguished by very small perihelion distance.

The Daylight Comet of 1910 appeared a few weeks before Halley's, and was decidedly the brighter of the two.

▲ De Chéseaux's Comet of 1744, with its multiple tail; this is a famous impression of it, but it did not remain brilliant for long, and is not well documented.

▼ Donati's Comet of 1858,

often said to have been the most beautiful comet ever seen; it had tails of both types.

It also was visible at the same time as the Sun, and it had a long, imposing tail. The orbit is elliptical, but we will not be seeing the comet again yet awhile, because the estimated period is of the order of 4 million years. Obviously we cannot be precise; we can measure only a very small segment of the orbit, and it is very difficult to distinguish between a very eccentric ellipse and a parabola.

Comet Skjellerup–Maristany of 1927 was also very brilliant, but its glory was brief, and it remained inconveniently close to the Sun in the sky. This was also true, though not to so great an extent, of Comet 1965 VIII, discovered independently by two Japanese observers, Ikeya and Seki. From some parts of the world it was brilliant for a while, but it soon faded, and will not be back for at least 880 years. Kohoutek's Comet of 1973 was a great disappointment. It was discovered on 7 March by Lubos Kohoutek at the Hamburg Observatory, and was expected to become extremely brilliant, but it signally failed to do so, and was none too conspicuous as seen with the naked eye. Perhaps it will make a better showing at its next return, about 75,000 years from now.

Of lesser comets, special mention should be made of Arend–Roland (1957), Bennett (1970) and West (1976). Arend–Roland was quite conspicuous in the evening sky for a week or two in April 1957, and showed a curious sunward spike which was not a reverse tail, but was due merely to thinly spread material in the comet's orbit catching the sunlight at a favourable angle. Bennett's Comet was rather brighter, with a long tail; the period here ▲ The Great Comet of 1843, as seen from the Cape of Good Hope on the evening of 3 March. This may have been the brightest comet for many centuries.

	SELECTED	LIST OF	GREAT CO	DMETS	
Year	Name	Date of discovery	Greatest brightness	Mag.	Min. dist. from Earth, 10 ⁶ km
1577		1 Nov	10 Nov	-4	94
1618		16 Nov	6 Dec	-4	54
1665		27 Mar	20 Apr	-4	85
1743	De Chéseaux	29 Nov	20 Feb 1744	-7	125
1811	Flaugergues	25 Mar	20 Oct	0	180
1843		5 Feb	3 Jul	-7	125
1858	Donati	2 June	7 Oct	-1	80
1861	Tebbutt	13 May	27 June	0	20
1874	Coggia	17 Apr	13 July	0	44
1882	Great Southern Comet	18 Mar	9 Sept	-10	148
1910	Daylight Comet	13 Jan	30 Jan	-4	130
1927	Skjellerup–Maristany	27 Nov	6 Dec	-6	110
1965	Ikeya–Seki	18 Sept	14 Oct	-10	135
1996	Hyakutake	30 Jan	1 May	-1	21
1997	Hale–Bopp	22 July 1995	30 Apr	-1.5	193

is about 1700 years. West's Comet was also bright, but suffered badly as it passed through perihelion, and the nucleus was broken up. No doubt observers will be interested to see what has happened to it when it returns in around the year AD 559,000.

The only really bright comets of very recent years came in 1996 and 1997 – Comet Hyakutake and Comet Hale–Bopp. When the next will appear we do not know, but we hope it will not be too long delayed. At least the appearance of two bright comets so near the end of the 20th century is encouraging.

Millennium Comets

The closing years of the old century were graced by two bright comets. The first of these was discovered on 30 January 1996 by the Japanese amateur Yuji Hyakutake, using 25×150 binoculars; it was then of the 11th magnitude. It brightened steadily, and moved north in the sky; it reached perihelion on 1 May 1996, at 34 million kilometres (21 million miles) from the Sun. On 24 March it had passed Earth at 15 million kilometres (9,300,000 miles) – 40 times as far away as the Moon. At this time it was near Polaris in the sky; the magnitude was -1, and there was a long, gossamer-like tail extending for 100 degrees. The main feature of the comet was its beautiful green colour. It faded quickly during April; its period is around 15,000 years. In fact it was a small comet, with a nucleus estimated to be no more than 3.2 kilometres (2 miles) in diameter.

The second bright comet was discovered on 22 July 1995 independently by two American observers, Alan

▲ Comet Hyakutake,

photographed in 1996 by Akira Fujii. Note the lovely green colour of the comet in this photograph.

► Comet Hale-Bopp,

photographed by Akira Fujii on 10 March 1997. Note the clear separation of the long blue ion tail and the dust tail. Hale and Thomas Bopp. It was by no means a faint telescopic object, but was 900 million kilometres (560 million miles) from the Sun, beyond the orbit of Jupiter. It brightened steadily; by the autumn of 1996 it had reached naked-eye visibility, and became brilliant in March and April 1997, with a magnitude exceeding -1. It passed Earth on 22 March 1997, at over 190 million kilometres (120 million miles); had it come as close as Hyakutake had done, it would have cast shadows. Perihelion was reached on 1 April, at over 125 million kilometres (over 80 million miles) from the Sun. It will return in about 3500 years.

Hale–Bopp was a very active comet, throwing off shells from its rotating nucleus; there was a curved reddish-brown dust tail and a very long, blue gas or ion tail. Unquestionably, it was the most striking comet of recent times, and possibly the best since the Daylight Comet of 1910. Astronomers everywhere were sorry to bid it farewell!

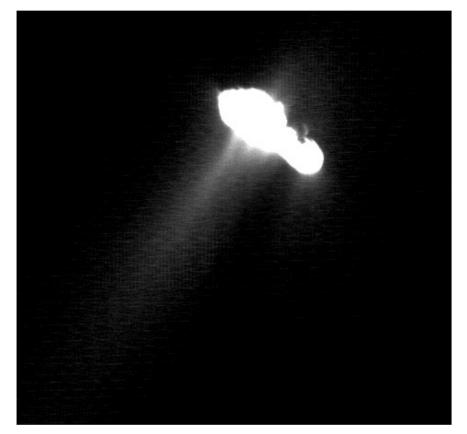
On 22 September 2001, the spacecraft Deep Space 1 flew past Borrelly's periodical comet, and sent back close-range images of the nucleus. This is a typical, short-period comet; it was discovered in 1904, and returns every 6.9 years. It is an easy telescopic object, but never becomes visible with the naked eye.

▼ Comet Hale–Bopp,

photographed by the author on 1 April 1997, at Selsey, West Sussex (Nikon F3, 50 mm, exposure 40 seconds, Fuji ISO 800). ► Comet Borrelly's nucleus, from Deep Space 1. Dust jets can be seen; the main one is directed towards lower left, and a smaller one appears to emerge from the tip.



◄ Comet Wild 2, taken from the NASA spacecraft Stardust on 2 January 2004. It has a variety of surface features, including pinnacles and craters. This image was taken from a distance of 236 km (147 miles) and is the closest short exposure of the comet.





▲ Deep Space 1, in an artist's impression. Launched in 1998, Deep Space 1's main purpose was to rendezvous with the asteroid 9969 Braille, which it accomplished in 1999. The close encounter with Borrelly's Comet was a very successful addition to DS 1's mission.

Meteors

▲ The Leonid Meteor Storm of 1833, when it was said that meteors 'rained down like snowflakes'. Other major Leonid meteor storms were those of 1833, 1866, 1966 and 2000.

▼ Great Meteor of

7 October 1868. Old painting by an unknown artist. The meteor was so brilliant that it attracted widespread attention, and seems to have been as bright as the Moon, lasting for several seconds and leaving a trail which persisted for minutes. Meteors are cometary debris. They are very small, and we see them only during the last seconds of their lives as they enter the upper atmosphere at speeds of up to 72 kilometres (45 miles) per second. What we actually observe, of course, is not the tiny particles themselves (known more properly as meteoroids) but the luminous effects which they produce as they plunge through the air. On average a 'shooting-star' will become visible at a height of about 115 kilometres (70 miles) above ground level, and the meteoroid will burn out by the time it has penetrated to 70 kilometres (45 miles), finishing its journey in the form of fine 'dust'. Still smaller particles, no more than a tenth of a millimetre across, cannot produce luminous effects, and are known as micrometeorites.

When the Earth moves through a trail of cometary debris we see a shower of shooting-stars, but there are also sporadic meteors, not connected with known comets, which may appear from any direction at any moment. The total number of meteors of magnitude 5 or brighter entering the Earth's atmosphere is around 75 million per day, so that an observer may expect to see something of the order of ten naked-eye meteors per hour, though during a shower the number will naturally be higher.

It is also worth noting that more meteors may be expected after midnight than before. During evenings, the observer will be on the trailing side of the Earth as it moves round the Sun, so that incoming meteors will have to catch it up; after midnight the observer will be on the leading side, so that meteors meet the Earth head-on, so to speak, and the relative velocities are higher.

The meteors of a shower will seem to issue from one particular point in the sky, known as the radiant. The particles are travelling through space in parallel paths, so that we are dealing with an effect of perspective – just as the parallel lanes of a motorway appear to 'radiate' from a point near the horizon.

The richness of a shower is measured by its Zenithal Hourly Rate (ZHR). This is the number of naked-eye meteors which could be seen by an observer under ideal conditions, with the radiant at the zenith. These conditions are never met, so that the observed rate is always appreciably lower than the theoretical ZHR.

Each shower has its own particular characteristics. The Quadrantids of early January have no known parent comet; the radiant lies in the constellation of Boötes (the Herdsman), the site of a former constellation, the Quadrant, which was rejected by the International Astronomical Union and has now disappeared from the maps. The ZHR can be very high, but the maximum is very brief. The April Lyrids are associated with Thatcher's Comet of 1861, which has an estimated period of 415 years; the ZHR is not usually very high, but there can be occasional rich displays, as last happened in 1982. Two showers, the Eta Aquarids of April-May and the Orionids of October, come from Halley's Comet, though they were not particularly rich around the time of the comet's last return in 1986. The October Draconids are associated with the periodical comet Giacobini-Zinner, and are sometimes referred to as the Giacobinids. Usually they are sparse, but they produced a major storm in 1933, when for a short time the rate of observed meteors reached 350 per minute. Ever since then, unfortunately, the Draconids have been very disappointing.

Two major showers occur in December: the Geminids and the Ursids. The Geminids have an unusual parent – the asteroid Phaethon, which is very probably a dead comet. The Ursids, with the radiant in the Great Bear, are associated with Tuttle's Comet and can sometimes be rich, as in 1945 and again in 1986.

Some showers appear to have decreased over the years. The Andromedids, as we have seen, are now almost extinct. The Taurids, associated with Encke's Comet, are not usually striking, though they last for well over a month; reports seem to indicate that in past centuries they were decidedly richer than they are now.

Probably the most interesting showers are the Perseids and the Leonids. The Perseids are very reliable, and last for several weeks with a sharp maximum on 12 August each year; if you look up into a clear, dark sky for a few minutes during the first fortnight in August, you will be very unlucky not to see several Perseids. The fact that the display never fails us shows that the particles have had time to spread all round the orbit of the parent comet, Swift-Tuttle, which has a period of 130 years and was last back to perihelion in 1992. The comet was not then conspicuous, but at its next return it will come very near the Earth – certainly within a couple of million kilometres, perhaps even closer - and there have been suggestions that it might hit us. In fact the chances of a collision are many hundreds to one against, but certainly Swift-Tuttle will be a magnificent spectacle. It is a pity that nobody born before the end of the 20th century will see it.

The Leonids are quite different. The parent comet, Tempel-Tuttle, has a period of 33 years, and it is when the comet returns to perihelion that we see major Leonid displays; the particles are not yet spread out all round the comet's orbit. Superb meteor storms were seen in 1799, 1833 and 1866. The expected displays of 1899 and 1933 were missed, because the swarm had been perturbed by Jupiter and Saturn, but in 1966 the Leonids were back with a vengeance, reaching a peak rate of over 60,000 per hour. Sadly, this lasted for only about 40 minutes, and it occurred during daylight in Europe, so the observers in the New World had the best view. The Leonids were rich in 1999, 2000 and 2001, though there was no display comparable with that of 1866. Leonid showers have been traced back for many centuries, and indeed 902 was known as 'the Year of the Stars'.

▲ Fireball (a brilliant

meteor) photographed at 22.55 UT on 8 November 1991 by John Fletcher, from Gloucester, England. Exposure time 6 seconds; film 3M 1000; focal length 50 mm; f/2.8.

▼ Comet Swift-Tuttle, the parent comet of the Perseid meteors, photographed by Don Trombino at 23.35 UT on 12 December 1992. It never became bright at this return, but was widely observed.

▲ The 'radiant' principle.

I took this picture from Alaska in 1992; the parallel tracks seem to radiate from a point near the horizon.

The Leonid meteor storm as seen from Arizona, 17 November 1966. It seems to have been just as rich as the storms of 1799, 1833 and 1866.

	SELEC	TED AN	INUAL	METE	OR SHO	w e r s
Shower	Begins	Max.	Ends	Max. ZHR	Parent comet	Notes
Quadrantids	1 Jan	4 Jan	6 Jan	60	-	Radiant in Boötes. Short, sharp max.
Lyrids	19 Apr	21 Apr	25 Apr	10	Thatcher	Occasionally rich, as in 1922 and 1982.
Eta Aquarids	24 Apr	5 May	20 May	35	Halley	Broad maximum.
Delta Aquarids	15 July	29 July 20 Aug	6 Aug	20	-	Double radiant. Faint meteors.
Perseids	23 Jul	12 Aug	20 Aug	75	Swift-Tuttle	Rich; consistent.
Orionids	16 Oct	22 Oct	27 Oct	25	Halley	Swift; fine trails.
Draconids	10 Oct	10 Oct	10 Oct	var.	Giacobini– Zinner	Usually weak, but occasional great display as in 1933 and 1946.
Taurids	20 Oct	3 Nov	30 Nov	10	Encke	Slow meteors. Fine display in 1988.
Leonids	15 Nov	17 Nov	20 Nov	var.	Tempel– Tuttle	Usually sparse, but occasional storms at intervals of 33 years: good displays from 199 to 2001. No more Leoni storms expected in the near future.
Andromedids	15 Nov	20 Nov	6 Dec	v. low	Biela	Now almost extinct.
Geminids	7 Dec	13 Dec	16 Dec	75	Phaethon (asteroid)	Rich, consistent.
Ursids	17 Dec	23 Dec	25 Dec	5	Tuttle	Can be rich, as in 1945 and 1986.

Meteorites

A meteorite is a solid particle which comes from space and lands on the Earth, sometimes making a crater. It is not simply a large meteor, and there is no connection between the two types of objects. Meteors, as we have seen, are the debris of comets. Meteorites come from the asteroid zone, and are associated neither with shooting-star meteors nor with comets. It is probably true to say that there is no difference between a large meteorite and a small asteroid.

Meteorites are divided into three main classes: irons (siderites), stony-irons (siderolites) and stones (aerolites). Irons are composed almost entirely of iron and nickel. Aerolites are of two sorts, chondrites and achondrites. Chondrites contain small spherical particles known as chondrules, which may be from one to ten millimetres (less than half an inch) across and are fragments of minerals, often metallic; achondrites lack these chondrules. Of special interest are the carbonaceous chondrites which contain

▼ ► **Tektites** are of terrestrial origin.

► The Glatton Meteorite which fell in Cambridgeshire on 5 May 1991. It weighed 767 grams.

► Nickel-iron meteorites found at the site of the Meteor Crater in Arizona, and now on display in the museum there. not only carbon compounds but also organic materials. It was even suggested that one famous carbonaceous chondrite, the Orgueil Meteorite which fell in France on 14 May 1864, contained 'organized elements' which could have come from living material, though it seems much more likely that the meteorite was contaminated after it landed.

Most museums have meteorite collections; irons are more often on display than stones, because they are more durable and are more likely to be recovered in recognizable form. Areas such as Western Australia and, particularly, Antarctica are fruitful grounds for meteorite-hunters, because there has been relatively little human activity there. All known meteorites weighing more than 10 tonnes are irons (the largest aerolite, which fell in Manchuria in 1976, has a weight of only 1766 kilograms), but it is not always easy to identify a meteorite simply by its appearance, and often it takes a geologist to tell what is meteoritic and what is not. One test for an iron meteorite is to cut it and etch with dilute acid. Some irons show the geometrical 'Widmanstätten patterns' not found in ordinary minerals.

Meteorites have been known since very early times, though it was not until 1803 that a shower of stones, at L'Aigle in France, gave conclusive proof that they come from the sky. Some interesting specimens are found here and there. The Sacred Stone at Mecca is certainly a meteorite, and it is on record that as recently as the 19th century part of a South African meteorite was used to make a sword for the Emperor Alexander of Russia.

The largest known meteorite is still lying where it fell, in prehistoric times, at Grootfontein near Hoba West in Namibia. It weighs at least 60 tonnes. There are no plans to shift it, but not so long ago action had to be taken to protect it from being vandalized by troops of the United Nations peacekeeping force. Second in order of size is the Ahnighito ('Tent'), which was found in Greenland by the explorer Robert Peary in 1897, and is now in the Hayden Planetarium in New York.

Over 20 meteorites have been known to fall over the British Isles, and most have been recovered. The most celebrated of them shot over England on Christmas Eve in 1965 and broke up, showering fragments around the Leicestershire village of Barwell. The latest British meteorite – a small chondrite – fell at Glatton, in Cambridgeshire, on 5 May 1991, landing 20 metres from a retired civil servant who was doing some casual gardening. Incidentally, there is no known case of serious injury caused by a tumbling meteorite, though admittedly a few people have had narrow escapes.

Both the greatest falls during the 20th century were in Siberia. On 30 June 1908 an object struck the Tunguska region, blowing pine trees flat over a wide area which was, mercifully, uninhabited. Owing to the disturbed state of Russia at that time no expedition reached the site until 1927, and though the pine trees were still flat there was no crater and no evidence of meteoritic material. It is possible that the impactor was icy, in which case it may have been a fragment of a comet, but we do not really know. There is no mystery about the second Siberian fall, in the Sikhote–Alin area on 12 February 1947; many small craters were found, and many pieces of the meteorite were salvaged.

There has been much discussion about the eight SNC meteorites, named after the regions in which they were found (Shergotty in India, Nakhla in Egypt and Chassigny in France). They seem to be much younger than most meteorites, and to be different in composition; it has been suggested that they have come from the Moon or even Mars. This is highly speculative, but is at least an intriguing possibility, though it is not easy to see how they could

have arrived here. One such meteorite, found in Antarctica and catalogued as ALH 84001, caused great interest when claims were made that it contained tiny features which could indicate Martian life. However, the evidence is at best very slender. There are also tektites, small glassy objects which seem to have been heated twice and are aerodynamically shaped; they are found only in localized areas, notably in Australasia and parts of the Czech and Slovak Republics. For many years, they were classed as unusual meteorites, but it now seems that they are of terrestrial origin, shot out from volcanoes.

One thing which we can do is to measure the ages of meteorites. Most seem to be about 4.6 thousand million years old, which is about the same as the age of the Solar System itself. Pick up a meteorite, and you are handling a piece of material which moved around between the planets for thousands of millions of years before coming to its final resting-place on the surface of our own world.

SOME LARGE METE	ORITES
Name	Weight, tonnes
Hoba West, Grootfontein, Namibia, Africa	Over 60
Ahnighito (The Tent), Cape York, West Greenland	34
Bacuberito, Mexico	27
Mbosi, Tanzania	26
Agalik, Cape York, West Greenland	21
Armanty, Outer Mongolia	20
Willamette, Oregon, USA	14
Chapuderos, Mexico	14
Campo del Cielo, Argentina	13
Mundrabilla, Western Australia	12
Morito, Mexico	11

◄ The Hoba West Meteorite, photographed by Ludolf Meyer. This is the heaviest known meteorite.

◄ Fragment of the Barwell

Meteorite, which was found in Leicestershire; the meteorite landed on 24 December 1965. It was widely observed as it passed across England, and broke up during the descent. It was the largest meteorite to fall in Britain in recorded times; the original weight may have been of the order of 46 kilograms. ▼ Site of the Siberian

photographed by Don

the projectile broke up

before landing, but the results of the impact are

still very evident.

impact of 1908, Tunguska;

Trombino in 1991. No crater

was produced, so presumably

Meteorite Craters

G o to Arizona, not far from the town of Winslow, and you will come to what has been described as 'the most interesting place on Earth'. It is a huge crater, 1265 metres (4150 feet) in diameter and 175 metres (575 feet) deep; it is well preserved, and has become a well-known tourist attraction, particularly as there is easy access from Highway 99. There is no doubt about its origin; it was formed by the impact of a meteorite which hit the Arizonan desert in prehistoric times. The date of its origin is not known with certainty, and earlier estimates of 22,000 years ago may be too low. White men have known about it since 1871.

The crater is circular, even though the impactor came in at an angle. When the meteorite struck, its kinetic energy was converted into heat, and it became what was to all intents and purposes a very powerful bomb. What is left of the meteorite itself is very probably buried beneath the crater's south wall. Incidentally, the popular name is wrong. It is called Meteor Crater, but this should really be 'Meteorite' Crater.

A smaller but basically similar impact crater is Wolf Creek in Western Australia. There are various local legends about it. The Kjaru Aborigines call it Kandimalal, and describe how two rainbow snakes made sinuous tracks across the desert, forming Wolf Creek and the adjacent Sturt Creek, while the crater marks the spot where one of the snakes emerged from below the ground. It is much younger than the Arizona crater; the age cannot be more than 15 million years, and 2 million years is a more likely value. Wolf Creek is more difficult to reach than Meteor Crater, and the road from the nearest settlement, Halls Creek, is usually open for only part of the year, but it has now been well studied since aerial surveys first identified it in 1947. The wall rises at an angle of 15 to 35 degrees, and the floor is flat, 55 metres (180 feet) below the rim and 25 metres (80 feet) below the level of the surrounding plain. The diameter is 675 metres (2200 feet). Meteoritic fragments found in the area leave no doubt that it really is of cosmic origin.

Also in Australia there are other impact craters; one at Boxhole and a whole group at Henbury, both in Northern Territory. Equally intriguing is Gosse Bluff, which is at least 50,000 years old and very eroded, though there is the remnant of a central structure and indications of the old walls.

Lists of impact craters include structures in America, Arabia, Argentina, Estonia and elsewhere, but one must be wary of jumping to conclusions; for example, unbiased geologists who have made careful studies of the Vredefort Ring, near Pretoria in South Africa, are unanimous in finding that it is of internal origin. It is linked with local

▼ Wolf Creek Crater in Western Australia; an aerial photograph which I took in 1993. This is a very well-formed crater and possibly the most perfect example of an impact structure on the Earth, apart from the famous Meteor Crater in Arizona. USA. ► 'Saltpan' near Pretoria, South Africa, was identified as an impact crater recently. Larger than the Arizona crater, the associated breccia are clearly seen. The water in the lake is salty. The surrounding wall is uniform in height. Photograph by Dr Kelvin Kemm, 1994. geology, and the form is not characteristic of collision. Note also that no crater is associated with the giant Hoba West Meteorite.

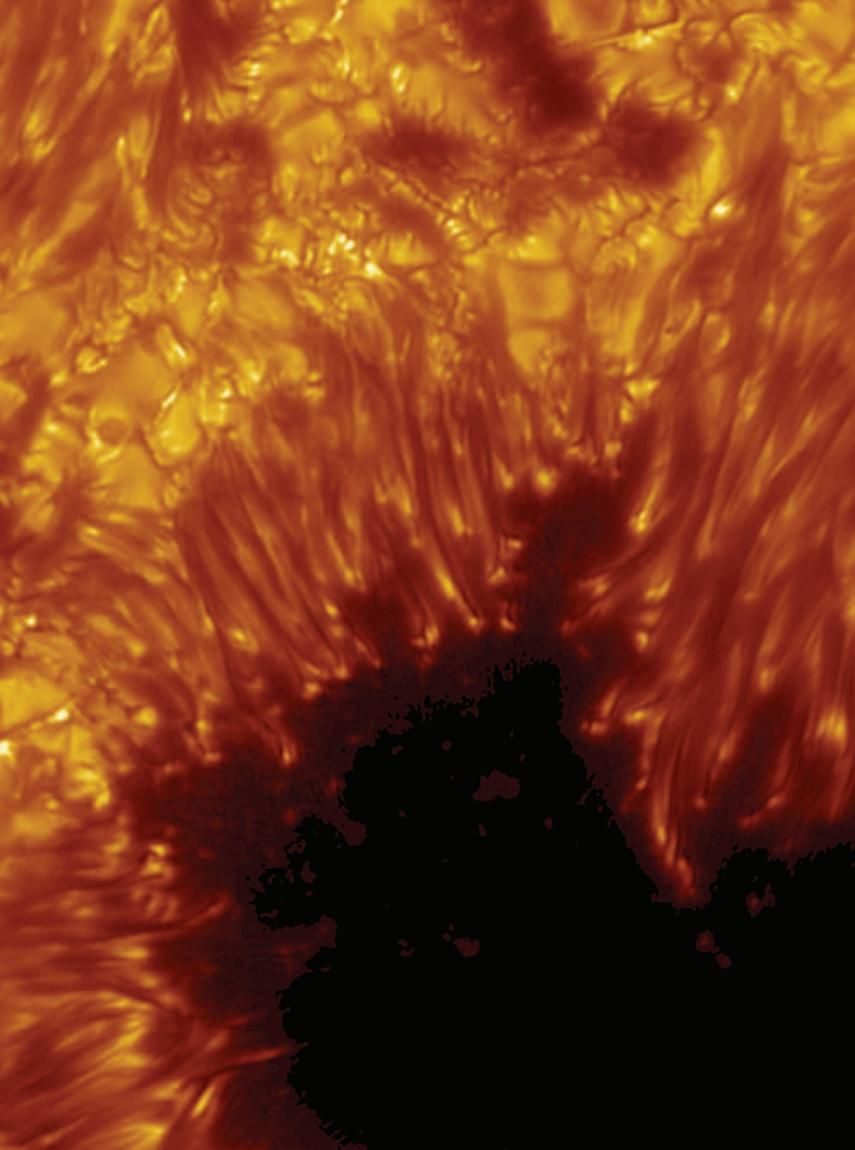
It has often been suggested that the Earth was struck by a large missile 65 million years ago, and that this caused such a change in the Earth's climate that many forms of life became extinct, including the dinosaurs. It has been claimed that the buried Chicxulub impact crater in the Yucatan Peninsula, Mexico, was the result of the meteorite fall which killed the dinosaurs.

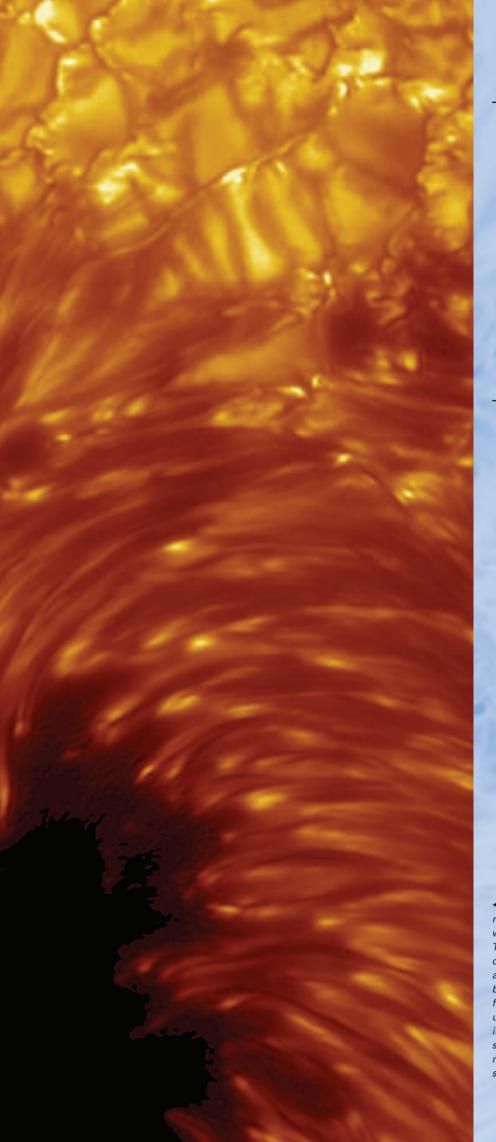
No doubt further craters will be formed in the future; there are plenty of potential impactors moving in the closer part of the Solar System. Although the chances of a major collision are slight, they are not nil, which is partly why constant watch is now being kept to identify wandering bodies. It is even possible that if one of these bodies could be seen during approach, we might be able to divert it by nuclear warheads carried on ballistic missiles – though whether we would be given enough advance warning is problematical.

In January 2000, the British government set up a special committee to look into the whole question of danger from asteroidal or cometary impact. If there is such an impact, let us hope that we cope with the situation better than the dinosaurs did.

▲ Meteor Crater in Arizona, USA, photographed from the air. This is the most famous of all impact structures, though not now the largest one to be found. It is also known as Barringer Crater. ▼ Gosse's Bluff, Northern Territory of Australia; photograph by Gerry Gerrard. Its impact origin is not in doubt, but it is very ancient, and has been greatly eroded.

SOME IMPORTA	NT METE	ORITIC CRATERS
Name	Diameter, m	Date of discovery
Meteor Crater, Arizona	1265	1871
Wolf Creek, Australia	675	1947
Henbury, Australia	200 imes 110	1931 (13 craters)
Boxhole, Australia	175	1937
Odessa, Texas, USA	170	1921
Waqar, Arabia	100	1932
Oesel, Estonia	100	1927





The Sun

◄ Part of a large sunspot, recorded on 15 July 2002 with the Swedish 1-m Solar Telescope on La Palma. The centre of the sunspot, known as the umbra, appears dark because strong magnetic fields there stop hot gas upwelling from the solar interior. The penumbra, surrounding the umbra, is made up of thread-like structures.

Our Star: the Sun

Because the Sun appears so glorious in our sky, some people are disinclined to believe that it is only a star; indeed, astronomers relegate it to the status of a Yellow Dwarf! Its closeness to us means that it is the only star which we can examine in detail.

Its diameter is 1,392,000 kilometres (865,000 miles), and it could engulf over a million globes the volume of the Earth, but it is very much less dense, because it is made up of incandescent gas. At the core, where the energy is being produced, the temperature may be as high as 15,000,000 degrees C; even the bright surface which we can see – the photosphere – is at a temperature of 5500 degrees C. It is here that we see the familiar sunspots and the bright regions known as faculae. Above the photosphere comes the chromosphere, a layer of much more rarefied gas, and finally the corona, which may be regarded as the Sun's outer atmosphere.

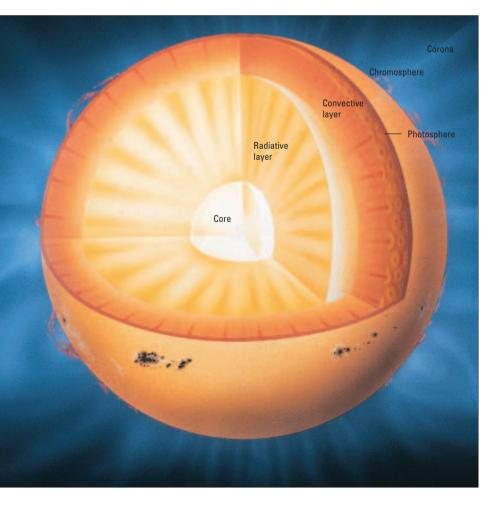
The Sun is nowhere near the centre of the Galaxy; it is around 25,000 light-years from the nucleus. It is sharing in the general rotation of the Galaxy, moving at 220 kilometres (140 miles) per second, and taking 225 million years to complete one circuit – a period often called the cosmic year; one cosmic year ago, even the dinosaurs lay in the future!

The Sun is rotating on its axis, but it does not spin in the way that a solid body would do. The rotation period at the equator is 25.4 days, but near the poles it is about 34 days. This is easy to observe by the drift of the sunspots across the disk; it takes about a fortnight for a group to cross the disk from one limb to the other.

The greatest care must be taken when observing the Sun. Looking directly at it with any telescope, or even binoculars, means focusing all the light and (worse) the heat on to the observer's eye, and total and permanent blindness will result. Even using a dark filter is unsafe; filters are apt to shatter without warning, and in any case cannot give full protection. The only sensible method is to use the telescope as a projector, and observe the Sun's disk on a screen held or fastened behind the telescope eyepiece.

We know that the Earth is approximately 4600 million years old, and the Sun is certainly older than this. A Sun made up entirely of coal, and burning furiously enough to emit as much energy as the real Sun actually does, would be reduced to ashes in only 5000 years. In fact, the Sun's energy is drawn from nuclear transformations near its core, where the temperatures and pressures are colossal. Not surprisingly, the Sun consists largely of hydrogen (over 70 per cent), and near the core the nuclei of hydrogen atoms are combining to form nuclei of the next lightest element, helium. It takes four hydrogen nuclei to make one helium nucleus; each time this happens, a little energy is released and a little mass is lost. It is this energy which keeps the Sun shining, and the mass-loss amounts to 4 million tonnes per second. Fortunately there is no cause for immediate alarm; the Sun will not change dramatically for at least a thousand million years yet.

The photosphere extends down to about 300 kilometres (190 miles), and below this comes the convection zone, which has a depth of about 200,000 kilometres (125,000 miles); here, energy is carried upwards from below by moving streams and masses of gas. Next comes the radiative zone, and finally the energy-producing core, which seems to have a diameter of around 450,000 kilometres (280,000 miles). The theoretical models seem satisfactory enough, and a major problem has recently been solved. The Sun sends out vast numbers of strange



SOLAR DATA **Distance from Earth** 149.597.893 km (92.970.000 mile or 1 astronomical unit) Mean distance from centre 25,000 light-years of Galaxy 220 km/s (140 miles/s) Velocity round centre of Galaxy **Revolution period** 225,000,000 years round centre of Galaxy max. 32' 35", mean 32' 01", min. 31' 31" Apparent diameter Density, water = 1 1.409 332.946 Mass, Earth = 1 Mass 2 x 10²⁷ tonnes Volume, Earth = 1 1,303,600 Surface gravity, Earth = 1 27.9 617.5 km/s (384 miles/s) Escape velocity Mean apparent magnitude -26.8 (600,000 Full Moons) Absolute magnitude +4.83G2 Spectrum Surface temperature 5500°C about 15,000,000°C Core temperature **Rotation period (equatorial)** 25.4 days **Diameter** (equatorial) 1,392,000 km (865,000 miles) Jupiter Farth


▼ Cross-section of the Sun showing the core, radiative zone, convective zone, photosphere, chromosphere and corona. particles called neutrinos, which are difficult to detect because they have no electrical charge. The Sun appeared to emit far fewer neutrinos than predicted but the recent discovery of their small but non-zero mass has resolved the discrepancy.

If a neutrino scores a direct hit upon an atom of chlorine, the chlorine may be changed into a form of radioactive argon. Deep in Homestake Gold Mine in South Dakota, Ray Davis and his colleagues filled a large tank with over 450,000 litres of cleaning fluid, which is rich in chlorine; every few weeks they flushed out the tank to see how much argon had been produced by neutrino hits. In fact the numbers were strikingly less than they should have been, and similar experiments elsewhere confirmed this. (It was essential to install the tank deep below the ground; otherwise the results would be affected by cosmic ray particles which, unlike neutrinos, cannot penetrate far below the Earth's surface.) Japan's Super-Kamiokande detector, 1000 metres down in the Mozumi mine, uses 50,000 tons of pure water; it too detects fewer neutrinos than had been expected.

Like all other stars, the Sun began its career by condensing out of interstellar material, and at first it was not hot enough to shine. As it shrank, under the influence of gravity, it heated up, and when the core temperature had risen to 10 million degrees nuclear reactions were triggered off; hydrogen was converted into helium, and the Sun began a long period of steady emission of energy. As we have seen, it was not initially as luminous as it is now, and the increase in power may have had disastrous results for any life which may have appeared on Venus. But at the moment the Sun changes very little; the fluctuations due to its 11-year cycle are insignificant.

However, this will not last for ever. The real crisis will come when the supply of available hydrogen begins to become exhausted. The core will shrink and heat up as different types of reactions begin; the outer layers will expand and cool. The Sun will become a red giant star, and will be at least 100 times as luminous as it is at present, so that the Earth and the other inner planets are certain to be destroyed. Subsequently the Sun will throw off its outer layers, and the core will collapse, so that the Sun becomes a very small, incredibly dense star of the type known as a white dwarf. Eventually all its light and heat will leave it, and it will become a cold, dead globe – a black dwarf.


This may sound depressing, but the crisis lies so far ahead that we need not concern ourselves with it. In our own time, at least, there is no danger from the Sun. ▼ Projecting the Sun. The only safe way to view the Sun is to project it through a telescope on to a screen. John Mason demonstrates!




▲ The Sun in the Galaxy. The Sun lies well away from the centre of the Galaxy; the distance from the centre is less than 30,000 light-years, and the Sun lies near the edge of one of the spiral arms. This picture shows the Milky Way in infra-red, as imaged by the COBE satellite.

► The Super-Kamiokande neutrino detector, Japan,

consists of an inner and an outer volume which contain 32,000 tons and 18,000 tons of pure water respectively. The outer volume is shielded against cosmic rays. The inner has 11,200 photomultiplier tubes which detect the pale blue light known as Cerenkov radiation emitted by particles moving as fast as light in water. The Super-Kamiokande came into operation in 1995.




▼ Homestake Mine, in South Dakota, site of the world's most unusual 'telescope' – a large tank of cleaning fluid (tetrachloroethylene), rich in chlorine to trap solar neutrinos. The observed flux is only about one-third as great as predicted. The same has been found by investigators in Russia, using 100 tonnes of liquid scintillator and 144 photodetectors in a mine in the Donetsk Basin, and at Kamiokande in Japan.




The Surface of the Sun

▼ *Solar rotation.* This sequence shows the giant sunspot group of 1947. After passing round the far side of the Sun, it reappeared to make a second crossing.



▲ Differential rotation. The rotation period of the photosphere increases with increasing latitude. In the idealized situation shown here, if a row of sunspots lay along the Sun's central meridian, then, after one rotation, the spots would be spread out in a curve.

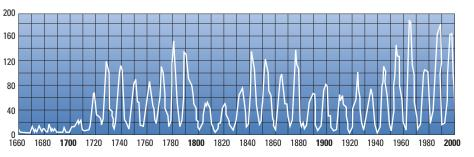




◄ The Great Sunspot of 1947 – the largest known. On April 8, it covered 18,000 million square km (7000 million square miles).

Sunspots photographed by H. J. P. Arnold.

▼ The solar cycle, 1650 to present. Not all maxima are equally energetic, and during the 'Maunder Minimum', 1645–1715, it seems that the cycle was suspended, though the records are incomplete. The vertical scale is the Zürich number, calculated from the number of groups and the number of spots.



U see a telescope to project the Sun's image, and you will see that the yellow disk is brightest at its centre and less brilliant at the edges; this is because towards the centre we are seeing into deeper and therefore hotter layers. There may be one or more darker patches which are known as sunspots. The spots are not genuinely black, but appear so because they are cooler than the surrounding regions of the photosphere.

A major spot is made up of a dark central portion or umbra, surrounded by a lighter penumbra. Sometimes the shapes are regular; sometimes they are very complex, with many umbrae contained in a single mass of penumbra. The temperature of the umbra is about 4500 degrees C, and of the penumbra 5000 degrees C (as opposed to 6000 degrees C for the surrounding unaffected photosphere), so that if a spot could be seen shining on its own, the surface brilliance would be greater than that of an arc-lamp.

Spots generally appear in groups. An 'average' twospot group begins as a pair of tiny pores at the limit of visibility. The pores develop into proper spots, growing and separating in longitude; within two weeks the group has reached its maximum length, with a fairly regular leading spot and a less regular follower, together with many smaller spots spread around in the area. A slow decline then sets in, usually leaving the leader as the last survivor. Around 75 per cent of groups fit into this pattern, but there are many variations, and single spots are also common.

Sunspots may be huge; the largest on record, that of April 1947, covered an area of over 18,000 million square kilometres (7000 million square miles) when at its largest. Obviously they are not permanent. A major group may persist for anything up to six months, though very small spots often have lifetimes of less than a couple of hours.

Spots are essentially magnetic phenomena, and there is a fairly predictable cycle of events. Maxima, with many groups on view simultaneously, occur every 11 years or so; activity then dies down, until at minimum the disk may be free of spots for many consecutive days or even weeks, after which activity starts to build up once more towards the next maximum. The cycle is not perfectly regular, but 11 years is a good average length, so that there were maxima in 1957–8, 1968–9, 1979–80, 1990–91 and 2000–2001.

The maxima are not equally energetic, and there seems to have been a long spell, between 1645 and 1715, when there were almost no spots at all, so that the cycle was suspended. This is termed the Maunder Minimum, after the British astronomer E. W. Maunder, who was one of the first to draw attention to it. Obviously the records at that time are not complete, but certainly there was a dearth of spots for reasons which are not understood. There is also evidence of earlier periods when spots were either rare or absent, and it may well be that other prolonged minima will occur in the future. Whether this has any effect upon the Earth's climate is a matter for debate, but it is true that the Maunder Minimum was a 'cold spell'; during the 1680s the River Thames froze over in most winters, and frost-fairs were held upon it.

There is a further peculiarity, first noted by the German amateur F. W. Spörer. At the start of a new cycle, the spots break out at latitudes between 30 and 45 degrees north or south of the solar equator. As the cycle progresses, new spots appear closer and closer to the equator, until at maximum the average latitude is only 15 degrees north or south. After maximum new spots become less common, but may break out at latitudes down to seven degrees. They never appear on the equator itself, and before the last spots of the old cycle die away the first spots of the new cycle appear at higher latitudes.

According to the generally accepted theory, proposed by H. Babcock in 1961, spots are due to the effects of the Sun's magnetic field lines, which run from one pole to the other just below the bright surface. The rotation period at the equator is shorter than that at higher latitudes, so that the field lines are dragged along more quickly, and magnetic 'tunnels' or flux tubes, each about 500 kilometres (300 miles) in diameter, are formed below the surface. These float upwards and break through the surface, producing pairs of spots with opposite polarities. At maximum the magnetic field lines are looped and tangled, but then rejoin to make a more stable configuration, so at the end of the cycle activity fades away and the field lines revert to their original state.

The polarities of leader and follower are reversed in the two hemispheres, and at the end of two cycles there is a complete reversal, so there are grounds for suggesting that the true length of a cycle is 22 years rather than 11.

Tracking sunspots is a fascinating pastime. A group takes slightly less than two weeks to cross the disk from one limb to the other, and after an equivalent period it will reappear at the following limb if, of course, it still exists. A spot is foreshortened when near the limb, and the penumbra of a regular spot appears broadened to the limbward side. This 'Wilson effect' indicates that the spot is a depression rather than a hump, but not all spots show it.

Many spots are associated with faculae (Latin for 'torches') which may be described as bright, cloudlike features at higher levels; they are often seen in regions where spots are about to appear, and persist for some time after the spots have died out. And even in non-spot zones, the surface is not calm. The photosphere has a granular structure; each granule is about 1000 kilometres (600 miles) in diameter with a lifetime of about eight minutes. They represent currents, and it is estimated that the surface includes about four million granules at any one time.

It would be idle to pretend that we have anything like a complete understanding of the Sun. Many problems have been solved, but we still have much to learn about our 'daytime star'.






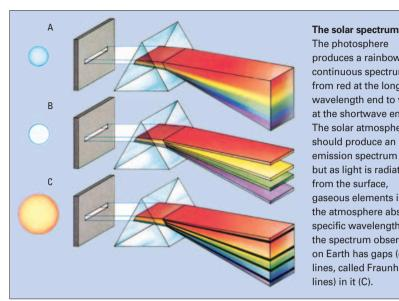


▲ The Wilson Effect. As shown in these three pictures, many spots behave as though they were hollows; the penumbra to the inward side appears broadened when the spot is foreshortened. The original observations, by Scottish astronomer A. Wilson, were made in 1769.

 Sunspots, 26 May 1990;
 I made this sketch by projection with a 12.7-cm (5-inch) refractor. Faculae are shown to the upper left.



The Solar Spectrum



The photosphere produces a rainbow or continuous spectrum from red at the long wavelength end to violet at the shortwave end (A). The solar atmosphere should produce an emission spectrum (B), but as light is radiated from the surface, gaseous elements in the atmosphere absorb specific wavelengths, so the spectrum observed on Earth has gaps (dark lines, called Fraunhofer lines) in it (C).



RATIO	OF	ELEMENTS IN THE SUN					
Element		Number of atoms,					
		the number of hydrogen atoms being taken as 1,000,000					
Helium		63,000					
Oxygen		690					
Carbon		420					
Nitrogen		87					
Silicon		45					
Magnesium		40					
Neon		37					
Iron		32					
Sulphur		16					
All others		Below 5					

▲ The Swedish 1-m Solar Telescope, on La Palma, started operation in 2002. It is the largest optical solar telescope in Europe, and the second largest in the world. Its system of adaptive optics means that it can see details on the Sun's surface as small as 70 km (43 miles).

► The Sun imaged in the light of hydrogen (H-alpha) by Don Trombino.

f we could do no more than examine the bright photosphere, and follow the changes in the spots, faculae and granules, our knowledge of the Sun would remain slender indeed. Luckily this is not the case, and we can turn to that other great astronomical instrument, the spectroscope.

Just as a telescope collects light, so a spectroscope splits it up. A beam of sunlight is made up of a mixture of colours, and a glass prism will bend or refract the various colours unequally; short wavelengths (blue and violet) are refracted most, long wavelengths (orange and red) least. The first experiments were made by Isaac Newton in 1666, but he never followed them up, perhaps because the prisms he had to use were of poor quality. In 1802 the English scientist W. H. Wollaston passed sunlight through a prism, via a slit in an opaque screen, and obtained a true solar spectrum, with red at one end through orange, vellow, green, blue and violet. Wollaston saw that the rainbow band was crossed by dark lines, but he mistakenly thought that these lines merely marked the boundaries between different colours. Twelve years later Josef Fraunhofer made a much more detailed investigation, and realized that the dark lines were permanent, keeping to the same positions and with the same intensities; he mapped 324 of them, and even today they are still often referred to as the Fraunhofer lines. In 1859, two German physicists, Gustav Kirchhoff and Robert Bunsen, interpreted them

correctly, and so laid the foundations of modern astrophysics.

An incandescent solid, liquid, or gas at high pressure, will yield a continuous spectrum, from red to violet. An incandescent gas at low pressure will produce a different spectrum, made up of isolated bright lines, each of which is characteristic of one particular element or group of elements; this is known as an emission spectrum. For example, incandescent sodium will produce a spectrum which includes two bright yellow lines; if these are seen, then sodium must be responsible, because nothing else can produce them. Many elements, such as iron, have spectra so complex that they include many thousands of lines in their unique fingerprints.

The Sun's photosphere yields a continuous spectrum. Above the photosphere lies the chromosphere, which is made up of low-pressure gas and produces an emission spectrum. Normally these lines would be bright; because they are silhouetted against the rainbow background they appear dark, but their positions and intensities are unaltered, so that there is no problem in identifying them. Two prominent dark lines in the yellow part of the band correspond exactly to the two famous lines of sodium, and therefore we can prove that there is sodium in the Sun.

It has been found that the most plentiful element in the Sun is hydrogen, which accounts for 71 per cent of the total mass; any other result would have been surprising, since in the universe as a whole the numbers of hydrogen atoms outnumber those of all the other elements combined. In the Sun, the next most plentiful element is helium, with 27 per cent. This does not leave much room for anything else, but by now most of the 92 elements known to occur in Nature have been identified in smaller quantities. Helium was actually identified in the solar spectrum before it was known on Earth; it was found by Lockyer in 1868, who named it after the Greek *helios* (Sun). Not until 1894 was it tracked down on our own world.

Many instruments of various kinds are based on the principle of the spectroscope. One such is the spectroheliograph, where two slits are used and it is possible to build up an image of the Sun in the light of one selected element only (the visual equivalent of the spectroheliograph is the spectrohelioscope). Similar results can be obtained by using special filters, which block out all the wavelengths except those which have been selected. Today, equipment of this sort is used by many amateur observers as well as professionals – and solar observation is always fascinating, if only because there is always something new to see; the Sun is always changing, and one can never tell what will happen next.

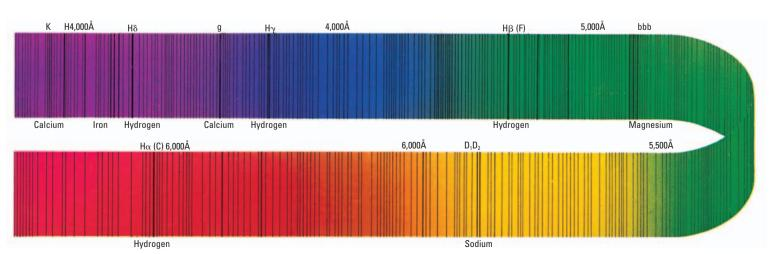


	IMPORTANT FR	
Letter	Wavelength, Å	Identification
C (H-alpha)	6563	Hydrogen
D ₁	5896 5890	Sodium
D ₂ b ₁	5183	Magnesium
b ₂	5173 5169	
b ₃ b ₄	5169	
F (H-beta)	4861	Hydrogen
G	4308	Iron
g	4227	Calcium
h (H-delta)	4102	Hydrogen
H K	3967 3933	lonized calcium

(One Ångström (Å), named in honour of the Swedish scientist Anders Ångström, is equal to one hundredmillionth part of a centimetre. The diameter of a human hair is roughly 500,000 Å. Another often-used unit is the nanometre. To convert Ångstroms into nanometres, divide by 10, so that, for instance, the wavelength of the H-alpha line is 656.3 nm.) ▲ The McMath-Pierce Solar Telescope on Kitt Peak in Arizona. The Sun's light is collected by the heliostat, a mirror at the top of the structure, and is directed down the slanted tunnel on to a curved mirror at the bottom; this in turn reflects the rays back up the tunnel to a flat mirror, which sends the rays down through a hole to the lab below.

▼ The visible spectrum

of the Sun is very complex; more than 70 elements have been identified. The photosphere produces a rainbow or continuous spectrum. The rarefied gases in the chromosphere would yield bright lines if seen on their own but against the photosphere are 'reversed' and appear dark, although their positions and intensities are unaffected.



Eclipses of the Sun

The Moon moves round the Earth; the Earth moves round the Sun. Therefore, there must be times when the three bodies line up, with the Moon in the mid position. The result is what is termed a solar eclipse, though it should more properly be called an occultation of the Sun by the Moon.

Eclipses are of three types: total, partial and annular. At a total eclipse the photosphere is completely hidden, and the sight is probably the most magnificent in all Nature. As soon as the last segment of the bright disk is covered, the Sun's atmosphere flashes into view, and the chromosphere and corona shine out, together with any prominences which happen to be present. The sky darkens sufficiently for planets and bright stars to be seen; the temperature falls sharply, and the effect is dramatic by any standards. Unfortunately, total eclipses are rare as seen from any particular locality. The Moon's shadow can only just touch the Earth, and the track of totality can never be more than 272 kilometres (169 miles) wide; moreover, the total phase cannot last more than 7 minutes 31 seconds, and is generally shorter.

To either side of the main cone of shadow the eclipse is partial, and the glorious phenomena of totality cannot be seen; many partial eclipses are not total anywhere. Finally there are annular eclipses, when the alignment is perfect but the Moon is near its greatest distance from Earth; its disk is not then large enough to cover the photosphere completely, and a ring of sunlight is left showing round the dark mass of the Moon (Latin *annulus*, a ring).

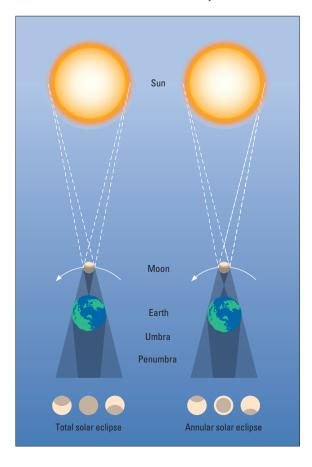
For obvious reasons, a solar eclipse can happen only when the Moon is new, and thus lies on the Sun-side of the Earth. If the lunar orbit lay in the same plane as that of the Earth, there would be an eclipse every month, but in fact the Moon's orbit is tilted at an angle of just over five degrees, so that in general the New Moon passes unseen either above or below the Sun in the sky.

The points at which the Moon's orbit cuts the ecliptic

are known as the nodes, so that to produce an eclipse the Moon must be at or very near a node. Because of the gravitational pull of the Sun, the nodes shift slowly but regularly. After a period of 18 years 11.3 days, the Earth, Sun and Moon return to almost the same relative positions, so that a solar eclipse is likely to be followed by another eclipse 18 years 11.3 days later – a period known as the Saros. It is not exact, but it was good enough for ancient peoples to predict eclipses with fair certainty. For example, the Greek philosopher Thales is said to have forecast the eclipse of 25 May 585 BC, which put an abrupt end to a battle being fought between the armies of King Alyattes of the Lydians and King Cyraxes of the Medes; the combatants were so alarmed by the sudden darkness that they made haste to conclude peace.

From any particular point on the Earth's surface, solar eclipses are less common than those of the Moon. This is because to see a solar eclipse, the observer has to be in just the right place at just the right time, whereas a lunar eclipse is visible from any location where the Moon is above the horizon. England had two total eclipses during the 20th century, those of 29 June 1927 and 11 August 1999. The track of the 1927 eclipse crossed North England, but at the 'return' at the end of the Saros (9 July 1945) the track missed England altogether, though it crossed Canada, Greenland and North Europe. The 11 August 1999 total eclipse crossed the Scilly Isles, Cornwall, South Devon and Alderney, and thence across Europe.

The main phenomena seen during totality are the chromosphere, the prominences and the corona. The chromosphere is from 2000 to 10,000 kilometres (1250 to 6250 miles) deep, with a temperature which reaches 8000 degrees C at an altitude of 1500 kilometres (950 miles) and then increases rapidly until the chromosphere merges with the corona. Prominences – once, misleadingly, called Red Flames – are masses of red, glowing hydrogen.



	Ś	SOLAR	ECLIPSI	S, 2003-	2010
Date	Туре	Dura (if total or min.	ntion r annular) sec.	% eclipsed (if partial)	Area
23 Nov 2003	т	1	57	-	Antarctic
19 Apr 2004	Р	-		74	Antarctic
14 Oct 2004	Р	-		93	Arctic
8 Apr 2005	Т	0	42	-	Pacific America, northern S. America
3 Oct 2005	A	4	32	-	Atlantic, Spain, Africa, Indian Ocean
29 Mar 2006	Т	4	07	-	W. and N. Africa, Turkey, Central Asia
22 Sep 2006	A	7	09	-	northern S. America, S. Atlantic
19 Mar 2007	Р	-		39	E. Asia
11 Sep 2007	Ρ	-		70	southern S. America, Antarctic
7 Feb 2008	А	2	12		S. Pacific, Antarctic
1 Aug 2008	Т	2	27	-	N. Canada, Greenland Siberia, China
26 Jan 2009	А	7	54	-	Indonesia, Indian Ocean
22 Jul 2009	т	6	39	-	India, China
15 Jan 2010	A	11	08	-	Central Africa, India, China Indian Ocean
11 Jul 2010	т	5	20	-	S. Pacific, Easter Island

▼ The Moon's shadow is divided like any other int

divided, like any other, into two regions, the dark central 'umbra', and the lighter 'penumbra', within which part of the Sun remains visible. A total eclipse of the Sun occurs when the Earth passes into the shadow cast by the Moon. However, the eclipse only appears total from the limited region of the Earth's surface which is covered by the umbra; from inside the penumbra the eclipse is partial. An annular eclipse occurs when the Moon is near apogee, and its shadow cone does not reach the Earth. The angular size of the Moon as seen from Earth is therefore too small to cover the Sun's disk, so that a thin ring of light remains visible around the black disk of the Moon.

Quiescent prominences may hang in the chromosphere for many weeks, but eruptive prominences show violent motion, often rising to thousands of kilometres; in some cases material is hurled away from the Sun altogether. They can be seen with the naked eye only during totality, but spectroscopic equipment now makes it possible for them to be studied at any time. By observing in hydrogen light, prominences may also be seen against the bright disk as dark filaments, sometimes termed flocculi. (Bright flocculi are due to calcium.)

Shadow bands are wavy lines seen across the Earth's surface just before and just after totality. They are due to effects in the atmosphere, and are remarkably difficult to photograph well; neither are they seen at every total eclipse.

During totality, the scene is dominated by the glorious pearly corona, which stretches outwards from the Sun in all directions; at times of spot-maxima it is reasonably symmetrical, but near spot-minimum there are long streamers. It is extremely rarefied, with a density less than one millionmillionth of that of the Earth's air at sea level. Its temperature is well over a million degrees, but this does not indicate that it sends out much heat. Scientifically, temperature is measured by the speeds at which the various atoms and molecules move around; the greater the speeds, the higher the temperature. In the corona the speeds are very high, but there are so few particles that the heat is negligible. The cause of the high temperature seems to be linked with magnetic phenomena, though it is not yet fully understood.

Eclipse photography is fascinating, but there is one point to be borne in mind. Though it is quite safe to look directly at the totally eclipsed Sun, the slightest trace of the photosphere means that the danger returns, and it is essential to remember that pointing an SLR camera at the Sun is tantamount to using a telescope. As always, the greatest care must be taken – but nobody should ever pass up the chance of seeing the splendour of a total solar eclipse. ► The partial eclipse of 21 November 1966 photographed from Sussex by Henry Brinton with a 10-cm (4-inch) reflector.

▼ *The annular eclipse* of 10 May 1994, photographed by the author from Mexico.

▼ The lovely Diamond Ring effect, seen just before and just after totality. This photograph was taken from Java on 11 June 1983 by Dr Bill Livingston.



◄ Total eclipse, 11 July 1981; photographed by Akira Fujii. The corona was magnificently displayed. The shape of the corona varies according to the state of the solar cycle; near spotmaximum it is fairly regular, while near spot-minimum long streamers extend from the equatorial regions. During totality the sky darkens and planets and bright stars may be seen. Before the Space Age, total eclipses were of the utmost importance to physicists, because there were no other opportunities to observe the outer corona.

The Sun in Action

The X-Ray Sun,

28 September 1991; imaged by the Japanese X-Ray satellite Yohkoh. This picture shows regions of different X-ray emission; there is clear evidence of coronal holes.

▼ Launch of the Japanese X-Ray satellite Yohkoh. The satellite was launched by a Japanese M-3SII-6 rocket. X-rays cannot penetrate the atmosphere, so all research has to be conducted from space.





The Sun is never calm. Even the photosphere is in a constant state of turmoil. In the chromosphere we have the prominences, some of which are violently eruptive, and there are also spicules, narrow vertical gas-jets which begin on the bright surface and soar to as much as 10,000 kilometres (over 6200 miles) into the chromosphere. They are always present, and at any one time there may be as many as a quarter of a million of them.

Even more dramatic are the flares, which usually, though not always, occur above active spot-groups; they are seldom seen in ordinary light, so that spectroscopic equipment has to be used to study them. They are short-lived, and generally last for no more than 20 minutes or so, though a few have been known to persist for several hours. They produce shock-waves in the chromosphere and the corona, and considerable quantities of material may be blown away from the Sun altogether; the temperatures may rocket to many millions of degrees. Flares are essentially magnetic phenomena, and it seems that rapid rearrangement of magnetic fields in active regions of the corona results in a sudden release of energy which accelerates and heats matter in the Sun's atmosphere. Radiations at all wavelengths are emitted, and are particularly strong in the X-ray and ultra-violet regions of the electromagnetic spectrum.

The solar wind is made up of charged particles sent out from the Sun at all times. It is made up of a plasma (that is to say, an ionized gas, made up of a mixture of electrons and the nuclei of atoms), and is responsible for repelling the ion tails of comets, making them point away from the Sun. When these charged particles reach the Earth they are responsible for the lovely displays of aurorae or polar lights – aurora borealis in the northern hemisphere, aurora australis in the southern.


The average velocity of the solar wind as it passes the Earth is 300 to 400 kilometres per second (190 to 250 miles per second); we are not sure how far it extends, but it is hoped that four of the current space probes (Pioneers 10 and 11, and Voyagers 1 and 2) will keep on transmitting until they reach the edge of the heliosphere, that is to say the region where the solar wind ceases to be detectable.

The solar wind escapes most easily through coronal holes, where the magnetic field lines are open instead of looped. In 1990 a special spacecraft, Ulysses, was launched to study the polar regions of the Sun, which have never been well known simply because from Earth, and from all previous probes, we have always seen the Sun more or less broadside-on. Ulysses had to move well out of the ecliptic plane, which it did by going first out to Jupiter and using the powerful gravitational pull of the giant planet to put it into the correct path.

Many solar probes have been launched, and have provided an immense amount of information, particularly in the X-ray and ultra-violet regions of the electromagnetic spectrum. The Solar and Heliospheric Observatory (SOHO) was launched in 1995, and stationed at a permanent vantage point 1.5 million kilometres (900,000 miles) sunward of the Earth, keeping the Sun continuously in view. It has obtained superb pictures of solar flares, as well as CMEs (Coronal Mass Ejections) in which thousands of millions of charged particles are hurled into space at speeds of around 3.5 million kilometres (2.2 million miles) per hour. CMEs are often (not always) associated with flares.

We have come a long way since William Herschel believed that the Sun might be inhabited, and we are learning more all the time, but we have to admit that we do not yet have anything like a full understanding of our own particular star. ► Active region of the Sun, imaged by the TRACE satellite on 19 July 2000. The filament seen erupting from the Sun is about 121,000 km (75,000 miles) long. It is shaped by the Sun's magnetic field.

▼ Solar prominence, imaged by the SOHO spacecraft on 14 September 1997. At lower left is a huge eruptive prominence. With such active prominences, material sometimes escapes from the Sun completely.



▼ Aurora borealis, 20 April 2002; Dominic Cantin, from I'lle d'Orléan, 35 km (22 miles) east of Québec City, Canada. A coronal mass ejection on 19 April triggered a geomagnetic storm that lasted for nearly 24 hours. The aurora was seen across northern USA, Canada and Finland.



The Stars

◄ The Southern Cross embedded in the Milky Way. The colours are natural but enhanced by the lightgathering power of a large telescope. The Coalsack and the Great Carina nebula are also well seen in this image.

Introduction to the Stars

THE GREEK ALPHABET

α	Alpha
β	Beta
γ	Gamma
δ	Delta
3	Epsilon
ζ	Zeta
η	Eta
θ	Theta
ι	lota
к	Карра
λ	Lambda
μ	Mu
ν	Nu
ξ	Xi
0	Omicron
π	Pi
9	Rho
σ	Sigma
τ	Tau
υ	Upsilon
φ	Phi
χ	Chi
ψ	Psi
ω	Omega

How many stars can you see with the naked eye on a clear, dark night? Many people will say, 'Millions', but this is quite wrong. There are roughly 5800 stars within naked-eye range. Only half these will be above the horizon at any one time, and faint stars which are low down will probably not be seen. This means that if you can see a grand total of 2500 stars, you are doing very well.

The ancients divided up the stars into groups of constellations, which were named in various ways. The Egyptians had one method, the Chinese another, and so on; the constellations we use today are those of the Greeks (admittedly with Latin names) and if we had used one of the other systems our sky-maps would look very different, though the stars themselves would be exactly the same. In fact, a constellation pattern has no real significance, because the stars are at very different distances from us, and we are dealing with nothing more than line of sight effects.

Ptolemy, last of the great astronomers of Classical times, listed 48 constellations, all of which are still given modern maps even though they have been modified in places. Some of the groups were named after mythological characters, such as Orion and Perseus; others after animals or birds, such as Cygnus (the Swan) and Ursa Major (the Great Bear), and there are a few inanimate objects, such as Triangulum (the Triangle). Other constellations have been added since, notably those in the far south of the sky which never rose above the horizon in Egypt, where Ptolemy seems to have spent the whole of his life.

Some of the new groups have modern-sounding names, such as Telescopium (the Telescope) and Octans (the Octant). During the 17th century various astronomers compiled star catalogues, usually by stealing stars from older groups. Some of the additions have survived (including Crux Australis, the Southern Cross), while others have been mercifully deleted; our maps no longer show constellations such as Globus Aerostaticus (the Balloon), Officina Typographica (the Printing Press) and Sceptrum Brandenburgicum (the Sceptre of Brandenburg). Today we recognize a total of 88 constellations. They are very unequal in size and importance, and some of them are so obscure that they seem to have little claim to separate identity. One can sympathize with Sir John Herschel, who once commented that the constellation patterns seemed to have been drawn up so as to cause the maximum possible inconvenience and confusion.

Very bright stars such as Sirius, Canopus, Betelgeux and Rigel have individual names, most of which are Arabic, but in other cases a different system is used. In 1603 Johann Bayer, a German amateur astronomer, drew up a star catalogue in which he took each constellation and gave its stars Greek letters, starting with Alpha for the brightest star and working through to Omega. This proved to be very satisfactory, and Bayer's letters are still in use, though in many cases the proper alphabetical sequence has not been followed; thus in Sagittarius (the Archer), the brightest stars are Epsilon, Sigma and Zeta, with Alpha and Beta Sagittarii very much 'also rans'. Later in the century John Flamsteed, the first Astronomer Royal, gave numbers to the stars, and these too are still in use; thus Sirius, in Canis Major (the Great Dog) is not only Alpha Canis Majoris but also 19 Canis Majoris.

The stars are divided into classes or magnitudes depending upon their apparent brilliance. The scheme works rather like a golfer's handicap, with the more brilliant performers having the lower values; thus magnitude 1 is brighter than 2, 2 brighter than 3, and so on. The faintest stars normally visible with the naked eye are of magnitude 6, though modern telescopes using electronic equipment

▲ Ursa Major (The Great Bear). This is the most famous of all the northern constellations. Seven main stars make up the 'Plough' or 'Dipper' pattern. Six of them are white; the seventh, Dubhe, is orange. ► Orion. This brilliant

constellation is crossed by the celestial equator, and can therefore be seen from every inhabited country. Its pattern is unmistakable; two of the stars (Rigel and Betelgeux) are of the first magnitude, and the remainder between $1\frac{1}{2}$ and 2. Like Ursa Major, Orion is a 'guide' to the constellations, though it is out of view for part of the year when it is close to the Sun and above the horizon only during daylight.

can reach down to at least 28. On the other end of the scale, there are few stars with zero or even negative magnitudes; Sirius is -1.46, while on the same scale the Sun would be -26.8. The scale is logarithmic, and a star of magnitude 1.0 is exactly a hundred times as bright as a star of 6.0.

Note that the apparent magnitude of a star has nothing directly to do with its real luminosity. A star may look bright either because it is very close on the cosmic scale, or because it is genuinely very large and powerful, or a combination of both. The two brightest stars are Sirius (-1.46) and Canopus (-0.73), so that Sirius is over half a magnitude the more brilliant of the two; yet Sirius is 'only' 26 times as luminous as the Sun, while the much more remote Canopus could match 15,000 Suns. Appearances can often be deceptive.

There is one curious anomaly. It is customary to refer to the 21 brightest stars as being of the first magnitude; they range from Sirius down to Regulus in Leo, whose magnitude is 1.35. Next in order comes Adhara in Canis Major; its magnitude is 1.50, but even so it is not included among the élite.

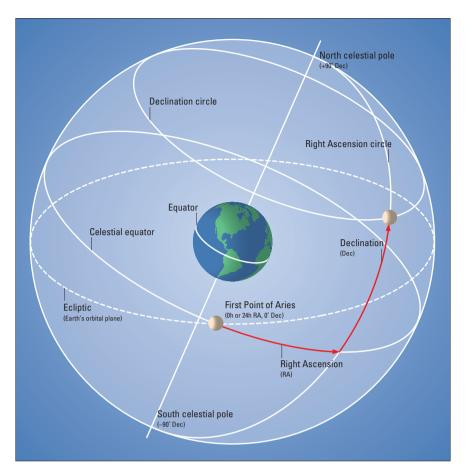
The stars are not genuinely fixed in space. They are moving about in all sorts of directions at all sorts of speeds, but they are so far away that their individual or proper motions are very slight; the result is that the constellation patterns do not change appreciably over periods of many lifetimes and they look virtually the same today as they must have done in the time of Julius Caesar or even the builders of the Pyramids. It is only our nearer neighbours, the members of the Solar System, which move about from one constellation into another. The nearest star beyond the Sun lies at a distance of 4.2 light-years, a light-year being the distance travelled by a ray of light in one year – over 9 million million kilometres (around 6 million million miles). This, of course, is why the stars appear relatively small and dim; no normal telescope will show a star as anything but a point of light. Yet some stars are huge; Betelgeux in Orion is so large that it could contain the entire orbit of the Earth round the Sun. Other stars are much smaller than the Sun, or even the Earth, but the differences in mass are not so great as might be expected, because small stars are denser than large ones. It is rather like balancing a cream puff against a lead pellet.

There is a tremendous range in luminosity. We know of stars which are more than a million times as powerful as the Sun, while others have only a tiny fraction of the Sun's power. The colours, too, are not the same; our Sun is yellow, while other stars may be bluish, white, orange or red. These differences are due to real differences in surface temperature. The hottest known stars have temperatures of up to 80,000 degrees C while the coolest are so dim that they barely shine at all.

Many stars, such as the Sun, are single. Others are double or members of multiple systems. There are stars which are variable in light; there are clusters of stars, and there are vast clouds of dust and gas which are termed nebulae. Our star system or Galaxy contains about 100,000 million stars, and beyond we come to other galaxies, so remote that their light takes millions, hundreds of millions or even thousands of millions of years to reach us. Look at these distant systems today, and you see them not as they are now, but as they used to be when the universe was young - long before the Earth or even the Sun came into existence. We now know that many stars are the centres of planetary systems, and in 2005 the light from two planets of other stars was measured by astronomers using instruments on a space telescope (the Spitzer Telescope). There is little doubt that many Earth-like planets exist. It is a sobering thought.

▼ Crux Australis, the most famous southern constellation, is shaped like a kite rather than an X. Two of the stars in the main pattern are of the first magnitude, a third $1\frac{1}{2}$ and the fourth just above 3. Two more brilliant stars, Alpha and Beta Centauri, point to it. Of the four chief stars in Crux, three are hot and bluish white: the fourth (Gamma Crucis) orange-red. Crux also includes a famous dark nebula, the Coal Sack, and the lovely Jewel Box open cluster. These three photographs (Ursa Major, Orion, Crux) were taken by the author with the same camera and exposure. The camera was not guided, so that the stars show up as very short trails.

The Celestial Sphere



▲ The celestial sphere.

For some purposes it is still convenient to assume that the sky really is solid, and that the celestial sphere is concentric with the surface of the Earth. We can then mark out the celestial poles, which are defined by the projection of the Earth's axis on to the celestial sphere; the north pole is marked closely by the bright star Polaris in Ursa Minor, but there is no bright south pole star, and the nearest candidate is the dim Sigma Octantis. Similarly, the celestial equator is the projection of the Earth's equator on to the celestial sphere; it divides the sky into two hemispheres. Declination is the angular distance of a body from the celestial equator, reckoned from the centre of the Earth (or the centre of the celestial sphere, which is the same thing); it therefore corresponds to terrestrial latitude.

Ancient peoples believed the sky to be solid, with the stars fixed on to an invisible crystal sphere. This is a convenient fiction, so let's assume that the celestial sphere really exists, making one revolution round the Earth in just less than 24 hours and carrying all the celestial bodies with it.

The north pole of the sky is simply the point on the celestial sphere which lies in the direction of the Earth's axis; it is marked within one degree by the second-magnitude star Polaris, in the Little Bear (Ursa Minor). Of course there is also a south celestial pole, but unfortunately there is no bright star anywhere near it, and we have to make do with the obscure Sigma Octantis, which is none too easy to see with the naked eye even under good conditions.

Just as the Earth's equator divides the world into two hemispheres, so the celestial equator divides the sky into two hemispheres – north and south. The celestial equator is defined as the projection of the Earth's equator on to the celestial sphere as shown in the diagram above.

To define a position on Earth, we need to know two things – one's latitude, and one's longitude. Latitude is the angular distance north or south of the equator, as measured from the centre of the globe; for example, the latitude of London is approximately 51 degrees N, that of Sydney 34 degrees S. The latitude of the north pole is 90 degrees N, that of the south pole 90 degrees S. The sky equivalent of latitude is known as declination, and is reckoned in precisely the same way; thus the declination of Betelgeux in Orion is 7 degrees 24 minutes N, that of Sirius 16 degrees 43 minutes S. (Northern values are given as + or positive, southern values as – or negative.)

All this is quite straightforward, but when we consider the celestial equivalent of longitude, matters are less simple. On Earth, longitude is defined as the angular distance of the site east or west of a particular scientific instrument, the Airy Transit Circle, in Greenwich Observatory. Greenwich was selected as the zero for longitude over a century ago, when international agreement was much easier to obtain; there were very few dissenters apart from France.

We need a 'celestial Greenwich', and there is only one obvious candidate: the vernal equinox, or First Point of Aries. To explain this, it is necessary to say something about the way in which the Sun seems to move across the sky.

Because the Earth goes round the Sun in a period of one year (just over 365 days), the Sun appears to travel right round the sky in the same period. The apparent yearly path of the Sun against the stars is known as the ecliptic, and passes through the 12 constellations of the Zodiac (plus a small part of a 13th constellation, Ophiuchus, the Serpent-bearer). The Earth's equator is tilted to the orbital plane by $23\frac{1}{2}$ degrees, and so the angle between the ecliptic and the celestial equator is also $23\frac{1}{2}$ degrees. Each year, the Sun crosses the equator twice. On or about 22 March - the date is not quite constant, owing to the vagaries of our calendar - the Sun reaches the equator, travelling from south to north; its declination is then 0 degrees, and it has reached the Vernal Equinox or First Point of Aries, which is again unmarked by any bright star. The Sun then spends six months in the northern hemisphere of the sky. About 22 September it again reaches the equator, this time moving from north to south; it has reached the autumnal equinox or First Point of Libra, and spends the next six months in the southern hemisphere.

The celestial equivalent of longitude is termed right ascension. Rather confusingly, it is measured not in degrees, but in units of time. As the Earth spins, each point in the sky must reach its highest point above the horizon once every 24 hours; this is termed culmination. The right ascension of a star is simply the time which elapses between the culmination of the First Point of Aries, and the culmination of the star. Betelgeux culminates 5 hours 53 minutes after the First Point has done so; therefore its right ascension is 5h 53m.

Oddly enough, the First Point is no longer in the constellation of Aries, the Ram; it has moved into the adjacent constellation of Pisces, the Fishes. This is because of the phenomenon of precession. The Earth is not a perfect sphere; the equator bulges out slightly. The Sun and Moon pull on this bulge, and the effect is to make the Earth's axis wobble slightly in the manner of a gyroscope which is running down and has started to topple. But whereas a gyroscope swings round in a few seconds, the Earth's axis takes 25,800 years to describe a small circle in the sky. Thousands of years ago, when the Egyptians were building their Pyramids, the north celestial pole lay not close to Polaris, but near a much fainter star, Thuban in the constellation of the Dragon; in 12,000 years' time we will have a really brilliant pole star, Vega in Lyra (the Lyre).

For the moment, let us suppose that Polaris, our present pole star, lies exactly at the pole instead of being rather less than one degree away (its exact declination is +89 degrees 15 minutes 51 seconds). To an observer standing at the North Pole of the Earth, Polaris will have an altitude of 90 degrees; in other words it will lie at the zenith or overhead point. From the Earth's equator the altitude of Polaris will be 0 degrees; it will be on the horizon, while from southern latitudes it will never be seen at all. When observed from the northern hemisphere, the altitude of Polaris is always the same as the latitude of the observer. Thus from London, latitude 51 degrees N, Polaris will be 51 degrees above the horizon. From Sydney, the altitude of the dim Sigma Octantis will be 34 degrees.

A star which never sets, but merely goes round and round the pole without dipping below the horizon, is said

► Circumpolar and

non-circumpolar stars. In this diagram Ursa Major is shown, together with Arcturus in Boötes; it is assumed that the observer's latitude is that of England. Ursa Major is so close to the north celestial pole that it never sets, but Arcturus drops below the horizon for part of its diurnal circuit. Ursa Major is therefore circumpolar from England, while Arcturus is not.

Precession. The precession circle, 47° in diameter, showing the shift in position of the north celestial pole around the pole of the ecliptic (A). In Egyptian times (c. 3000 BC) the polar point lay near Thuban or Alpha Draconis; it is now near Polaris in Ursa Minor (declination + 89° 15'); in AD 12,000 it will be near Vega. The south celestial pole describes an analogous precession circle.

to be circumpolar. To decide which stars are circumpolar and which are not, simply subtract the latitude of the observing site from 90. In the case of London, 90 - 51 = 39; it follows that any star north of declination $+39^{\circ}$ will never set, and any star south of declination -39° will never rise. Thus constellations such as Ursa Major (the Great Bear) and Cassiopeia are circumpolar from anywhere in the British Isles, but not from the southern Mediterranean.

Another useful example concerns the Southern Cross, which is as familiar to Australians and New Zealanders as the Great Bear is to Britons. The declination of Acrux, the brightest star in the Cross, is -63 degrees. 90 - 63 = 27, so that Acrux can never be seen from any part of Europe, though it does rise in Hawaii, where the latitude is 20 degrees N. To have a reasonable view of the Cross, there is no need to travel as far south as the equator.

Incidentally, it was this sort of calculation which gave an early proof that the Earth is round. Canopus, the second brightest star in the sky, has a declination of -53 degrees; therefore it can be seen from Alexandria (latitude 31 degrees N) but not from Athens (38 degrees N), where it grazes the horizon. The Greeks knew this, and realized that such a situation could arise only if the Earth is a globe rather than a flat plane. From Wellington, in New Zealand, Canopus is circumpolar, so that it can always be seen whenever the sky there is sufficiently dark and clear. ▼ Star trails. This photograph, with an exposure of two hours, shows the stars near the south celestial pole (the picture was taken from New Zealand). The pole itself is at the bottom of the picture.

Distances and Movement of the Stars

Trigonometrical

parallax. A represents the Earth in its position in January; the nearby star X. measured against the background of more remote stars, appears at X1. Six months later. by July. the Earth has moved to position B: as the Earth is 150 million km (93 million miles) from the Sun, the distance A-B is twice 150 = 300 million km (186 million miles). Star X now appears at X_2 . The angle AXS can therefore be found, and this is known as the parallax. Since the length of the baseline A-B is known, the triangle can he solved and the distance (X-S) of the star can be calculated.

▼ Proper motion of Proxima Centauri. Proxima, the nearest star beyond the Sun (4.249 light-years) has the very large proper motion of 3".75 per year. These two pictures, one taken in 1897 and the other in 1940, show the shift very clearly

(Proxima is arrowed).

t is very easy to take an attractive star picture. All you need is a camera capable of giving a time exposure. Using a reasonably fast film, open the shutter and point the camera skywards on a dark, clear night. Wait for half an hour or so – the exact timing is not important – and end the exposure. You will find that you have a picture showing the trails left by the stars as they crawl across the field of view by virtue of the Earth's rotation, and you may be lucky enough to catch a meteor or an artificial satellite. Perhaps the most rewarding effects are obtained by pointing the camera at the celestial pole.

The first successful measurement of the distance of a star was made in 1838 by the German astronomer Friedrich Bessel. His method was that of parallax; the principle was the same as that used by surveyors who want to find the distance of some inaccessible object such as a mountain top. They measure out a baseline and observe the direction of the target from its opposite ends. From this they can find the angle at the target, half of which is termed the parallax. They know the length of the baseline, and simple trigonometry will enable them to work out the distance to the target, which is what they need to know.

With the stars, a much longer baseline is needed, and Bessel chose the diameter of the Earth's orbit. A now represents the position of the Earth in January and B the position of the Earth in June, when it has moved round to the other side of its orbit; since the Earth is 150 million kilometres (93 million miles) from the Sun (S) the distance A–B is twice this, or 300 million kilometres (186 million miles). X now represents the target star, 61 Cygni in the constellation of the Swan, which Bessel calculated because he had reason to believe that it might be comparatively close. He worked out that the parallax is 0.29 of a second of arc, corresponding to a distance of 11.2 light-years.

The parallax method works well out to a few hundreds of light-years, but at greater distances the annual shifts become so small that they are swamped by unavoidable errors of observation, and we have to turn to less direct methods. What is done is to find out how luminous the star really is, using spectroscopic analysis. Once this has been found, the distance follows, provided that many complications have been taken into account – such as the absorption of light in space.

A star at a distance of 3.26 light-years would have a parallax of one second of arc, so that this distance is known as a parsec; professional astronomers generally use it in preference to the light-year. In fact, no star (apart from the Sun, of course) is within one parsec of us, and our nearest neighbour, the dim southern Proxima Centauri, has an annual parallax of 0.76 of a second of arc, corresponding to a distance of 4.249 light-years. Another term in common use is absolute magnitude, which is the apparent magnitude that a star would have if it could be viewed from a standard distance of 10 parsecs or 32.6 light-years. The absolute magnitude of the Sun is +4.8, so that from the standard distance it would be a dim naked-eye object. Sirius has an absolute magnitude of +1.4, but the absolute magnitude of Rigel in Orion is -7.1, so that if it could be seen from the standard distance it would cast strong shadows.

(*En passant*, the distances and luminosities of remote stars are rather uncertain, and different catalogues give different values. In this *Atlas*, I have followed the authoritative Cambridge catalogue. At least we may be sure that Rigel qualifies as a cosmic searchlight. Hipparcos, the 'astrometric satellite', has revised the star distances somewhat, but the general principles remain the same.)

Though the individual or proper motions of the stars are slight, because of the tremendous distances involved,

they can be measured. The 'speed record' is held by a dim red dwarf, Barnard's Star, which is 5.8 light-years away and is our nearest neighbour apart from the three members of the Alpha Centauri group; the annual proper motion is 10.27 seconds of arc, so in about 190 years it will crawl across the background by a distance equal to the apparent diameter of the Full Moon. (It has only 0.0005 the luminosity of the Sun, so is very feeble by stellar standards.)

Over sufficiently long periods, the shapes of the constellation patterns will change. For example, in the Great Bear (Ursa Major) we have the familiar seven-star pattern often called the Plough or, in America, the Big Dipper. Five of the stars are moving through space in much the same direction at much the same rate, so that presumably they had a common origin, but the other two - Alkaid and Dubhe - are moving in the opposite direction, so that in, say, 100,000 years' time the Plough pattern will have been distorted beyond all recognition. Neither are the Plough stars equally distant. Of the two 'end' stars, Mizar is 59 light-years away, Alkaid 108, so that Alkaid is very nearly as far away from Mizar as we are. There is another reminder that a constellation pattern is nothing more than a line of sight effect, and has no real significance. If we were observing from a different vantage point, Mizar and Alkaid could well be on opposite sides of the sky.

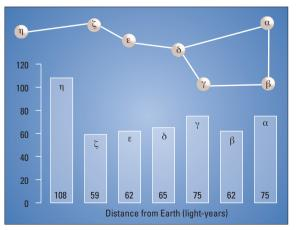
61 Cygni, the first star to have its distance measured, has an annual proper motion of over 4 seconds of arc, and it is also a wide binary, made up of two components which are gravitationally linked. That is why Bessel thought that it must be relatively close to us – and he was right.

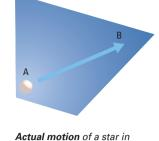
We also have to deal with the radial or towards-oraway movements of the stars, which can be worked out by using the spectroscope. As we have seen, the spectrum of the Sun is made up of a rainbow background crossed by the dark Fraunhofer lines, and this is also true of all normal stars, though the details differ widely.

If the star is approaching us, all the lines in the spectrum will be shifted over to the blue or short-wave end of the rainbow band, while if the star is receding the shift will be to the red or long-wave end (this is the Doppler shift, about which more will be said when we discuss galaxies).

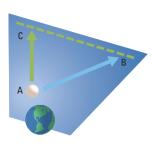
By measuring the shifts of the lines we can find out whether the star is approaching or receding; the apparent proper motion of the star in the sky is a combination of the transverse and radial motions. (Conveniently, radial velocities are listed as negative if the star is approaching, positive if it is receding.) At the moment Barnard's Star is coming towards us at 108 kilometres (67 miles) per second, but it will not continue to do so indefinitely, and I can assure you that there is absolutely no fear of an eventual collision with our planet.

► Distances of the stars in the Plough. The diagram shows the seven chief stars of the Plough, in Ursa Major, at their correct relative distances from the Earth. Alkaid, at 108 light-years, is the furthest away; Mizar, at 59 light-years, is the nearest. Therefore, Alkaid is almost as far away from Mizar as we are!

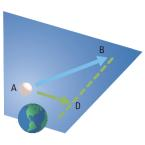




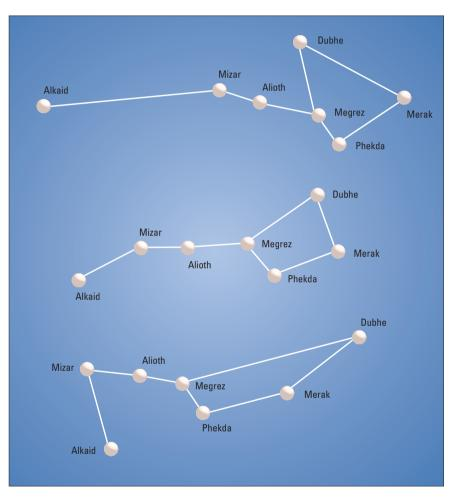
Actual motion of a star in space when observed from Earth (A–B) is a combination of radial and transverse motion against the background of distant stars.



Radial motion (A–C) is the velocity towards the Earth or away from the Earth; it is positive if the star is receding, negative if it is approaching.



Proper motion (A–D) is the transverse movement, or the motion across the sky. Barnard's Star (10".31 per year) has the greatest proper motion.



▲ Long term effect of

proper motion. The series of diagrams shows the movement of the seven main stars in Ursa Major (the Great Bear) that make up the famous pattern known as the Plough or Big Dipper. The upper diagram shows the arrangement of the stars as they were 100,000 years ago, the centre diagram gives the present appearance, and the bottom diagram shows the Bear as it will appear in 100,000 years' time.

Different Types of Stars

Ask any professional astronomer to name the most valuable scientific instrument at his or her disposal, and the reply will probably be: 'The spectroscope.' Without them our knowledge of the stars would indeed be meagre.

Since the stars are suns, it is logical to expect them to show spectra of the same type as our Sun. This is true, but there are very marked differences in detail. For example, the spectra of white stars such as Sirius are dominated by lines due to hydrogen, while the cool orange-red stars produce very complex spectra with many bands due to molecules.

Pioneering efforts were made during the 19th century to classify the stars into various spectral types. The system adopted was that drawn up at Harvard, where each type of star was given a letter according to its spectrum. In order of decreasing surface temperature, the accepted types are W, O, B, A, F, G, K, M and then R, N and S, whose surface temperatures are much the same (nowadays types R and N are often classed together as type C). In 1998 two new types, L and T, were added to accommodate very cool red stars ('brown dwarfs') of mass no more than 1/20 that of the Sun. The original scheme began A, B . . . but complications meant that the final sequence was alphabetically chaotic. There is a mnemonic to help in getting the order right: 'Wow! O, Be A Fine Girl Kiss Me Right Now Sweetie.' Each type is again subdivided; thus a star of type A5 is intermediate between A0 and F0. Our Sun is of type G2.

In 1908, the Danish astronomer Ejnar Hertzsprung drew up a diagram in which he plotted the luminosities of the stars against their spectral types (plotting absolute magnitude against surface temperature comes to the same thing). Similar work was carried out in America by Henry Norris Russell, and diagrams of this sort are now known as Hertzsprung-Russell or HR Diagrams. Their importance in astrophysics cannot be overestimated. You can see at once that most of the stars lie along a band running from the top left to the bottom right of the diagram; this makes up what is termed the Main Sequence. Our Sun is a typical Main Sequence star. To the upper right lie giants and supergiants of tremendous luminosity, while to the lower left there are the white dwarfs, which are in a different category and were not known when HR Diagrams were introduced. Note also that most of the stars belong to types B to M. The very hottest types (W and O) and the very coolest (R, N and S) are relatively rare.

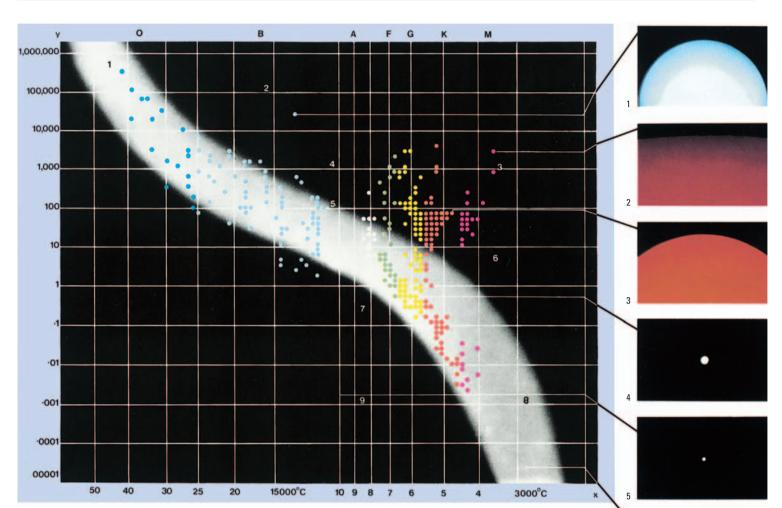
It is also obvious that the red and orange stars (conventionally, though misleadingly, referred to as 'late' type) are of two definite kinds; very powerful giants and very feeble dwarfs, with virtually no examples of intermediate luminosity. The giant-and-dwarf separation is less marked for the yellow stars, though it is still perceptible; thus Capella and the Sun are both of type G, but Capella is a giant, while the Sun is ranked as a dwarf. The distinction does not apply to the white or bluish stars, those of 'early' type.

The stars show a tremendous range in size, temperature and luminosity. The very hottest stars are of type W; they are often called Wolf–Rayet stars, after the two French astronomers who made careful studies of them over a century ago, and have surface temperatures of up to 80,000 degrees C. Their spectra show many bright emission lines, and they are unstable, with expanding shells moving outwards at up to 3000 kilometres (over 1800 miles) per second. O-type stars show both emission and dark lines, and have temperatures of up to 40,000 degrees C. At the other end of the scale we have cool red giants of types R, N and S, where surface temperatures are no more than 2600 degrees C; almost all stars of this type are variable in output.

Some supergiants are powerful by any standards; S Doradûs, in the Large Cloud of Magellan – one of the closest of the external galaxies, at a distance of 169,000 light-years – is at least a million times as luminous as the Sun, though it is too far away to be seen with the naked eye. Even more powerful is the erratic variable Eta Carinae, which may equal 6 million Suns and has a peculiar spectrum which cannot be put into any regular type. On the other hand a dim star known as MH 18, identified in 1990 by M. H. Hawkins at the Royal Observatory Edinburgh, has only 1/20,000 the luminosity of the Sun. The range in mass is not so great; the present holder of the 'heavyweight' record seems to be Plaskett's Star in Monoceros, which is a binary system with two O7-type components, each of which is about 55 times as massive as the Sun.

Direct measurements of star diameters are very difficult. The stars with the greatest apparent diameters are probably Betelgeux in Orion (at 0.044 arc second) and the red variable R Doradûs (0.057 arc second). New direct measurements are being made by a team led by John Davis, built SUSI, the Sydney University Stellar who Interferometer; this is made up of a number of relatively small telescopes working together, and can measure the width of a human hair from a distance of some 100 kilometres (over 60 miles). It has even become possible to detect surface details on a few stars. At present the largest known stars are the red supergiants KW Sagittarii (distance 9800 light-years), KY Cygni (5200 light-years) and V354 Cephei (9000 light-years), each with a diameter of 1.5 thousand million km. Fourth comes the 'Garnet Star', Mu Cephei.

▼ SUSI: the Sydney University Stellar Interferometer, set up at Narrabri in New South Wales under the direction of John Davis. (Photograph by the author, January 1994.) This is designed to measure the apparent diameters of stars, and is amazingly sensitive.



▲ HR Diagram. In this version of a typical HR diagram, the stars are plotted according to their spectral types and surface temperatures (horizontal axis, x) and their luminosities in terms of the Sun (vertical axis, y). The Main Sequence is obvious at first glance, from the hot and powerful W and O stars (1), through

Spectrum

sequence), Rare,

many metallic lines

Reddish.

Many bright lines. Divided into WN

Both bright and dark lines, Rare,

Bluish-white. Prominent lines due to helium.

White. Prominent hydrogen lines.

White or very slightly yellowish. Calcium lines very prominent.

Yellowish; weaker hydrogen lines,

Orange-red. Complicated spectra,

with many bands due to molecules.

Red; prominent bands of titanium oxide

Very cool red dwarfs ('brown dwarfs')

Orange. Strong metallic lines.

Reddish; strong carbon lines.

and zirconium oxide

(nitrogen sequence) and WC (carbon

type M (8). Also shown are the supergiants and giants (2, 3); Cepheid variables (4); RR Lyrae variables (5); subgiants (6); subdwarfs (7); and white dwarfs (9). Originally it was believed that a star began its career as a large, cool red giant, and then heated up to join the Main Sequence; it then cooled and shrank as it passed down the Main

STELLAR SPECTRA

Sequence from top left to

2 Betelgeux: type M. A red supergiant, 15,000 times as luminous as the Sun, with a greater diameter than that of the Earth's orbit. It is surrounded by a very tenuous 'shell' of potassium. 3 Aldebaran: type K. A giant star, orange in colour, not as large as Betelgeux, although it is 100 times as powerful as the Sun and

(30 million miles). 4 The Sun: type G2. A typical Main Sequence star. It is officially ranked as a dwarf, while Capella, also of type G (G8), is a giant. (Capella is not a single star, but a close binary.) 5 Sirius B: a white dwarf which has used up all its nuclear 'fuel', and has no reserves left. It is of planetary size, but is amazingly dense, and is as massive as the Sun. 6 Wolf 339: type M. A dim red dwarf, with a surface

has a diameter believed to

be at least 50 million km

temperature of 3000°C but a luminosity only 0.00002 that of the Sun. Yet its spectral type is the same as that of Betelgeux.

to the dim red dwarfs of

Туре

W

0

В

A

F

G

Κ

Μ

R

Ν

S

L and T

bottom right. This theory has been found to be completely wrong. The red giants are at an advanced stage in their evolution. 1 Rigel: type B8. A very massive and luminous star, at the upper end of the Main Sequence. It is 60.000 times as luminous as the Sun, and is white, with a temperature of more than 12,000°C.

Surface temperature, °C

up to 80,000

40,000-35,000

25,000-12,000

10.000-8000

Giants 5500-4200

Dwarfs 6000-5000

Giants 4000-3000

Dwarfs 5000-4000

7500-6000

Giants 3400

Dwarfs 3000

2600

2500

2600

<2000

ር Orionis (09.5) Spica, β Crucis

Sirius, Vega Canopus, Polaris

γ Velorum (WC7)

Example


Capella, Sun Arcturus, Aldebaran ε Eridani, τ Ceti Betelgeux, Antares Proxima Centauri T Lyrae **R** Leporis χ Cygni, R Cygni

The Lives of the Stars

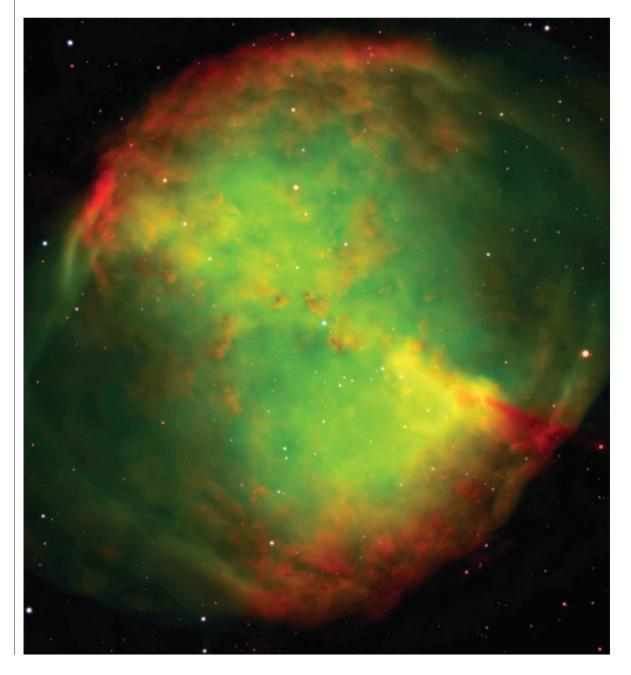
When we try to work out the life-story of a star, we are faced with the initial difficulty that we cannot – usually – see a star change its condition as we watch, just as an observer in a city street will not notice a boy changing into a man. All we can do is decide which stars are young and which are old, after which we can do our best to trace the sequence of events. Earlier theorists, through no fault of their own, picked wrong.

The mistake lay in a faulty interpretation of the HR Diagram. It was supposed that a star began as a very large, cool red giant such as Betelgeux; that it heated up and joined the Main Sequence at the upper left of the Diagram, and then slid down towards the lower right corner, cooling steadily and becoming a dim red dwarf before fading out. Certainly this would explain the giant-and-dwarf divisions, but we now know that red giants such as Betelgeux are not young at all; they are far advanced in their evolution, so that they rank as stellar old-age pensioners.

According to current theory, a star begins by condensing out of the tenuous material making up a nebula. Chance condensations lead to the appearance of non-luminous



masses called globules, many of which can be seen in nebulae because they blot out the light of stars beyond. Gravity causes the mass to shrink, and as it does so it heats up near its centre. When the temperature has risen sufficiently, the mass begins to glow and turns into a protostar.



M27 (NGC 6853) -

a planetary nebula in Vulpecula always known as the Dumbbell Nebula. It is just under 1000 lightyears away. This image was taken in October 1998 with Antu, the first unit of the VLT (Very Large Telescope) at Cerro Paranal in Chile. The Antu mirror is 8.2 metres (323 inches) in diameter.

▲ Stellar evolution. Star formation begins with a collapsing cloud of nebular material (1). In the middle of the cloud, the temperature begins to rise and stars begin to form (2). As they begin to shine, the gas associated with them is blown away and a star cluster is produced (3). This cluster is gradually disrupted and becomes a loose stellar association. The evolution of a star depends on its mass. A star of solar type joins the main sequence (4) and remains on it for a very long period. When its hydrogen 'fuel' begins to run low, it expands (5) and becomes a red giant (6). Eventually the outer layers are lost, and the result is the formation of a planetary nebula (7). The 'shell' of gas expands and is finally dissipated, leaving the core of the old star as a white dwarf (8). The white dwarf continues to shine feebly for an immense period before losing the last of its heat and becoming a cold, dead black dwarf. With a more massive star the sequence of events is much more rapid. After its main sequence period (9) the star becomes a red supergiant (10) and may explode as a supernova (11). It may end as a neutron star (12) or pulsar (13), although if its mass is even greater it may produce a black hole (14).



What happens next depends mainly upon the star's initial mass. If it is less than one-tenth that of the Sun, the core will never become hot enough for nuclear reactions to begin, and the star will simply glow feebly for a very long period before losing its energy.

If the mass is between 0.1 and 1.4 times that of the Sun, the story is very different. The star goes on shrinking, and fluctuates irregularly; it also sends out a strong stellar wind, and eventually blows away its original cocoon of dust. This is the so-called T Tauri stage, which in the case of the Sun may have lasted for around 30 million years. When the core temperature soars to 10 million degrees C, nuclear reactions are triggered; the hydrogen-intohelium process begins (known, misleadingly, as 'hydrogen burning'), and the star joins the Main Sequence. Hydrogen burning will last for around 10,000 million years, but at last the supply of hydrogen 'fuel' must run low, and the star is forced to change its structure. The core temperature becomes so high that helium starts to 'burn', producing carbon; around this active core there is a shell where hydrogen is still producing energy. The star becomes unstable, and the outer layers swell out, cooling as they do so. The star becomes a red giant.

This is as far as the nuclear process can go, because the temperature does not increase sufficiently to trigger carbon-burning. The star's outer layers are thrown off, and for a cosmically brief period – no more than about 100,000 years – we have the phenomenon of what is termed a planetary nebula. Finally, when the outer layers have dissipated in space, we are left with a white dwarf star; this is simply the original core, but now 'degenerate', so that the atoms are broken up and packed closely together with almost no waste of space. The density is amazingly high. If a spoonful of white dwarf material could be brought to Earth, it would weigh as much as a steamroller. The best-known white dwarf is the dim companion of Sirius, which is smaller than a planet such as Uranus or Neptune – but is as massive as the Sun.

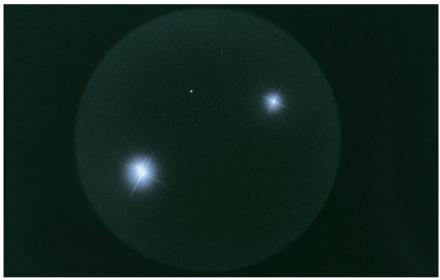
Bankrupt though it is, a white dwarf still has a high surface temperature when it is first formed; up to 100,000 degrees C in some cases, and it continues to radiate. Gradually it fades, and must end up as a cold, dead black dwarf; but at the moment no white dwarf with a surface temperature of below 3000 degrees C has been found, and it may be that the universe is not yet old enough for any black dwarfs to have been formed.

With stars of greater initial mass, everything happens at an accelerated rate. The core temperatures become so high that new reactions occur, producing heavier elements. Finally the core is made up principally of iron, which cannot 'burn' in the same way. There is a sudden collapse, followed by an explosion during which the star blows most of its material away in what is called a supernova outburst, leaving only a very small, super-dense core made up of neutrons – so dense that a thousand million tonnes of it could be crammed into an eggcup. If the mass is greater still, the star cannot even explode as a supernova; it will go on shrinking until it is pulling so powerfully that not even light can escape from it. It has produced a black hole.

We have learned a great deal about stellar evolution during the past decades, but many uncertainties remain.

Double Stars






ook at Mizar, the second star in the tail of the Great Bear, and you will see a much fainter star, Alcor, close beside it. Use a telescope, and Mizar itself is seen to be made up of two components, one rather brighter than the other. The two Mizars are genuinely associated, and make up a physically connected or binary system, while Alcor is also a member of the group even though it is a long way from the bright pair. Binary systems are very common in the Galaxy; surprisingly, they seem to be more plentiful than single stars such as the Sun.

Many double stars are within the range of small telescopes, and some pairs are even separable with the naked eye; Alcor is by no means a difficult naked-eye object when the sky is reasonably clear and dark. Yet not all doubles are true binaries. In some cases one component is simply seen more or less in front of the other, so that we are dealing with nothing more significant than a line of sight effect. Alpha Capricorni, in the Sea-Goat, is a good case of this (Map 14 in this book). The two components are of magnitudes 3.6 and 4.2 respectively, and any normalsighted person can see them separately without optical aid. The fainter member of the pair is 1600 light-years away, and over 5000 times as luminous as the Sun; the brighter component is only 117 light-years away, and a mere 75 Sun-power. There is absolutely no connection between the two. As so often happens, appearances are deceptive.

The components of a binary system move together round their common centre of gravity, much as the two bells of a dumbbell will do when twisted by the bar joining them. If the two members are equal in mass, the centre of gravity will be midway between them; if not, the centre of gravity will be displaced towards the 'heavier' star. However, the stars do not show nearly so wide a range in mass as they do in size or luminosity, so that in general the centre of gravity is not very far from the mid position. With very widely separated pairs, the orbital periods may be millions of years, so that all we can really say is that the components share a common motion in space. This is true of Alcor with respect to the Mizar pair, while the estimated period of the two bright Mizars round their common centre of gravity is of the order of

▲ ► Double stars (drawings by Paul Doherty). (Top) Mizar and Alcor, the most famous of all naked-eye doubles; telescopically Mizar itself is seen to be made up of two components. (Centre) Albireo (Beta Cygni). This is almost certainly the most beautiful coloured double in the sky; the primary (magnitude 3.1) is golden yellow, the secondary (magnitude 5.1) vivid blue. The separation is almost 35" of arc. (Right) Almaak, or Gamma Andromedae. The primary is an orange K-type star of magnitude 2.2. The companion is of magnitude 5.0, and is a white star of type A. It is a close binary with a period of 61 years, and a separation of about 0".5.



10,000 years. The real separation seems to be about 60,000 million kilometres (over 37,000 million miles).

With the Mizar group there is another complication. In 1889 E. C. Pickering, at the Harvard Observatory, examined the spectrum of the brighter component (Mizar A), and found that the spectral lines were periodically doubled. At once he realized that he was dealing with a binary whose two components were much too close to be seen separately. The revolution period is 20.5 days, and the two stars are about equal in brightness. There are times when one component is approaching us, and will show a blue shift, while the other is receding and will show a red shift; therefore the lines will be doubled. When the orbital motion is transverse, the lines will be single. Mizar A was the first-known spectroscopic binary; later it was found that both Mizar B and Alcor are also spectroscopic binaries. The eighth-magnitude star between Alcor and the bright pair is more remote, and not one of the group.

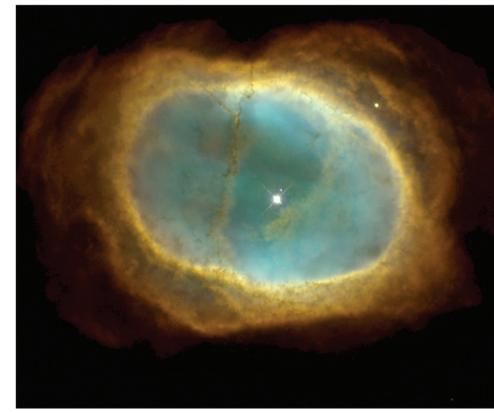
The position angle or P.A. of a double star – either a binary or an optical pair – is measured according to the angular direction of the secondary (B) from the primary (A), reckoned from 000 degrees at north round by 090 degrees at east, 180 degrees at south, and 270 degrees at west back to north. In general, it may be said that a 3-inch (7.6-cm) telescope will separate a pair 1.8 seconds of arc apart provided that the two components are equal; a 6-inch (15.2-cm) will reach down to 0.8 second of arc, and a 12-inch (30.5-cm) will reach to 0.4 second of arc.

Arich or Gamma Virginis (Map 6) is a good example of a binary which has changed its appearance over the years. The components are exactly equal at magnitude 3.5, and the orbital period is 171.4 years. Several decades ago it was very wide and easy, but it is now closing up, and by 2016 the star will appear single except with giant telescopes. This does not mean that the components are actually approaching each other, but only that we are seeing them from a less favourable angle. With Zeta Herculis (Map 9) the period is only 34 years, so that both the separation and the position angle alter quite quickly; so also with Alpha Centauri, the brighter of the two Pointers to the Southern Cross, where the period is 79.9 years. In 1995 the separation is 17.3 seconds and the P.A. is 218 degrees; by 2005 the separation will have decreased to 10.5 seconds and the P.A. will have increased to 230 degrees. (Alpha Centauri is the nearest bright star beyond the Sun. The dim red dwarf Proxima, more than a degree away from Alpha, is slightly closer to us; it has always been regarded as a member of the group, though there are suggestions that it is merely 'passing by'.)

In many cases the two components of a binary are very unequal. Sirius has its dwarf companion, only 1/10,000 as bright as the primary – though it must once have passed through the red giant stage and been much more luminous than it is now. Then there are pairs with beautiful contrasting colours; Albireo or Beta Cygni (Map 8) is a yellow star with a companion which is vivid blue, while some red supergiants, notably Antares (Map 11) and Alpha Herculis (Map 9) have companions which look greenish by contrast.

Multiple stars are also found. A famous case is that of Epsilon Lyrae, near Vega (Map 8). The two main components are of magnitude 4.7 and 5.1 respectively, and can be separated with the naked eye; a telescope shows that each is again double, so that we have a quadruple system. Theta Orionis, in the Great Nebula (Map 16), has its four main components arranged in the pattern which has led to the nickname of the Trapezium. Castor in Gemini, the senior though fainter member of the Twins (Map 17), is an easy telescopic pair; each component is a spectroscopic binary, and there is a much fainter member of the group which also is a spectroscopic binary.

It used to be thought that a binary system was formed when a rapidly spinning star broke up, but this attractive theory has now fallen from favour, and it seems much more likely that the components of a binary were formed from the same cloud of material in the same region of space, so that they have always remained gravitationally linked. If their initial masses are different they will evolve at different rates, and in some cases there may even be exchange of material between the two members of the pair. ▼ A binary star system can be seen at the centre of the planetary nebula NGC 3132 in this representative-colour image taken by the Hubble Space Telescope. The blue light surrounding the binary system is energized by the fainter of the two stars.



	SELEC	TED D	OUBLE	STAI	R S
Name	Mag.	Sep., "	P.A., °	Мар	Notes
γ Andromedae	2.3, 5.0	9.4	064	12	Yellow, blue. B is double.
ζ Aquarii	4.3, 4.5	2.0	196	14	Widening.
γ Arietis	4.8, 4.8	7.6	000	12	Very easy.
α Canum Venaticorum	2.9, 5.5	19.6	228	1	Yellow, bluish.
α Centauri	0.0, 1.2	17.3	218	20	Very easy. Period 80 years
γ Centauri	2.9, 2.9	1.2	351	20	Period 84 years.
δ Cephei	var, 7.5	41	192	3	Very easy.
α Crucis	1.4, 1.9	4.2	114	20	Third star in field.
β Cygni	3.1, 5.1	34.1	054	18	Yellow, blue.
γ Delphini	4.5, 5.5	9.3	267	18	Yellowish, bluish.
v Draconis	4.9, 4.9	62	312	2	Naked-eye pair.
θ Eridani	3.4, 4.5	8.3	090	22	Both white.
α Geminorum	1.9, 2.9	3.5	072	17	Widening.
α Herculis	var, 5.4	4.6	106	9	Red, greenish.
ζ Herculis	2.9, 5.5	1.4	261	9	Period 34 years.
εLyrae	4.7, 5.1	207	173	18	Both double.
ζLyrae	4.3, 5.9	44	149	18	Fixed, easy.
β Orionis	0.1, 6.8	9.5	202	16	Not difficult.
ς Corionis	1.9, 4.0	2.4	162	16	Split with 7.5 cm.
β Phoenicis	4.0, 4.2	1.5	324	21	Widening.
α Scorpii	1.2, 5.4	2.7	274	11	Red, greenish.
v Scorpii	4.3, 6.4	42	336	11	Both double.
θ Serpentis	4.5, 4.5	22	104	10	Very easy.
βTucanae	4.4, 4.8	27	170	21	Both double.
ς Ursae Majoris	2.3, 4.0	14.4	151	1	Naked-eye pair with Alcor
γVirginis	3.5, 3.5	2.2	277	6	Period 171 years. Closing.

Variable Stars

► RR Lyrae variables. All

have short periods and there are three main groups. In the first, the periods are about 0.5 days and the rise to maximum is sharp, followed by a slower decline; RR Lyrae is of this kind (see light-curve). Variables of the second class are similar, but

► Cepheid variables have periods of from three days to over 50 days. Their lightcurves are regular and are related to their absolute magnitudes. The light-curve shown here is for Delta Cephei, the prototype star. Delta Cephei belongs to Population I: there are also

Long-period variables.

With long-period variables, of which the prototype is Mira Ceti (light-curve shown here), neither the periods nor the maximum and minimum magnitudes are constant. For instance, Mira may at some maxima attain magnitude 2: at other

► RV Tauri variables.

The RV Tauri variables are very luminous and are characterized by lightcurves which show alternate deep and shallow minima. There are considerable irregularities: two deep minima may occur in succession, and at times

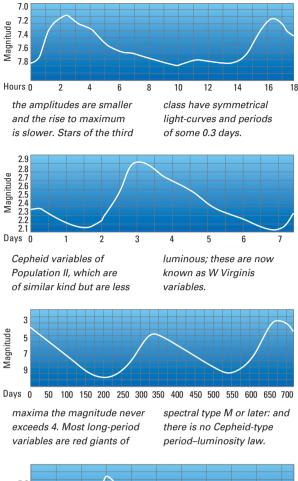
Magnitude

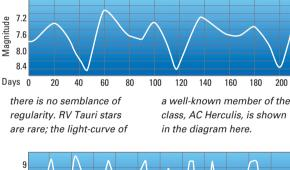
SS Cygni or U Geminorum variables.

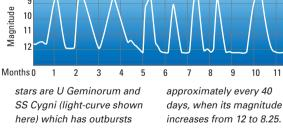
The so-called 'dwarf novae' are characterized by periodical outbursts; for most of the time they remain at minimum brightness. Outbursts may occur at fairly regular intervals or may be unpredictable. The prototype

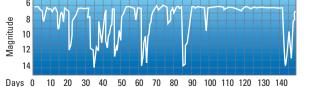
R Coronae Borealis

variables. The most striking feature of the light-curve of the typical R Coronae Borealis variable shown here is that its magnitude remains more or less constant, but then at unpredictable intervals the magnitude plunges sharply to a deep, but brief, minimum. R Coronae, for example, is normally of









around magnitude 6, but it may drop to below even magnitude 14; for long periods it may remain at its maximum. R Coronae variables are rare. Only six of them so far observed – R Coronae itself, UW Centauri, RY Sagittarii, SU Tauri and RS Telescopii - can exceed the 10th magnitude at their maximum brightness.

Variable stars are very common in the Galaxy – and, for that matter, in other galaxies too. They are of many types. Some behave in a completely predictable manner, while others are always liable to take us by surprise.

First there are the eclipsing binaries, which are not truly variable at all. The prototype is Algol or Beta Persei, which, appropriately enough, lies in the head of the mythological Gorgon, and has long been nicknamed the 'Demon Star'. Normally it shines at magnitude 2.1; but every 2.9 days it begins to fade, dropping to magnitude 3.4 in just over four hours. It remains at minimum for a mere 20 minutes, after which it brightens up again.

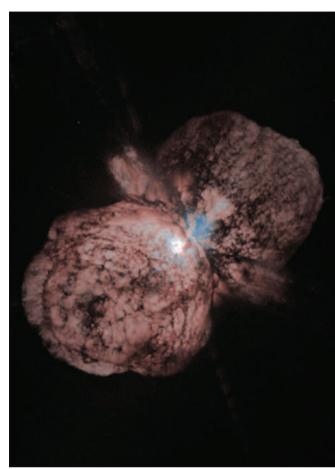
Algol is in fact a binary system. The main component (Algol A) is of type B, and is a white star 100 times as luminous as the Sun; the secondary (Algol B) is a G-type subgiant, larger than A but less massive. When B passes in front of A, part of the light is blocked out, and the magnitude falls; when A passes in front of B there is a much shallower minimum not detectable with the naked eye. The eclipses are not total, and if Algol could be observed from a different vantage point in the Galaxy there would be no variation at all

Incidentally, we have here a good example of what is called mass transfer. The G-type component was originally the more massive of the two, so that it left the Main Sequence earlier and swelled out. As it did so, its gravitational grip on its outer layers was weakened, and material was 'captured' by the companion, which is now the senior partner. The process is still going on, and radio observations show material streaming its way from B to A.

Other naked-eye Algol stars are Lambda Tauri (Map 17) and Delta Librae (Map 6). Beta Lyrae, near Vega (Map 8) is of different type. The period is almost 13 days, and there are alternate deep and shallow minima; the components are much less unequal than with Algol, and variations are always going on. Apparently the two components are almost touching each other, and each must be drawn out into the shape of an egg. Different again is Epsilon Aurigae, close to Capella (Map 18). The primary is a particularly luminous supergiant; the eclipsing secondary has never been seen, but is probably a smallish, hot star surrounded by a cloud of more or less opaque material. Eclipses occur only every 27 years; the next is due in 2011. Close beside Epsilon is Zeta Aurigae, also an eclipsing binary with a period of 972 days. Here we have a red supergiant together with a smaller, hot companion; it is when the hot star is eclipsed that we see a drop in brightness, but the amplitude is small (magnitude 3.7 to 4.2).

Pulsating stars are intrinsically variable. Much the most important are the Cepheids, named after the prototype star Delta Cephei (Map 3) in the far north of the sky. They are yellow supergiants in a fairly advanced stage of evolution, so that they have exhausted their available hydrogen and helium 'fuel' and have become unstable, swelling and shrinking. The period of pulsation is the time needed for a vibration to travel from the star's surface to the centre and back again, so that large luminous stars have longer periods than stars which are smaller and less powerful. There is a definite link between a Cepheid's period and its real luminosity - which in turn gives a clue to the distance, so that Cepheids are useful as 'standard candles', particularly since they are powerful enough to be seen over an immense range. W Virginis stars are not unlike Cepheids, but are less luminous; the brightest example is Kappa Pavonis in the southern hemisphere (Map 21). We also have RR Lyrae stars, which have short periods and small amplitude; all seem to be about 90 times as powerful as the Sun.

Symbol	Туре	Example	Notes
EA	Algol	Algol	Periods 0.2d–27y. Maximum for most of the time.
EB	Beta Lyrae	Beta Lyrae	Periods over 1 day. Less unequal components. Continuous variation.
EW	W Ursae Majoris	W UMa	Dwarfs; periods usually less than 1 day.
PULSAT	ING		
Μ	Mira	Mira	Long-period red giants. Periods 80–1000 days. Periods and amplitudes vary from cycle to cycle.
SR RV	Semi-regular RV Tauri	η Geminorum R Scuti	Red giants. Periods and amplitudes very rough. Red supergiants; alternate deep and shallow minima. Marked irregularities.
CEP	Cepheids	δ Cephei	Regular; periods 1–135 days; spectra F to K.
CW	W Virginis	и Pavonis	Population II Cepheids.
RR	RR Lyrae	RR Lyrae	Regular; short periods, 0.2–1.2 days; all of equal luminosity.
ERUPTI	VE		
GCAS	γ Cassiopeiae	γ Cassiopeiae	Shell stars: rapid rotators; small amplitudes.
IT	T Tauri	T Tauri	Very young, irregularly varying stars.
RCB	R Coronae	RCrB	Unpredictable deep minima. Large
	Borealis		amplitude. Highly luminous.
SDOR	S Doradûs	S Doradûs	Very luminous supergiants with expanding shells.
CATACL	YSMIC		
UG	U Geminorum	SS Cygni	Dwarf novae or SS Cygni.
UG2	Z Camelopardalis	Z Cam.	Dwarf novae with occasional standstill.
N	Novae	DQ Herculis	Violent outburst.
SN	Supernovae	B Cassiopeiae	Violent outburst. Type I; destruction of the white dwarf component of a binary system. Type II; collapse of a supergiant star.



Next come the longer-period Mira stars, named after Mira or Omicron Ceti, the first-discovered and brightest member of the class (Map 15). Unlike the Cepheids, the Mira stars – all of which are red giants or supergiants – are not perfectly regular; their periods vary somewhat from the mean value (332 days in the case of Mira itself) and so do the amplitudes. At some maxima Mira never becomes brighter than the fourth magnitude, while at others it has been known to reach 1.7. In general the amplitudes are large – over 10 magnitudes in the case of Chi Cygni, in the Swan (Map 8). Several Mira stars reach naked-eye visibility at maximum, but at minimum all of them fade below binocular range.

Semi-regular variables are not unlike the Mira stars, but have smaller amplitudes, and their periods are very rough. Betelgeux in Orion is the best-known example (Map 16). At times it may almost equal Rigel, while at others it is little brighter than Aldebaran in Taurus. RV Tauri stars have alternate deep and shallow minima, interspersed with spells of complete irregularity; R Scuti, in the Shield (Map 8) is the only brightish example.

Eruptive variables are unpredictable. Some, such as Gamma Cassiopeiae (Map 3), occasionally throw off shells of material; T Tauri stars are very young and have not yet joined the Main Sequence, so that they are varying irregularly. R Coronae Borealis stars remain at maximum for most of the time, but undergo sudden drops to minimum – because they accumulate clouds of soot in their atmospheres, and fade until the soot is blown away. These stars are very rare, and R Coronae itself (Map 4) is much the brightest member of the class.

Cataclysmic variables remain at minimum when at their normal brightness, but show outbursts which may be roughly periodical – as with the SS Cygni or U Geminorum stars – or else quite unexpected, as with classical novae. All these are binary systems. One component is a white dwarf, which pulls material away from its Main Sequence companion; when enough material has accumulated the situation becomes unstable, and a short-lived outburst results.

Supernovae, the most colossal outbursts known in nature, are best described separately (see pages 182–3). Mention should also be made of the unique Eta Carinae, in the Keel of the Ship (Map 19). For a time during the 19th century it was the brightest star in the sky apart from Sirius, but for over a hundred years now it has been just below naked-eye visibility; it is associated with nebulosity, and when seen through a telescope looks quite unlike a normal star. At its peak it must have been six million times as powerful as the Sun, making it the most powerful star known to us. It is highly unstable, and in the near future – cosmically speaking – it will probably explode as a supernova.

There are so many variable stars in the sky that professional astronomers cannot hope to keep track of them all, so that amateurs can do very valuable work. Accurate measurements can be made with sophisticated equipment such as photoelectric photometers, but a great deal can be done by making eye-estimates through an ordinary telescope. The procedure is to compare the variable with nearby stars of constant brightness. At least two comparison stars are needed. For example, if star A is known to be of magnitude 6.8 and star B of 7.2, and in brightness the variable is midway between them, its magnitude must be 7.0. With practice, estimates can be made to an accuracy of a tenth of a magnitude, and variable star work has now become one of the most important branches of modern amateur astronomy.

▲ Eta Carinae photographed with the Wide Field and Planetary Camera of the Hubble Space Telescope in 1996. Eta Carinae has a mass about 150 times that of the Sun, and may be the most luminous star known: it will eventually explode as a supernova. The image shows some of the material ejected during the 19th-century outburst, when for a time Eta Carinae outshone every star apart from Sirius.

Novae

O ccasionally a bright star will flare up where no star has been seen before. Naturally enough, this is known as a 'nova', from the Latin for 'new', but the name is misleading; a nova is not really new at all. What has happened is that a formerly dim star has suffered an outburst and brightened up to many thousands of times its normal state. Its glory does not last for long; in a few days, weeks, or a few months at most it will fade back into its previous obscurity.

It now seems certain that a nova is the result of an outburst in the white dwarf component of a binary system. The other member of the pair is a normal star, which has not yet evolved to the white dwarf condition, and is of relatively low density. The white dwarf has a very powerful pull, and draws material away from its companion; as time goes by, a ring or 'accretion disk' builds up around the white dwarf. As more and more material arrives in the accretion disk, the temperature rises. In the lower part

BRIGHT NOVAE, 1600-1999

The following list includes all classical novae which have reached magnitude 4.5 or brighter:

Year	Star	Discoverer r	Max. nagnitude
1670	CK Vulpeculae	Anthelm	3
1848	V841 Ophiuchi	Hind	4
1876	Q Cygni	Schmidt	3
1891	T Aurigae	Anderson	4.2
1901	GK Persei	Anderson	0.0
1912	DN Geminorum	Enebo	3.3
1918	V603 Aquilae	Bower	-1.1
1920	V476 Cygni	Denning	2.0
1925	RR Pictoris	Watson	1.1
1934	DQ Herculis	Prentice	1.2
1936	V630 Sagittarii	Okabayasi	4.5
1939	BT Monocerotis	Whipple and Wachmann	4.3
1942	CP Puppis	Dawson	0.4
1963	V533 Herculis	Dalgren and Peltier	3.2
1967	HR Delphini	Alcock	3.7
1970	FH Serpentis	Honda	4.4
1975	V1500 Cygni	Honda	1.8
1992	V1974 Cygni	Collins	4.3
1993	V705 Cassiopeiae	Kanatsu	5.4
1999	V382 Velorum	Williams and Gilmore	2.5
1999	V1994 Aquilae	Pereira	3.6


of the disk mild nuclear reactions are going on, but are 'blanketed', so to speak, by the non-reacting material above. This cannot last indefinitely; eventually the temperature builds up to such an extent that there is a violent nuclear explosion, and material is hurled outwards at speeds of up to 1500 kilometres (over 900 miles) per second. At the end of the outburst, the system reverts to its original state. Though the outburst releases a tremendous amount of energy – perhaps equivalent to a thousand million million nuclear bombs – the white dwarf loses only a tiny fraction of its mass.

Some novae may become very brilliant. GK Persei of 1901 reached magnitude 0.0; at its peak it must have been 200,000 times as luminous as the Sun, and it remained a naked-eye object for four months. As it faded, it was seen to be surrounded by nebulosity which gave every impression of expanding at a speed equal to that of light, though in fact the material had been there all the time and was merely being illuminated by the brilliance of the nova. It was only later that the actual nebulosity associated with the outburst became visible; the present magnitude of the star is about 13 - the same value as it had been before the explosion. In 1918, Nova Aquilae flared up abruptly, and outshone every star apart from Sirius; it was discovered on 8 June, and did not fade below the sixth magnitude until the following March. Spectroscopic research showed that it threw off shells of gas, and nebulosity became visible; this gradually expanded and became fainter, finally disappearing. At present, the old nova is of the 12th magnitude, and seems to be smaller but denser than the Sun.

DQ Herculis 1934 was discovered by an amateur, J. P. M. Prentice. It ranks as a 'slow nova', and was a

Nova (HR) Delphini 1967,

discovered by the English amateur George Alcock. It reached naked-eye visibility. This photograph was taken on 10 August 1967 by Commander H. R. Hatfield. The quadrilateral of Delphinus is shown; HR is the brightish star near the top of the picture. The maximum was unusually prolonged, as the light-curve shows; fading was gradual, and by 2003 the magnitude had returned to its preoutburst value of about 13.



naked-eye object for several months; it is now an eclipsing binary system with a period of only 4 hours 39 minutes. HR Delphini of 1967 was even slower, and took years to revert to its original magnitude of about 12. On the other hand V1500 Cygni of 1975 rocketed up to prominence in only a few hours, and had faded below naked-eye visibility in a few nights; it is now excessively faint.

A few stars have been known to show more than one outburst; these are known as recurrent novae. Thus the 'Blaze Star' T Coronae Borealis, in the Northern Crown (Map 4) is usually of about the tenth magnitude, but flared up to the second in 1866, and again brightened in 1946. The interval between the explosions was 80 years, and astronomers will be keeping a careful watch on it around 2026 to see if it will provide a repeat performance.

There is a definite link between novae and cataclysmic variables of the SS Cygni or U Geminorum type which are often termed dwarf novae. The exceptionally luminous and unstable P Cygni, in the Swan (Map 8) flared up to the third magnitude in 1600, and was once classed as a nova, but now seems to be a special type of variable star; for many years now its magnitude has hovered around 5, though it may well brighten again at any moment.

Novae show interesting changes in their spectra, and it is very important to start observing them as soon as possible after the start of the outburst. This is where amateurs come into their own, because they know the night sky far better than most professionals, and have a fine record of nova discovery. For example, an English schoolmaster, George Alcock, discovered five novae (as well as five comets); he used powerful binoculars, and could identify some 30,000 stars on sight, so that he could recognize a newcomer at once.

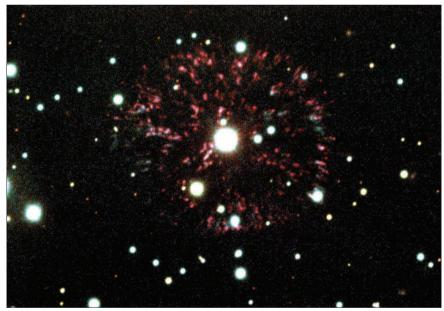
Telescopic novae are not uncommon. Most of them appear in or near the Milky Way, and enthusiastic novahunters concentrate upon these regions of the sky. One never knows when a brilliant new star may burst forth without the slightest warning.

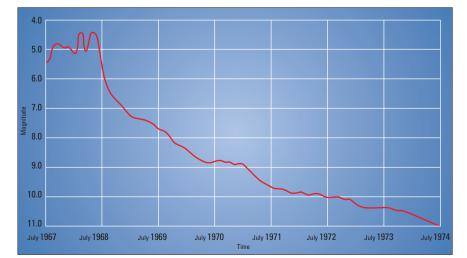
Light curve for a nova.
HR Delphini observed by

the author from discovery in 1967 to 1974.

◄ Gas shell around Nova Cygni 1992. A Hubble Space Telescope (HST) image of a rapidly ballooning bubble of gas blasted off a star. The shell surrounds Nova Cygni 1992, which erupted on 19 February 1992, and the image was taken on 31 May 1993, 467 days after the event. The shell is so young that it still contains a record of the initial conditions of the explosion.

▼ Nova GK Persei 1901. This nova rose briefly to magnitude 0.2, and subsequently declined to its pre-outburst magnitude 13. This image, taken with the WIYN telescope in 1994, shows the expanding nebulosity round the old nova.






Supernovae

S tars have long lives. Even cosmic searchlights, such as Rigel and Canopus, go on pouring out their energy for tens of millions of years before disaster overtakes them. Yet sometimes we can witness a stellar death – the literal destruction of a star. We call it a supernova.

Supernovae are not merely very brilliant novae; they come into an entirely different category, and are of two distinct classes. A Type Ia supernova is believed to be a binary system; Ib and Ic result from the collapse of single stars. In a Type Ia binary, one component (A) is initially more massive than its companion (B) and therefore evolves more quickly into the red giant stage. Material from it is pulled over to B, so that B grows in mass while A declines; eventually B becomes the more massive of the two, while A has become a white dwarf made up mainly of carbon. The situation then goes into reverse. B evolves to become a giant, and starts to lose material back to the shrunken A, with the result that the white dwarf builds up a gaseous layer made up mainly of hydrogen which it has stolen from B. However, there is a limit, once the mass of the white dwarf becomes greater than 1.4 times that of the Sun (a value known as the Chandrasekhar limit, after the Indian astronomer who first worked it out), the carbon detonates, and in a matter of a few seconds the white dwarf blows itself to pieces. There can be no return to the old state; the star has been completely destroyed. The energy released is incredible, and the luminosity may peak at at least 400,000 million times that of the Sun, greater than the combined luminosity of all the stars in an average galaxy. For some time afterwards wisps of material may be left, and can be detected because they send out radio radiation, but that is all. It is believed that each of these events has the same luminosity and so they may be used as cosmological standard candles.

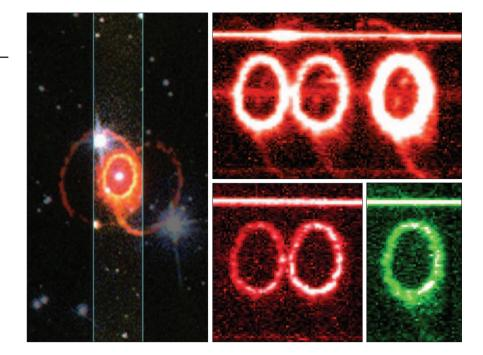
A Type II supernova is very different, and is the result of the sudden collapse of a very massive supergiant – at least eight times as massive as the Sun – which has used up its nuclear fuel, and has produced a nickel-iron core which will not 'burn'. The structure of the star has been compared with that of an onion. Outside the iron-rich core is a zone of silicon and sulphur; next comes a layer of neon and magnesium; then a layer of carbon, neon and oxygen; then a layer of helium, and finally an outer-region of hydrogen. When all energy production stops, the outer layers crash down on to the core, which collapses; the protons and electrons are forced together to make up neutrons, and a flood of neutrinos is released, travelling right through the star and escaping into space. The temperature is now 100,000 million degrees C, and there is a rebound so violent that most of the star's material



The Crab Nebula,

the remnants of the 1054 supernova. The Nebula itself was discovered by John Bevis in 1731, and independently by Messier in 1758. It is 6000 light-years away and radiates at almost all wavelengths, from the long radio waves down to the ultra-short X-rays and gamma-ravs. Its 'power-house', the pulsar or neutron star in the centre, was detected optically as a very faint, flashing object in 1969 by observers in Arizona, at the Steward Observatory. It flashes 30 times per second, and is the auickest-spinning of the 'normal' pulsars. This image, showing the central region of the Nebula, was obtained by the Hubble Space Telescope.

◄ Supernova 1987A in the Large Cloud of Magellan. This photograph was taken from South Africa when the supernova (lower right) was near its maximum brightness.



▼ Supernova in Messier 81. M81 is a spiral galaxy in Ursa Major, 8.5 million light-years away (not so very far beyond the Local Group); it is a very easy telescopic object. In 1993 a supernova flared up in it. This picture was taken by R. W. Arbour when the supernova (arrowed) was at maximum brightness.

is blown away, leaving the neutron-star so dense that at least 2,500 million tonnes of its material could be packed inside a matchbox. The peak luminosity may be around 5000 million times that of the Sun.

A neutron star is an amazing object. Its diameter may be no more than a few kilometres, but its mass will be equal to that of the Sun. The gravitational pull is very strong (objects would weigh a hundred thousand million times more on the surface of a neutron star than they would on the surface of the Earth), and so is the magnetic field. The rate of rotation is very fast, and beams of radio radiation come out from the magnetic poles, which are not coincident with the poles of rotation. If a radio beam sweeps across the Earth, we receive a pulse of radio emission; the effect may be likened to the beam of a rotating lighthouse illuminating an onlooker on the seashore. It is this which has led to some neutron stars being known as pulsars.

Many supernovae have been seen in outer galaxies, but in our own Galaxy only four have been seen during the last thousand years; all these became brilliant enough to be seen with the naked eye in broad daylight. The brightest of all was seen in 1006 in the constellation of Lupus, the Wolf (Map 20); it is not well documented, but appears to have been as bright as the quarter-moon. We know more about the supernova of 1054, in Taurus (Map 17), because it has left the gas-patch known as the Crab Nebula, which contains a pulsar spinning round 30 times a second; this is one of the few pulsars to have been optically identified with a very faint, flashing object. The Crab is 6000 light-years away, so that the outburst actually occurred before there were any astronomers capable of observing it scientifically.

The supernova of 1572, in Cassiopeia (Map 3), is known as 'Tycho's Star', because it was carefully studied by the great Danish astronomer. The distance is 6000 light-years; there is no pulsar, but radio emissions can be picked up from the wisps of gas which have been left. This is also true of the 1604 star, observed by Johannes Kepler. The radio source Cassiopeia A seems to be the remnant of a supernova which flared up in the late 17th century, but was not definitely observed because it was obscured by interstellar material near the plane of the Galaxy.

There have been two particularly notable supernovae since then. In 1885 a new star was seen in the Great Spiral in Andromeda (Map 12), which is over two million light-years away; it reached the fringe of naked-eye visibility, and is remembered as S Andromedae. Unfortunately nobody appreciated its true nature, because at that time it was not even generally believed that the so-called 'starry nebulae' were external systems.

Then, in 1987, came a flare-up in the Large Magellanic Cloud, which is the nearest of the major galaxies and is a mere 169,000 light-years away. The maximum magnitude was 2.3, so that the supernova - 1987A - was a conspicuous naked-eye object for some weeks. Surprisingly, the progenitor star - Sanduleak -69°202 - was not a red supergiant, but a blue one, and the peak luminosity was only 250 million times that of the Sun, which by supernova standards is low. It seems that the progenitor, about 20 million years old and 20 times as massive as the Sun, was previously a red supergiant; it shed its outer layers and became blue not long before the outburst happened. The ejected material spread out at 10,000 kilometres (over 6000 miles) per second, subsequently lighting up clouds of material lying between the supernova and ourselves. As yet no pulsar has been detected, but if one exists - as is very likely - it should become evident when the main debris has cleared. European astronomers lament the fact that the supernova was so far south in the sky, but at least it has been available to the Hubble Space Telescope, which has taken remarkable pictures of it.

We cannot tell when the next supernova will appear in our Galaxy; it may be tomorrow, or it may not be for many centuries. Astronomers hope that it will be soon, but at least we have learned a great deal from Supernova 1987A in the Large Magellanic Cloud.

▲ Ring round a supernova. These images from the Hubble Space Telescope show a light-year wide ring of glowing gas round the Supernova 1987A, in the Large Cloud of Magellan. The HST spectrograph viewed the entire ring system, and produced a detailed image of the ring in each of its constituent colours. Each colour represents light from a specific element: oxygen (single green ring), nitrogen and hydrogen (triple orange rings), and sulphur (double red rings). The ring formed 30,000 years before the star exploded, and so is a fossil record of the final stages of the star's existence. The light from the supernova heated the gas in the ring so that it now glows at temperatures from 5000 to 25,000°C.

Black Holes

n many ways, stellar evolution is now reasonably well understood. We know how stars are born, and how they create their energy; we know how they die – some with a whimper, others with a very pronounced bang. But when we come to consider stars of really enormous mass, we have to admit that there are still some details about which we are far from clear.

Consider a star which is too massive even to explode as a supernova. When its energy runs out, gravity will take over, and it will start to collapse. The process is remarkably rapid; there is no outburst – the star simply goes on becoming smaller and smaller, denser and denser. As it does so, the escape velocity rises, and there comes a time when the escape velocity reaches 300,000 kilometres (186,000 miles) per second. This is the speed of light, so that not even light can escape from the shrunken star – and if light cannot do so, then certainly nothing else can, because light is as fast as anything in the universe. The old star has surrounded itself with a 'forbidden area' from which absolutely nothing can escape. It has created a black hole.

For obvious reasons, we cannot see a black hole – it emits no radiation at all. Therefore, our only hope of locating such an object is by detecting its effects upon something which we can see. A typical example is Cygnus X-1, so called because it is an X-ray source; it lies near the star Eta Cygni (Map 8). The system consists of a B-type supergiant, HDE 226868, which is of the ninth magnitude. It seems to have about 30 times the mass of the Sun, with a diameter of perhaps 18 million kilometres (11.25 million miles); it is associated with an invisible secondary with 14 times the Sun's mass. The orbital period is 5.6 days as we can tell from the behaviour of the supergiant; the distance from us is 5000 light-years. What seems to be happening is that the black hole is pulling material away from the supergiant, and swallowing it up. Before this material disappears, it is whirled around the supergiant, and is so intensely heated that it gives off the X-ray radiation which we can pick up.

The size of a black hole depends upon the mass of the collapsed star. The critical radius of a non-rotating black hole is called the Schwarzschild radius, after the German astronomer who investigated the problem mathematically as long ago as 1916; the boundary around the collapsed star having this radius is termed the 'event horizon'. Once material passes over the event horizon, it is forever cut off from the rest of the universe. For a body the mass of the Sun, the Schwarzschild radius would be about 3 kilometres (1.9 miles); for a body the mass of the Earth the value would be less than a single centimetre (less than half an inch).

There is now no doubt that massive black holes exist in the centres of many galaxies, and are also the powersources of quasars. Movements of stars near the centre of


The Vela supernova

remnant from the 3.9-m (153-inch) Anglo-Australian telescope. The red, glowing filaments are due to hydrogen. The Vela pulsar was the second to be identified optically; its magnitude is 24, one of the faintest objects ever observed. Its rate of slowing down indicates that the supernova outburst occurred about 11,000 years ago. The green line across the photograph is the path of a satellite that traversed the field of view during the exposure of the greensensitive plate.

our own Galaxy show that a very massive black hole is present there.


It is hard to decide what happens inside a black hole, because beyond the event horizon all the ordinary laws of science break down, and we can really do little more than speculate. All sorts of exotic theories have been proposed. For instance, is it possible that material vanishing into a black hole can reappear at a 'white hole' elsewhere in the Galaxy, or in a completely different part of the universe? Can a black hole provide a bridge between our universe and another? Stephen Hawking has suggested that a black hole may lose energy, and finally explode, but this again is only a theory, and at present we have to confess that our understanding of black holes is very far from complete.


At least we have the satisfaction of knowing that our Sun will never produce a black hole. It is not nearly massive enough, and it will end its career much more gently, passing through the white dwarf stage and coming to its final state as a cold, dead globe.



◄ Black holes revealed in the Great Observatories Origins Deep Survey field. By comparing visible light, X-ray and infrared views, scientists have pinpointed supermassive black holes in young galaxies. Top and bottom left are combined

images from Hubble and Chandra; at right are the Spitzer Telescope's infrared views of the same portion.





▲ Impression of a black hole (Paul Doherty). Material can be drawn into the black hole, but nothing – absolutely nothing – can escape. Therefore, a black hole can only be detected by its effects upon objects which we can record.

◄ NGC 7742, a spiral galaxy imaged in 1998 with the Hubble Space Telescope. This is a Seyfert active galaxy, probably powered by a black hole at its core. The core of NGC 7742 is the large yellow 'yolk' in the centre of the image. The thick, lumpy ring round this core is an area of active star birth. The ring is about 3000 light-years from the core. Tightly wound spiral arms are visible. Surrounding the inner ring is a wispy band of material, probably the remains of a once very active stellar breeding area.

Stellar Clusters

 $S_{\rm sky.} \ {\rm Several} \ {\rm are} \ {\rm among} \ {\rm the} \ {\rm most} \ {\rm beautiful} \ {\rm objects} \ {\rm in} \ {\rm the} \ {\rm sky}. \ {\rm Several} \ {\rm are} \ {\rm easily} \ {\rm visible} \ {\rm with} \ {\rm the} \ {\rm naked} \ {\rm eye}, \ {\rm notably} \ {\rm the} \ {\rm Pleiades} \ {\rm and} \ {\rm the} \ {\rm Hyades} \ {\rm in} \ {\rm Taurus}, \ {\rm Praesepe} \ {\rm in} \ {\rm Cancer}, \ {\rm and} \ {\rm the} \ {\rm lovely} \ {\rm Jewel} \ {\rm Box} \ {\rm in} \ {\rm the} \ {\rm Southern} \ {\rm Cross}; \ {\rm many} \ {\rm are} \ {\rm within} \ {\rm the} \ {\rm range} \ {\rm objects} \ {\rm objects} \ {\rm range} \ {\rm southern} \ {\rm cross}; \ {\rm many} \ {\rm are} \ {\rm within} \ {\rm the} \ {\rm range} \ {\rm objects} \ {\rm range} \ {\rm range}$

In 1781, the French astronomer Charles Messier compiled a list of more than a hundred star clusters and nebulae – not because he was interested in them, but because he kept on confusing them with comets, in which he was very interested indeed. Ironically, it is by his catalogue that Messier is now best remembered, and we still use the numbers which he gave; thus Praesepe is M44, while the Pleiades cluster is M45. Also in use are the NGC or New General Catalogue numbers, given in a catalogue by J. L. E. Dreyer in 1888; thus Praesepe is NGC2632. The Caldwell Catalogue (C) which I compiled in 1996 seems to be coming into general use. It includes no Messier objects.

Star clusters are of two types, open and globular. Open or loose clusters may contain anything from a few dozen to a few hundred stars, and have no definite structure; they cannot persist indefinitely, as over a sufficient period of time they will be disrupted by non-cluster stars and will lose their identity. The stars in a cluster are of the same age and were formed from the same interstellar cloud, though their differing initial masses mean that they have

SELECTED STELLAR CLUSTERS

	SELECTED STELLAR CLUSTERS							
м	С	NGC	Name	Constellation	Мар	Remarks		
2	-	7089		Aquarius	14	Globular; near α and β Aquarii.		
3	-	5272		Canes Venatici	1	Globular; easy in binoculars.		
4	-	6121		Scorpius	11	Globular cluster near Antares.		
5	-	5904		Serpens	10	Fine bright globular.		
6	-	6405	Butterfly	Scorpius	11	Naked-eye open cluster.		
7	-	6475		Scorpius	11	Fine naked-eye open cluster.		
11	-	6705	Wild Duck	Scutum	8	Fan-shaped; fine open cluster.		
13	-	6205		Hercules	9	Brightest northern globular.		
15	-	7078		Pegasus	13	Fine bright globular.		
19	-	6273		Sagittarius	11	Elongated globular.		
22	-	6656		Sagittarius	11	Fine globular near λ Sagittarii.		
23	-	6494		Sagittarius	11	Bright open cluster near μ.		
34	-	1039		Perseus	12	Bright open cluster.		
35	-	2168		Gemini	17	Naked-eye open cluster; fine.		
36	-	1960		Auriga	18	Bright open cluster.		
37	-	2099		Auriga	18	Bright, rich open cluster.		
38	-	1912		Auriga	18	Fairly bright open cluster.		
41	-	2287		Canis Major	16	Naked-eye open cluster.		
44	-	2632	Praesepe	Cancer	5	Famous bright open cluster.		
45	-	-	Pleiades	Taurus	17	Brightest open cluster.		
46	-	2437		Puppis	19	Open cluster; rich; bright.		
47	-	2422		Puppis	19	Fine rich open cluster.		
48	-	2548		Hydra	7	Open cluster; not brilliant.		
53	-	5024		Coma Berenices	4	Globular, near α Comae.		
54	-	6715		Sagittarius	11	Small, bright globular.		
62	-	6266		Ophiuchus	10	Small, bright globular.		
67	-	2682		Cancer	5	Old open cluster; bright, easy.		
79	-	1904		Lepus	16	Small bright globular.		
92	-	6341		Hercules	9	Large, bright globular.		
93	-	2447		Puppis	19	Bright globular.		
-	86	6397	0.0	Ara	20	Globular; not difficult to find.		
-	102	IC 2602	θ Carinae	Carina	19	Fine open cluster, round θ .		
-	96	2516	Contouri	Carina	19	Fine open cluster, near ε.		
_	80	5139	ω Centauri	Centaurus	20	Finest of all globulars.		
	97 78	3766 6541		Centaurus Corona Australis	20 11	Open cluster, near λ.		
-			Jewel Box			Globular; binocular object.		
-	94 89	4755 6087	S Normae	Crux Australis	20 20	Fine open cluster, round x. Open cluster; binocular object.		
-	89 93	6087	Sivornae	Norma Pavo	20	Open cluster; binocular object. Bright globular.		
_	93 14	869/884	Sword-Handle	Pavo Perseus	12	Naked-eye double open cluster.		
_	41	-	Hyades	Taurus	12	Round Aldebaran.		
	4 I 95	- 6025	riyaues	Triangulum Australe	20	Bright globular, near β .		
_	95 95	IC 2391	o Velorum	Vela	19	Naked-eye open cluster, round o.		
_	- 55	2547		Vela	19	Naked-eye open cluster, near x.		
_		234/		Veid	10	Nakeu-eye open cluster, near %.		

▲ The Pleiades Cluster.

The 'Seven Sisters' in Taurus; the most famous of all open clusters. Most of the leading Pleiads are hot and bluish white, indicating that the cluster is relatively young; there is also associated nebulosity, not difficult to photograph but very hard to see visually. The cluster is not more than 50 million years old. evolved at different rates. Globular clusters are huge symmetrical systems containing up to a million stars.

The most famous open clusters are the Pleiades and the Hyades, both in Taurus (Map 17). The Pleiades are very conspicuous, and have been known since early times (they are mentioned in the Odyssey and in the Bible), and on a clear night anyone with normal eyesight can make out at least seven individual stars - hence the popular nickname of the Seven Sisters. Keen-eyed people can see more (the record is said to be 19), and binoculars show many more, while the total membership of the cluster is around 400. Alcyone or Eta Tauri, the brightest member of the cluster, is of the third magnitude. The Hyades are more scattered, and are overpowered by the brilliant orange light of Aldebaran, which is not a true member of the cluster at all, but simply happens to lie about midway between the Hyades and ourselves. The Hyades were not listed by Messier, presumably because there is not the slightest chance of confusing them with a comet.

Another open cluster easily visible with the naked eye is Praesepe in Cancer (Map 5), nicknamed the Beehive or the Manger; binoculars give an excellent view. It is much older than the Pleiades cluster. Also in Cancer we find M67, which is on the fringe of naked-eye visibility; it is probably the oldest known cluster of its type, and is well away from the main plane of the Galaxy, so that it moves in a sparsely populated region and is not badly disrupted by the gravitational pull of non-cluster stars. In Perseus there is the double cluster of the Sword-Handle, and in the far south there is the Jewel Box, round Kappa Crucis, which has stars of contrasting colours – including one prominent red giant. Telescopic clusters are common enough and dozens are with the range of a small telescope.


Globular clusters lie round the edge of the main Galaxy; over 100 are known, but all are very remote. Messier listed 28 of them. The two brightest are so far south that they never rise over Europe. Omega Centauri (Map 20) is truly magnificent and is prominent even though it is about 17,000 light-years away. The condensed core is about 100 light-years across, and in it the stars are so closely packed that they are not easy to see individually. 47 Tucanae, also in the far south (Map 21), rivals Omega Centauri; by sheer chance it is almost silhouetted against the Small Cloud of Magellan, but the Small Cloud is an external system far beyond our Galaxy, while 47 Tucanae is about the same distance from us as Omega Centauri. The brightest globular in the northern sky is M13 in Hercules (Map 9), which is just visible with the naked eye.

Globular clusters are very old, so that their leading stars are red giants or supergiants; there is virtually no nebulosity left in them, so that star formation has ceased. They are rich in short-period variables, and this is how their distances were first measured, by Harlow Shapley in 1918. By observing the ways in which the stars behaved, he could find their real luminosities, and hence the distances of the globular clusters in which they lay. Shapley also found that the globulars are not distributed evenly all over the sky; there are more in the south than in the north, particularly towards the constellation of Sagittarius. This is because the Sun lies well away from the centre of the Galaxy, so that we are having what may be called a lop-sided view.

Surprisingly, some hot blue giants are also found in globular clusters and are known as blue stragglers. Logically they ought not to be there, because high-mass stars of this age should long since have left the Main Sequence. What seems to happen is that because stars near the core of the cluster are so close together, relatively speaking, they may 'capture' each other and form binary systems. The less massive member of the new pair will then draw material away from the more evolved, less dense companion, and will heat up, becoming blue again; in a direct collision, two stars will merge. In this case the resulting stars would be of greater than average mass, and would tend to collect near the centre of the cluster, which is precisely what we find.

If there are any inhabited planets moving round stars near the core of a globular cluster, local astronomers will have a very curious sort of sky. There will be many stars brilliant enough to cast shadows; moreover, many of these stars will be red. An astronomer there will be able to examine many stars from relatively close range, but will be unable to learn a great deal about the outer universe.

▼ NGC 1818, star cluster in the Large Magellanic Cloud, 170,000 light-years away. The cluster is young - age about 40 million years – and is the site of vigorous star formation. The cluster contains over 20.000 stars. The circled star is a young White Dwarf, which has only recently formed from a Red Giant. The progenitor star was between seven and eight times as massive as the Sun. Photo taken in December 1995 with the Hubble Space Telescope.



Nebulae

When Messier published his catalogue, in 1781, he included nebulae of two types – those which looked as though they were gaseous, and those which gave every impression of being made up of stars. William Herschel was among the first to recognize a definite difference between the two classes, and in 1791 he said of the Orion Nebula: 'Our judgement, I venture to say, will be that the nebulosity is not of a starry nature.'

Proof came in 1864, when Sir William Huggins, the pioneer English astronomical spectroscopist, found that the spectra of bright nebulae were of the emission type, while the starry objects, such as M31 in Andromeda, showed the familiar absorption lines. But there are also two other classes of objects which have to be considered. In particular M1, the first entry in Messier's list, was



proved to be a supernova remnant – the wreck of the star seen by the Chinese in 1054; its nickname of the Crab was bestowed on it by the Earl of Rosse when he looked at it with his great 183-centimetre (72-inch) telescope in the mid-19th century. Another supernova remnant is the Gum Nebula in Vela (Map 19), named after the Australian astronomer Colin Gum; in this case the supernova blazed forth in prehistoric times, and must have been exceptionally brilliant back then.

Planetary nebulae have nothing to do with planets, and are not true nebulae; they are old, highly evolved stars which have thrown off their outer layers. The discarded shells shine because of the ultra-violet radiation emitted by the central star, which is extremely hot (with a surface temperature which may reach 400,000 degrees C) and is well on its way to becoming a white dwarf. All planetary nebulae are expanding, and on the cosmic timescale the planetary nebula stage is very brief. The best-known member of the class is M57, the Ring Nebula in Lyra (Map 8), which is easy to locate between the naked-eye stars Beta and Gamma Lyrae; telescopically it looks like a tiny, luminous cycle tyre, with a dim central star (although very recent research suggests that it may really be in the form of a double lobe rather than a ring). Other planetary nebulae are less regular; M27, the Dumbbell Nebula in Vulpecula (Map 8), earns its nickname, while the rather faint M97, in Ursa Major (Map 1), is called the Owl because the positions of two embedded stars do give a slight impression of the eyes in an owl's face.

True nebulae consist mainly of hydrogen, together with what may be termed 'dust'. They shine because of stars in or very near them. Sometimes their light is due to pure reflection, as with the nebulosity in the Pleiades, but in other cases very hot stars make the nebulosity emit a certain amount of luminosity on its own account, making up what are termed HII regions. Such is the Great Nebula M42, in Orion's Sword (Map 16), where the illuminating

► Hen 1357, as imaged by the Hubble Space Telescope. It is about 18,000 light-years away, and lies in Ara (it was the 1357th object in a list of unusual stars compiled by Karl Henize). Previous ground-based observations indicate that over the past few decades Hen 1357 has changed from being an ordinary hot star to an object with the characteristics of a planetary nebula. Only the HST can show it in detail. The image also shows a companion star (at about 10 o'clock) within the nebula.

▲ M17, the Omega Nebula in Sagittarius: John Fletcher,

25-cm (10-inch) reflector. The Nebula is almost 6000 light-years away, but is an easy telescopic object. It has also been nicknamed the Swan or Horseshoe Nebula.

► M42, the Orion Nebula: Commander H. R. Hatfield, 30-cm (12-inch) reflector. The Trapezium (Theta Orionis) appears near the centre of the picture, and the bright and dark nebulosity is well shown. Exposure, 10 minutes. stars are the members of the multiple Theta Orionis, the Trapezium. The Orion Nebula is about 30 light-years across, and is 1500 light-years away; if one could take a 2.5-centimetre (1-inch) diameter core sample right through it, the total weight of material collected would just about counter-balance a small coin (about 3.5 grams). Yet the Orion Nebula is a stellar birthplace, where fresh stars are being formed from the nebular material. It contains very young T Tauri-type stars, which have not yet reached the Main Sequence and are varying irregularly; there are also immensely powerful stars which we can never see, but which we can detect because their infra-red radiation is not blocked by dust. Such is the Becklin-Neugebauer Object (BN), which is highly luminous, but which will not last for long enough to 'bore a hole' in the nebulosity so that its light could escape. In fact, M42 is only a very small portion of a huge molecular cloud which covers almost the whole of Orion.

Other nebulae are within the range of small telescopes. For instance, in Sagittarius we have the Lagoon Nebula, which is easy to see with binoculars, and the Trifid Nebula, which shows dark lanes of obscuring material (Map 11). The North America Nebula, in Cygnus (Map 8) really does give the impression of the shape of the North American continent. It is dimly visible with the naked eye in the guise of a slightly brighter portion of the Milky Way, and powerful binoculars bring out its shape. It is nearly 50 light-years in diameter; much of its illumination seems to be due to Deneb, which is one of our cosmic searchlights and is at least 250,000 times as luminous as the Sun. Some nebulae are colossal; the Tarantula Nebula round 30 Doradûs, in the Large Cloud of Magellan, would cast shadows if it were as close to us as M42 rather than being a full 169,000 light-years away. Other nebulae are associated with variable stars, so that their aspect changes; such are the nebulae associated with T Tauri, R Monocerotis and R Coronae Australis.

If nebulosity is not illuminated by a suitable star it will not shine, and will be detectable only because it contains enough dust to blot out the light of objects beyond. (It is not 'a hole in the heavens', as William Herschel once suggested.) The best example is the Coal Sack in the Southern Cross (Map 20), near Alpha and Beta Crucis, which produces a starless area easily detectable with the naked eye. Other dark nebulae are smaller, such as the Horse's Head near Zeta Orionis (Map 16), and there are dark rifts in the Milky Way, notably in Cygnus.


There is no difference between a dark nebula and a bright one, except for the lack of illumination. For all we know, there may be a suitable star on the far side of the Coal Sack, so that if we could see the Sack from a different vantage point it would appear bright.

▼ The Flame Nebula

(NGC 2024): emission nebula in Orion. It is split into two parts by a dark line of obscuring dust. The nebula is seen here in a photograph by Gordon Rogers, using a 16-inch reflector.

SELECTED NEBULAE							
м	С	NGC	Name	Constellation	Мар	Remarks	
1	-	1952	Crab Nebula	Taurus	17	Supernova remnant.	
8	-	6253	Lagoon Nebula	Sagittarius	11	Easy in binoculars.	
16	-	6611	Eagle Nebula	Serpens	10	Nebula and cluster.	
17	-	6618	Omega Nebula	Sagittarius	11	Omega or Horseshoe.	
20	-	6514	Trifid Nebula	Sagittarius	11	Nebula with dark lanes.	
27	-	6853	Dumbbell Nebula	Vulpecula	8	Bright planetary.	
42	-	1976	Sword of Orion	Orion	16	Great Nebula.	
57	-	6720	Ring Nebula	Lyra	8	Bright planetary.	
97	-	3587	Owl Nebula	Ursa Major	1	Planetary. Elusive!	
-	55	7009	Saturn Nebula	Aquarius	14	Planetary.	
-	63	7293	Helix Nebula	Aquarius	14	Bright planetary.	
-	31	IC405	Flaming Star Nebula	Auriga	18	Round AE Aurigae.	
-	92	3372	Keyhole Nebula	Carina	19	Round Eta Carinae.	
-	11	7635	Bubble Nebula	Cassiopeia	3	Faint.	
-	68	6729	R Coronae Aust. Nebula	Corona Australis	11	Variable nebula.	
-	27	6888	Crescent Nebula	Cygnus	8	Not bright.	
-	33/4	6960/92	Veil Nebula	Cygnus	8	Supernova remnant.	
-	20	7000	North America Nebula	Cygnus	8	Binocular object.	
-	103	2070	Tarantula Nebula	Dorado	22	In Large Magellanic Cloud round 30 Doradûs.	
-	39	2392	Eskimo Nebula	Gemini	17	Planetary; faint.	
-	49	2237/9	Rosette Nebula	Monoceros	16	Surrounds cluster NGC2244.	
-	-	2261	R Monocerotis Nebula	Monoceros	16	Variable. Round R.	
-	-	2264	Cone Nebula	Monoceros	16	Variable. Round S.	
-	-	1499	California Nebula	Perseus	12	Large but not bright.	
-	69	6302	Bug Nebula	Scorpius	11	Planetary; faint.	
-	46	1554/5	Hind's Variable Nebula	Taurus	17	Variable; round T Tauri.	
-	-	-	Gum Nebula	Vela	19	Supernova remnant.	
-	99	-	Coal Sack	Crux	20	Dark nebula.	

Views from the Very Large Telescope




Much the most powerful telescope now in existence is the VLT or Very Large Telescope, at Cerro Paranal in the Atacama Desert of Chile (latitude 24°38S, longitude 70°24W). To be precise the VLT consists of four 8-metre mirrors (Antu, Kueyen, Melipal and Yepun) working together – equivalent to a single 16-metre (630-inch) telescope. Yepun, the last mirror, was completed in 2000. The images obtainable are spectacular by any standards, and surpass anything previously achieved.

Cerro Paranal is also the best possible observing site on the Earth's surface; the altitude is 2635 metres (8645 feet), rainfall is negligible and the percentage of clear nights is very high. Moreover there is practically no problem with light pollution.

The Butterfly Nebula:


NGC 6302 (Antu mirror, VLT, 1998). This is a planetary nebula, only a few thousand years old, 2000 light-years away; its magnitude is 12.8, and it lies between the stars Lambda and Mu Scorpii. As the central star of a binary system aged, it threw off its outer envelopes of gas in a strong stellar wind. The remaining stellar core is so hot that it ionizes the previously ejected gas, making it glow. The nebula will shine for a few thousand years, after which the star will fade and become a white dwarf.



► A Bok globule. This image was obtained by the Antu mirror of the VLT in 2001. It shows a dark cloud, Barnard 68 (B68); this is one of the Bok Globules, named for the Dutch astronomer Bart J. Bok, who first suggested their existence. A Bok Globule is the precursor of a star. In time it collapses, the interior temperature rises. and when the temperature is high enough the fledgling star begins to shine. B68 is in the pre-collapse stage, it is 410 light-years away, and its size is around 12,500 astronomical units (2 million million km or 1.2 million miles), comparable with that of the Sun's Oort Cloud. The temperature is -257 degrees C; the total mass of the cloud is about twice that of the Sun. The pressure at the boundary is 40,000 million million times less than that of the Earth's air at sea level.







▲ The Globular Cluster Messier 4, near Antares in Scorpius; 7500 light-years away. The image above right was taken with the 0.9 m telescope at Kitt Peak National Observatory. The central region of the cluster is shown in the image (above left) taken with the Antu mirror of the VLT in 2003.

◄ The Crab Nebula, as imaged by the Kueyen mirror of the VLT in 1999. The blue light is mainly emitted by high-energy electrons, which are ejected by the neutron star at the nebula's centre. Green light is produced by hydrogen.



The Universe

The Structure of the Universe

ook up into the sky on any dark, clear night, and you will see the glorious band of the Milky Way, stretching from one horizon to the other. It must have been known since the dawn of human history, and there are many legends about it, but it was not until 1610 that Galileo, using his primitive telescope, found that it is made up of stars so many of them that to count each one would be impossible. They look so close together that they seem in imminent danger of colliding, but, as so often in astronomy, appearances are deceptive; the stars in the Milky Way are no more crowded than in other parts of space. We are dealing with a line of sight effect, because the star system or Galaxy in which we live is flattened. Its shape has been likened to that of a double-convex lens or, less romantically, two fried eggs clapped together back to back. But does it make up the whole of the universe?

When Messier drew up his catalogue of nebulous objects, he included nebulae of two different types; those which were fairly obviously gaseous (such as M42 in Orion's Sword) and those which were starry (such as M31 in Andromeda, which is dimly visible with the naked eye). In 1845 the Earl of Rosse, using his great 183-cm (72-inch) reflector at Birr Castle in Ireland, found that many of the starry nebulae are spiral in form, so that they look like Catherine wheels, and it was suggested that they were outer systems ranking as galaxies in their own right (in fact William Herschel had considered this possibility

much earlier). The main problem was that whatever their nature, the spirals were too far away to show measurable parallax shifts, so that their distances were very hard even to estimate. As recently as 1920 Harlow Shapley, who had been the first man to make a good estimate of the size of our Galaxy, was still maintaining that the spirals were minor and relatively unimportant features.

It was left to Edwin Hubble to provide an answer. In 1923 he used the Hooker telescope at Mount Wilson, then much the most powerful in the world, to detect Cepheid variables in some of the spirals, including M31. He measured their periods, and worked out their distances. The results were quite clear-cut: the Cepheids, and hence the systems in which they lay, were much too remote to be members of our Galaxy, so that they could only be external systems.

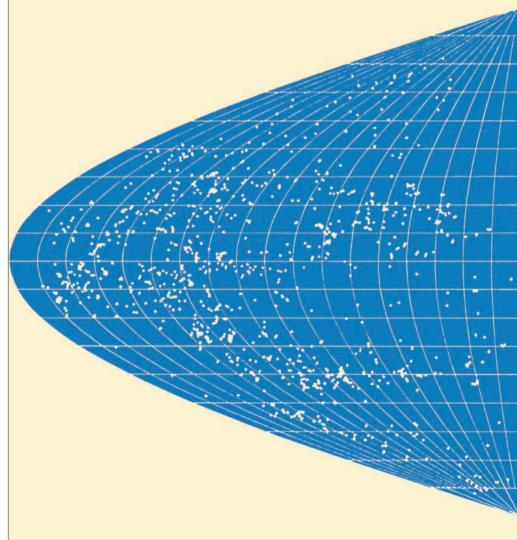
Hubble's first estimate of the distance of M31, the nearest of the large spirals, was 900,000 light-years, later reduced to 750,000 light-years. This later proved to be an underestimate. In 1952 Walter Baade, using the then-new Palomar reflector, showed that there are two types of Cepheids, and that one type is much more luminous than the other; the variables used by Hubble were twice as powerful as he had thought, and therefore much more distant. We now know that M31 is over two million light-years away, though even so it is one of the very closest of the outer galaxies.

▼ M31, the Andromeda spiral, as seen by the 0.9-metre (36-inch) telescope at the Kitt Peak National Observatory. This is the nearest of the really large galaxies; it lies at an unfavourable angle to us, so that the full beauty of the spiral is lost. It is considerably larger than our Galaxy.



This map of the sky


in supergalactic coordinates shows the distribution of over 4000 galaxies with an apparent diameter greater than one arc minute. The concentration of galaxies along the supergalactic equator, particularly in the north (right half), is evident, as is the clustering of galaxies on many different scales, from small groups, such as the Local Group, to large clusters, such as the Virgo Cluster near longitude 100–110°, slightly south of the equator.

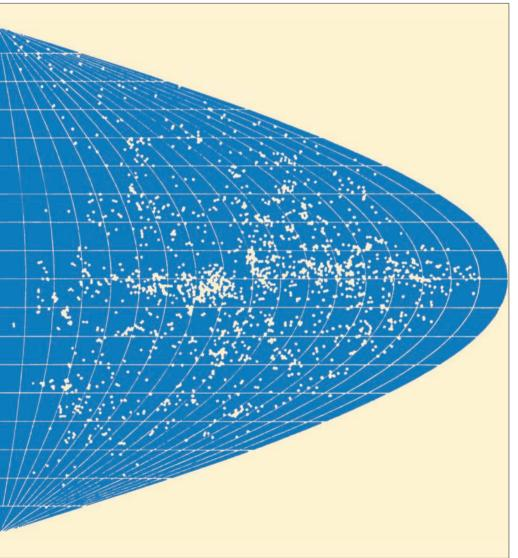


During his work with the Mount Wilson reflector, Hubble also made careful studies of the combined spectra of the galaxies. These spectra are the result of the combined spectra of millions of stars, and are bound to be something of a jumble, but the main absorption lines can be made out, and their Doppler shifts can be measured. Hubble confirmed earlier work, at the Lowell Observatory in Arizona, showing that all galaxies apart from a few which are very close to us (now known to make up what we call the Local Group) showed red shifts, indicating that they are moving away from us. Moreover, the further away they are, the faster they are receding. The entire universe is expanding. This does not mean that we are in a privileged position; every group of galaxies is racing away from every other group.

By now we can observe systems which are thousands of millions of light-years away, so that we are seeing them as they used to be thousands of millions of years ago – long before the Earth or the Sun existed. Once we look beyond the Solar System, our view of the universe is bound to be very out of date.

People used to believe that the Earth was allimportant, and lay in the exact centre of the universe with everything else moving round it. We now know better. The Earth, the Sun, even the Galaxy are very insignificant in the universe as a whole. Indeed, the more we find out, the less important we seem to be.



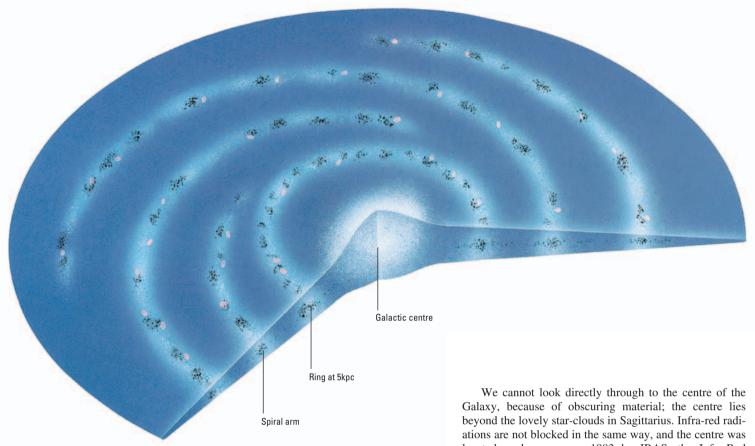


▲ The Coma cluster of galaxies: Hubble Space Telescope, 4 March 1994. The Coma cluster contains 1000 large galaxies and thousands of smaller systems; the mean distance from us is 300 million light-years. The largest galaxy in the cluster, NGC4881, has a diameter of 300,000 light-years, three times that of our Galaxy.

▼ The spiral galaxy M100, in the Virgo cluster. The image was obtained by the Melipal telescope at the VLT, using the Visible Multi-Object Spectrograph (VIMOS). The pink blobs are huge clouds of glowing hydrogen gas.



Our Galaxy



▲ In our Galaxy, neutral hvdrogen (in blue) is aggregated mostly along the four large spiral arms where also HII regions (in red) and massive molecular clouds (in black) are clustered. The galactic centre contains numerous expanding regions of ionized hydrogen and giant molecular complexes. It is surrounded by a huge ring of radius about 5 kiloparsecs where a great quantity of atomic and molecular hydrogen is concentrated.


The main problem about trying to find out the shape of the Galaxy is that we live inside it; the situation is rather like that of a man who is standing in Piccadilly Circus and trying to work out the shape of London. Originally – and quite naturally – most people assumed that the Sun, with its planets, must lie near the centre of the Galaxy; for example William Herschel found that star numbers are much the same all along the Milky Way, though admittedly some parts of it are richer than others.


The first really reliable clue came from radio astronomy, during the 1940s. It was known that there is a great deal of thinly spread matter between the stars, and it was reasonable to assume that much of this must be hydrogen, which is by far the most plentiful of all the elements. In 1944, H. C. van de Hulst, in Holland, predicted that clouds of cold hydrogen spread through the Galaxy should emit radio waves at one special wavelength: 21.1 centimetres. He proved to be right. The positions and the velocities of the hydrogen clouds were measured, and indicated a spiral structure – which was no surprise, inasmuch as many of the other galaxies are also spiral in form.

By now we are in a position to draw up what we believe to be a reliable picture of the shape and structure of the Galaxy. It is about 100,000 light-years from one end to the other (some authorities believe this to be something of an overestimate), with a central bulge about 10,000 light-years across. The Sun lies between 25,000 and 30,000 light-years from the galactic centre, not far from the main plane and near the edge of a spiral arm. Beyond the main system there is the galactic halo, which is more or less spherical, and contains objects which are very old, such as globular clusters and highly evolved stars. There are in fact two distinct 'stellar populations'; the relatively young Population I, found in the nuclei of our Galaxy and others, and the older Population II, which is dominant in globular clusters and other halo objects. We cannot look directly through to the centre of the Galaxy, because of obscuring material; the centre lies beyond the lovely star-clouds in Sagittarius. Infra-red radiations are not blocked in the same way, and the centre was located as long ago as 1983 by IRAS, the Infra-Red Astronomical Satellite. It had long been suspected that there might be a massive central black hole, associated with a compact X-ray and radio source known as Sagittarius A* (pronounced Sagittarius A-star). This was confirmed in 2002 by observations made with the Yepun mirror of the VLT. Stars were detected in the central region, and one of these stars, lettered S2, was found to orbit the central object in a period of 15.2 years, approaching the object to a mere 17 light-hours (three times the mean distance between our Sun and Pluto). The orbital speed reached over 5000 kilometres (3100 miles) per second. This indicates that the black hole, Sagittarius A*, has a mass around 2.6 million times that of the Sun. Near it there are swirling gas-clouds and highly luminous stars.

We know that the Galaxy is rotating round its centre, and that our Sun takes about 225 million years to complete one circuit. Yet the general rotation does not follow the expected pattern. Kepler's Laws show that in the Solar System, bodies moving close to the centre (in this case the Sun) move quicker than bodies which are further out, so that, for instance, Mercury moves at a greater rate than the Earth, while the Earth moves faster than Mars. In the Galaxy, this sort of situation does not arise, and the speeds are actually greater near the edge of the disk. The only explanation is that the main mass of the Galaxy is not concentrated near the centre at all, and there must be a tremendous amount of material further out. We cannot see it, and we do not know what it is - all we can say for certain is that it exists. The 'missing mass' problem is one of the most puzzling in modern astronomy.

Nowadays the term 'Milky Way' is restricted to describing the luminous band in the sky, though it is true that we still often refer to the Milky Way Galaxy. Sweeping along it with binoculars or a wide-field telescope is fascinating, and it is not always easy to remember that each tiny speck of light is a true sun. ► Centre of our Galaxy, in an image obtained by the VLT Yepun telescope in 2002. The two small arrows in the centre of the picture mark the position of Sagittarius A*. The colour of the stars in this image is related to their temperature, with the blue ones being hotter than the red.



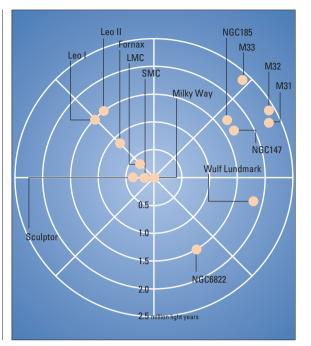


◀ The centre of our Galaxy as seen from observations made by the Infra-Red Astronomical Satellite (IRAS). The infra-red telescope carried by IRAS sees through the dust and gas that obscures stars and other objects when viewed by optical telescopes. The bulge in the band is the centre of the Galaxy. The yellow and green knots and blobs scattered along the band are giant clouds of interstellar gas and dust heated by nearby stars. Some are warmed by newly formed stars in the surrounding cloud, and some are heated by nearby massive, hot, blue stars tens of thousands of times brighter than our Sun.

The Local Group of Galaxies

► The Local Group is the small band of galaxies to which our Galaxy, the Milky Way, belongs. It also contains the Great Nebula in Andromeda and the Magellanic Clouds.

▼ The Small Cloud of Magellan is a system about one-sixth the size of our Galaxy. It is comparatively close, at about 190,000 light-years, and is a prominent naked-eye object in the far south of the sky.





Name	Туре	Absolute Mag.	Distance 100	Diameter 0 I.y.
The Galaxy	Spiral	-20.5	-	100
Large Cloud of Magellan	Barred spiral	-18.5	169	30
Small Cloud of Magellan	Barred spiral	-16.8	190	16
Ursa Minor dwarf	Dwarf elliptical	-8.8	250	2
Draco dwarf	Dwarf elliptical	-8.6	250	3
Sculptor dwarf	Dwarf elliptical	-11.7	280	5
Fornax dwarf	Dwarf elliptical	-13.6	420	7
Leo I dwarf	Dwarf elliptical	-11.0	750	2
Leo II dwarf	Dwarf elliptical	-9.4	750	3
NGC6822 (Barnard's Galaxy)	Irregular	-15.7	1700	5
M31 (Andromeda Spiral)	Spiral	-21.1	2200	130
M32	Elliptical	-16.4	2200	12
NGC205	Elliptical	-16.4	2200	8
NGC147	Dwarf elliptical	-14.9	2200	2
NGC1613	Irregular	-14.8	2400	8
M33 (Triangulum Spiral)	Spiral	-18.9	2900	52
Maffei 1	Elliptical	-20	3300	100



The only galaxies which are not moving away from us are the members of what is termed the Local Group. This is a stable collection of more than two dozen systems, of which the largest are the Andromeda Spiral, our Galaxy, the heavily obscured Maffei 1 and the Triangulum Spiral. Next in order of size come the two Clouds of Magellan, which are satellites of our Galaxy, and M32 and NGC205, which are satellites of the Andromeda Spiral. Most of the rest are dwarfs, some of which are not much more populous than globular clusters and are much less symmetrical and well defined.

The Magellanic Clouds are much the brightest galaxies as seen with the naked eye; they are less than 200,000 light-years away, and cannot be overlooked. Northern observers never cease to regret that the Clouds are so far south in the sky - and in fact this is one of the reasons why most of the large new telescopes have been set up in the southern hemisphere. Both Clouds show vague indications of spiral structure, though the forms are not well marked, and there is nothing of the Catherine-wheel appearance of the classic spirals; it has even been suggested that the Small Cloud is a double system, more or less end-on to us. The Clouds are linked in as much as they form a sort of binary pair, orbiting each other as they travel round our Galaxy. They are joined by a bridge of hydrogen gas, and there is also the 'Magellanic Stream', 300,000 light-years long, reaching over to our Galaxy.

The Clouds are particularly important because they contain objects of all kinds; giant and dwarf stars, doubles and



The Tarantula Nebula, round 30 Doradûs, in the Large Magellanic Cloud, imaged with the Kueyen mirror of the Very Large Telescope (VLT). If the Tarantula Nebula were as close as the Orion Nebula, it would cast strong shadows.



multiples, novae, open and globular clusters, and gaseous and planetary nebulae. There has even been one recent supernova, 1987A, in the Large Cloud. Telescopically they are magnificent; look, for example, at the Tarantula Nebula, 30 Doradûs, in the Large Cloud, beside which the muchvaunted Orion Nebula seems very puny indeed.

M31, the Andromeda Spiral, is the senior member of the Local Group, and is considerably larger and more luminous than our Galaxy. It too contains objects of all kinds, and there has even been one supernova, S Andromedae of 1885, which reached the fringe of naked-eye visibility. Unfortunately its true nature was not appreciated at the time, and it was not then generally believed that M31 was an independent galaxy.

M31 is a typical spiral, but it lies at a narrow angle to us, and its full beauty is lost. It is frankly rather a disappointing sight in a small telescope (or even a large one), and photography is needed to bring out its details, together with its halo and its 300 globular clusters. The present accepted value for its distance – 2.2 million light-years – may have to be revised slightly upwards if, as now seems possible, the Cepheids are rather more luminous than has been thought. At the moment M31 is actually approaching us. The two main satellites, M32 and NGC 205, are easy telescopic objects; both are elliptical.

M33, the Triangulum Spiral, is often nicknamed the Pinwheel. It is very close to naked-eye visibility, and is not difficult in binoculars, though users of small telescopes often find it elusive because of its low surface brightness. It is a looser spiral than M31, but lies at a more favourable angle; it too contains objects of all kinds. Its diameter is about half that of our Galaxy. Unlike M31, it does not seem to have been known in ancient times, and in fact it was discovered in 1764 by Messier himself.

Most of the remaining members of the Local Group are dwarfs whose faintness makes them rather hard to identify, particularly if they lie almost behind bright foreground stars of our Galaxy – as with Leo I and Leo II, which are very close to Regulus. Incidentally, no dwarf spiral has ever been found, and it is not likely that any dwarf spirals exist.

Finally there is Maffei 1, discovered by the Italian astronomer Paolo Maffei in 1968. It is probably a giant elliptical, though it has been suggested that there are signs of spirality; it lies in Cassiopeia, not far from the plane of the Milky Way, and is so heavily obscured that we know little about it. A second galaxy discovered by Maffei at the same time was once thought to be a Local Group member, but is now thought to be a spiral at a distance of around 15 million light-years.

It is now known that there are many 'intergalactic stars', presumably ejected from their original galaxies. Observations with the Hubble Space Telescope have identified 600 of these stars in the Virgo Cluster, around 60,000,000 light-years away. There is also a globular cluster, NGC 5694, which seems to be moving in a path which will lead to its escaping from the Galaxy, and becoming what may be called an intergalactic tramp.

▲ M33, also known as the Triangulum Spiral. This image was obtained by the National Science Foundation's 0.9-metre telescope on Kitt Peak. The reddish areas are regions of star formation. In 2005 astronomers using the VLBA equipment succeeded in measuring the proper motion of M33. It is not exactly racing along against its background. The annual motion amounts to 30 micro-arc seconds. which is 1/100 the apparent speed of a snail, crawling on the surface of Mars, as observed from the Earth!

The Outer Galaxies

B eyond the Local Group we come to other clusters of galaxies, millions of light-years away. Not surprisingly, it was Edwin Hubble who devised the first really useful system of classification. The diagram which he produced is often called the Tuning Fork, for obvious reasons.

There are three main classes of systems:

1. **Spirals**, from Sa (large nucleus, tightly wound spiral arms) to Sc (small nucleus, loosely wound arms). Our own Galaxy is of type Sb, while M51 in Canes Venatici (the Hunting Dogs: Map 1) is Type Sa, and M33, the Pinwheel in Triangulum, is a typical Sc galaxy.

2. **Barred spirals**, where the arms issue from the ends of a sort of bar through the nucleus; they range from SBa through to SBc in order of increasing looseness. It seems that stars in a large rotation disk sometimes 'pile up' in a bar-like structure of this sort, but it does not last for very long on the cosmic scale, which is presumably why SB galaxies are much less common than ordinary spirals.

3. **Ellipticals**, from E0 (virtually spherical) through to E7 (highly flattened). Unlike the spirals, they have little interstellar material left, so that they are more highly evolved, and star formation in them has practically ceased. Giant ellipticals are much more massive than any spirals; for example, M87 in the Virgo cluster of galaxies (Map 6) is of type E0 and is far more massive than our Galaxy or even the Andromeda Spiral. On the other hand many dwarf ellipticals, such as the minor members of our Local Group, are very sparse indeed. It is not always easy to decide upon the type of an elliptical; for example a flattened system, which really should be E7, may be end-on to us and will appear round, so we wrongly class it as E0.

4. **Irregulars**. These are less common than might be thought; they have no definite outline. M82 in Ursa Major (Map 1) is a good example. The Magellanic Clouds were formerly classed as irregular, but it now seems that the Large Cloud, at least, shows definite signs of some faint spiral structure.

The first spiral to be recognized as such was M51, the Whirlpool – by Lord Rosse, who looked at it in 1845 with his giant home-made telescope at Birr Castle in Ireland. It is 37 million light-years away, and is not hard to find, near Alkaid in the tail of the Great Bear. As with all spirals, it is rotating; the arms are trailing – as with a spinning Catherine-wheel. Apparently the arms of a spiral are due to pressure waves which sweep round the system at a rate different from that of the individual stars. The added pressure in these waves triggers off star formation; the most massive stars evolve quickly and explode as supernovae, while the pressure waves sweep on and leave the original spiral arms to disperse. If this is correct, it follows that no particular spiral arm can be a permanent feature.

Recent photographs of the Whirlpool taken with

E0 E4 E7 Sa Sb Sb SBa SBb





▲ Type E0. M87 in Virgo, magnitude 9.2, distance 41 million light-years. It is a powerful source of radio emission and seems to contain a massive black hole at its core.





▲ Type E4. Dwarf galaxy NGC147 in Cassiopeia, magnitude 12.1. Typical of the relatively small systems, and made up entirely of Population II stars, so that there are no very luminous main sequence stars, and star formation has ceased.



▲ Type E6. NGC205, photographed in red light. Its system appreciably more elongated than with NGC174, it is the smaller companion of the Andromeda galaxy and is made up of Population II objects.

SBc

Hubble classification

of galaxies. There are elliptical galaxies (E0 to E7), spirals (Sa, Sb and Sc) as well as irregular systems which are not shown here. There are many refinements; for instance, Seyfert galaxies (many of which are radio sources) have very bright, condensed nuclei. the Hubble Space Telescope show a dark X-structure silhouetted across the nucleus, due to absorption by dust. It has been suggested that it may indicate the presence of a black hole at least a million times as massive as the Sun, and in fact it is widely believed that most active galaxies are powered by black holes deep inside them, though on this point there is still disagreement between astronomers.

Certainly there are some galaxies which are very energetic at radio wavelengths; such is NGC5128 (C77) in Centaurus (Map 20), also known as Centaurus A, which is crossed by a broad dust lane giving it a most remarkable appearance. There are also Seyfert galaxies, named after Carl Seyfert, who first drew attention to them in 1942. Here we have small, very brilliant nuclei and inconspicuous spiral arms; all seem to be highly active, and most of them, such as the giant M87 in the Virgo cluster, are strong radio sources. Other galaxies emit most of their energy in the infra-red. There are also galaxies with low surface brightness, so that they are difficult to detect even though they may be very massive indeed.


We must admit that our knowledge of the evolution of galaxies is not nearly so complete as we would like. It is tempting to suggest that a spiral may evolve into an elliptical, or vice versa, but the situation does not seem to be nearly as straightforward as this. Because giant ellipticals are so massive, it has been suggested that they may have been formed by the merging of two spirals, but here too opinions differ. At least we have observational evidence that collisions between members of a group of galaxies do occur. The Cartwheel Galaxy A0035, which is 500 million light-years away, is a splendid example of this. It is made up of a circular 'rim' 170,000 light-years across, inside which lie the 'hub' and 'spokes' marked by old red giants and supergiants; apparently the Cartwheel was once a normal spiral, but about 200 million years ago a smaller galaxy passed through it, leading to the formation of very massive stars in the 'rim' region. The invading galaxy can still be seen. Then there are galaxies with double nuclei, probably indicative of cosmic cannibalism, and even the Andromeda Spiral seems to have a double centre, due perhaps to a smaller system swallowed up long ago.

One profitable line of research open to professionals and non-professionals alike is the search for supernovae in external galaxies. Because these outbursts are so colossal they can be seen across vast distances, and are very useful as 'standard candles', because it is reasonable to assume that a supernova in a remote system will be of approximately the same luminosity as a supernova in our own Galaxy. It is important to study a supernova as soon as possible after the flare-up, and amateur 'hunters' have a fine record in this field. One never knows when a normally placid-looking galaxy may be transformed by the dramatic outburst of a brilliant newcomer.





▲ Type Sa. NGC7217, spiral galaxy in Pegasus. The nucleus is well defined and the arms are symmetrical and tightly wound.





▲ Type SB. M81 (NGC3031) in Ursa Major. Seen at a narrower angle than NGC7217, its arms are 'looser'; magnitude is 7.9.



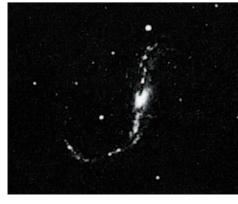


▲ Type Sc. M33 (NGC598), the most distant member of the local group, has a less-defined nucleus, and the spiral arms are not so clear.





▲ Type SBa. NGC3504 in Leo Minor. The 'bar' through the centre of the system is noticeable.





▲ Type SBb. NGC7479 (C44) in Pegasus, magnitude 10.3. The bar formation is much more pronounced.



▲ **Type SBc.** Galaxy in the Hercules cluster. Here the bar formation is dominant, and the arms are secondary.

Quasars

▲ Quasar 3C-273. This was the first quasar to be identified, and is also the brightest; its magnitude is 12.8. It lies in Virgo. No other quasar is brighter than magnitude 16.


Quasar HE 1013-2136,

imaged with the Kueyen mirror of the VLT. The quasar is embedded in a complex structure with two arc-like and knotty tails extending in different directions; these tails seem to result from interactions between the quasar host galaxy and one or more of the close companion galaxies. The longer, southern tail extends for 150,000 light-years, 1¹/2 times the diameter of our own Galaxy. We have seen that once we move beyond the Local Group, all the galaxies are racing away from us at ever-increasing speeds. There is a definite link between distance and recessional velocity, so that once we know the velocity – which is given by the red shift in the spectral lines – we can work out the distance. The most remote 'normal' galaxies so far found lie at least 10,000 million light-years from us, but we know of objects which are even further away. These are the quasars.

The quasar story began in the early 1960s. By that time there had been several catalogues of radio sources in the sky, several of which had been carried out at Cambridge - but in general the radio emitters did not correspond with visible objects, and in those far-off days radio telescopes were not capable of giving really accurate positions. One source was known as 3C-273, or the 273rd object in the third Cambridge catalogue of radio sources. For once Nature came to the astronomers' assistance. 3C-273 lies in a part of the sky where it can be hidden or occulted by the Moon, and this happened on 5 August 1962. At the Parkes radio astronomy observatory in New South Wales, observers timed the exact moment when the radio emissions were cut off. Since the position of the Moon was known, the position of the radio source could be found. It proved to be an ordinary bluish star.

The results were sent to the Palomar Observatory in California, where Maarten Schmidt used the great Hale reflector to take an optical spectrum of the source. The result was startling. 3C-273 was not a star at all, but something much more dramatic. The red shift of the spectral lines indicated a distance of 3,000 million light-years, and it followed that the total luminosity was much greater than that of an average galaxy, even though the appearance was exactly like that of a star. Other similar discoveries followed, and it became clear that we were dealing with objects of entirely new type. At first they were called QSOs (Quasi-Stellar Radio Sources), but it then emerged that by no means all QSOs are strong radio emitters, and today the objects are always referred to as quasars.

Because the quasars are so powerful, they can be seen across distances even greater than for normal galaxies.



According to the best estimate, we can now reach out to at least 13,000 million light-years, so that we are seeing these quasars as they used to be when the universe was young. There are none anywhere near the Local Group, and it may be that no quasars have been formed since the comparatively early history of the universe as we know it.


Quasars are now known to be the cores of very active galaxies, and it seems virtually certain that they are powered by massive central black holes. In many cases it is now possible to see the companion galaxies. Very recent research seems to suggest that quasars are born in environments where two galaxies are violently interacting or even colliding. It is possible that a quasar may remain active for only a limited period on the timescale of the universe, and many large galaxies may go through a 'quasar stage' which does not last for very long.


There are also the BL Lacertae objects, named after the first-discovered member of the class (which was originally taken for an ordinary variable star, and given a variable-star designation). Probably a BL Lac is simply a quasar which we see at a narrow angle, perhaps by looking straight down one of the jets.

The remoteness of the quasars means that they can be used to study interstellar and intergalactic material. A quasar's light will have to pass through this material before reaching us, and the material will leave its imprint on the quasar spectrum; we can tell which lines are due to the quasar and which are not, because the nonquasar lines will not share in the overall red shift. Also, we are becoming increasingly aware of what is termed the 'gravitational lensing effect'. If the light from a remote object passes near a massive object en route, the light will be 'bent', and the result may be that several images will be formed of the object in the background; if the alignment is not perfect there will still be detectable effects. A good example is G2237+0305. Here we have a galaxy 400 million light-years away, behind which is a quasar lying at 8000 million light-years. The light from the quasar is split, producing four images surrounding the image of the lensing galaxy. This is often termed the Einstein Cross, because it was Albert Einstein, in his theory of relativity, who first predicted that such effects could occur.


And yet there is some reason for disquiet. Objects at equal distances from us must have the same red shift – assuming that the shifts themselves are pure Doppler effects. Halton Arp, formerly at the Mount Wilson Observatory and now working in Germany, has found that there are pairs, and groups of objects (quasar/quasar, quasar/galaxy, galaxy/galaxy) which are connected by visible 'bridges' and must therefore be associated, but which have completely different red shifts. If so, then the red shifts are not pure Doppler effects; there is an important non-velocity component as well, so that all our measurements of distance beyond our immediate neighbourhood are unreliable. Arp goes so far as to suggest that quasars are minor features ejected from comparatively nearby galaxies.


Arp is certainly not alone in his views; he is strongly supported by Dr Geoffrey Burbridge, Sir Fred Hoyle and others. While at present this is very much a minority view, it has to be taken very seriously indeed. If it proves to be correct, then many of our cherished ideas will have to be abandoned. It would, indeed, result in a revolution in thought more radical than any since the 1920s, when Hubble and Humason first showed that the 'spiral nebulae' are galaxies in their own right. Time will tell. Quasars and companion galaxies. The image on the right reveals the galaxy associated with the luminous quasar PKS 2349, which is 1500 million light-years from Earth. The image has enabled astronomers to peer closer into the galaxy's nucleus. Only 11,000 lightyears separate the quasar and the companion galaxy (located just above the quasar). This galaxy is similar in size and brightness to the Large Magellanic Cloud galaxy near our Milky Way. The galaxy is closer to the quasar's centre than our Sun is to the centre of our Galaxy. Drawn together by strong gravitational forces, the galaxy will eventually fall into the quasar's engine, the black hole. The black hole will gobble up this companion galaxy in no more than 10 million years.



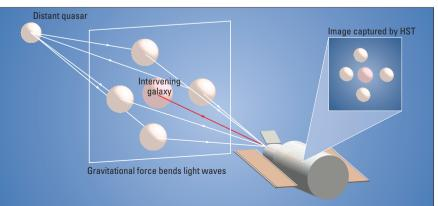


▲ Quasar host galaxies: the top photo shows a tidal tail of dust and gas beneath quasar 0316-346 (2200 million light-years from Earth). The peculiarly shaped tail suggests that the host galaxy may have interacted with a passing galaxy. The bottom photo shows evidence of a catastrophic collision between two galaxies. The debris from this collision may be fuelling quasar IRAS 04505-2958 (3000 million light-years from Earth). Astronomers believe that a galaxy plunged vertically through the plane of a spiral galaxy, ripping out its core and leaving the spiral ring (at the bottom of the image). The core lies in front of the quasar, the bright object in the centre of the image. Surrounding the core are star-forming regions. The distance between the quasar and spiral ring is 15,000 light-years.





◄ ▼ Gravitational lens effect. The light from a distant quasar passes by an intervening, high-mass galaxy, with the result that the galaxy acts as a 'lens', and produces multiple images of the quasar. In this case the quasar is almost directly behind the galaxy, so the effect is symmetrical; the resulting picture, imaged by the Hubble Space Telescope, is known as the Einstein Cross, since the effect was predicted by Albert Einstein's theory of relativity.



The Expanding Universe

B efore we can make any attempt to trace the history of the universe, we must look carefully at the situation we find today. As we have seen, each group of galaxies is receding from each other group, so that the entire universe is expanding. We are in no special position, and the only reasonable analogy – not a good one, admittedly – is to picture what happens when spots of paint are put on to a balloon, and the balloon is then blown up. Each paint spot will move away from all the other paint spots, because the balloon is expanding. Similarly, the universe is expanding and carrying all the groups of galaxies along as it does so.

For example, we may say that one particular galaxy is receding at a rate of 2000 kilometres (1250 miles) per second. Anyone living on a planet in that system would maintain that it is the Milky Way Galaxy which is moving away at 2000 kilometres per second; there is no absolute standard of reference.


The distribution of galaxies is not random. They tend to congregate in groups or clusters, and our own Local Group is very far from being exceptional; for instance the Virgo Cluster, at a distance of around 50 million lightyears, contains thousands of members, some of which (such as M87, the giant elliptical) are much more massive than our Galaxy. Moreover, there is a definite large-scale structure; there are vast sheets of galaxies – such as the so-called Great Wall, which is 300 million light-years long and joins two populous clusters of galaxies, those in Coma and in Hercules. It seems that the overall pattern of the distribution of the galaxies is cellular, with vast 'voids' containing few or no systems.

If the speed of recession increases with distance, there must come a time when an object will be receding at the full speed of light. We will then be unable to see it, and we will have reached the boundary of the observable universe, though not necessarily of the universe itself. It has generally been assumed that this limit must be somewhere between 14,000 million and 15,000 million light-years, but we have not yet been able to penetrate to such a distance, though the remotest objects known to us are moving away at well over 90 per cent of the speed of light. The best current estimate for the age of the universe as we know it is 13,700 million years.

Much depends upon what is termed the Hubble Constant, which is a measure of the increase of recessional velocity with distance. Measurements made in 1999, with the Hubble Space Telescope, give a value of 70 kilometres (45 miles) per second per megaparsec (a parsec, as we have already noted, is equal to 3.25 light-years, and a megaparsec is one million times this figure). At one time there was a curious situation – it seemed that the universe might be much younger than had been believed (no more than 10,000 million years) and this would indicate that some known stars are older than the universe itself, which is clearly absurd. However, the Hubble team observed galaxies out to 64 million light-years, and identified 800 Cepheid variables, so that the result seems to be much more reliable than any previous estimate.

This may be the moment to mention what is called Olbers' Paradox, named after the 19th-century German astronomer Heinrich Olbers, who drew attention to it (though in fact he was not the first to describe it). Olbers asked, 'Why is it dark at night?' If the universe is infinite, then sooner or later we will see a star in whichever direction we look and the whole sky ought to be bright. This is not true, partly because the light from very remote objects is so red shifted that much of it is shifted out of the visible range, and partly because we are now sure that the

The Hubble deep field picture: this is the deepest optical image ever obtained. It was taken with the Hubble Space Telescope in 1995-6: images were obtained with four different filters (ultra-violet, blue, orange and infra-red) and then combined. Only about a dozen stars are shown the brightest is of magnitude 20 - but there are 1500 galaxies of all kinds. The field covers a sky area of 2.5 arc minutes. At this density, the entire sky would contain 50,000 million galaxies, and we are seeing regions as they used to be when the universe was only one-fifth of its present age. The region of the deep field photograph lies in Ursa Major, chosen specifically because it seemed to contain no notable objects.



observable universe is not infinite. But how big is the entire universe as opposed to the observable part of it? If the universe is finite, we are entitled to ask what is outside it; and to say 'nothing' is to beg the question, because 'nothing' is simply space. But if the universe is infinite, we have to visualize something which goes on for ever, and our brains are unequal to the task. All we can really do is say that the universe may be 'infinite, but unbounded'. An ant crawling round a school-room globe will be able to continue indefinitely while covering a limited range; this is a poor analogy, but it is not easy to think of anything better.

New information has come from Hipparcos, the astrometric satellite, which was launched in 1989 to provide a new, much more accurate catalogue of the stars within around 200 light-years of the Sun. The catalogue, finally issued in 1997, provides new data about the luminosities and proper motions of the stars, and this extra knowledge can be extended to further parts of the Galaxy. It has even been suggested that the observable universe may be around 10 per cent larger than has been believed, but final analyses have yet to be made.

Certainly the Hipparcos catalogue will be invaluable as a standard reference for centuries to come. An even more ambitious catalogue, Gaia, is tentatively planned for the early 21st century.



► Young galaxy survey. Embedded in this Hubble Space Telescope image of nearby and distant galaxies are 18 young galaxies or galactic building blocks, each containing dust, gas and a few thousand million stars. Each of the objects is 11,000 million light-years from Earth and much smaller than today's galaxies. This picture is a true-colour image made from separate exposures taken in blue, green and infra-red light with the Wide Field Planetary Camera 2. It required 48 orbits around the Earth to make the observations. The green and red exposures were taken in June 1994; the blue exposures, as well as 15 orbits of the redshifted hydrogen line, were taken in June 1995.



The Early Universe

E very culture has its own creation myths, and there is of course the account in Genesis which Biblical fundamentalists still take quite literally. But when we come to consider the origin of the universe from a scientific point of view, we are faced with immediate difficulties. The first question to be answered is straightforward enough: 'Did the universe begin at a definite moment, probably 13,700 million years ago, or has it always existed?' Neither concept is at all easy to grasp.

The idea of a sudden creation in a 'Big Bang' was challenged in 1947 by a group of astronomers at Cambridge, who worked out what came to be called the continuous-creation or 'steady-state' theory. In this picture, the universe had no beginning, and will never come to an end; there is an infinite past and an infinite future. Stars and galaxies have limited lifetimes, but as old galaxies die, or recede beyond the boundary of the observable universe, they are replaced by new ones, formed from material which is spontaneously created out of nothingness in the form of hydrogen atoms. It follows that if we could look forward in time by, say, ten million million years, the numbers of galaxies we would see would be much the same as at present – but they would not be the same galaxies.

The rate at which new hydrogen atoms were created would be so low that it would be quite undetectable, but there were other tests which could be made. If we could invent a time machine and project ourselves back into the remote past, we would be able to see whether the universe looked the same then as it does now. Time machines belong to science fiction, but when we observe very remote galaxies and quasars we are in effect looking back in time, because we see them as they used to be thousands of millions of years ago. Careful studies showed that conditions in those far regions are not identical with those closer to us, so that the universe is not in a steady state.

More definite proof came in 1965. If the universe began with a Big Bang, it would have been incredibly hot. It would then cool down, and calculations indicated that by now the overall temperature should have dropped to three degrees above absolute zero (absolute zero being the coldest temperature that there can possibly be – approximately -273 degrees C). We should therefore be able to detect weak 'background radiation', coming in from all directions all the time, which would represent the remnant of the Big Bang; and in the United States Arno Penzias and Robert Wilson, using a special type of antenna, actually detected this background radiation. Theory and observation dovetailed perfectly, and by now the steady-state picture has been abandoned by almost all astronomers. We are back with the Big Bang.

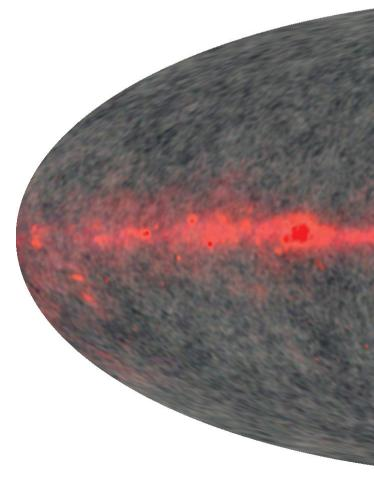
We have to realize that space, time and matter all came into existence simultaneously; this was the start of 'time' and we cannot speculate as to what happened before that, because there was no 'before'. We can work back to 10^{-43} of a second after the Big Bang, but before that all our ordinary laws of physics break down, and we have to confess that our ignorance is complete. (10^{-43} is a convenient way of expressing a very small quantity; it is equivalent to a decimal point followed by 42 zeros and then a 1.)

If we could go back to the very earliest moment which we consider, 10^{-43} of a second after the Big Bang, we would find an incredibly high temperature of perhaps 10^{32} degrees C. This is so hot that no atoms could possibly form. Various forces were in operation, and when these began to separate there was a period of rapid inflation, when the universe expanded very rapidly. This lasted from about 10^{-36} to 10^{-32} second after the Big Bang, and stopped when the various forces had become fully separated. Since then the rate of expansion has been much slower.

At the end of the inflationary period, the universe was filled with radiation. There were also fundamental particles which we call quarks and antiquarks, which were the exact opposites of each other, so that if they collided they annihilated each other. Had they been equal in number, all of them would have been wiped out, and there would have been no universe as we know it, but in fact there were slightly more quarks than antiquarks, and eventually the surplus quarks combined to form matter of the kind we can understand.

At 10^{-5} second (or one ten-thousandth of a second) after the Big Bang protons and neutrons started to form, and after approximately 100 seconds, when the temperature had dropped to 1000 million degrees C, these protons and neutrons began to combine to form the nuclei of the lightest elements, hydrogen and helium. Theory predicts that there should have been about ten hydrogen nuclei for every nucleus of helium, and this is still the ratio today, which is yet another argument in favour of the Big Bang picture.

At this stage space was filled with a mish-mash of electrons and atomic nuclei, and it was opaque to radiation; light could not go far without colliding with an electron and being blocked. But when the temperature had fallen still further, to between 4000 and 3000 degrees C, the whole situation changed. By about 300,000 years after the Big Bang, most of the electrons had been captured by protons to make up complete atoms, so that the radiation was no longer blocked and could travel freely across the growing universe. Over a thousand million years after this 'decoupling', galaxies began to form; stars were born, and massive stars built up heavy elements inside them, subsequently



exploding as supernovae and spewing their heavy-element enriched material into space to be used to form new stars.

One objection to this whole picture was that the background radiation coming in towards us appeared to be exactly the same from all directions. It followed that the expansion of the universe following the inflationary period would have had to be absolutely smooth – but in that case how could galaxies form? There would have to be some irregularities in the background radiation, but for a long time no trace could be found. Finally, in 1992, tiny 'ripples' were discovered.


The next requirement is to decide whether the present expansion will or will not continue indefinitely, and here everything depends upon the average density of the material spread through the universe. If the density is above a certain critical value, roughly equivalent to one hydrogen atom per cubic metre, the galaxies will not escape from each other; they will stop, turn back and come together again in what may be termed a 'Big Crunch'. If the density is below this critical value, the expansion will go on until all the groups of galaxies have lost contact with each other.

When we look at the material we can see – galaxies, stars, planets and everything else – it is quite obvious that there is not nearly enough to pull the galaxies back. Yet the ways in which the galaxies rotate, and the ways in which they move with respect to each other, indicate that there is a vast quantity of material which we cannot see at all. In the universe as a whole, this 'missing mass' may make up more than 90 per cent of the total. It may be locked up in black holes; it may be accounted for by swarms of low-mass stars which are too dim to be detected; it may be that neutrinos, which are so plentiful in the universe, have a tiny amount of mass instead of none at all; it may be that the invisible material is so utterly unlike ordinary matter that we might not be able to recognize it. At present we have to admit that we simply do not know. There is also 'dark energy', which seems to be of great importance, but about which we know virtually nothing.

Assume that the overall density is enough to stop the expansion of the universe. After perhaps 40,000 million years following the Big Bang the red shifts will change to blue shifts as the galaxies begin to rush together again at ever-increasing speeds. Between ten and a hundred million years before the Big Crunch, stars will dissolve and the whole of space will become bright; ten minutes before the Crunch, and atomic nuclei will disintegrate into protons and electrons; with one-tenth of a second to go, these will in turn dissolve into quarks - and then will come the crisis. It is possible that the Crunch will be followed by a new Big Bang, and the cycle will begin all over again, though it is just as likely that the universe will destroy itself. If, on the other hand, the density is below the critical value, all that will happen is that the groups of galaxies will go out of contact with each other; their stars will die, and we will end with a dead, radiation-filled universe.

Recent research, based upon observations of the brightness of remote supernovae, indicates that instead of decreasing, as expected, the rate of expansion is increasing – in fact, the universe is accelerating. Long ago Albert Einstein proposed a force acting counter to gravity, and called it the 'cosmological constant'. Later he abandoned it, but if the universe really is accelerating it may be that the cosmological constant will have to be brought back. This points to an open universe, and no return to a Big Crunch.

Which of these scenarios will prove to be correct – or are all of them wrong? Time will tell.



◄ Sky map. New results came in 2003 from the MAP probe (Microwave Anisotropic Probe). The age of the universe was given as 13,700 million years, and this value is certainly more accurate than any previously obtained. The microwave glow of gas from our Galaxy is coded red. The microwave glow from the early universe is revealed in the speckled grey background.

Life in the Universe

 $\mathbf{0}^{\mathrm{f}}$ all the problems facing mankind, perhaps the most intriguing is: Can there be life on other worlds? Are we alone in the universe, or is life likely to be widespread?

Let us admit at once that we do not yet have the slightest evidence of the existence of life anywhere except on the Earth. Moreover, we must confine ourselves to discussing life of the kind we can understand. All our science tells us that life must be based upon carbon; if this is wrong, then the rest of our science is wrong too, which does not seem very likely. Rather reluctantly, we must reject the weird and wonderful beings so beloved of science-fiction writers, and which are usually classed as BEMs or Bug-Eyed Monsters. Life-forms on other worlds need not necessarily look like us, but they will be made up of the same ingredients – and after all, there is not much outward resemblance between a man, a cat and an earwig.

A planet is very small compared with a normal star, and has no light of its own; so far, no extra-solar planets have been directly observed. Luckily, there are other ways of detecting them. A massive planet orbiting a normal star will make the parent star 'wobble' very slightly, and these tiny wobbles can be detected. The first success came in 1995, when two Swiss astronomers, Michel Mayor and Didier Queloz, tracked down a planet orbiting the star 51 Pegasi, 54 light-years away. The mass of the planet was a little more than half that of Jupiter, so that it was clearly a gas-giant; also it was very close to the star, and had a period of only 4.2 days. Since then many other extra-solar planets have been detected, and by 2003 the grand total had exceeded 100.

Multi-planet systems also exist. Upsilon Andromedae, 44 light-years away, is twice as luminous as the Sun, and rather hotter; three planets have been found, all gas-giants, although the innermost, only about 9 million kilometres (5 million miles) from the star, is less massive than Jupiter.

One particularly important case is that of Epsilon Eridani, one of our nearest stellar neighbours (10.7 light-years) and not too unlike the Sun, though considerably cooler and less massive. It had long been regarded as a suitable candidate for a planetary centre, and a planet has indeed been found, with a mass 0.9 that of Jupiter and a separation of 494 million kilometres (307 million miles). The period is 2502 days.

The 'wobble' technique can trace only giant planets orbiting normal stars, but it seems inevitable that planets of Earth-type mass must also exist. It is now clear that planetary systems are very common in the Galaxy.

Lize of Pluto's Orbit

Other techniques can also be used; a large planet passing in front of a star will cause a slight drop in the star's apparent brilliancy. Also, some stars are known to be associated with clouds of cool, possibly planet-forming material. In the case of the southern star Beta Pictoris, such a cloud has been photographed directly.

Can any of these extra-solar planets support life? This is a question which is not too easy to answer, because we are unsure of the origin of life even on Earth. (Suggestions that life did not originate here, but was brought to Earth by way of a comet or a meteorite, seem to raise more problems than they solve.) All we can really say is that if we could locate a planet similar to the Earth, moving round a star similar to the Sun, it would be reasonable to expect life not unlike ours.

So far as communication is concerned, we must concede that in our present state of technology interstellar travel is impossible; even if we could travel at the speed of light it would take a spacecraft years to reach even the nearest star. When we consider 'exotic' forms of travel – teleportation, thought-travel and the like – we are back in the realms of science fiction. It may happen one day, but at the moment we cannot even begin to speculate as to how it might be done.

Therefore, the only hope is to use radio, and various attempts have already been made. The first dates back to 1960, when the powerful telescope at Green Bank, in West Virginia, was used to 'listen out' for signals rhythmical enough to be interpreted as artificial. The wavelength selected was 21.1 centimetres, because emissions at this wavelength are emitted by the clouds of cold hydrogen spread through the Galaxy and radio astronomers anywhere would presumably be on watch. The two stars singled out for special attention were Tau Ceti and Epsilon Eridani, which are the nearest stars which are sufficiently like the Sun to be regarded as possible centres of planetary systems. The experiment - officially known as Project Ozma, but more generally as Project Little Green Men produced nothing positive, but further surveys have been made since, and the International Astronomical Union has set up a special Commission to concentrate upon SETI, the Search for Extra-Terrestrial Intelligence. At the General Assembly in 1991 it even published a Declaration giving instructions as to the procedure to be followed in the event of an alien contact.

Of course, there is the time-delay factor. Send out a message to, say, Epsilon Eridani in 2004 and it will reach its destination in 2015; if some obliging operator on an Epsilon Eridanian planet hears it and replies immediately, we would expect an answer in 2026. This means a delay of 22 years, which makes quick-fire repartee difficult. However, no doubt mathematical codes could be devised, because mathematics is universal, and we did not invent it; we merely discovered it. The real significance would be in establishing that ETI does exist. The effect upon our thinking – scientific, religious, political – would indeed be profound.

It has been argued that we really are alone, and that there are no other living things anywhere in the universe. On the other hand it has also been argued that there may be civilizations in all parts of stages of development. It is also possible that there are planets upon which the inhabitants have wiped themselves out in war – as we are ourselves in danger of doing; we have the ability to turn the whole of the Earth into a barren, radioactive waste, and our technology has far outstripped our actual intelligence.

The search goes on; our radio telescopes are used to listen out, and even to send messages in the hope that someone, somewhere, will hear them. The chances of success may be slight, and it is a measure of our changing attitudes that experiments such as SETI are considered worth carrying out at all.

▼ The Beta Pictoris disk, imaged with the Hubble Space Telescope on 2 January 1996.

SELECTED TARGET STARS

All these stars are within 30 light-years of the Sun, and may be regarded as possible targets for future SETI investigations.

Star S	Spectrum	Apparent mag.	Luminosity, Sun=1	Distance I.y.
εEridani	К0	3.8	0.3	10.7
ε Indi	K5	4.7	0.1	11.2
τ Ceti	K0	3.5	0.35	11.9
ϱ Ophiuchi	K0	4.0	0.35	17
δ Pavonis	G5	3.6	1.0	18
σ Draconis	K0	4.7	0.3	19 Alrakis
χ Draconis	F7	3.6	2.0	19
β Hydri	G1	2.8	2.3	26
α Piscis Austr Fomalhau		1.2	13	22
ξ Boötis	G8	4.6	0.5	22
ζ Tucanae	G0	4.2	0.8	23
π^3 Orionis	F6	3.2	2.3	25
α Lyrae	A0	0.0	52	26 Vega
61 Virginis	G8	4.7	0.6	27
μ Herculis	G5	3.4	2.2	26
γ Leporis	F8	3.8	2.0	26
β Comae	G0	4.3	1.2	27
β Canum	G0	4.3	1.3	30 Chara
Venaticor	um			

DECLARATION OF PRINCIPLES

Declaration of principles concerning activities following the detection of extra-terrestrial intelligence. Passed at the General Assembly of the International Astronomical Union at Buenos Aires, Argentina, July 1991.

1. Any individual or institute believing that any sign of ETI has been detected should seek verification and confirmation before taking further action.

2. Before making any such announcement, the discoverer should promptly notify all other observers or organizations which are parties to this Declaration. No public announcement should be made until the credibility of the report has been established. The discoverer should then inform his or her national authorities.

3. After concluding that the discovery is credible, the discoverer should inform the Central Bureau or Astronomical Telegrams of the International Astronomical Union, and also the Secretary-General of the United Nations. Other organizations to be notified should include the Institute of Space Law, the International Telecommunication Union, and a Commission of the International Astronomical Union.

4. A confirmed detection of ETI should be disseminated promptly, openly and widely through the mass media.

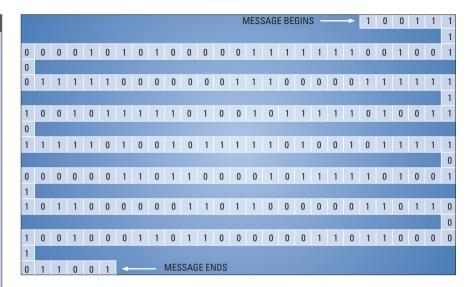
5. All data necessary for confirmation of detection should be made available to the international scientific community.


6. All data relating to the discovery should be recorded, and stored permanently in a form which will make it available for further analysis.


7. If the evidence of detection is in the form of electromagnetic signals, the parties to this Declaration should seek international agreement to protect the appropriate frequencies. Immediate notice should be sent to the Secretary-General of the International Telecommunication Union in Geneva.

8. No response to a signal or other evidence of ETI should be sent until appropriate international consultations have taken place.

9. The SETI (Search for Extra-Terrestrial Intelligence) Committee of the International Academy of Astronautics, in co-ordination with Commission 51 of the International Astronomical Union, will conduct a continuing review of all procedures relating to the detection of ETI and the subsequent handling of the data.







▲◀ Interstellar code.

Signals of two definite types – one positive, one negative – are transmitted. If the positive signals are taken as black and the negative are white and arranged in a grid, a pattern emerges. Here 209 signals are sent (top), of which the only factors are 19 and 11 ($19 \times 11 = 209$). If the grid is 19 wide, the pattern is meaningless (above). But if it is 11 wide, a figure emerges (left).

The Stars

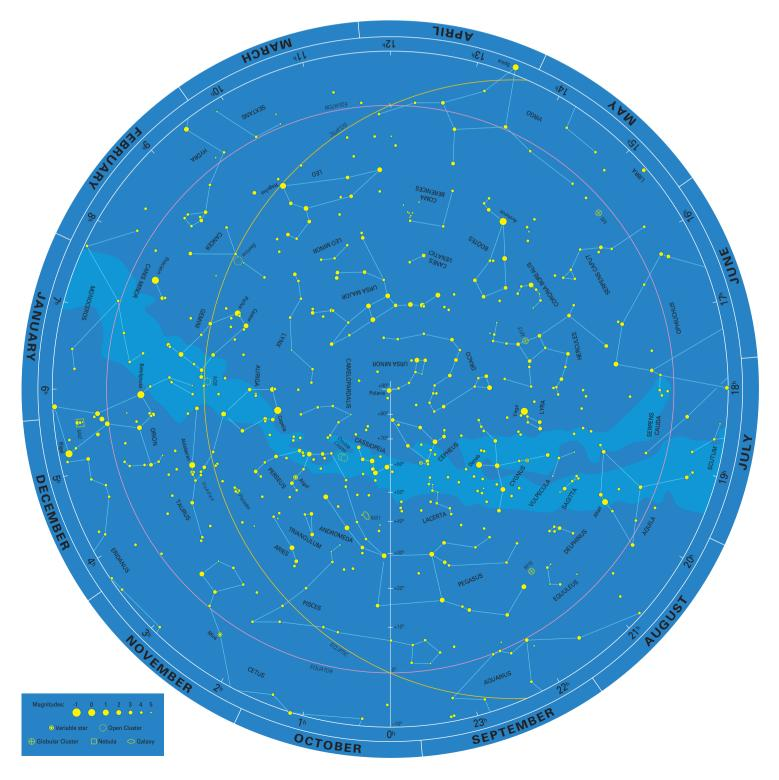
 The constellations, as depicted by de Vecchi and da Reggio on the ceiling of the Sala del Mappamondo of the Palazzo Farnese.

Whole Sky Maps

▼ Turn the map for your hemisphere so that the current month is at the bottom. The map will then show the constellations on view at approximately 11 pm GMT (facing south in the northern hemisphere and north in the southern hemisphere). Rotate the map clockwise 15° for each hour before 11 pm; anticlockwise for each hour after 11 pm. The origin of the constellation patterns is not known with any certainty. The ancient Chinese and Egyptians drew up fanciful sky maps (two of the Egyptian constellations, for example, were the Cat and the Hippopotamus), and so probably did the Cretans. The pattern followed today is based on that of the ancient Greeks and all of the 48 constellations given by Ptolemy in his book the *Almagest*, written about AD 150, are still in use.

Ptolemy's list contains most of the important constellations visible from the latitude of Alexandria. Among them are the two Bears, Cygnus, Hercules, Hydra and Aquila, as well as the 12 Zodiacal groups. There are also some small, obscure constellations, such as Equuleus (the Foal) and Sagitta (the Arrow), which are surprisingly faint and, one would have thought, too ill-defined to be included in the original 48.

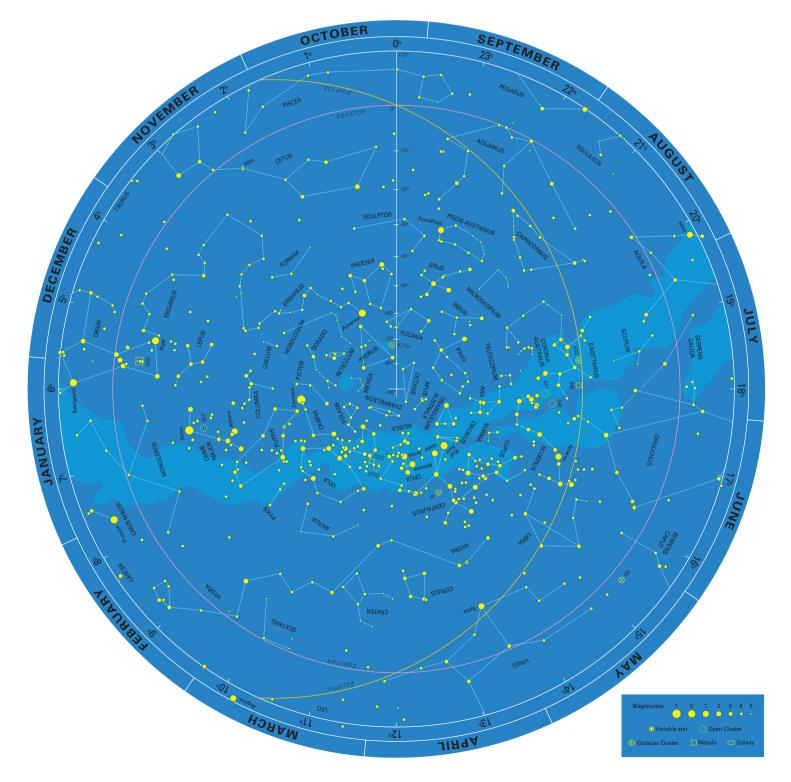
It has been said that the sky is a mythological picture book, and certainly most of the famous old stories are commemorated there. All the characters of the Perseus tale are to be seen – including the sea monster, although nowadays it is better known as Cetus, a harmless whale! Orion, the Hunter, sinks below the horizon as his killer, the Scorpion, rises; Hercules lies in the north, together with his victim the Nemaean lion (Leo). The largest of the constellations, Argo Navis – the ship which carried Jason and his companions in quest of the Golden Fleece – has



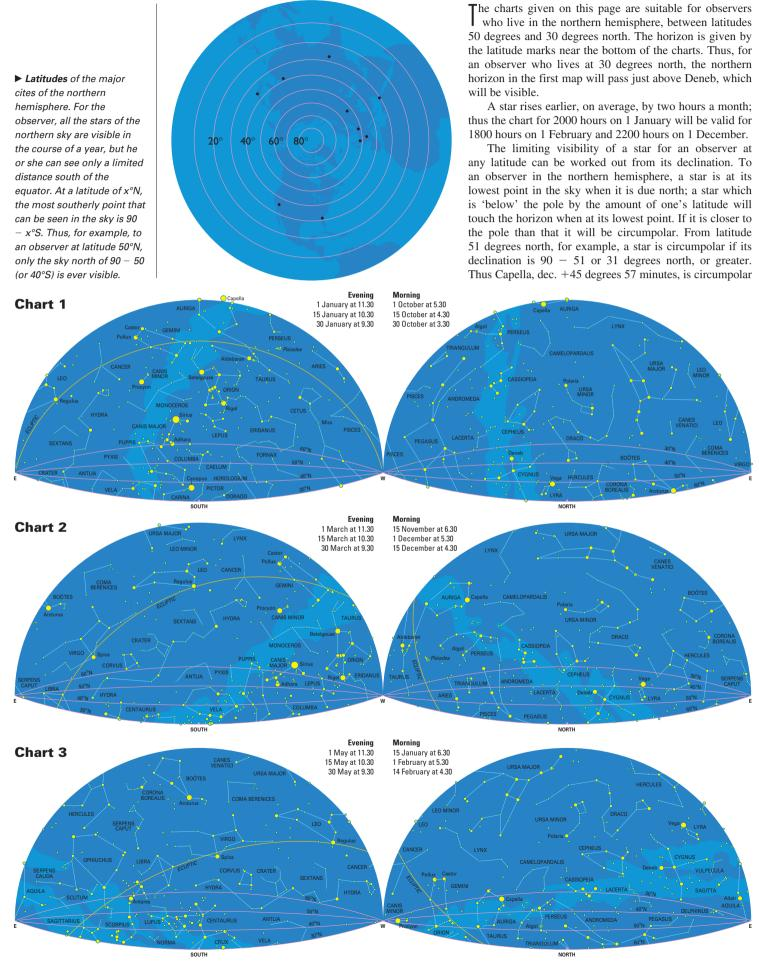
been unceremoniously cut up into its keel (Carina), poop (Puppis) and sails (Vela), because the original constellation was thought to be too unwieldy.

Ptolemy's constellations did not cover the entire sky. There were gaps between them, and inevitably these were filled. Later astronomers added new constellations, sometimes modifying the original boundaries. Later still, the stars of the far south had to be divided into constellations, and some of the names have a very modern flavour. The Telescope, the Microscope and the Air-pump are three of the more recent groups. Even the Southern Cross, Crux Australis, is a 17th-century constellation. It was formed by Royer in 1679, and so has no great claim to antiquity. Many additional constellations have been proposed from time to time, but these have not been adopted, although one of the rejected groups – Quadrans, the Quadrant – is remembered in the name of the annual Quadrantid meteor shower.

The 19th-century astronomer Sir John Herschel said that the patterns of the constellations had been drawn up to be as inconvenient as possible. In 1933, modified constellation boundaries were laid down by the International Astronomical Union. There have been occasional attempts to revise the entire nomenclature, but it is unlikely any radical change will now be made. The present-day constellations have been accepted for too long to be altered.



Seasonal Charts: North



to an observer in London, Cologne or Calgary. A minor allowance must be made for atmospheric refraction.

Similarly, to an observer at latitude 51 degrees north, a star with a declination south of -39 degrees will never rise. Canopus lies at declination -52 degrees 42 minutes; therefore it is invisible from London, but can be seen from any latitude south of 37 degrees 20 minutes north, again neglecting the effects of refraction.

The charts given here show the northern (right) and the southern (left) aspects of the sky from the viewpoint of an observer in northern latitudes. They are self-explanatory; the descriptions given below apply in each case to the late evening, but more accurate calculations can be made by consulting the notes at the side of each chart.

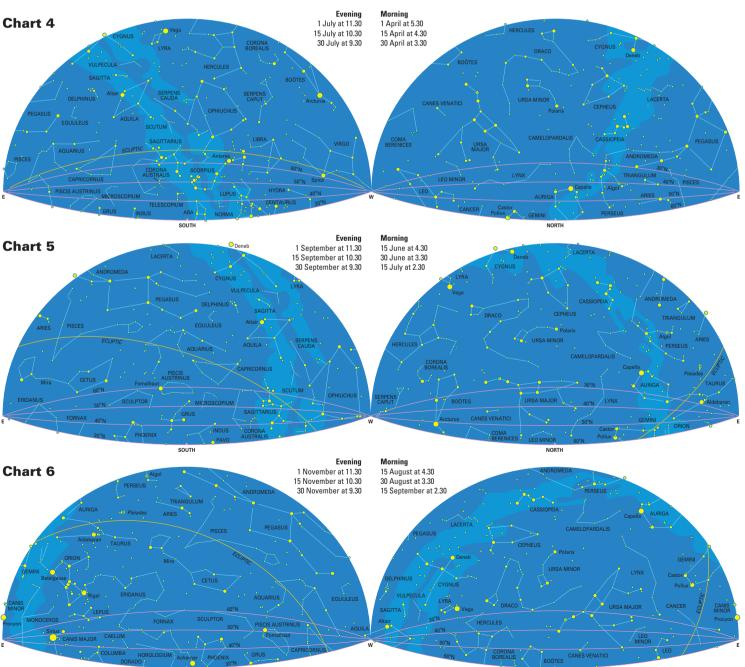
Chart 1. In winter, the southern aspect is dominated by Orion and its retinue. Capella is almost at the zenith or overhead point, and Sirius is at its best. Observers in Britain can see part of Puppis, but Canopus is too far south to be seen from any part of Europe. The sickle of Leo is very prominent in the east;

SOUTH

Ursa Major is to the north-east, while Vega is at its lowest in the north. It is circumpolar from London but not from New York, and is not on the first chart.

Chart 2. In spring, Orion is still above the horizon until past midnight; Leo is high up, with Virgo to the east. Capella is descending in the north-west, Vega is rising in the north-east; these two stars are so nearly equal in apparent magnitude (0.1 and 0.0) that, in general, whichever is the higher in the sky will also seem the brighter. In the west, Aldebaran and the Pleiades are still visible.

Charts 3–6. In early summer (Chart 3), Orion has set and, to British observers, the southern aspect is relatively barren, but observers in more southerly latitudes can see Centaurus and its neighbours. During summer evenings (Chart 4), Vega is at the zenith and Capella low in the north; Antares is at its highest in the south. By early autumn (Chart 5), Aldebaran and the cluster of the Pleiades have reappeared, and the Square of Pegasus is conspicuous in the south, with Fomalhaut well placed. And by early winter (Chart 6), Orion is back in view, with Ursa Major Iying low in the northern sky.



NORTH

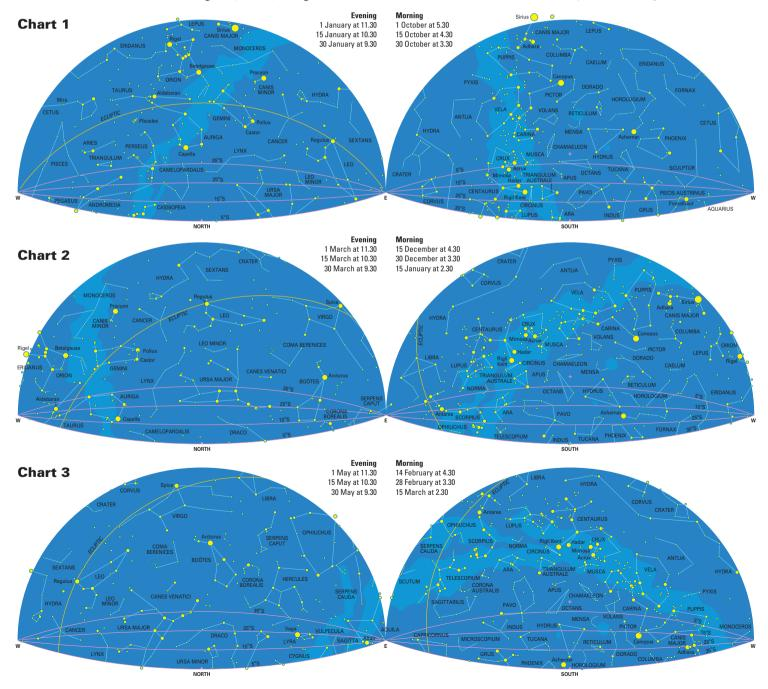
Seasonal Charts: South

G enerally, the stars in the South Polar area of the sky are brighter than those of the far north, even though the actual Pole lies in a barren region, and there is no pattern of stars so distinctive as the Great Bear – apart from the Southern Cross, which covers a much smaller area. Canopus, the brightest star in the sky apart from Sirius, has a declination of some -53 degrees, and is not visible from Europe, but rises well above the horizon from Mexico, and from Australia and New Zealand it is visible for much of the year. In the far south, too, there are the Clouds of Magellan. They are prominent naked-eye objects, and the Large Cloud can be seen without optical aid even under conditions of full moonlight.

An observer at one of the Earth's poles would see one hemisphere of the sky only, and all the visible stars would be circumpolar. It is not even strictly correct to say that Orion is visible from the entire surface of the Earth. An observer at the South Pole would never see Betelgeux, whose declination is +7 degrees. From latitudes above -83 degrees (90 - 7) Betelgeux would never rise. These charts may be used for almost all the densely populated regions of the southern hemisphere which lie between 15 and 35 degrees south. The northern view is given in the left chart, the southern in the right.

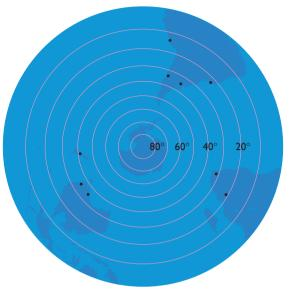
Chart 1. In January, the two most brilliant stars, Sirius and Canopus, are high up. Sirius seems appreciably the brighter of the two (magnitude -1.5 as against -0.8), but its eminence is due to its closeness rather than its real luminosity. It is an A-type Main Sequence star, only 26 times as luminous as the Sun; Canopus is an F-type supergiant, whose luminosity may be 15,000 times that of the Sun, according to one estimate, though both its distance and its luminosity are uncertain and estimates vary widely. Lower down, the Southern Cross is a prominent feature, and the brilliant pair of stars Alpha and Beta Centauri are also found in the same area. In the north, Capella is well above the horizon; Orion is not far from the zenith, and if the sky is clear a few stars of Ursa Major may be seen low over the northern horizon.

Chart 2. In March, Canopus is descending in the south-west,

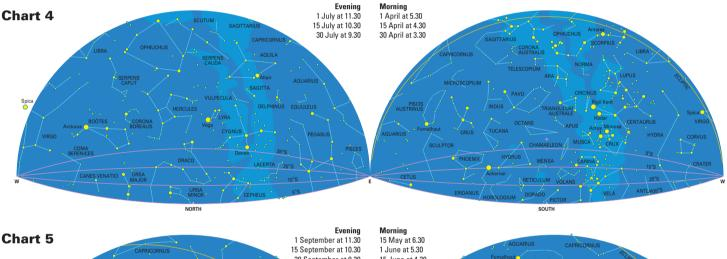


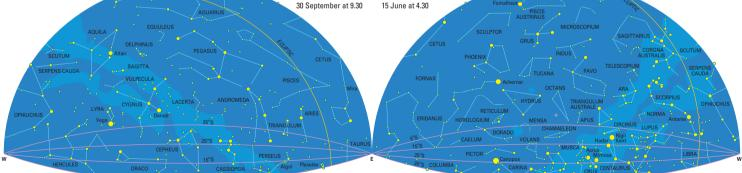
and Crux rising to its greatest altitude; the south-east is dominated by the brilliant groups of Scorpius and Centaurus. (Scorpius is a magnificent constellation. Its leading star, Antares, is well visible from Europe, but the 'tail' is too far south to be seen properly.) To the north, the Great Bear is seen; Orion is descending in the west.

Charts 3–4. The May aspect (Chart 3) shows Alpha and Beta Centauri very high up, and Canopus in the south-west; Sirius and Orion have set, but Scorpius is brilliant in the south-east. In the north, Arcturus is prominent, with Spica in Virgo near the zenith. By July (Chart 4) Vega, Altair and Deneb are all conspicuous in the north. Arcturus is still high above the north-west horizon. Antares is not far from its zenith. **Charts 5–6**. The September view (Chart 5) shows Pegasus in the north, and the 'W' of Cassiopeia is above the horizon. The Southern Cross is almost at its lowest. By November (Chart 6) Sirius and Canopus are back in view; Alpha and Beta Centauri graze the horizon, and the region of the zenith is occupied by large, comparatively barren groups such as Cetus and Eridanus.

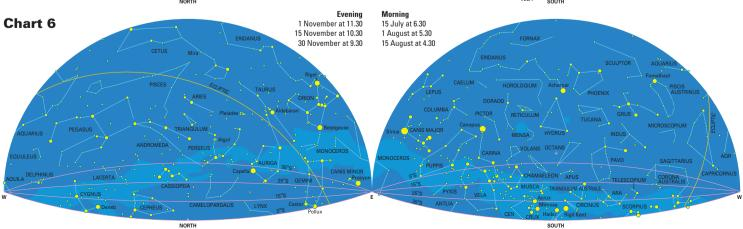


◄ For the observer in the southern hemisphere all the stars of the southern sky are visible in the course of a year, but he or she can only see a limited distance north of the celestial equator. At a latitude of x° S, the most northerly point that can be seen is 90 - x° N. Thus, for example, to an observer at latitude 50°S only the sky south of 90 - 50 (or 40°N) is ever visible.









Ursa Major, Canes Venatici, Leo Minor

Ursa Major. There can be few people who cannot recognize the Plough – alternatively nicknamed King Charles' Wain or, in America, the Big Dipper. The seven main stars make up an unmistakable pattern, but in fact only five of them share a common motion in space and presumably have a common origin; the remaining two – Dubhe and Alkaid – are moving through space in the opposite direction, so that after a sufficient length of time the plough-shape will become distorted. Of the seven, six are hot and white, but Dubhe is obviously orange; the colour is detectable with the naked eye, and binoculars bring it out well.

It is interesting that Megrez (δ Ursae Majoris) is about a magnitude fainter than the rest. In 1603 Bayer, who drew up a famous star catalogue and gave the stars their Greek letters, gave its magnitude as 2; but earlier cataloguers ranked it as 3, and there has probably been no real change. It is 65 light-years away, and 17 times as luminous as the Sun.

Of course the most celebrated star in the Great Bear is ζ (Mizar) with its naked-eye companion Alcor. Strangely, the Arabs of a thousand years ago regarded Alcor as a test of keen eyesight, but today anyone with average eyes can see it when the sky is reasonably dark and clear. A small telescope will show that Mizar itself is double, but the separation (14.4 seconds of arc) is too small for the two stars to be seen separately with the naked eye, or even binoculars. Between Alcor and the two Mizars is a fainter star which was named Sidus Ludovicianum in 1723 by courtiers of Emperor Ludwig V, who believed that it had appeared suddenly. Ludwig's Star can be seen with powerful binoculars, and it has been suggested that it might have been the 'test' referred to by the Arabs, but certainly it would have been a very severe one - even if the star is slightly variable.

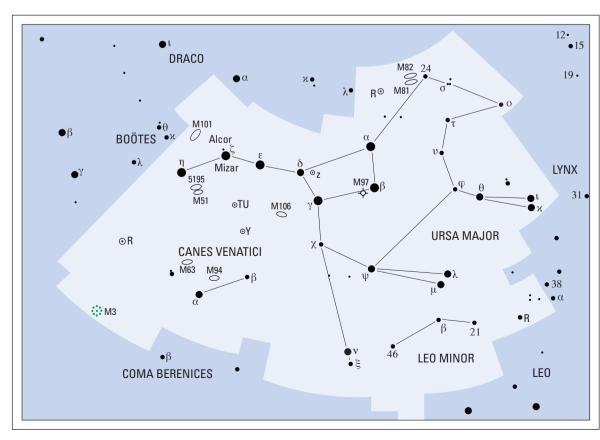
Outside the Plough pattern is a triangle of fainter stars: ψ , λ and μ . The two latter stars are in the same binocular

field, and make a good colour contrast. λ is white, while μ , with its M-type spectrum, is very red.


 ξ Ursae Majoris, close to v, was one of the first binary stars to have its orbit computed. The components are equal at magnitude 4.8, and the period is 59.8 years; but the separation is currently only about 1 arc second, so that a very small telescope will not split the pair. (Generally speaking, a 3-inch or 7.6-centimetre refractor will be able to divide pairs down to a separation of about 1.8 arc seconds, assuming that the components are more or less equal and are not too faint.) There are not many notable variables in Ursa Major, but the red semi-regular Z, easy to find because of its closeness to Megrez, is a favourite test subject for newcomers to variable-star work.

There are four Messier objects in the constellation. One of these, M97, is the famous Owl planetary nebula. It was discovered by Pierre Méchain in 1781, who recorded it as being 'difficult to see', and certainly it can be elusive; the two embedded stars which give it its owlish appearance are no brighter than magnitude 14, and the whole nebula is faint. It lies not far from β or Merak, and it can be seen with a 7.6-centimetre (3-inch) telescope when the sky is dark and clear. M81 and M82 are within binocular range, not far from 24; M81 is a spiral, while M82 is a peculiar system which is a strong radio source. Each is about 8.5 million light-years away, and they are associated with each other. The other Messier object, M101, was also discovered by Méchain; it forms an equilateral triangle with Mizar and Alkaid (ζ and η Ursae Majoris), and is a loose spiral whose surface brightness is rather low. It is face-on to us, and photographs can often show it beautifully.

Though all the main stars of Ursa Major are well below the first magnitude, their proper names are often used. There are, incidentally, two alternatives; η may be called Benetnasch as well as Alkaid, while γ is also known as Phekda or Phecda.



 Ursa Major is the most famous of all the northern constellations, and can be used as a guide to find many of the less prominent groups. The 'Plough' is only part of the entire constellation, but its seven main stars cannot be mistaken; they are circumpolar over the British Isles and parts of Europe and North America. They are always low over South Africa and Australia, but only from parts of New Zealand is the 'Plough' completely lost. Canes Venatici and Leo Minor adjoin Ursa Major; Lynx is also shown on this map, but is described with Auriga (Star Map 18).



Canes Venatici, the Hunting Dogs – Asterion and Chara – were added to the sky by Hevelius in 1690; they are held by the herdsman Boötes – possibly to stop them from chasing the Bears round the celestial pole. The only bright star, α^2 , was named Cor Caroli (Charles' Heart) by the second Astronomer Royal, Edmond Halley, in honour of King Charles I of England. The star shows interesting periodical changes in its spectrum, due probably to variations in its magnetic field. It is 65 light-years away, and 80 times as luminous as the Sun. Its companion, of magnitude 5.5, lies at a separation of over 19 seconds of arc, so that this is a very easy pair.

The semi-regular variable Y Canum Venaticorum lies about midway between Mizar and β Canum Venaticorum. It is one of the reddest stars known, and has been named La Superba; at maximum it is visible with the naked eye, but binoculars are needed to bring out its vivid colour.

M51, the Whirlpool, lies near the border of Canes Venatici, less than four degrees from Alkaid in the Great Bear. It was discovered by Messier himself in 1773, and is the perfect example of a face-on spiral; its distance is around 37 million light-years. It was the first spiral to be seen as such, by Lord Rosse in 1845.

Though a difficult binocular object, a modest telescope – say a 30-centimetre (12-inch) – is adequate to show its form; it is linked with its companion, NGC5195. M94, not far from Cor Caroli, is also a face-on spiral, and though it is small it is not difficult to find, because its nucleus is bright and distinct.

The other Messier spirals in Canes Venatici, M63 and M106, are less striking. M63 is also a spiral, but the arms are much less obvious. And M106 – added later to the Messier catalogue – has one arm which is within range of a 25-centimetre reflector.

M3 is one of the most splendid globular clusters in the sky. It lies almost midway between Cor Caroli and Arcturus, near the fainter star Beta Comae (magnitude 4.6) and is easy to find with binoculars, while it can be partly resolved into stars with a telescope of more than 8-centimetre aperture. Like all globular clusters, it is a very long way away – over 48,000 light-years – and is particularly rich in RR Lyrae variables. The total mass has been given as around 245,000 times that of the Sun. Not surprisingly, it is a favourite target for amateur astrophotographers. The integrated magnitude is about 6.4, so that it is not very far below naked-eye visibility; Messier discovered it in the year 1764.

Leo Minor is a small constellation with very dubious claims to a separate identity; it was first shown by Hevelius, on his maps of 1690. The system of allotting Greek letters has gone badly wrong here, and the only star so honoured is β , which is not even the brightest star in the group. The leader is 46, which has been given a separate name: Praecipua. It is in the same binocular field as v and ξ Ursae Majoris, and can be identified by its decidedly orange colour. The only object of any interest is the Mira-type variable R Leonis Minoris, which can reach magnitude 6.3 at maximum, but sinks to below 13 when at its faintest.

Hevelius had a habit of creating new constellations. Some of these have survived; as well as Leo Minor, there are Camelopardalis, Canes Venatici, Lacerta, Lynx, Scutum, Monoceros, Sextans and Vulpecula, while others, such as Triangulum Minor (the Little Triangle) and Cerberus (Pluto's three-headed dog), have now been rejected. The constellation Leo Minor – which has no mythological significance – was formerly included in Ursa Major, and logically should probably have remained there.



◄ The Whirlpool Galaxy, M51, in Canes Venatici, imaged by the NOAO Mosaic CCD camera at the Kitt Peak National Observatory. The Whirlpool Galaxy consists of NGC5194, a large spiral galaxy, and a smaller companion, NGC5195. The red areas are nebulae within the galaxy. M51 is about 31 million light-years away.

				URSA MA	A J O R			
BRIGH	ITEST ST.	A R S						
No. S	tar h	R.A.	s	Dec. "	Mag.	Spectrum	Proper name	
	ε 12	54	02	+55 57 35	1.77	A0	Alioth	
	α 11	03	44	+61 45 03	1.79	K0	Dubhe	
	η 13	47	32	+49 18 48	1.86	B3	Alkaid	
	ζ 13	23	56	+54 55 31	2.09	A0	Mizar	
	β 11	01	50	+56 22 56	2.37	A1	Merak	
	γ 11 ψ 11	53 09	50 40	+53 41 41 +44 29 54	2.44 3.01	A0 K1	Phad	
	ψ 11 μ 10	22	20	+44 29 54 +41 29 58	3.05	MO	Tania Australis	
	ι 08	59	12	+48 02 29	3.14	A7	Talita	
	θ 09	32	51	+51 40 38	3.17	F6		
69	δ 12	15	25	+57 01 57	3.31	A3	Megrez	
	o 08	30	16	+60 43 05	3.36	G4	Muscida	
	λ 10	17	06	+42 54 52	3.45	A2	Tania Borealis	
	v 11	18	29	+33 05 39	3.48	K3	Alula Borealis	
		AIN	apran) (3.60), h (3.67), χ (Alkafzal	1) (3.71), ξ(3.79), 10(4.01).		
VARIA Star	BLES R.A.		Dee	Panga	Tumo	Period	Chaotrum	
Star	h m		Dec.	Range (mags)	Туре	(d)	Spectrum	
R	10 44.6		+68 47	6.7–13.4	Mira	302	М	
z	11 56.5		+57 52	6.8–9.1	Semi-reg.		M	
DOUB	IES							
Star	R.A.		Dec.	P.A.	Sep.	Mags		
•	h m		° ′	0		inage		
ν	11 18.5		+33 06	147	7.2	3.5, 9.9		
ζ	13 23.9		+54 56	∫AB 152	14.4	2.3, 4.0	Mizar/Alcor	
				LAC 071	708.7	2.1, 4.0		
CLUS	TERS AND	NE	BULAE					
M	NGC		.A.	Dec.	Mag. Di	imensions	Туре	
81	3031	h 09	m 55.6		6.9 2		Ch. malauni	
82	3034	09	55.8	+69 04 +69 41		5.7 × 14.1 11.2 × 4.6	Sb galaxy Peculiar galaxy	
97	3587	11	14.8	+55 01	12	194"	Planetary (Owl	
							Nebula)	
							0	
101	5457	14	03.2	+54 21	7.7 2	6.9 imes 26.3	Sc galaxy	
101	5457	14				6.9 × 26.3	Sc galaxy	1
			(7.7 2 NATICI	6.9 × 26.3	Sc galaxy	
BRIGH	ITEST ST.	A R S	(CANES VE	NATICI	-		
BRIGH	ITEST ST. tar	ARS R.A.	(6.9 × 26.3 Spectrum	Sc galaxy Proper name	
BRIGH No. S	ITEST ST.	A R S	(CANES VE Dec.	NATICI	-		
BRIGH No. S	ITEST ST. tar	A R S R.A. m 56	s 02	CANES VE	NATICI Mag.	Spectrum	Proper name	
BRIGH No. S	ITEST ST tar π² 12 ve mag. 4.3: β (A R S R.A. m 56	s 02	CANES VE	NATICI Mag.	Spectrum	Proper name	
BRIGH No. S 12 (Also abo	ITEST ST tar π² 12 ve mag. 4.3: β (A R S R.A. m 56	s 02 a) (4.26). Dec.	CANES VE	NATICI Mag.	Spectrum A0p Period	Proper name	
BRIGH No. S 12 Also abo V ARIA Star	ITEST ST tar h μ ² 12 ve mag. 4.3: β (NBLES R.A. h m	A R S R.A. m 56	s 02 a) (4.26). Dec.	Dec. +38 19 06 Range (mags)	MATICI Mag. 2.90 Type	Spectrum A0p Period (d)	Proper name Cor Caroli Spectrum	
BRIGH No. S 12 d Also abo V ARIA Star R	ITEST ST tar h x ² 12 ve mag. 4.3: β (A B L E S R.A. h m 13 49.0	A R S R.A. m 56	s 02 a) (4.26). Dec. +39 33	Dec. +38 19 06 Range (mags) 6.5–12.9	NATICI Mag. 2.90 Type Mira	Spectrum A0p Period (d) 329	Proper name Cor Caroli Spectrum M	
BRIGH No. S 12 d Also abo V ARIA Star R TU	ITEST ST tar h x² 12 ve mag. 4.3: β (NBLES R.A. h m 13 49.0 12 54.9	A R S R.A. m 56	s 02 a) (4.26). Dec. +39 33 +47 12	Dec. +38 19 06 Range (mags) 6.5-12.9 5.6-6.6	NATICI Mag. 2.90 Type Mira Semi-reg.	Spectrum A0p Period (d) 329 50	Proper name Cor Caroli Spectrum M	
BRIGH No. S 12 d Also abo V ARIA Star R TU Y	ITEST ST. tar h x² 12 ve mag. 4.3; 6 R.A. BLES R.A. h m 13 49.0 12 54.9 12 45.1	A R S R.A. m 56	s 02 a) (4.26). Dec. +39 33	Dec. +38 19 06 Range (mags) 6.5–12.9	NATICI Mag. 2.90 Type Mira	Spectrum A0p Period (d) 329 50	Proper name Cor Caroli Spectrum M	
BRIGH No. S 12 G Also abo V ARIA Star R TU Y DOUB	ITEST ST tar h a ² 12 ve mag. 4.3: β (VBLES R.A. h m 13 49.0 12 54.9 12 45.1 LE	A R S R.A. m 56	s 02 a) (4.26). Dec. +39 33 +47 12 +45 26	Dec. , " +38 19 06 Range (mags) 6.5–12.9 5.6–6.6 4.8–6.6	NATICI Mag. 2.90 Type Mira Semi-reg. Semi-reg.	Spectrum A0p Period (d) 329 50 157	Proper name Cor Caroli Spectrum M	
BRIGH No. S 12 d Also abo V ARIA Star R TU Y	ITEST ST. tar h x² 12 ve mag. 4.3: β (KBLES R.A. h m 13 49.0 12 54.9 12 45.1 LE R.A.	A R S R.A. m 56	s 02 a) (4.26). Dec. +39 33 +47 12	Dec. +38 19 06 Range (mags) 6.5-12.9 5.6-6.6	NATICI Mag. 2.90 Type Mira Semi-reg.	Spectrum A0p Period (d) 329 50	Proper name Cor Caroli Spectrum M	
BRIGH No. S 12 G Also abo V ARIA Star R TU Y DOUB	TTEST ST. tar h x ² 12 ve mag. 4.3; 6 BLES R.A. h m 13 49.0 12 54.9 12 45.1 LE R.A. h m	A R S R.A. m 56	s 02 a) (4.26). Dec. +39 33 +47 12 +45 26 Dec.	Dec. 	NATICI Mag. 2.90 Type Mira Semi-reg. Semi-reg.	Spectrum A0p Period (d) 329 50 157 157 Mags	Proper name Cor Caroli Spectrum M	
BRIGH No. S 12 α Also abo VARIA Star R TU Y DOUB Star α ²	ITEST ST tar h x ² 12 vormag. 4.3; β (BLES R.A. h m 13 49.0 12 54.9 12 45.1 LE R.A. h m 12 56.0	A R S R.A. 56 Chara	s 02 a) (4.26). Dec. +39 +37 +47 12 +45 26 Dec. +38 19	Dec. , " +38 19 06 Range (mags) 6.5–12.9 5.6–6.6 4.8–6.6	NATICI Mag. 2.90 Type Mira Semi-reg. Semi-reg.	Spectrum A0p Period (d) 329 50 157	Proper name Cor Caroli Spectrum M	
B R I G H No. S 12 G Also abo V A R I A Star R TU Y D O U B Star	ITEST ST tar h x ² 12 ve mag. 4.3; β (BLES R.A. h m 13 49.0 12 54.9 12 45.1 LE R.A. h m 12 56.0	A R S R.A. m 56 Chara	s 02 a) (4.26). Dec. +39 33 +47 12 +45 26 Dec. °	Dec. 	NATICI Mag. 2.90 Type Mira Semi-reg. Semi-reg. Sep. " 19.4	Spectrum A0p Period (d) 329 50 157 157 Mags	Proper name Cor Caroli Spectrum M M N	
BRIGH No. S ^a 12 α Also abo V ARIA Star R TU Y DOUB Star α ² CLUS	ITEST ST, tar h ta² 12 ve mag. 4.3: β (ve tag. 4.3: β (ve t	A R S R.A. m 56 Chara	s 02 2) (4.26). Dec. +39 33 +47 12 +45 26 Dec. +38 19 E B U L A E	CANES VE Dec. +38 19 06 Range (mags) 6.5-12.9 5.6-6.6 4.8-6.6 P.A. 22.9 Dec. , ,	NATICI Mag. 2.90 Type Mira Semi-reg. Semi-reg. Sep. " 19.4	Spectrum A0p Period (d) 329 50 157 Mags 2.9, 5.5	Proper name Cor Caroli Spectrum M	
BRIGH No. S ² 12 α Also abo VARIA Star R TU Y DOUB Star α ² CLUS ⁷ M 3	ITEST ST tar h x ² 12 ve mag. 4.3: β (BLES R.A. h m 13 49.0 12 54.9 12 45.1 LE R.A. h m 12 56.0 TERS AND NGC 5272	A R S R.A. m 56 Chara Chara N E R h 13	s 02 2) (4.26). Dec. +39 +47 +47 12 +45 26 Dec. +38 19 E U L A E . . . 42.2	CANES VE Dec. ' " +38 19 06 Range (mags) 6.5-12.9 5.6-6.6 4.8-6.6 P.A. 22.9 Dec. +28 23	NATICI Mag. 2.90 Type Mira Semi-reg. Semi-reg. Sep. 19.4 Mag. Di 6.4	Spectrum A0p Period (d) 329 50 157 Mags 2.9, 5.5 	Proper name Cor Caroli Spectrum M M N	
BRIGH No. S 12 α Also abo VARIA Star R TU Y DOUB Star α ² CLUS M	TTEST ST. tar h x ² 12 ve mag. 4.3; 6 BLES R.A. h m 13 49.0 12 54.9 12 45.1 LE R.A. h m 12 56.0 TERS AND NGC	ARS R.A. 56 Chara	s 02 02 (4.26). Dec. , +39 33 +47 12 +45 26 Dec. , +38 19 E BULAE .A. m	CANES VE Dec. +38 19 06 Range (mags) 6.5-12.9 5.6-6.6 4.8-6.6 P.A. 22.9 Dec. , ,	NATICI Mag. 2.90 Type Mira Semi-reg. Semi-reg. Sep. 19.4 Mag. Di 6.4	Spectrum A0p Period (d) 329 50 157 Mags 2.9, 5.5	Proper name Cor Caroli Spectrum M N N Type Globular cluster Sc galaxy	
BRIGH No. S 12 α Also abo VARIA Star R TU Y DOUB Star α ² CLUS M 3 51	ITEST ST. tar h x² 12 ve mag. 4.3; 6 R.A. h m 13 49.0 12 54.9 12 45.1 LE R.A. h m 12 56.0 TERS A N D NGC 5272 5195	A R S R.A. m 56 Chara Chara N E R h 13 13	s 02 02 (4.26). Dec. +39 33 +47 12 +45 26 Dec. +38 19 E BULAE A. m 42.2 29.9	CANES VE Dec. ' '' +38 19 06 Range (mags) 6.5-12.9 5.6-6.6 4.8-6.6 P.A. 22.9 Dec. ' ' +28 23 +47 12	NATICI Mag. 2.90 Type Mira Semi-reg. Semi-reg. Sep. " 19.4 Mag. Di 6.4 8.4	Spectrum A0p Period (d) 329 50 157 Mags 2.9, 5.5 	Proper name Cor Caroli Spectrum M M N Type Globular cluster Sc galaxy (Whirlpool)	
BRIGH No. S ² 12 α Also abo VARIA Star R TU Y DOUB Star α ² CLUS ⁷ M 3 51	ITEST ST. tar h x² 12 ve mag. 4.3: β ((BLES R.A. h m 13 49.0 12 54.9 12 45.1 LE R.A. h m 12 56.0 FERS A N D NGC 5272 5195 5055	A R S R.A. m 56 Chara Chara N E R h 13 13	s 02 (4.26). Dec. +39 +47 +47 +45 26 Dec. +38 19 E U L A E . 42.2 29.9 15.8	CANES VE Dec. "" +38 19 06 Range (mags) 6.5–12.9 5.6–6.6 4.8–6.6 P.A. 22.9 Dec. +28 23 +47 12 +42 02	NATICI Mag. 2.90 Type Mira Semi-reg. Semi-reg. Sep. " 19.4 Mag. Di 6.4 8.4	Spectrum A0p Period (d) 329 50 157 Mags 2.9, 5.5 imensions , 16.2 11.0 × 7.8 12.3 × 7.6	Proper name Cor Caroli Spectrum M M N N Type Globular cluster Sc galaxy (Whirlpool) Sb galaxy	
B R I G H No. Star 12 G Also abo V A R I A Star R TU Y D O U B Star α² C L U S T M 3 51 63 94 Star	ITEST ST. tar h a² 12 ve mag. 4.3: β (K NBLES R.A. h m 13 49.0 12 54.9 12 45.1 LE R.A. h m 12 56.0 TERS A N D NGC 5272 5195 5055 4736	A R S R.A. m 56 Chara Chara h 13 13 13 13	s 02 02 +39 (4.26). Dec. +47 12 +45 26 Dec. +38 19 E U L A E . A. m 42.2 29.9 15.8 50.9	CANES VE Dec. ''' +38 19 06 Range (mags) 6.5–12.9 5.6–6.6 4.8–6.6 P.A. 22.9 Dec. +28 23 +47 12 +42 02 +41 07	NATICI Mag. 2.90 Type Mira Semi-reg. Semi-reg. Sep. 19.4 Mag. Di 6.4 8.4 8.4	Spectrum A0p Period (d) 329 50 157 Mags 2.9, 5.5 imensions 16.2 11.0 × 7.8 12.3 × 7.6 11.0 × 9.1	Proper name Cor Caroli Spectrum M M N N Type Globular cluster Sc galaxy (Whirlpool) Sb galaxy Sb galaxy	
BRIGH No. S ² 12 α Also abo VARIA Star R TU Y DOUB Star α ² CLUS ⁷ M 3 51	ITEST ST. tar h x² 12 ve mag. 4.3: β ((BLES R.A. h m 13 49.0 12 54.9 12 45.1 LE R.A. h m 12 56.0 FERS A N D NGC 5272 5195 5055	A R S R.A. m 56 Chara Chara N E R h 13 13	s 02 (4.26). Dec. +39 +47 +47 +45 26 Dec. +38 19 E U L A E	CANES VE Dec. "" +38 19 06 Range (mags) 6.5–12.9 5.6–6.6 4.8–6.6 P.A. 22.9 Dec. +28 23 +47 12 +42 02	NATICI Mag. 2.90 Type Mira Semi-reg. Semi-reg. Sep. " 19.4 Mag. Di 6.4 8.4 6.4 8.4	Spectrum A0p Period (d) 329 50 157 Mags 2.9, 5.5 imensions , 16.2 11.0 × 7.8 12.3 × 7.6	Proper name Cor Caroli Spectrum M M N N Type Globular cluster Sc galaxy (Whirlpool) Sb galaxy	
B R I G H No. Star 12 G Also abo V A R I A Star R TU Y D O U B Star α² C L U S T M 3 51 63 94 Star	ITEST ST. tar h x² 12 ve mag. 4.3; 6 R.A. h m 13 49.0 12 54.9 12 45.1 LE R.A. h m 12 56.0 TERS A N D NGC 5272 5195 5055 4736 4258	A R S R.A. 56 Chara 13 13 13 12 12	s 02 02 (4.26). Dec. , +39 33 +47 12 +45 26 Dec. , +38 19 E ULAE A. m 42.2 29.9 15.8 50.9 19.0	CANES VE Dec. ' " +38 19 06 Range (mags) 6.5-12.9 5.6-6.6 4.8-6.6 P.A. 22.9 Dec. ' ' +28 23 +47 12 +42 02 +41 07 +47 18	NATICI Mag. 2.90 Type Mira Semi-reg. Semi-reg. Sep. " 19.4 Mag. Di 6.4 8.4 6.4 8.4	Spectrum A0p Period (d) 329 50 157 Mags 2.9, 5.5 16.2 11.0 × 7.8 12.3 × 7.6 11.0 × 9.1 18.2 × 7.9	Proper name Cor Caroli Spectrum M M N Type Globular cluster Sc galaxy (Whirlpool) Sb galaxy Sb galaxy Sb galaxy	
B R I G H No. Star 12 G Also abo V A R I A Star R TU Y D O U B Star α² C L U S T M 3 51 63 94 Star	ITEST ST. tar h x² 12 ve mag. 4.3; 6 R.A. h m 13 49.0 12 54.9 12 45.1 LE R.A. h m 12 56.0 TERS A N D NGC 5272 5195 5055 4736 4258	A R S R.A. 56 Chara 13 13 13 12 12	s 02 02 (4.26). Dec. , +39 33 +47 12 +45 26 Dec. , +38 19 E ULAE A. m 42.2 29.9 15.8 50.9 19.0	CANES VE Dec. * " +38 19 06 Range (mags) 6.5-12.9 5.6-6.6 4.8-6.6 P.A. 22.9 Dec. * 28 23 +47 12 +42 02 +41 07 +47 18 +47 16	NATICI Mag. 2.90 Type Mira Semi-reg. Sep. 19.4 Mag. Di 6.4 8.4 8.6 8.2 8.3 9.6	Spectrum A0p Period (d) 329 50 157 Mags 2.9, 5.5 16.2 11.0 × 7.8 12.3 × 7.6 11.0 × 9.1 18.2 × 7.9	Proper name Cor Caroli Spectrum M M N N Type Globular cluster Sc galaxy (Whiripool) Sb galaxy Sb galaxy Sb galaxy Sb galaxy Sb galaxy	
B R I G H No. S 12 α Also abo V A R I A Star TU Y D O U B Star α² CLUS M 3 51 63 94 106	ITEST ST. tar h x² 12 ve mag. 4.3; β (B L E S R.A. h m 13 49.0 12 54.9 12 45.1 LE R.A. h m 12 56.0 TERS A N D NGC 5055 5055 4736 4258 5195	A R S R.A. 56 Chara 13 13 13 12 12 13	s 02 02 (4.26). Dec. , +39 33 +47 12 +45 26 Dec. , +38 19 E ULAE 29.9 15.8 50.9 19.0 30.0	CANES VE Dec. ' " +38 19 06 Range (mags) 6.5-12.9 5.6-6.6 4.8-6.6 P.A. 22.9 Dec. +28 23 +47 12 +42 02 +41 07 +47 18 +47 16 LEO MII	NATICI Mag. 2.90 Type Mira Semi-reg. Semi-reg. Semi-reg. 3 Sep. " 19.4 Mag. Di 6.4 8.4 8.4 8.4 8.4 8.2 8.3 9.6	Spectrum A0p Period (d) 329 50 157 Mags 2.9, 5.5 imensions 16.2 11.0 × 7.8 12.3 × 7.6 11.0 × 9.1 18.2 × 7.9 5.4 × 4.3	Proper name Cor Caroli Spectrum M M N N Type Globular cluster Sc galaxy (Whirlpool) Sb galaxy Sb galaxy Sb galaxy Sb galaxy Sb galaxy Sb galaxy Sb galaxy Sb galaxy Sb galaxy	
B R I G H No. Star 12 G Also abo V A R I A Star TU Y D O U B Star G CLUS M 3 51 63 94 106 The bright	TTEST ST tar h x ² 12 ve mag. 4.3; 6 (BLES R.A. h m 13 49.0 12 54.9 12 45.1 LE R.A. h m 12 56.0 TERS AND NGC 5272 5195 5055 4736 4258 5195 5195	A R S R.A. 56 Chara 13 13 13 12 12 13	s 02 02 (4.26). Dec. , +39 33 +47 12 +45 26 Dec. , +38 19 E ULAE 29.9 15.8 50.9 19.0 30.0	CANES VE Dec. * " +38 19 06 Range (mags) 6.5-12.9 5.6-6.6 4.8-6.6 P.A. 22.9 Dec. * 28 23 +47 12 +42 02 +41 07 +47 18 +47 16	NATICI Mag. 2.90 Type Mira Semi-reg. Semi-reg. Semi-reg. 3 Sep. " 19.4 Mag. Di 6.4 8.4 8.4 8.4 8.4 8.2 8.3 9.6	Spectrum A0p Period (d) 329 50 157 Mags 2.9, 5.5 imensions 16.2 11.0 × 7.8 12.3 × 7.6 11.0 × 9.1 18.2 × 7.9 5.4 × 4.3	Proper name Cor Caroli Spectrum M M N N Type Globular cluster Sc galaxy (Whirlpool) Sb galaxy Sb galaxy Sb galaxy Sb galaxy Sb galaxy Sb galaxy Sb galaxy Sb galaxy Sb galaxy	
B R I G H No. Si 12 G Also abo V A R I A Star R TU Y D O U B Star α² C L U S T M 3 51 63 94 106 The bright V A R I A	ITEST ST. tar h x² 12 ve mag. 4.3: β ((BLES R.A. h m 12 54.9 12 45.1 LE R.A. h m 12 56.0 FERS A N D NGC 5272 5195 5055 4736 4258 5195 5195 intest star is 46 N B L E	A R S R.A. 56 Chara 13 13 13 12 12 13	s 02 (4.26). Dec. , +39 33 +47 12 +45 26 Dec. , +38 19 E ULAE A. m 42.2 29.9 15.8 50.9 19.0 30.0	CANES VE Dec. "" +38 19 06 Range (mags) 6.5-12.9 5.6-6.6 4.8-6.6 P.A. 22.9 Dec. +28 23 +47 12 +42 02 +41 07 +47 18 +47 16 LEO MIN 10h 53m, dec. +34°	N A TICI Mag. 2.90 Type Mira Semi-reg. Sep. " 19.4 Mag. Di 6.4 8.4 8.6 8.2 8.3 9.6 N O R 13', mag. 3.83.	Spectrum A0p Period (d) 329 50 157 Mags 2.9, 5.5 imensions , 16.2 11.0 × 7.8 12.3 × 7.6 11.0 × 9.1 18.2 × 7.9 5.4 × 4.3 Also above mag	Proper name Cor Caroli Spectrum M M N N Type Globular cluster Sc galaxy (Whirippol) Sb galaxy Sb galaxy S	
B R I G H No. Star 12 G Also abo V A R I A Star TU Y D O U B Star G CLUS M 3 51 63 94 106 The bright	R.A. h x² 12 ve mag. 4.3; 6/ K.A. h m 12 54.9 12 54.9 12 54.9 12 45.1 LE R.A. h m 12 56.0 FERS A N D NGC 5272 5195 5055 4258 5195 intest star is 46 NB LE R.A. K.A.	A R S R.A. 56 Chara 13 13 13 12 12 13	s 02 02 (4.26). Dec. , +39 33 +47 12 +45 26 Dec. , +38 19 E ULAE 29.9 15.8 50.9 19.0 30.0	CANES VE Dec. '' +38 19 06 Range (mags) 6.5-12.9 5.6-6.6 4.8-6.6 P.A. 22.9 Dec. '' +28 23 +47 12 +42 02 +41 07 +47 18 +47 16 LEO MII 10h 53m, dec. +34°	NATICI Mag. 2.90 Type Mira Semi-reg. Semi-reg. Semi-reg. 3 Sep. " 19.4 Mag. Di 6.4 8.4 8.4 8.4 8.4 8.2 8.3 9.6	Spectrum A0p Period (d) 329 50 157 Mags 2.9, 5.5 imensions , 16.2 11.0 × 7.8 12.3 × 7.6 11.0 × 7.8 12.3 × 7.6 11.0 × 9.1 18.2 × 7.9 5.4 × 4.3 Also above mag Period	Proper name Cor Caroli Spectrum M M N N Type Globular cluster Sc galaxy (Whirlpool) Sb galaxy Sb galaxy Sb galaxy Sb galaxy Sb galaxy Sb galaxy Sb galaxy Sb galaxy Sb galaxy	
B R I G H No. Si 12 G Also abo V A R I A Star R TU Y D O U B Star α² C L U S T M 3 51 63 94 106 The bright V A R I A	ITEST ST. tar h x² 12 ve mag. 4.3: β ((BLES R.A. h m 12 54.9 12 45.1 LE R.A. h m 12 56.0 FERS A N D NGC 5272 5195 5055 4736 4258 5195 5195 intest star is 46 N B L E	A R S R.A. 56 Chara 13 13 13 12 12 13	s 02 02 0) (4.26). Dec., +39 33 +47 12 +45 26 Dec., +38 19 E ULAE A. m 42.2 29.9 15.8 50.9 19.0 30.0	CANES VE Dec. "" +38 19 06 Range (mags) 6.5-12.9 5.6-6.6 4.8-6.6 P.A. 22.9 Dec. +28 23 +47 12 +42 02 +41 07 +47 18 +47 16 LEO MIN 10h 53m, dec. +34°	N A TICI Mag. 2.90 Type Mira Semi-reg. Sep. " 19.4 Mag. Di 6.4 8.4 8.6 8.2 8.3 9.6 N O R 13', mag. 3.83.	Spectrum A0p Period (d) 329 50 157 Mags 2.9, 5.5 imensions , 16.2 11.0 × 7.8 12.3 × 7.6 11.0 × 9.1 18.2 × 7.9 5.4 × 4.3 Also above mag	Proper name Cor Caroli Spectrum M M N N Type Globular cluster Sc galaxy (Whirippol) Sb galaxy Sb galaxy S	

Magnitudes

-1

٥

1

2

3

4

5

Variable star © •

Galaxy

00

 $\phi \phi$

Planetary nebula

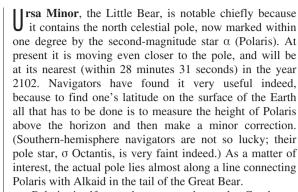
Gaseous nebula

Globular cluster

Open cluster

**

Ursa Minor, Draco



Polaris itself was known to the early Greeks as 'Phoenice', and another name for it, current during the 16th and 17th centuries, was Cynosura. It is of spectral type F8, so that in theory it should look slightly yellowish, but most observers will certainly call it white. The ninth-magnitude companion, lying at a distance of over 18 seconds of arc, is by no means a difficult object; it was discovered in 1780 by William Herschel, and is said to have been glimpsed with a 5-centimetre (2-inch) telescope, though at least a 7.6-centimetre (3-inch) instrument is needed to show it clearly. Polaris lies at a distance of 430 light-years. It is a powerful star, about 2500 times as luminous as the Sun.

The only other reasonably bright star in Ursa Minor is β (Kocab), which is very different from Polaris; it is of type K, and its orange colour is evident even with the naked eye. It is 29 light-years from us, and equal to 95 Suns. Kocab and its neighbour γ (Pherkad Major) are often called 'the Guardians of the Pole'. The rest of the Little Bear pattern is very dim, and any mist or moonlight will drown it. Neither are there any other objects of immediate interest.

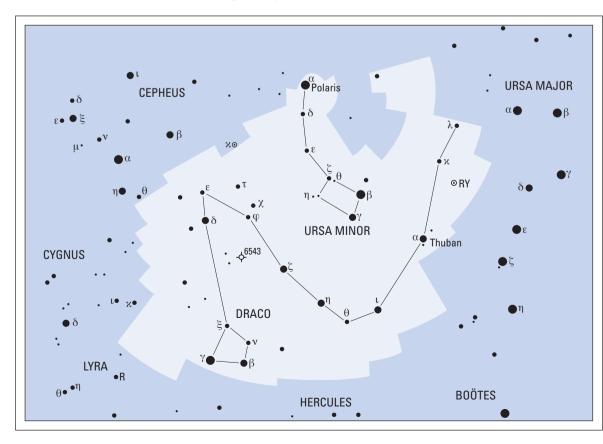
Draco, the Dragon, is a large constellation, covering more than 1000 square degrees of the sky, but it contains no

really bright stars. It is not difficult to trace. Beginning more or less between the Pointers and Polaris, it winds its way around Ursa Minor, extending up to Cepheus and then towards Lyra; the 'head', not far from Vega, is the most prominent part of the constellation, and is made up of γ (Eltamin), β , ν and ξ . ν is a particularly wide, easy double, with equal components; really keen-sighted people claim to be able to split it with the naked eye, and certainly it is very evident with binoculars. The two are genuinely associated, and share a common motion through space, but the real separation between them is of the order of 350,000 million kilometres. Each component is about 11 times as luminous as the Sun.

Eltamin is an ordinary orange star, 100 light-years away and 107 times as luminous as the Sun, but it has a place in scientific history because of observations made of it in 1725–6 by James Bradley, later to become Astronomer Royal. Bradley was attempting to measure stellar parallaxes, and Eltamin was a suitable target because it passed directly over Kew, in Outer London, where Bradley had his observatory. He found that there was indeed a displacement, but was too large to be put down to parallax – and this led him on to the discovery of the aberration of light, which is an apparent displacement of a stationary object when observed from a moving one.

 ϵ Draconis, close to the rather brighter δ , is an easy double. The primary was once suspected of being variable between magnitudes 3³/₄ and 4³/₄, but this has not been confirmed. The spectral type is G8. σ Draconis or Alrakis, magnitude 4.68, is one of the closest of the naked-eye stars; its distance from us is less than 19 light-years. It is a K-type dwarf, much less luminous than the Sun.

 α Draconis (Thuban) was the north pole star at the time when the Pyramids were built. Since then the pole has shifted out of Draco into Ursa Minor; in the future it will migrate through Cepheus and Cygnus, reaching Lyra in 12,000 years from now – though Vega will never be as



◄ The north celestial pole is marked within one degree by Polaris in Ursa Minor. All the constellations shown here are circumpolar from Britain and much of Europe and North America. Polaris can be identified by using the 'Pointers', Merak and Dubhe, as guides; Draco sprawls from the region near the Pointers almost as far as Vega. Lyra is shown here, but described in Star Map 8. close to the pole as Polaris is at present. The pole will then pass through Hercules, returning to Draco and again passing close to Thuban.

Though Thuban has been given the Greek letter α , it is not the brightest star in the constellation; it is well over a magnitude fainter than γ . William Herschel believed that it had faded in historic times, and certainly both Tycho Brahe and Bayer ranked Thuban as of the second magnitude but, all in all, it is not likely that there has been any real change. The distance is 230 light-years, and the luminosity 150 times that of the Sun.

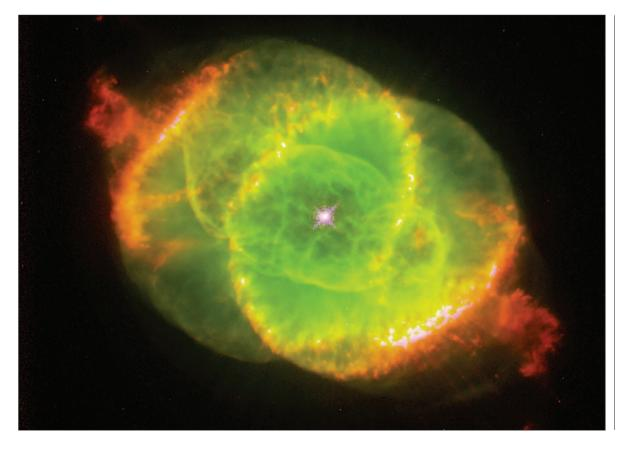
The most interesting nebular object in Draco is NGC6543 (C6), which lies almost midway between δ and ζ . It is a small but fairly bright planetary nebula, with a central star of magnitude 9.6. With a small telescope it has been described as looking like 'a luminous disk, resembling a star out of focus', and many observers have claimed that it shows a bluish colour. It was the first nebular object to be examined spectroscopically – by William Huggins in 1864. At once Huggins saw that the spectrum was of the emission type, so that it could not possibly be made up of stars. The real diameter is about one-third of a light-year; the central star is particularly hot, with a surface temperature of around 35,000 degrees C. The distance has been given as 3200 light-years.

Draco is one of the original constellations. In mythology it has been said to honour the dragon which guarded the golden apples in the Garden of the Hesperides, though it has also been said to represent the dragon which was killed by the hero Cadmus before the founding of the city of Boeotia.

Draco is also one of the largest of the constellations; it covers 1083 square degrees of the sky, and there are not very many constellations larger than that. And though Draco contains no brilliant stars, it is easy enough to identify. From Britain and similar northern latitudes it is, of course, circumpolar.

lo.	Star		R.A.			Dec		Mag.	Spectrum	Proper name
	otai	h	m	s	0	,	"	mag.	opcotrum	i roper nume
	α	02	31	50	+89	15	51	1.99	К0	Polaris
	β	14	50	42	+74	09	19	2.08	K4	Kocab
3	γ	15	20	44	+71	50	02	3.05	A3	Pherkad Major
		-	4.23),	5 (4.25). T	he other	stars	of the 'L	ittle Dipper' a	are ζ (Alifa) (4.32),	δ (Yildun) (4.36)
) (Alasco) (4.95).								
uu tar	BLE F	R.A.		Dec.		Р	.A.	Sep.	Mags	
	h	m		• •			0	"	-	
	02	31.8		+89 16		1	218	18.4	2.0, 9.0	
						D	RAC	0		
RI	GHTES	т ст								
о.	Star	h	R.A .	S	0	Dec	÷. "	Mag.	Spectrum	Proper name
3	γ	17	56	36	+51	29	20	2.23	K5	Eltamin
1	'n	16	23	59	+61	30	50	2.74	G8	Aldhibain
3	β	17	30	26	+52	18	05	2.79	G2	Alwaid
7	δ	19	12	33	+67	39	41	3.07	G9	Taïs
	ζ	17	08	47	+65	42	53	3.17	B6	Aldhibah
2		15	24	56	+58	57	58	3.29	K2	Edasich

VARI	ABLE	s							
Star	1	R.A.	D	ec.	Ran	ge	Туре	Period	Spectrum
	h	m	۰	'	(ma	- gs)		(d)	
RY	12	56.4	+66	00	5.6-8	.0	Semi-reg.	173	N
DOUE	BLES								
Star	1	R.A.	D	ec.	Р	. A .	Sep.	Mags	
	h	m	۰	'		0	"		
η	16	24.0	+61	31		142	5.2	2.7, 8.7	
ν	17	32.2	+55	11	;	312	61.9	4.9, 4.9	Binocular pair
ψ	17	41.9	+72	09		015	30.3	4.9, 6.1	
ε	19	48.2	+70	16	(016	3.1	3.8, 7.4	
CLUS	TER	S AND	NEBU	LAE					
М	С	NGC	R	. A .	D	ec.	Mag.	Dimensions	Туре
			h	m	۰	'		"	
	6	6543	7	58.7	+66	38	8.8	18 imes 350	Planetary nebula



◄ NGC 6543 (C6), the Cat's Eye Nebula. This is a complex planetary nebula, with intricate structures including concentric gas shells, jets of high-speed gas, and unusual shockinduced knots of gas. The nebula is about 1000 years old, and represents a dying star. It could even be a double-star system. It lies in Draco, and is 3000 light-years away.

Cassiopeia, Cepheus, Camelopardalis,

Cassiopeia. The W shape of the constellation Cassiopeia is unmistakable, and is of special interest because one member of the pattern is variable, while another probably is.

The confirmed variable is γ , with a peculiar spectrum which shows marked variations. No changes in light seem to have been recorded until about 1910, and the magnitude had been given as 2.25. The star then slowly brightened, and there was a rapid increase during late 1936 and early 1937, when the magnitude rose to 1.6. A decline to below magnitude 3 followed by 1940, and then came a slow brightening; ever since the mid-1950s the magnitude has hovered around 2.2, slightly fainter than Polaris and slightly brighter than β Cassiopeiae. There is certainly no period; what apparently happens is that the star throws off shells of material and brightens during the process. A few other stars of the same type are known - Pleione in the Pleiades is a good example but what are now known as 'GCAS' or Gamma Cassiopeiae variables, are rare. All of them seem to be rapid rotators. There may be a new brightening of γ at any time, so that luminosity rises to about 6000 times that of our own Sun.

 α Cassiopeiae (Shedir) is decidedly orange, with a K-type spectrum. It is 120 light-years away, and 190 times as luminous as the Sun. During the last century it was accepted as being variable, with a probable range of between magnitude 2.2 and 2.8; it was even suggested that there might be a rough period of about 80 days. Later observers failed to confirm the changes, and in modern catalogues α is often listed as 'constant', though my own observations between 1933 and the present time indicate that there are slight, random fluctuations between magnitudes 2.1 and 2.4, with a mean of 2.3. Generally speaking, the order of brilliance of the three main members of the W is γ , α , β , but this is not always the case, and watching the slight variations is a good exercise

for the naked-eye observer. β itself fluctuates very slightly, but the range is less than 0.04 of a magnitude, so that in estimating γ and α it is safe to take the magnitude of β as 2.27.

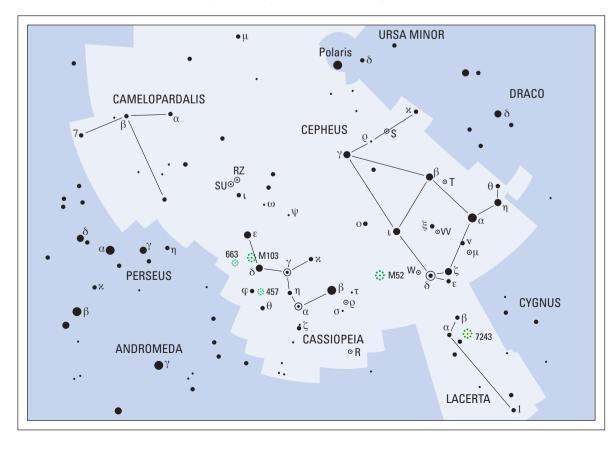
 $\varrho,$ which lies close to $\beta,$ is one of the rare class of 'hypergiant' stars – 10,000 light-years away, and 500,000 times as luminous as the Sun. Normally it is of around magnitude 4.8, comparable with σ (4.88) and τ (4.72), but occasionally it drops by two magnitudes, as it did in 1946 and 2000. It is an unstable star, and may well suffer a supernova outburst at any moment. It is an excellent target for the binocular observer.

R Cassiopeiae, a normal Mira star, can reach nakedeye visibility at maximum. The supernova of 1572 flared up near \varkappa ; the site is now identified by its radio emissions. η Cassiopeiae is a wide, easy double. ι is also easy, and there is another seventh-magnitude companion at a separation of just over 8 seconds of arc.

There are two Messier open clusters in Cassiopeia, neither of which is of special note; indeed M103 is less prominent than its neighbour NGC663 (C10), and it is not easy to see why Messier gave it preference. NGC457 (C13) is of more interest. It contains several thousands of stars, and is an easy binocular object. ϕ Cassiopeiae, magnitude 4.98, lies in its south-eastern edge, and if it is a genuine cluster member – as seems likely – it must have a luminosity well over 200,000 times that of the Sun; the distance is at least 9000 light-years.

The Milky Way crosses Cassiopeia, and the whole constellation is very rich. Here too we find the galaxies Maffei 1 and 2, which are so heavily obscured that they are difficult to see; Maffei 1 is almost certainly a member of the Local Group.

Cepheus, the King, is much less prominent than his Queen. α (Alderamin) is of magnitude 2.4, and is 45 light-years away, with a luminosity 14 times that of the Sun.



 Apart from Ursa Maior. Cassiopeia is much the most conspicuous of the far northern constellations. It and Ursa Major lie on opposite sides of the celestial pole, so that when Ursa Major is high up, Cassiopeia is low down, and vice versa - though neither actually sets over any part of the British Isles or the northern United States. Cepheus is much less prominent, and is almost lost from southern countries; Lacerta and Camelopardalis are verv obscure.

Magnitudes -1 0 1 2 3 4 5 Variable star • • Galaxy 00 Planetary nebula $\phi - \phi$ Gaseous nebula \circ Globular cluster ÷ 🕀 Open cluster **

Lacerta

The quadrilateral made up of α , β , ι and ζ is not particularly hard to identify.

The main interest in Cepheus is centred upon three variables stars: δ , μ and VV. δ is the prototype Cepheid, and has given its name to the whole class; its behaviour was explained in the 18th century by the young deaf-mute astronomer John Goodricke. It forms a small triangle with ζ (3.55) and ε (4.19) which make good comparison stars, though δ never becomes as bright as ζ . The 7.5-magnitude companion is an easy telescopic object, and seems to be genuinely associated, since it and the variable share a common motion in space.

μ Cephei is so red that William Herschel nicknamed it the Garnet Star; although the light-level is too low for the colour to be evident with the naked-eye, binoculars bring it out beautifully. The range of µ Cephei is between magnitudes 3.4 and 5.1, but the usual value is about 4.3, so that the nearby v (at magnitude 4.29) makes a convenient comparison. It has been suggested that $\boldsymbol{\mu}$ may be of the semi-regular type, but it is difficult to find any real periodicity. The distance has been given as 1500 lightyears, in which case the luminosity is more than 50,000 times that of the Sun - making it much more powerful than Betelgeux in Orion, which is of the same type. The Garnet Star is so luminous that if it were as close as, say, Pollux in Gemini, the apparent magnitude would be -7, and it would be conspicuous in the sky even in broad daylight.

VV Cephei, close to ξ (4.29), is a huge eclipsing binary of the Zeta Aurigae type. The system consists of a red supergiant together with a smaller hot blue companion; the range is small – magnitude 4.7 to 5.4 – and the orbital period is 7430 days, or 20.3 years. It is thought that the diameter of the supergiant may be as much as 1600 times that of the Sun, in which case it is one of the largest stars known. The last eclipse occurred in 1996.

The two variables in the constellation are worth mentioning. W, close to δ , is a red semi-regular with a long but uncertain period. Telescope users may care to pick out the Mira variable S, which is one of the reddest of all stars. There are no Messier objects in Cepheus.

Camelopardalis (alternatively known as Camelopardus). This is a very barren far-northern constellation, and was introduced to the sky by Hevelius in 1690. There is little really of much interest here, but it is worth noting that the three brightest stars, α , β and 7, are all very remote and luminous; 7 is well over 50,000 times as powerful as the Sun.

Lacerta. Although Lacerta the Lizard, was one of the original constellations listed by Ptolemy, it is very small and obscure. There is a small 'diamond' of dim stars, of which α is the brightest; to find them, use ζ and ε Cephei as guides. ε Cephei is just in the same binocular field with β Lacertae.

The only object of any note is the open cluster NGC7243 (C16), which forms an equilateral triangle with α and β and is just within binocular range. A bright nova (CP) flared up in Lacerta in 1936, and reached magnitude 1.9, but it faded quickly, and is now below the 15th magnitude.

BL Lacertae, which is too faint to be of interest to the user of a small telescope, was once regarded as an ordinary run-of-the-mill variable star, and was given the appropriate designation, but when its spectrum was examined it was found to be something much more dramatic, and is more akin to a quasar. It has given its name to the whole class of such objects (see page 202), which are conventionally known as 'BL Lacs'.

						CASSI	OPEIA		
BRIG No.	HTES Star	ст ст.	ARS R.A.			Dec.	Mag.	Spectrum	Proper name
27 18 11	γ α β	h 00 00 00	m 56 40 09	s 42 30 11		+60 43 00 +56 32 15 +59 08 59	2.2v 2.2v? 2.27	B0p K0 F2	Shedir Chaph
						+60 14 07 +63 40 13 +57 48 58 8), κ (4.16); next c s usually nearer 4		Α5 Β3 G0 (4.33). ϱ is an irre	Ruchbah Segin Achird gular variable which
	IABLE		-	_	ec.	Range	Туре	Period	Spectrum
Q γ	h 23 00	m 54.4 56.7		。 +58 +60	, 30 43	(mags) 4.1–6.2 1.6–3.3	? Irregular	(d) - -	F Bp
α R SU RZ	00 23 02 02	40.5 58.4 52.0 48.9		+56 +51 +68 +69	22 24 53 38	2.1–2.5? 4.7–13.5 5.7–6.2 6.2–7.7	Suspecte Mira Cepheid Algol	d – 431 1.95 1.19	K M F A
D O U Star	BLES	R.A.		De	ec.	P.A.	Sep.	Mags	
η ι	h 00 02	m 49.1 29.1		。 +57 +67	, 49 24	。 315 232	12.6 2.4	3.4, 7.5 4.9, 6.9	Binary, 480y Binary, 840y
CLU: M	STERS C	SAND NGC	R	B U I .A.	AE	Dec.	Mag. D	imensions	Туре
52 103	10 13	7654 581 663 457	h 23 01 01 01	m 24.2 33.2 46.0 19.1		+61 35 +60 42 +61 15 +58 20	6.9 7.4 7.1 6.4	13 6 116 13 round φ Cas	Open cluster Open cluster Open cluster Open cluster
			_		-	CEDU		round φ cas	
						СЕРН	EUS		
BRIG No.	H T E S Star	ST ST	ARS R.A.			Dec.	EUS Mag.	Spectrum	Proper name
	Star α γ β ζ	6T ST h 21 23 21 22 20						Spectrum A7 K1 B2 K1 K0	Proper name Alderamin Alrai Alphirk
No. 5 35 8 21 3 Also al	Star α γ β ζ η bove ma	h 21 23 21 22 20 gnitude 4	R.A. m 18 39 28 10 45 4.3: ι (s 35 21 39 51 17 (3.52),		Dec. +62 35 08 +77 37 57 +70 33 39 +58 12 05	Mag. 2.44 3.21 3.23∨ 3.35 3.43), ξ (4.29).	A7 K1 B2 K1	Alderamin Alrai
No. 5 35 8 21 3 Also al The tw	Star α β ζ η bove ma ro famou I A B L E	h 21 23 21 22 20 gnitude 4 s variabl : S R.A.	R.A. m 18 39 28 10 45 4.3: ι (s 35 21 39 51 17 (3.52), n exce		Dec. , , , , , , , , , , , , , , , , , , ,	Mag. 2.44 3.21 3.23∨ 3.35 3.43), ξ (4.29).	A7 K1 B2 K1 K0 Period	Alderamin Alrai
No. 5 35 8 21 3 Also all The tw V A R Star δ μ T VV W	α γ β ζ η bove ma ro famou I A B L h 22 21 21 21 21 21 21 21 21 21 22	h 21 23 21 22 20 gnitude 4 s variabl S S R.A. <i>m</i> 29.2 43.5 09.5 56.7 36.5	R.A. m 18 39 28 10 45 4.3: ι (s 35 21 39 51 17 (3.52), n exce • +58 +58 +68 +63 +58	ed ma ec., 25 47 29 38 26	Dec. + 62 35 08 + 77 37 57 + 70 33 39 + 58 12 05 + 61 50 20 9), 0 (4.22), v (4.25 agnitude 4 at max Range (mags) 3.5-4.4 3.4-5.1 5.2-11.3 4.8-5.4 7.0-9.2	Mag. 2.44 3.21 3.23v 3.35 3.43), ξ (4.29). imum, δ and μ. Type Cepheid Irregular Mira Eclipsing Semi-reg	A7 K1 B2 K1 K0 (d) 5.37 - 388 7430 ular Long	Alderamin Alrai Alphirk Spectrum F-G M M M+B K-M
No. 5 35 8 21 3 Also all The tw V A R Star δ μ T VV W S	Star α γ β ζ η bove ma o famou I A B L E h 22 21 21 22 21 B L E S	h 21 23 21 22 20 gnitude 4 s variabl S S R.A. m 29.2 43.5 09.5 56.7	R.A. m 18 39 28 10 45 4.3: ι (s 35 21 39 51 17 (3.52), n exce • • • • • • • • • • • • • • • • • • •	ed ma 25 47 29 38 26 37	Dec. +62 35 08 +77 37 57 +70 33 39 +58 12 05 +61 50 20 9), θ (4.22), v (4.25 agnitude 4 at max Range (mags) 3.5–4.4 3.4–5.1 5.2–11.3 4.8–5.4 7.0–9.2 7.4–12.9 P.A.	Mag. 2.44 3.21 3.23v 3.35 3.43), ξ (4.29). imum, δ and μ. Type Cepheid Irregular Mira Eclipsing	A7 K1 B2 K1 K0 Period (d) 5.37 - - 388 7430	Alderamin Alrai Alphirk Spectrum F-G M M M+B
No. 5 35 8 21 3 Also al The tw V AR δ μ T VV W S D O U Star χ	α γ β ζ η β bove ma ro ro famou I A B L E I h 22 21 21 21 21 21 21 B L E S I h 20	h 21 23 21 22 20 30 30 30 30 30 43.5 09.5 56.7 36.5 35.2 R.A. m 08.9	R.A. m 18 39 28 10 45 4.3: ι (s 335 21 39 51 17 3.52), n exce +58 +58 +68 +68 +68 +68 +58 +78 De *	ed ma ec., 25 47 29 38 26 37 26 37 ec., 43	Dec. + 62 35 08 +77 37 57 +70 33 39 +58 12 05 +61 50 20 9), θ (4.22), v (4.25 agnitude 4 at max Range (mags) 3.5-4.4 3.4-5.1 5.2-11.3 4.8-5.4 7.0-9.2 7.4-12.9 P.A. 222	Mag. 2.44 3.21 3.23v 3.5 3.43), ξ (4.29). imum, δ and μ. Type Cepheid Irregular Mira Eclipsing Semi-reg Mira Sep. " 7.4	A7 K1 B2 K1 K0 Period (d) 5.37 - - - - - - - - - - - - - - - - - - -	Alderamin Alrai Alphirk Spectrum F-G M M M+B K-M
No. 5 35 8 21 3 Also al The tw V A R Star δ μ T VV S D O U Star	Star α γ β ζ η bove ma o famou IABLE 1 22 21 21 22 21 BLES μ h	h 21 23 21 22 20 gnitude 4 s variabl S R.A. m 29.2 43.5 56.7 36.5 35.2 R.A. m	R.A. m 18 39 28 10 45 4.3: ι (s 35 21 39 51 17 3.52), n exce +58 +58 +68 +68 +58 +78	ed ma 25 47 29 38 26 37 6.	Dec. , , , , , , , , , , , , , , , , , , ,	Mag. 2.44 3.21 3.23v 3.35 3.43), ξ (4.29). imum, δ and μ. Type Cepheid Irregular Mira Eclipsing Semi-reg Mira Sep.	A7 K1 B2 K1 K0 Period (d) 5.37 - 388 7430 Long 487 Mags	Alderamin Alrai Alphirk Spectrum F-G M M M+B K-M
No. 5 35 8 21 3 Also al The tw V A R Star δ VV VS D O U Star β Δ β δ δ δ δ δ δ δ δ δ δ	α γ β ζ η β bove ma ro famou I A B L E I h 22 21 21 21 21 21 21 21 21 21 22 21 21 22 21 B L E S I h 20 21 22 23 23	h 21 23 21 22 20 20 20 20 20 20 20 20 20 50 50 56.7 36.5 35.2 R.A. m 08.9 28.7 29.2 18.6	R.A. m 18 39 28 10 45 4.3: ι (s 35 21 39 51 17 3.52), n exce • +58 +68 +68 +68 +78 • +77 +70 +58 +68	ed ma 25 47 29 38 26 37 20 43 34 25 07 38	• Dec. • • • • • • • • • • • • • • • • • • •	Mag. 2.44 3.21 3.23v 3.35 3.43), ξ (4.29). imum, δ and μ. Type Cepheid Irregular Mira Eclipsing Semi-reg Mira Sep. " 7.4 13.3 41.0 2.9 7.7	A7 K1 B2 K1 K0 Period (d) 5.37 - - 388 7430 Long 487 Mags 4.4, 8.4 3.2, 7.9 var, 7.5. 4.9, 7.1 4.4, 6.5	Alderamin Alrai Alphirk Spectrum F-G M M+B K-M N N
No. 5 5 35 8 21 3 3 3 alasta also alasta X X X Y Y X Y Y X Y Y X Y	α γ β ζ η β bove ma ro ro famou IABLE μ 22 21 21 21 21 21 21 21 21 22 21 BLES h 20 21 21 22 21 22 21 22 22 23 22 23 22 23	h 21 23 21 22 20 gnitude 4 s variabl s variabl s s S R.A. m 29.2 43.5 56.7 36.5 36.5 35.2 R.A. m 08.9 28.7 29.2 18.6 03.8 taris β; F	R.A. m 18 39 28 10 45 4.3: t (es car	s 35 21 39 51 17 3.52), n exce • +58 +58 +68 +68 +68 +68 +64	ed ma 25 47 29 38 26 37 20 , 43 34 25 07 38 (Dec. , , , , , , , , , , , , , , , , , , ,	Mag. 2.44 3.21 3.23v 3.43 3.5 3.43), ξ (4.29). imum, δ and μ. Type Cepheid Irregular Mira Eclipsing Semi-reg Mira 13.3 41.0 2.9 7.7 A R D A LUS	A7 K1 B2 K1 K0 Period (d) 5.37 	Alderamin Alrai Alphirk Spectrum F-G M M+B K-M N N
No. 5 35 8 21 3 3 3 also al al The two two the two two the two the two two two two two two two two t	star α γ β ζ η bove ma to famou IABLE h 22 21 21 21 21 22 21 22 21 22 21 22 23 22 ightest s) and α (b)	h 21 23 20 gnitude 4 s variabl S R.A. 29.2 43.5 09.5 56.7 36.5 35.2 R.A. 08.9 28.7 29.2 18.6 03.8 tar is β; F 4.29).	R.A. m 18 39 28 10 45 4.3:ι(ees car	s 35 21 39 51 17 3.52), on excee +58 +68 +68 +68 +68 +68 +68 +68 +68 +64	ed ma 25. 47 29 38 26 37 20. 43 34 25 07 38 () 1, 25s	• Dec. + 62 35 08 +77 37 57 +70 33 39 +58 12 05 +61 50 20 9), θ (4.22), v (4.25 agnitude 4 at max Range (mags) 3.5-4.4 3.4-5.1 5.2-11.3 4.8-5.4 7.4-12.9 P.A. • 122 249 191 220 277 CAMELOP 1, dec. +60° 26′ 3	Mag. 2.44 3.21 3.23v 3.35 3.43)), ξ (4.29). imum, δ and μ. Type Cepheid Irregular Mira Eclipsing Semi-reg Mira Sep. " 7.4 13.3 41.0 2.9 7.7 A R D A LI S iz", mag. 4.03. TI	A7 K1 B2 K1 K0 Period (d) 5.37 388 7430 Long 487 Mags 4.4, 8.4 3.2, 7.9 var, 7.5 4.9, 7.1 4.4, 6.5	Alderamin Alrai Alphirk Spectrum F-G M M+B K-M N Binary, 796y Binary, 796y Binary, 3800y
No. 5 5 35 8 21 3 3 3 Also aid The tw Y $V \downarrow A R$ S D $V \lor W$ S D D O U Star β β δ $\gamma \lor V \lor W$ S The br The br $T \land \beta$ δ δ δ γ $A \land B \land B$ A	α γ β ζ η bove ma ro famout I A B L E I h 22 21 21 21 21 21 21 21 21 21 21 21 21 21 22 3 22 3 1 and α (a) and α (a) Ill, obscuttar abov bov bov	h 21 23 21 20 gnitude 4 s variabl s variabl s s R.A. m 29.2 43.5 09.5 56.7 36.5 35.2 R.A. m 08.9 28.7 29.2 18.6 03.8 tar is β; F 4.29).	R.A. m 18 39 28 10 45 4.3: t (es car 8.A. 05	s 35 21 39 51 17 3.52), n exce b 6 8 +58 +68 +68 +68 +68 +77 +77 +70 +68 +68 +64 	ed ma 25 47 29 38 26 37 26 37 26 37 26 37 25 47 29 38 26 37 26 37 25 43 34 25 07 38 26 37 25 56 25 57 29 38 26 37 25 57 29 38 26 37 25 57 29 38 26 37 25 57 29 38 26 37 25 57 25 57 26 37 25 57 26 37 25 57 25 57 26 37 25 57 25 57 25 25 25 26 37 25 25 25 25 25 25 25 25 25 25	• Dec. + 62 35 08 +77 37 57 +70 33 39 +58 12 05 +61 50 20 9), θ (4.22), v (4.25 agnitude 4 at max Range (mags) 3.5-4.4 3.4-5.1 5.2-11.3 4.8-5.4 7.4-12.9 P.A. • 122 249 191 220 277 CAMELOP 1, dec. +60° 26′ 3	Mag. 2.44 3.21 3.23v 3.35 3.43)), ξ (4.29). imum, δ and μ. Type Cepheid Irregular Mira Eclipsing Semi-reg Mira Sep. " 7.4 13.3 41.0 2.9 7.7 A R D A LI S iz", mag. 4.03. TI	A7 K1 B2 K1 K0 Period (d) 5.37 388 7430 Long 487 Mags 4.4, 8.4 3.2, 7.9 var, 7.5 4.9, 7.1 4.4, 6.5	Alderarmin Alrai Alphirk Spectrum F-G M M+B K-M N N Binary, 796y Binary, 3800y
No. 5 5 35 8 21 3 3 3 Also aid The tw Y $V \downarrow A R$ S D $V \lor W$ S D D O U Star β β δ $\gamma \lor V \lor W$ S The br The br $T \land \beta$ δ δ δ γ $A \land B \land B$ A	star α γ β γ bove ma vo famou I A B L E I h 22 21 21 21 21 21 22 21 22 23 22 ightest s) and α (t II, obscut str abov STERS	h 21 23 21 22 20 gnitude 4 s variabl s variabl s variabl s variabl S R.A. m 29.2 43.5 09.5 56.7 36.5 35.2 R.A. m 08.9 28.7 29.2 18.6 03.8 tar is β; F 4.29). tar is β; F	R.A. m 18 39 28 10 45 4.3: (es car 8.A. 00 8.A. 00 8.	s 35 21 39 51 17 3.52), n exce b 6 8 +58 +68 +68 +68 +68 +77 +77 +70 +68 +68 +64 	ed ma 25 47 29 38 26 37 26 37 26 37 26 37 25 47 29 38 26 37 26 37 25 43 34 25 07 38 26 37 25 56 25 57 29 38 26 37 25 57 29 38 26 37 25 57 29 38 26 37 25 57 29 38 26 37 25 57 25 57 26 37 25 57 26 37 25 57 25 57 26 37 25 57 25 57 25 25 25 26 37 25 25 25 25 25 25 25 25 25 25	• Dec. + 62 35 08 +77 37 57 +70 33 39 +58 12 05 +61 50 20 9), θ (4.22), v (4.25 agnitude 4 at max Range (mags) 3.5-4.4 3.4-5.1 5.2-11.3 4.8-5.4 7.4-12.9 P.A. • 122 249 191 220 277 CAMELOP 1, dec. +60° 26′ 3	Mag. 2.44 3.21 3.23v 3.35 3.43), ξ (4.29). imum, δ and μ. Type Cepheid Irregular Mira Eclipsing Semi-reg Mira Sep. <i>"</i> 7.4 13.3 41.0 2.9 7.7 A R D A LI S 22", mag. 4.03. The R T A 22h 31m 17s.3, 4	A7 K1 B2 K1 K0 Period (d) 5.37 388 7430 Long 487 Mags 4.4, 8.4 3.2, 7.9 var, 7.5 4.9, 7.1 4.4, 6.5	Alderamin Alrai Alphirk Spectrum F-G M M+B K-M N Binary, 796y Binary, 796y Binary, 3800y

Boötes, Corona Borealis, Coma Berenices

Boötes. A large and important northern constellation, said to represent a herdsman who invented the plough drawn by two oxen – for which service to mankind he was rewarded with a place in the heavens.

Of course the whole area is dominated by Arcturus, which is the brightest star in the northern hemisphere of the sky and is one of only four with negative magnitudes (the other three are Sirius, Canopus and α Centauri). It is a light orange K-type star, 36 light-years away and with a luminosity 115 times that of the Sun; the diameter is about 30 million kilometres (about 19 million miles). It is too bright to be mistaken, but in case of any doubt it can be located by following through the tail of the Great Bear (Alioth, Mizar, Alkaid).

Arcturus has the exceptionally large proper motion of 2.3 seconds of arc per year, and as long ago as 1718 Edmond Halley found that its position relative to the background stars had shifted appreciably since ancient times. At the moment it is approaching us at the rate of 5 kilometres per second (3 miles per second), but this will not continue indefinitely; in several thousand years' time it will pass by us and start to recede, moving from Boötes into Virgo and dropping below naked-eye visibility in half a million years. It is a Population II star belonging to the galactic halo, so that its orbit is sharply inclined, and it is now cutting through the main plane of the Galaxy.

In 1860 a famous variable star observer, Joseph Baxendell, found a star of magnitude 9.7 in the field of Arcturus, at a P.A. of 250 degrees and a separation of 25 minutes of arc. Within a week it had disappeared, and has never been seen again, though it is still listed in catalogues as T Boötis. It may have been a nova or recurrent nova, and there is always the chance that it will reappear, so that amateur observers make routine checks to see whether it has done so.

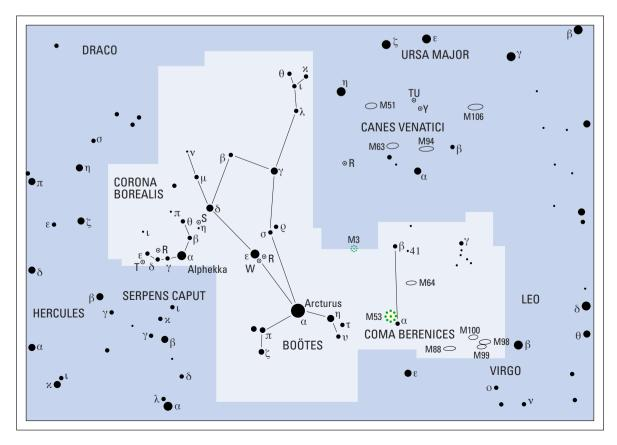
 $\epsilon,$ the second brightest star in the constellation, is a fine double; the primary is an orange K-type star, while

the companion looks rather bluish by contrast. No doubt the two stars have a common origin, but the revolution period must be immensely long. The primary is 200 times more luminous than the Sun, so that it is more powerful than Arcturus, but it is also further away – around 150 light-years. The semi-regular variable W Boötis is in the same binocular field with ε , and is easily recognizable because of its orange-red hue.


 ζ is a binary, with almost equal components (magnitudes 4.5 and 4.6) and an orbital period of 123 years, but the separation is never more than 1 second of arc, so that a telescope of at least 13-centimetre (5-inch) aperture is needed to split it. There are no Messier objects in Boötes, and in fact no nebular objects with integrated magnitude as bright as 10.

One constellation which is still remembered, even though it is no longer to be found on our maps, is Quadrans Muralis (the Mural Quadrant), added to the sky by Bode in 1775. The nearest brightish star to the site is β Boötis (Nekkar), magnitude 3.5. Like all the rest of Bode's groups, Quadrans was later rejected, but it so happens that the meteors of the early January shower radiate from there, which is why we call them the Quadrantids. For this reason alone, there might have been some justification for retaining Quadrans.

Corona Borealis is a very small constellation, covering less than 180 square degrees of the sky (as against over 900 square degrees for Boötes), but it contains far more than its fair share of interesting objects. The brightest star, α or Alphekka (also known as Gemma), is of the second magnitude, and is actually an eclipsing binary with an unusually small range; the main component is 50 times as luminous as the Sun, while the fainter member of the pair has just twice the Sun's power. The real separation between the two is less than 30 million kilometres (19 million miles), so that they cannot be seen separately. The distance from the Solar System is some 78 light-years.



The map is dominated by Arcturus, the brightest star in the northern hemisphere of the sky; it is sufficiently close to the celestial equator to be visible from every inhabited country, and is at its best during evenings in northern spring (southern autumn). The Y-formation made up of Arcturus, ε and γ Boötis. and Alphekka (α Coronae) is distinctive. The rejected constellation of Quadrans is now included in Boötes, near β ; it is from here that the January meteors radiate, which is why they are known as the Quadrantids.



Sc galaxy

Sc galaxy

 η Coronae is a close binary, with an average separation of 1 second of arc and components of magnitudes 5.6 and 5.9; it is a binary with a period of 41.6 years, and is a useful test object for telescopes of around 13-centimetre (5-inch) aperture. There are optical companions at 58 seconds of arc (magnitude 12.5) and 215 seconds of arc (magnitude 10.0). ζ and σ are both easy doubles, while β is a spectroscopic binary, and is also a magnetic variable of the same type as Cor Caroli.

Inside the bowl of the Crown lies the celebrated variable R Coronae, which periodically veils itself behind clouds of soot in its atmosphere. Usually it is on the brink of naked-eye visibility, but it shows sudden, unpredictable drops to minimum. At its faintest it fades below magnitude 15, so that it passes well out of the range of small telescopes; on the other hand there may be long periods when the light remains almost steady, as happened between 1924 and 1934. It is much the brightest member of its class, and of the rest only RY Sagittarii approaches nakedeye visibility.

R Coronae is a splendid target for binocular observers. Generally, binoculars will show two stars in the bowl. R and a star (M) of magnitude 6.6. If you examine the area with a low power and see only one star instead of two, you may be sure that R Coronae has 'taken a dive'.

Outside the bowl, near ε , is the Blaze Star, T Coronae, which is normally of around the tenth magnitude, but has shown two outbursts during the past century and a half; in 1866, when it reached magnitude 2.2 (equal to Alphekka), and again in 1946, when the maximum magnitude was about 3. On neither occasion did it remain a naked-eye object for more than a week. But it is worth keeping a watch on it, though if these sudden outbursts have any periodicity there is not likely to be another until around 2026.

Spectroscopic examination has shown that T Coronae is in fact, a binary, made up of a hot B-type star together with a cool red giant. It is the B-star which is the site of the outbursts, while the red giant seems to be irregularly variable over a range of about a magnitude, causing the much smaller fluctuations observed when the star is at minimum. Other recurrent novae are known, but only the Blaze Star seems to be capable of becoming really prominent. Also in the constellation is S Coronae, a normal Mira variable which rises to the verge of naked-eye visibility when it is at its maximum.

99

100

4254

4321

18.8

12

12 22.9 25

9.8

9.4

 6.9×6.2

+14

+15 49

Mythologically, Corona is said to represent a crown given by the wine-god Bacchus to Ariadne, daughter of King Minos of Crete.

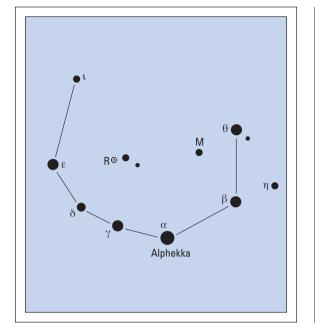
Coma Berenices is not an original constellation – it was added to the sky by Tycho Brahe in 1690 - but there is a legend attached to it. When the King of Egypt set out upon a dangerous military expedition, his wife Berenice vowed that if he returned safely she would cut off her lovely hair and place it in the Temple of Venus. The king returned; Berenice kept her promise, and Jupiter placed the shining tresses in the sky.

Coma gives the impression of a vast, dim cluster. It abounds in galaxies, of which five are in Messier's list. Of these, the most notable is M64, which is known as the Black-Eye Galaxy because of a dark region in it north of the centre - though this feature cannot be seen with any telescope below around 25-centimetre (10-inch) aperture. There is also a globular cluster, M53, close to α Comae which is an easy telescopic object. B Comae and its neighbour 41 act as good guides to the globular cluster M3, which lies just across the border of Canes Venatici and is described with Star Map 1.

target for binocular observers. It is found within the bowl of Corona Borealis If only one star is visible there, it is M with a magnitude of 6.6, and R Coronae has taken one of its periodic 'dives'.

R Coronae is a splendid

PPIC	антезт зт	ARC				
			Dec		0	
No.	Star	R.A.	Dec.	Mag.	Spectrum	Proper name
	h					
16	α 14		+19 10 57	-0.04	K2	Arcturus
36	ε 14	44 59	+27 04 27	2.37	K0	Izar
8	η 13	54 41	+18 23 51	2.68	G0	
27	γ 14	32 05	+38 13 30	3.03	A7	Seginus
49	δ 15	15 30	+33 18 53	3.47	G8	Alkalurops
42	β 15		+40 23 26	3.50	G8	Nekkar
	•		(3.78), θ (4.05), υ (4.06),		00	1 CRACI
AISU di	bove magnitude	4.3, Q (3.36), Ç	(3.78), 0 (4.05), 0 (4.06),	λ (4.10).		
VAR	IABLES					
Star	R.A.	Dec	. Range	Туре	Period	Spectrum
	h m	٥	' (mags)		(d)	-
R	14 37.2	+26 4	4 6.2–13.1	Mira	223	М
W	14 43.4		4.7–5.4	Semi-regu		M
		120 0	4.7 0.4	oonniiroge	400	
DOU	BLES					
Star	R.A.	Dec	. P.A.	Sep.	Mags	
	h m	٥	۰ o	"		
К	14 13.5	+51 4	7 236	13.4	4.6, 6.6	
i	14 16.2		2 033	38.5	4.9, 7.5	
π	14 40.7		108	5.6	4.9, 5.8	
				108.3		
μ	15 24.5		171		4.3, 7.0	
8	14 45.0	+27 0	4 339	2.8	2.5, 4.9	
			CORONA B	OREALI	S	
			CORONA D		5	
BBIG	нтезт зт	APC				
No.	Star	R.A.	Dec.	Mag.	Spectrum	Proper name
NO.			o / "	iviag.	Spectrum	Proper name
-	h			0.00	4.0	
5	α 15	34 41	+26 42 53	2.23	A0	Alphekka
	α 15	34 41				Alphekka
The 'cr	α 15 rown' is made u	34 41	+26 42 53			Alphekka
The 'cr VAR	α 15 rown' is made u IABLES	34 41 of α together	+26 42 53 with $ε$ (4.15), $δ$ (4.63), $γ$	(3.84), β (3.68) a	and 0 (4.14).	·
The 'cr	α 15 rown' is made up IABLES R.A.	34 41	+26 42 53 with ε (4.15), δ (4.63), γ Range		and θ (4.14). Period	Alphekka Spectrum
The 'cr V A R Star	α 15 rown'ismadeu IABLES R.A. h m	34 41 ο of α together Dec °	+26 42 53 with ε (4.15), δ (4.63), γ Range , (mags)	(3.84), β (3.68) a Type	and θ (4.14). Period (d)	Spectrum
The 'cr V A R Star R	α 15 rown' is made u I A B L E S R.A. h m 15 48.6	34 41 o of α together Dec +28 0	+26 42 53 with ε (4.15), δ (4.63), γ • Range • (mags) 9 5.7–15	(3.84), β (3.68) a Type R Coronae	and θ (4.14). Period (d) e –	Spectrum F8p
The 'cr V A R Star R S	α 15 rown' is made u I A B L E S R.A. h m 15 48.6 15 21.4	34 41 o of α together • +28 (+31 2	+26 42 53 with $ε$ (4.15), $δ$ (4.63), $γ$. Range . (mags) 9 5.7-15 2 5.8-14.1	(3.84), β (3.68) a Type R Coronae Mira	and θ (4.14). Period (d) 9 – 360	Spectrum F8p M
The 'cr V A R Star R	α 15 rown' is made u I A B L E S R.A. h m 15 48.6	34 41 α of α together +28 (+31 2	+26 42 53 with ε (4.15), δ (4.63), γ • Range • (mags) 9 5.7–15	(3.84), β (3.68) a Type R Coronae Mira Recurrent	and θ (4.14). Period (d) 9 – 360	Spectrum F8p
The 'cr V A R Star R S	α 15 rown' is made u I A B L E S R.A. h m 15 48.6 15 21.4	34 41 o of α together • +28 (+31 2	+26 42 53 with $ε$ (4.15), $δ$ (4.63), $γ$. Range . (mags) 9 5.7-15 2 5.8-14.1	(3.84), β (3.68) a Type R Coronae Mira	and θ (4.14). Period (d) 9 – 360	Spectrum F8p M
The 'cr V A R Star R S T	α 15 rown' is made u I A B L E S R.A. h m 15 48.6 15 21.4 15 59.5	34 41 o of α together • +28 (+31 2	+26 42 53 with $ε$ (4.15), $δ$ (4.63), $γ$. Range . (mags) 9 5.7-15 2 5.8-14.1	(3.84), β (3.68) a Type R Coronae Mira Recurrent	and θ (4.14). Period (d) 9 – 360	Spectrum F8p M
The 'cr V A R Star R S T D O U	α 15 rown' is made u I A B L E S R.A. h m 15 48.6 15 21.4 15 59.5 B L E	34 41 p of α together +28 0 +31 2 +25 5	+26 42 53 with ε (4.15), δ (4.63), γ , Range , (mags) 99 5.7–15 12 5.8–14.1 15 2.0–10.8	(3.84), β (3.68) a Type R Coronae Mira Recurrent nova	and θ (4.14). Period (d) - 360 -	Spectrum F8p M
The 'cr V A R Star R S T	α 15 rown' is made up I A B L E S R.A. h m 15 48.6 15 21.4 15 59.5 B L E R.A.	34 41 o of α together • +28 (+31 2	+26 42 53 with ε (4.15), δ (4.63), γ , Range , (mags) 99 5.7–15 12 5.8–14.1 15 2.0–10.8	(3.84), β (3.68) a Type R Coronae Mira Recurrent	and θ (4.14). Period (d) 9 – 360	Spectrum F8p M
The 'cr V A R Star R S T D O U Star	α 15 rown' is made u I A B L E S R.A. h m 15 48.6 15 21.4 15 59.5 B L E R.A. h m	34 41 o of α together +28 0 +31 2 +25 5 Dec °	+26 42 53 with ε (4.15), δ (4.63), γ . Range (mags) 19 5.7-15 12 5.8-14.1 15 2.0-10.8 . P.A.	(3.84), β (3.68) a Type R Coronae Mira Recurrent nova Sep. "	and θ (4.14). Period (d) - 360 - Mags	Spectrum F8p M
The 'cr VAR Star R S T DOU Star η	α 15 rown' is made up IABLES R.A. h m 15 48.6 15 21.4 15 59.5 BLE R.A. h m 15 23.2	34 41 o of α together +28 0 +31 2 +25 5 Dec - - - - - - - - - - - - -	+26 42 53 with ε (4.15), δ (4.63), γ . Range (mags) 9 5.7–15 12 5.8–14.1 15 2.0–10.8 . P.A. 7 030	(3.84), β (3.68) a Type R Coronaa Mira Recurrent nova Sep. " 1.0	and θ (4.14). Period (d) - 360 - Mags 5.8, 5.9	Spectrum F8p M
The 'cr VAR Star R S T DOU Star η ζ	α 15 rown' is made u IABLES R.A. h m 15 48.6 15 21.4 15 59.5 BLE R.A. h m 15 23.2 15 39.4	34 41 o of α together +28 0 +31 2 +25 5 Dec +30 1 +36 3	+26 42 53 with ε (4.15), δ (4.63), γ . Range (mags) 95 5.7-15 12 5.8-14.1 15 2.0-10.8 . P.A. 7 030 18 305	(3.84), β (3.68) a Type R Coronae Mira Recurrent nova Sep. 1.0 6.3	and θ (4.14). Period (d) - - Mags 5.8, 5.9 5.1, 6.0	Spectrum F8p M M+Q
The 'cr VAR Star R S T DOU Star η	α 15 rown' is made up IABLES R.A. h m 15 48.6 15 21.4 15 59.5 BLE R.A. h m 15 23.2	34 41 o of α together +28 0 +31 2 +25 5 Dec +30 1 +36 3	+26 42 53 with ε (4.15), δ (4.63), γ . Range (mags) 9 5.7–15 12 5.8–14.1 15 2.0–10.8 . P.A. 7 030	(3.84), β (3.68) a Type R Coronaa Mira Recurrent nova Sep. " 1.0	and θ (4.14). Period (d) - 360 - Mags 5.8, 5.9	Spectrum F8p M
The 'cr VAR Star R S T DOU Star η ζ	α 15 rown' is made u IABLES R.A. h m 15 48.6 15 21.4 15 59.5 BLE R.A. h m 15 23.2 15 39.4	34 41 o of α together +28 0 +31 2 +25 5 Dec +30 1 +36 3	+26 42 53 with ε (4.15), δ (4.63), γ , Range , (mags) 95 5.7-15 12 5.8-14.1 15 2.0-10.8 , P.A. 7 030 18 305 12 234	(3.84), β (3.68) a Type R Coronae Mira Recurrent nova Sep. 1.0 6.3 7.0	and θ (4.14). Period (d) - - 360 - Mags 5.8, 5.9 5.1, 6.0 5.6, 6.6	Spectrum F8p M M+Q
The 'cr VAR Star R S T DOU Star η ζ	α 15 rown' is made u IABLES R.A. h m 15 48.6 15 21.4 15 59.5 BLE R.A. h m 15 23.2 15 39.4	34 41 o of α together +28 0 +31 2 +25 5 Dec +30 1 +36 3	+26 42 53 with ε (4.15), δ (4.63), γ . Range (mags) 95 5.7-15 12 5.8-14.1 15 2.0-10.8 . P.A. 7 030 18 305	(3.84), β (3.68) a Type R Coronae Mira Recurrent nova Sep. 1.0 6.3 7.0	and θ (4.14). Period (d) - - 360 - Mags 5.8, 5.9 5.1, 6.0 5.6, 6.6	Spectrum F8p M M+Q
The 'cr VAR Star R S T DOU Star η ζ σ	α 15 rown' is made u IABLES R.A. h m 15 48.6 15 21.4 15 59.5 BLE R.A. h m 15 23.2 15 39.4 16 14.7	34 41 o of α together +28 0 +28 0 +31 2 +25 5 • • • • • • • • • • • • •	+26 42 53 with ε (4.15), δ (4.63), γ Range (mags) 19 5.7-15 12 5.8-14.1 15 2.0-10.8 P.A. 7 030 18 305 12 234 COMABER	(3.84), β (3.68) a Type R Coronae Mira Recurrent nova Sep. " 1.0 6.3 7.0 E NICES	and θ (4.14). Period (d) - 360 - Mags 5.8, 5.9 5.1, 6.0 5.6, 6.6	Spectrum F8p M M+Q Binary, 1000y.
The 'cr V A R Star R S T D O U Star η ζ σ	α 15 rown' is made up I A B L E S R.A. h m 15 48.6 15 21.4 15 59.5 B L E R.A. h m 15 23.2 15 39.4 16 14.7 ightest star in th	34 41 o of α together +28 0 +31 2 +25 5 Dec - +30 1 +36 3 +33 5 is vast, dim clu	+26 42 53 with ε (4.15), δ (4.63), γ Range (mags) 95.7-15 25.8-14.1 55 2.0-10.8 P.A. 7 030 8 305 2 234 COMABER ster is β; R.A. 13h 11m	(3.84), β (3.68) a Type R Coronae Mira Recurrent nova Sep. " 1.0 6.3 7.0 E NICES	and θ (4.14). Period (d) - 360 - Mags 5.8, 5.9 5.1, 6.0 5.6, 6.6	Spectrum F8p M M+Q Binary, 1000y.
The 'cr V A R Star R S T D O U Star η ζ σ The br Then c	α 15 rown' is made up I A B L E S R.A. h m 15 48.6 15 21.4 15 59.5 B L E R.A. h m 15 23.2 15 39.4 16 14.7 ightest star in th rown α (Diadem)	34 41 o of α together +28 0 +31 2 +25 5 Dec - +30 1 +36 3 +33 5 is vast, dim clu (4.32) and γ (4	+26 42 53 with ε (4.15), δ (4.63), γ . Range (mags) 95 .7-15 12 5.8-14.1 15 2.0-10.8 . P.A. 7 030 18 305 12 234 COMABER ster is β; R.A. 13h 11m 5 35).	(3.84), β (3.68) a Type R Coronae Mira Recurrent nova Sep. " 1.0 6.3 7.0 E NICES	and θ (4.14). Period (d) - 360 - Mags 5.8, 5.9 5.1, 6.0 5.6, 6.6	Spectrum F8p M M+Q Binary, 1000y.
The 'cr V A R Star R S T D O U Star η ζ σ The br Then c	α 15 rown' is made up I A B L E S R.A. h m 15 48.6 15 21.4 15 59.5 B L E R.A. h m 15 23.2 15 39.4 16 14.7 ightest star in th	34 41 o of α together +28 0 +31 2 +25 5 Dec - +30 1 +36 3 +33 5 is vast, dim clu (4.32) and γ (4	+26 42 53 with ε (4.15), δ (4.63), γ . Range (mags) 95 .7-15 12 5.8-14.1 15 2.0-10.8 . P.A. 7 030 18 305 12 234 COMABER ster is β; R.A. 13h 11m 5 35).	(3.84), β (3.68) a Type R Coronae Mira Recurrent nova Sep. " 1.0 6.3 7.0 E NICES	and θ (4.14). Period (d) - 360 - Mags 5.8, 5.9 5.1, 6.0 5.6, 6.6	Spectrum F8p M M+Q Binary, 1000y.
The 'cr V A R Star R S T D O U Star η ζ σ The br Then c	α 15 rown' is made up I A B L E S R.A. h m 15 48.6 15 21.4 15 59.5 B L E R.A. h m 15 23.2 15 39.4 16 14.7 ightest star in th rown α (Diadem)	34 41 o of α together +28 0 +31 2 +25 5 Dec - +30 1 +36 3 +33 5 is vast, dim clu (4.32) and γ (4	+26 42 53 with ε (4.15), δ (4.63), γ . Range (mags) 95 .7-15 12 5.8-14.1 15 2.0-10.8 . P.A. 7 030 18 305 12 234 COMABER ster is β; R.A. 13h 11m 5 35).	(3.84), β (3.68) a Type R Coronae Mira Recurrent nova Sep. " 1.0 6.3 7.0 E NICES 52s, dec. +27° §	and θ (4.14). Period (d) - 360 - Mags 5.8, 5.9 5.1, 6.0 5.6, 6.6	Spectrum F8p M M+Q Binary, 1000y.
The 'cr VAR Star R S T DOU Star η ζ σ The br Then c CLUS	α 15 rown' is made up IABLES R.A. h m 15 48.6 15 21.4 15 59.5 BLE R.A. h m 15 23.2 15 39.4 16 14.7	34 41 o of α together +28 0 +31 2 +25 5 Dec +30 1 +36 3 +33 5 is vast, dim clu (4.32) and γ (4 D N E B U L A	+26 42 53 with ε (4.15), δ (4.63), γ . Range (mags) 9 5.7-15 12 5.8-14.1 15 2.0-10.8 . P.A. 7 030 18 305 12 234 COMA BER ster is $β$; R.A. 13h 11m 5 .35).	(3.84), β (3.68) a Type R Coronae Mira Recurrent nova Sep. 1.0 6.3 7.0 E NICES 52s, dec. +27° (and θ (4.14). Period (d) - 360 - Mags 5.8, 5.9 5.1, 6.0 5.6, 6.6 52' 41", mag. 4.2	Spectrum F8p M M+Q Binary, 1000y.
The 'cr VAR Star R S T DOU Star η ζ σ The br Then c CLUS M	α 15 rown' is made up IABLES R.A. h m 15 48.6 15 21.4 15 59.5 BLE R.A. h m 15 23.2 15 39.4 16 14.7 ightest star in th come α (Diadem) STERS AN NGC	34 41 o of α together +28 0 +28 0 +31 2 +25 5 Dec ° +30 1 +36 3 +33 5 is vast, dim clu (4.32) and γ (4 D N E B U L A R.A. h m	+26 42 53 with ϵ (4.15), δ (4.63), γ . Range (mags) 9 5.7–15 2 5.8–14.1 5 2.0–10.8 . P.A. 7 030 8 305 2 234 COMA BER ster is β ; R.A. 13h 11m § .35).	(3.84), β (3.68) a Type R Coronae Mira Recurrent nova Sep. " 1.0 6.3 7.0 SENICES 52s, dec. +27° { Mag. Di	and θ (4.14). Period (d) - 360 - Mags 5.8, 5.9 5.1, 6.0 5.6, 6.6 52' 41", mag. 4.2 imensions	Spectrum F8p M M+Q Binary, 1000y.
The 'cr V A R Star R S T D O U Star η ζ σ σ The br Then c C L U 3 M 53	α 15 rown' is made up I A B L E S R.A. h m 15 48.6 15 21.4 15 59.5 B L E R.A. h m 15 23.2 15 39.4 16 14.7 ightest star in th come α (Diadem) S T E R S A N NGC	34 41 o of α together +28 0 +28 0 +31 2 +25 5 Dec +30 1 +36 2 +33 5 is vast, dim clu (4.32) and γ (4 D NE B UL A R.A. h m 13 12.9	+26 42 53 with ϵ (4.15), δ (4.63), γ (mags) 9 5.7-15 2 5.8-14.1 5 2.0-10.8	(3.84), β (3.68) a Type R Coronae Mira Recurrent nova Sep. " 1.0 6.3 7.0 E NICES 52s, dec. +27° { Mag. Di 7.7	and θ (4.14). Period (d) - 360 - Mags 5.8, 5.9 5.1, 6.0 5.6, 6.6 52' 41", mag. 4.2 imensions 12.6	Spectrum F8p M M+Q Binary, 1000y. 6. 6. Globular cluster
The 'cr VAR Star R S T DOU Star η ζ σ The br Then c CLUS M	α 15 rown' is made up IABLES R.A. h m 15 48.6 15 21.4 15 59.5 BLE R.A. h m 15 23.2 15 39.4 16 14.7 ightest star in th come α (Diadem) STERS AN NGC	34 41 o of α together +28 0 +28 0 +31 2 +25 5 Dec ° +30 1 +36 3 +33 5 is vast, dim clu (4.32) and γ (4 D N E B U L A R.A. h m	+26 42 53 with ϵ (4.15), δ (4.63), γ . Range (mags) 9 5.7–15 2 5.8–14.1 5 2.0–10.8 . P.A. 7 030 8 305 2 234 COMA BER ster is β ; R.A. 13h 11m § .35).	(3.84), β (3.68) a Type R Coronae Mira Recurrent nova Sep. " 1.0 6.3 7.0 E NICES 52s, dec. +27° { Mag. Di 7.7	and θ (4.14). Period (d) - 360 - Mags 5.8, 5.9 5.1, 6.0 5.6, 6.6 52' 41", mag. 4.2 imensions	Spectrum F8p M M+Q Binary, 1000y. 6. 6. Globular cluster Sb (Black-Eye)
The 'cr V A R Star R S T D O U Star η ζ σ The br The br The br The br S 3 64	α 15 rown' is made up IABLES R.A. h m 15 48.6 15 21.4 15 59.5 BLE R.A. h m 15 23.2 15 39.4 16 14.7 ightest star in th some α (Diadem) STERS A N NGC	34 41 o of α together +28 0 (+31 2 +25 5 +30 1 +36 3 +33 5 is vast, dim clu (4.32) and γ (4 D N E B U L A R.A. h m 13 12.9 12 56.7	+26 42 53 with ε (4.15), δ (4.63), γ Range (mags) 9 5.7–15 12 5.8–14.1 15 2.0–10.8 P.A. 7 030 18 305 12 234 COMABER ster is β; R.A. 13h 11m 5 35). PEC. γ +18 10 +21 41	(3.84), β (3.68) a Type R Coronac Mira Recurrent nova Sep. 1.0 6.3 7.0 E NICES 52s, dec. +27° § Mag. Di 7.7 8.5	and θ (4.14). Period (d) - 360 - Mags 5.8, 5.9 5.1, 6.0 5.6, 6.6 52' 41", mag. 4.2 imensions , 12.6 9.3 × 5.4	Spectrum F8p M M+Q Binary, 1000y. 6. Type Globular cluster Sb (Black-Eye) galaxy
The 'cr V A R Star R S T D O U Star η ζ σ σ The br Then c C L U 3 M 53	α 15 rown' is made up I A B L E S R.A. h m 15 48.6 15 21.4 15 59.5 B L E R.A. h m 15 23.2 15 39.4 16 14.7 ightest star in th come α (Diadem) S T E R S A N NGC	34 41 o of α together +28 0 +28 0 +31 2 +25 5 Dec +30 1 +36 2 +33 5 is vast, dim clu (4.32) and γ (4 D NE B UL A R.A. h m 13 12.9	+26 42 53 with ϵ (4.15), δ (4.63), γ (mags) 9 5.7-15 2 5.8-14.1 5 2.0-10.8	(3.84), β (3.68) a Type R Coronae Mira Recurrent nova Sep. " 1.0 6.3 7.0 ENICES 52s, dec. +27° { Mag. Di 7.7 8.5 9.5	and θ (4.14). Period (d) - 360 - Mags 5.8, 5.9 5.1, 6.0 5.6, 6.6 52' 41", mag. 4.2 imensions 12.6	Spectrum F8p M M+Q Binary, 1000y. 6. 6. Globular cluster Sb (Black-Eye)



Leo, Cancer, Sextans

eo was the mythological Nemaean lion which became one of Hercules' many victims, but in the sky the Lion is much more imposing than his conqueror, and is indeed one of the brightest of the Zodiacal constellations. The celestial equator cuts its southernmost extension, and Regulus, at the end of the Sickle, is so close to the ecliptic that it can be occulted by the Moon and planets – as happened on 7 July 1959, when Venus passed in front of it. On that occasion the fading of Regulus before the actual occultation, when the light was coming to us by way of Venus' atmosphere, provided very useful information about the atmosphere itself (of course, this was well before any successful interplanetary spacecraft had been launched to investigate the atmosphere of Venus more directly).

Regulus is a normal white star, some 78 light-years away and around 125 times as luminous as the Sun. It is a wide and easy double; the companion shares Regulus' motion through space, so that presumably the two have a common origin. The companion is itself a very close double, difficult to resolve partly because of the faintness of the third star and partly because of the glare from the brilliant Regulus.

About 20 minutes of arc north of Regulus is the dwarf galaxy Leo I, a member of the Local Group, about 750,000 light-years from us. It was discovered photographically as long ago as 1950, but even giant telescopes are hard pressed to show it visually, because its surface brightness is so low; it is also one of the smallest and least luminous galaxies known. Even feebler is another member of the Local Group, Leo II, which lies about two degrees north of δ .

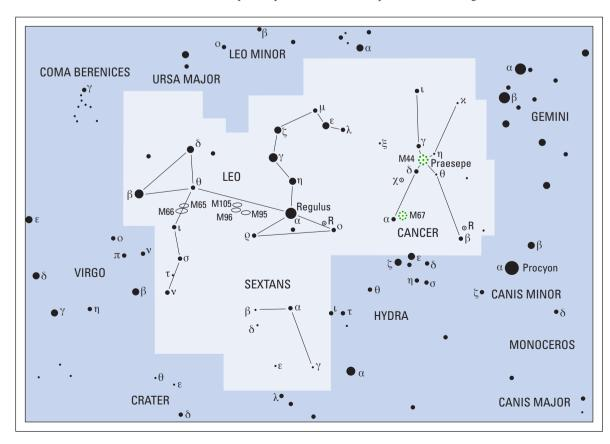
There is a minor mystery associated with Denebola or β Leonis. All observers up to and including Bayer, in 1603, ranked it as being of the first magnitude, equal to Regulus, but it is now almost a whole magnitude fainter. Yet it is a perfectly normal Main Sequence star of

type A, 39 light-years away and 17 times as luminous as the Sun – not at all the kind of star expected to show a slow, permanent change. It is probable that there has been a mistake in recording or interpretation; all the same, a certain doubt remains, and naked-eye observers may care to check on it to see if there are any detectable fluctuations. The obvious comparison star is γ , which is of virtually the same brightness and can often be seen at the same altitude above the horizon.

 γ is a magnificent double, easily split with a very small telescope. The primary is orange, and the G-type companion usually looks slightly yellowish. The main star is 60 times as luminous as the Sun, and the companion is the equal of at least 20 Suns; the distance from us is 91 light-years. Two other stars, some distance away, are not genuinely connected with the bright pair.

Two fainter stars (not on the map), 18 Leonis (magnitude 5.8) and 19 Leonis (6.5), lie near Regulus and are easily identified with binoculars. Forming a group with them is the Mira variable R Leonis, which can reach naked-eye brightness when at maximum and seldom falls below the tenth magnitude. Like most stars of its type, it is very red, and is a suitable target for novice observers, particularly since it is so easy to find.

There are five Messier galaxies in Leo. M65 and M66, which lie more or less between θ and t Leonis, can be seen with binoculars, and are only 21 minutes of arc apart, so that they are in the same field of a low-power telescope. Both are spiral galaxies; M66 is actually the brighter of the two, though M65 is often regarded as the easier to see. Unfortunately, both are placed at an unfavourable angle to us, so that the full beauty of the spiral forms is lost. They are around 35 million light-years away, and form a true pair. Another pair of spirals, M95 and M96, lies between ϱ and θ Leonis; close by is the elliptical galaxy M105, which is an easy object. Leo contains many additional galaxies, and the whole area is worth sweeping.



Two Zodiacal

constellations are shown here. Leo and Cancer: Leo is large and prominent, Cancer decidedly obscure. Both are at their best during evenings in northern spring (southern autumn). Leo is distinguished by the 'Sickle', of which Regulus is the brightest member, while Cancer contains Praesepe, one of the finest open clusters in the sky. Sextans is very barren and obscure. The equator crosses this map, and actually passes through the southernmost part of the constellation of Leo.



Before leaving the Lion, it is worth mentioning Wolf 359, which lies at R.A. 15h 54m.1, dec. +07 degrees 20 minutes. Apart from Barnard's Star and the members of the α Centauri group, Wolf 359 is the closest of our stellar neighbours, at a mere 7.6 light-years; even so, its apparent magnitude is only 13.5, so that it is by no means easy to identify. It is one of the feeblest red dwarfs yet to be discovered, and its luminosity is less than 1/60,000 that of our own Sun.

Cancer, the celestial Crab, which according to legend met an untimely fate when Hercules trod upon it, looks a little like a dim and ghostly version of Orion. It is easy to locate, since it lies almost directly between the Twins (Castor and Pollux, α and β Geminorum) and Regulus; it is of course in the Zodiac, and wholly north of the equator. ζ (Tegmine) is, in fact, a triple system; the main pair is easy to resolve, and the brighter component is itself a close binary, with a separation which never exceeds 1.2 seconds of arc.

The semi-regular variable X Cancri, near δ , is worth finding because of its striking red colour. As it never fades below magnitude 7.5, it is always within binocular range, and its colour makes it stand out at once. R Cancri, near β , is a normal Mira variable which can rise to almost magnitude 6 at maximum.


The most interesting objects in Cancer are the open clusters, M44 (Praesepe) and M67. Praesepe is easily visible without optical aid, and has been known since very early times; Hipparchus, in the second century BC, referred to it as 'a little cloud'. It was also familiar to the Chinese, though it is not easy to decide why they gave it the unprepossessing nickname of 'the Exhalation of Piled-up Corpses'. Because it is also known as the Manger, the two stars flanking it, δ and γ Cancri, are called the Asses. Yet another nickname for Praesepe is the Beehive.

Praesepe is about 525 light-years away. It contains no detectable nebulosity, so that star formation there has presumably ceased, and since many of the leading stars are of fairly late spectral type, it may be assumed that the cluster is fairly old. Because Praesepe covers a wide area – the apparent diameter is well over one degree – it is probably best seen with binoculars or else with a very low-power eyepiece. The real diameter is of the order of 10 to 15 light-years, though, as with all open clusters, there is no sharp boundary.

M67 is on the fringe of naked-eye visibility, and is easily found; it lies within two degrees of α (Acubens). It contains at least 200 stars; the French astronomer Camille Flammarion likened it to 'a sheaf of corn'. Its main characteristic is its great age.

Most open clusters lose their identity before very long, cosmically speaking, because they are disrupted by passing field stars, but M67 lies at around 1500 light-years away from the main plane of the Galaxy, so that it moves in a comparatively sparsely populated region and there is little danger of this happening. Consequently, M67 has retained much of its original structure. It may be considerably older than the Sun. Despite its great distance, it is easy to resolve into stars, and in appearance it is not greatly inferior to Praesepe. The distance from the Earth is around 2700 light-years, and the real diameter is about 11 light-years.

Sextans (originally Sextans Uraniae, Urania's Sextant) is one of the groups formed by Hevelius, but for no obvious reason, since it contains no star brighter than magnitude 4.5 and no objects of immediate interest to the telescopeuser, though there are several galaxies with integrated magnitudes of between 9 and 12.

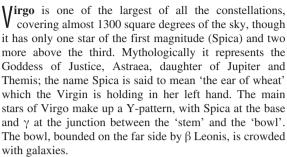


◄ R Leonis. The bright star is o Leonis, at magnitude 3.8. The comparisons for R Leonis are 18 Leonis, magnitude 5.8, and 19 Leonis, magnitude 6.4.

		LEO			
BRIGHTEST ST		_		_	_
No. Star	R.A. m s	Dec.	Mag.	Spectrum	Proper name
32 α 10	08 22	+11 58 02	1.35	B7	Regulus
41 γ 10	19 58	+19 50 30	1.99	K0+G7	Algieba
94 β 11 68 δ 11	49 04 14 06	+14 34 19 +20 31 26	2.14 2.56	A3 A4	Denebola Zosma
17 ε 09	45 51	+23 46 27	2.98	GO	Asad Australis
70 θ 11	14 14	+15 25 46	3.34	A2	Chort
36 ζ 10	16 41	+23 25 02	3.44	F0	Adhafera
Also above mag. 4.3: η (3.52), o (Subra) (3.	52), ϱ (3.85), μ (3.8	8), t (3.94), σ (4.	05) and v (4.30).	
VARIABLE Star R.A.	Dec.	Range	Туре	Period	Spectrum
h m	• 11 05	(mags)	N.41.	(d)	
R 09 47.6	+11 25	4.4–11.3	Mira	312	М
DOUBLES Star R.A.	Dee	P.A.	C		
ын алан алан алан алан алан алан алан ал	Dec. ,	P.A. °	Sep.	Mags	
α 10 08.4	+11 58	307	176.9	1.4, 7.7	
τ 11 27.9	+02 51	176	91.1	4.9, 8.0	D'
γ 10 20.0	+19 51	AB 124 AC 291	4.3 259.9	2.2, 3.5 9.2	Binary, 619y
		AD 302	333.0	9.6	
$\boldsymbol{\gamma}$ is a fine binary with an		t is out of binocula	r range, but a s	mall telescope will	split it.
The more distant compa					
CLUSTERS AND M NGC	NEBULAE R.A.	Dee	Mar Di		Tours
IN NGC	h.a.	Dec.	Mag. Di	mensions	Туре
65 3623	11 18.9	+13 05	9.3 1	10.0 imes 3.3	Sb galaxy
66 3627	11 20.2	+12 59		8.7 × 4.4	Sb galaxy
95 3351 96 3368	10 44.0 10 46.8	+11 42 +11 49		7.4 × 5.1 7.1 × 5.1	SBb galaxy Sb galaxy
105 3379	10 47.8	+12 35		4.5×4.0	E1 galaxy
		CANC	ED		
A dim Zodiacal constella					
The other stars making α (Acubens) (4.25), ι (4.0		b-Orion pattern an	e o (Asellus Aus	straiis) (3.84), γ (As	ellus Borealis) (4.00),
VARIABLES	-, ,, (,				
Star R.A.	Dec.	Range	Туре	Period	Spectrum
h m	0 /	(mags)		(d)	
R 08 16.6 X 08 55.4	+11 44 +17 14	6.1–11.8 5.6–7.5	Mira Semi-reg.	362 195	M N
	+17 14	5.0-7.5	Semi-reg.	195	IN
Star R.A.	Dec.	P.A.	Sep.	Mags	Binary, 1150 y.
h m ζ (Tegmine) 08 12.2	+17 39	。 088	" 5.7	5.0, 6.2	A is a close binary, and there
ç (Tegrinne) 00 12.2	+17 35	000	5.7	5.0, 0.2	is a 9.7-mag. third
					component, P.A.
					108°, sep. 288".
CLUSTERS	D A	Dec	Man		Town
M NGC	R.A. h m	Dec. ,	Mag. Di	mensions	Туре
44 2632	08 40.1	+19 59	3.1	95	Open cluster
67 2682	08 50.4	+11 49	6.9	30	(Praesepe) Open cluster
2002	00.4				
		SEXTA	N S		
The brightest star is α : R	R.A. 10h 07m 56s.2,	dec00° 22' 18"	, mag. 4.49. The	ere is nothing here	of interest to

The brightest star is α : R.A. 10h 07m 56s.2, dec. -00° 22' 18", mag. 4.49. There is nothing here of interest to the user of a small telescope.

Virgo, Libra



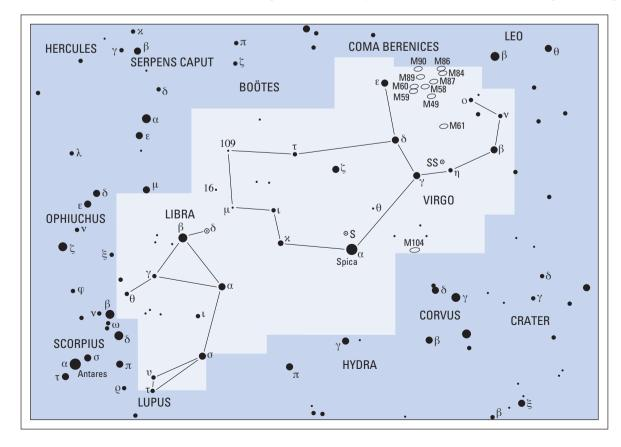
Magnitudes -1 0 1 2 3 4 5 Variable star • • Galaxy 00 Planetary nebula $\phi \phi$ Gaseous nebula \circ Globular cluster Open cluster * *

Spica can be found by continuing the curve from the Great Bear's tail through Arcturus; if sufficiently prolonged it will reach Spica, which is in any case brilliant enough to be really conspicuous. It is an eclipsing binary, with a very small magnitude range from 0.91 to 1.01; the components are only about 18 million kilometres (11 million miles) apart. Around 80 per cent of the total light comes from the primary, which is more than ten times as massive as the Sun and is itself intrinsically variable, though the fluctuations are very slight indeed. The distance from us is 257 light-years, and the combined luminosity is well over 2000 times that of the Sun. Like Regulus, Spica is so close to the ecliptic that it can at times be occulted by the Moon or a planet; the only other first-magnitude stars similarly placed are Aldebaran and Antares.

The bowl of Virgo is formed by ε , δ , γ , η and β . The last two are much fainter than the rest; early catalogues made them equal to the others, but one must be very wary of placing too much reliance on these old records, and neither star seems to be of the type expected to show long-term changes in brightness. Of the other stars in the main pattern, δ (Minelauva) is a fine red star of type M; Angelo Secchi, the great Italian pioneer of astronomical spectroscopy, nicknamed it Bellissima because of its beautifully banded spectrum. It is 147 light-years away, and 130 times as luminous as the Sun. ε , named Vindemiatrix or The Grape-Gatherer, is of type G; distance 104 light-years, luminosity 75 times greater than that of the Sun.

 γ has three accepted proper names; Arich, Porrima and Postvarta. It is a famous binary, whose components are identical twins; the orbital period is 171.4 years, and a few decades ago the separation was great enough to make Arich one of the most spectacular doubles in the sky. We are now seeing it from a less favourable angle, and by 2007 the star will appear single except in giant telescopes, after which it will start to open out again; the minimum separation will be no more than 0.3 of a second of arc. The orbit is eccentric, and the real separation between the components ranges from 10,500 million kilometres (6520 million miles) to only 450 million kilometres (280 million miles). Arich is relatively near, at 36 light-years.

There are no bright variables in Virgo, but there is one much fainter star, W Virginis, which is worthy of special mention. Its position is R.A. 13h 23m.5, declination -03 degrees 07 minutes, less than four degrees away from ζ , but it is not likely to be of much interest to the user of a small telescope; the magnitude never rises above 9.5, and drops to 10.6 at minimum. The period is 17.3 days. Originally W Virginis was classed as a Cepheid, but it belongs to Population II, and short-period stars of this sort are considerably less luminous than classical Cepheids. It was this which led Edwin Hubble to underestimate the distance of the Andromeda Galaxy; at the time he had no way of knowing that there are two kinds of short-period variables with very different periodluminosity relationships. For a while the less luminous stars were called Type II Cepheids, but they are now known officially as W Virginis stars. The brightest of them, and the only member of the class easily visible with the naked eye, is x Pavonis, described with Star Map 21; unfortunately it is too far south in the sky to be seen from Britain or any part of Europe. W Virginis itself peaks at



The constellations in this map are best seen during evenings around April to June. Both Virgo and Libra are in the Zodiac, and Virgo is crossed by the celestial equator; the 'Y' of Virgo is unmistakable, and the 'bowl' of the Y is crowded with rather faint galaxies. Libra adjoins Virgo to the one side and Scorpius to the other. The conspicuous quadrilateral of Corvus is also shown here, but is described in Star Map 7.

1500 times the luminosity of the Sun, but this is not very much compared with the 6000 Sun-power of δ Cephei.

Of course, the main feature of Virgo is the cluster of galaxies, which spreads into the adjacent constellations of Leo and Coma. The average distance of the cluster members is between 40 and 50 million light-years, and since there are thousands of systems it makes our Local Group seem very puny. In Virgo there are no less than 11 Messier objects, plus many more galaxies with integrated magnitudes of 12 or brighter.

Pride of place must go to the giant elliptical M87, discovered by Messier himself in 1781. A curious jet, several thousands of light-years long, issues from it, and it is attended by many globular clusters – perhaps as many as a thousand. M87 is a very strong radio source, and is known to radio astronomers as Virgo A or as 3C-274; it is also a source of X-rays, and it is clear that tremendous activity is going on there. There is considerable evidence that in the heart of the galaxy there is a super-massive black hole.

M104 is different; it is an Sb spiral distinguished by the dark dust-lane which crosses it and gives it the nickname of the Sombrero Hat. It too is associated with a wealth of globular clusters. With a telescope of more than 30-centimetre (12-inch) aperture the dust-lane is not hard to see, and there is nothing else quite like it, so that it is also a favourite target for astro-photographers.

M49, which makes up an equilateral triangle with δ and ϵ , is another giant elliptical, strictly comparable with M87 apart from the fact that it is not a strong radio emitter. All the other galaxies in the catalogue are fairly easy to locate, as also are various others not in Messier's list; this is a favourite hunting-ground for observers who concentrate upon searching for supernovae in external systems. **Libra**, the Scales or Balance, adjoins Virgo and is one of

the least conspicuous of balance, adjoins virgo and is one of the least conspicuous of the Zodiacal groups. It is the only constellation of the Zodiac named after an inanimate object, but it was originally the Scorpion's Claws; some early Greek legends link it, rather vaguely, with Mochis, the inventor of weights and measures. Its main stars (α , β , γ and σ) make up a distorted quadrilateral; σ has been filched from Scorpius, and was formerly known as γ Scorpii.

α Librae – Zubenelgenubi, the Southern Claw – makes a very wide pair with 8 Librae, of magnitude 5.2; the separation is so great that the pair can be well seen with binoculars. The brighter member of the pair is a spectroscopic binary, 72 light-years away and 31 times as luminous as the Sun. Of rather more interest is β Librae or Zubenelchemale, the Northern Claw. It is 121 light-years away and 100 Sun-power; the spectral type is B8, and it has often been said to be the only single star with a decidedly greenish hue. T. W. Webb, a famous last-century English observer, referred to its 'beautiful pale green' colour. This is certainly an exaggeration, and most people will call it white, but it is worth examining. There have been suggestions that it is yet another star to have faded in historic times, and there is evidence that Ptolemy ranked it as of the first magnitude, but - as with other similar cases - the evidence is very slender.

There is not much else of interest in Libra, and there are no Messier objects. There is, however, one eclipsing binary of the Algol type. This is δ Librae, which makes up a triangle with 16 Librae (magnitude 4.5) and β ; the range is from magnitude 4.8 to 6.1, so that it is never conspicuous, and at minimum sinks to the very limit of naked-eye visibility. With low-power binoculars it is in the same field with β , and this is probably the best way to locate it.

_	_			_	_		' I R (_	_	
	нтеѕт	STA										
No. S	Star		R.A.		0	Dec	c. "		Mag.	Sp	ectrum	Proper name
07		h	m	S					0.98		D4	0
67 29	α	13 12	25 41		-11 -01	09 26	41 57		2.6	-	B1 0+F0	Spica Arich
29 47	γ ε	12	02		-01 +10	26 57	33		2.6	-	G9	Vindemiatrix
79	ξ	13	34 4		-00	35	33 46		2.03		A3	Heze
43	δ	12	55 3		+03	23	51		3.38		M3	Minelauva
								u (Riil		wa) (3.8		h) (3.89), v (4.03),
	a) (4.08), c						(0.7 2)	/ po (111]1	u.,,,,,,,,,,,,,,,,,,,,,,,,,,,,,,,,,,,,		o,, ., (_aa.	., (0.00,) (
DOUB	LES											
Star	,		R.A.		C)ec.		P.A.		Sep.	Mags	
		h	n	n	0	,		0		,,		
γ		12	41.		-01	27		287		3.0	3.5, 3.5	
θ		13	09.	9	-05	32		343		7.1	4.4, 9.4	
(Apami-	Atsa)											
	TERS	A N D		BULA								
м	NGC			. A .		Dec.	,	Mag	-	Dimen	sions	Туре
49	4472		h 12	m 29.8	+0	。 8 0(n	8.4		8.9 ×	74	E3 galaxy
49 58	4472		12	29.0 37.7	+0			0.4 9.8		0.9 ^ 5.4 ×		SB galaxy
59	4621		12	42.0	+1		-	9.8		5.4 ×		E3 galaxy
60	4649		12	43.7	+1			8.8		7.2 ×		E1 galaxy
61	4303		12	21.9	+0	4 28	- B	9.7		6.0 ×	5.5	Sc galaxy
84	4374		12	25.1	+1	2 53	3	9.3		5.0 ×	4.4	E1 galaxy
86	4406		12	26.2	+1	2 57	7	9.2		7.4 imes	5.5	E3 galaxy
87	4486		12	30.8	+1	2 24	4	8.6		7.2 imes	6.8	E1 galaxy
												(Virgo A)
89	4552		12	35.7	+1		-	9.8		9.5 ×		E0 galaxy
90	4569		12	36.8	+1		-	9.5		9.5 ×		Sb galaxy
104	4594		12	40.0	-1	1 37	/	8.3		8.9 ×	4.1	Sb galaxy (Sombrero Hat)
												(Sombrero Hat)
						L	. I B	RA				
BRIG	HTEST	STA	ARS									
No. S	Star		R.A.			Dec	c. "		Mag.	Sp	ectrum	Proper name
27	β	h 15	m 17	s 00.3	。 -09	22	" 58		2.61		B8	Zubenelchemale
27 9	β	15 14		00.3 52.6	-09	02	58 30		2.61		B8 A3	Zubenelchemale
20	σ	14		04.1	- 16	16	55		3.29		M4	Zubenalgubi
	ove magn							akrabi)		ι (4.15).		Laboraigabi
	was form											
VARI	ABLE											
Star	R.A			Dec.		Ran	ge		Туре		Period	Spectrum
	h	m		۰	'	(ma					(d)	
δ	15 01	.1		-08 3	1	4.9-5	5.9		Algol		2.33	В
DOUB												
Star	R.A	-		Dec.		P	. A .		Sep.		Mags	
	h	m).9					。 314		"			
α	14 50			-16 0					231.0		2.8, 5.2	

▼ The Sombrero Galaxy,

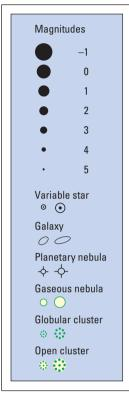
M104, within Virgo. It is seen almost edge-on, but its spiral

structure is just visible. The galaxy is at a distance of about 65 million light-years.



Hydra, Corvus, Crater

Hydra, with an area of 1303 square degrees, is the largest constellation in the sky; it gained that distinction when the old, unwieldy Argo Navis was dismembered. As a matter of casual interest, the only other constellations with areas of more than 1000 square degrees are Virgo (1294), Ursa Major (1280), Cetus (1232), Eridanus (1138), Pegasus (1121), Draco (1083) and Centaurus (1060). At the other end of the scale comes the Southern Cross, with a mere 68 square degrees.



Despite its size, Hydra is very far from being conspicuous, since there is only one star above the third magnitude and only ten above the fourth. The only reasonably well-defined pattern is the 'head', made up of ζ , ε , δ and η ; it is easy to find, more or less between Procyon and Regulus, but there is nothing in the least striking about it. Mythologically, Hydra is said to represent the multi-headed monster who became yet another of Hercules' victims, but many lists relegate it to the status of a harmless watersnake.

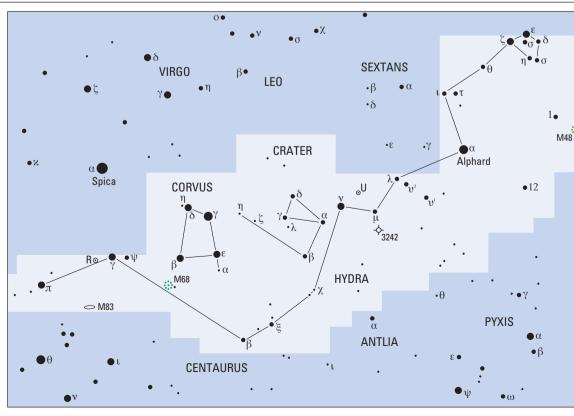
The only bright star, α (Alphard), is prominent enough. The Twins, Castor and Pollux, point directly to it, but in any case it is readily identifiable simply because it lies in so barren an area; there are no other bright stars in the region, and Alphard has been nicknamed the Solitary One. It has a K-type spectrum, and is obviously reddish. It is 180 light-years away, and 430 times as luminous as the Sun.

During the 1830s Sir John Herschel, son of the discoverer of Uranus, went to the Cape of Good Hope to survey the far-southern stars. On the voyage home he made some observations of Alphard, and concluded that it was decidedly variable. This has never been confirmed, and today the star is regarded as being constant in light; however, it may be worth watching – though it is awkward to estimate with the naked eye because of the lack of suitable comparisons. If there are any fluctuations, they cannot amount to more than a few tenths of a magnitude.

There is, however, one interesting variable in the constellation. This is R Hydrae, close to γ and therefore rather inconveniently low for observers in Britain, Europe and the northern United States. At its maximum it can attain the fourth magnitude, and never falls below 10, so that it is always an easy object; but it is not a typical Mira star, because there seems no doubt that the period has changed during the last couple of centuries. It used to be around 500 days; by the 1930s it had fallen to 425 days, and the latest official value is 390 days, so that we seem to be dealing with a definite and probably permanent change in the star's evolutionary cycle. Observations are of value, because there is no reason to assume that the shortening in period has stopped. U Hydrae, which forms a triangle with v and μ , is a semi-regular variable which is worth finding because, like virtually all stars of spectral type N, it is intensely red.

 ϵ Hydrae is a multiple system. The two main components are easy to resolve; the primary is an extremely close binary with an orbital period of 15 years, and there is a third and probably a fourth star sharing a common motion in space. β is also double, but is a difficult test for a 15-centimetre (6-inch) telescope. Though given the second Greek letter, β is below the fourth magnitude, and therefore more than a magnitude fainter than γ , ζ or v.

There are three Messier objects in Hydra. M48 is an open cluster on the edge of the constellation, close to the boundary with Monoceros (in fact the fourth-magnitude star ζ Monocerotis is the best guide to it). It is just visible with the naked eye, but it is not too easy to identify. M68, discovered by Pierre Méchain in 1780, is a globular cluster about 39,000 light-years away, lying almost due south of β Corvi and more or less between γ and β Hydrae. M83, south of γ and near the border between Hydra and Centaurus, is a fine face-on spiral galaxy, about 8.5 million light-years away and therefore not far beyond the Local Group; it is easy to locate with a telescope of 10-centimetre (4-inch) aperture or larger, and is a favourite photographic target, but it is of course best seen from the



This map shows a decidedly barren region. Hydra is the largest of all the constellations, but contains only one fairly bright star, α (Alphard). The 'head' lies near Cancer, the 'tail' extends to the south of Virgo. Corvus is fairly prominent, though none of its stars is as bright as the second magnitude; Crater is very obscure.

southern hemisphere. Several supernovae have been seen in it during recent years.

There is also a planetary nebula, NGC3242 (C59), which has been nicknamed the Ghost of Jupiter. There is a relatively bright oval ring, and a hot 12th-magnitude central star; the whole nebula is said to show a bluish-green colour, and it is certainly well worth locating. It forms a triangle with v and μ , so that it is well placed for northern-hemisphere observers.

Two now-rejected constellations border Hydra. Noctua, the Night Owl, was sited close to γ (a rather dim globular cluster, NGC5694, lies here), while Felis, the Cat, nestled against the watersnake's body south of λ . Generally speaking, these small and obscure constellations tend to confuse the sky maps, but in some ways it is sad to think that we have said good-bye to the Owl and the Pussycat!

Corvus is one of the original constellations, listed by Ptolemy. According to legend, the god Apollo became enamoured of Coronis, mother of the great doctor Aesculapius, and sent a crow to watch her and report on her behaviour. Despite the fact that the crow's report was decidedly adverse, Apollo rewarded the bird with a place in the sky.

Corvus is easy to identify, because its four main stars, γ , β , δ and ϵ , all between magnitudes 2.5 and 3, make up a quadrilateral which stands out because there are no other bright stars in the vicinity. It has to be admitted that the constellation is remarkably devoid of interesting objects. Curiously, the star lettered α (Alkhiba) is more than a magnitude fainter than the four which make up the quadrilateral.

Crater, the Cup, said to represent the wine-goblet of Bacchus, is so dim and obscure that it is rather surprising to find that it was one of Ptolemy's original 48 constellations. It is not hard to identify, close to v Hydrae, but there is nothing of immediate interest in it.

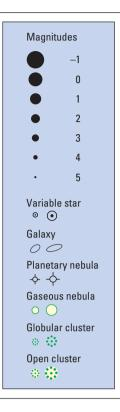
							Н	ΥD	RA			
BRIG	нтез	т ст	ARS	;								
No.	Star		R.A	-		0	Dec	. "	IV	lag.	Spectrum	Proper name
30	α	h 09	m 27	s 35		-08	39	" 31	1	.98	K3	Alphard
30 46	γ	13	18	55		-08	10	17		.90	G5	Alpharu
16	έ	08	55	24		+05	56	44		.11	KO	
	v	10	49	37		-16	11	37	3.	.11	K2	
49	π	14	06	22		-26	40	56	3.	.27	K2	
11	8	08	46	46		+06	25	07	3.	.38	G0	
Also al	bove ma	agnitude	9 4.3:	ξ (3.5 4	4),λ(3	3.61), v	(4.12), δ (4	.16), β (4.	28), η	(4.30).	
	ABLE											
Star		R.A.		D	e c. ,		Ran	•	Ту	ре	Period	Spectrum
R	h 13	m 29.7		-23	17		(mag 4.0–1		Mi	ra	(d) 390	М
n U	10	29.7 37.6		-23	23		+.0-1 4.8-5			ra mi-re		N
-		07.0		10	20		1.0 0	.0	00		9. 400	
Star	BLES	R.A.		D	ec.		Р	Α.	S	ep.	Mags	
otui	h.	m		0	,			0		"	inago	
8	08	46.8		+06	25		2	81		2.8	3.8, 6.8	A is a close binary
β	11	52.9		-33	54		(800		0.9	4.7, 5.5	Difficult test
CLUS	STER	S AND		ΕBU	LAE							
М	С	NGC	-	. A .		0)ec.		Mag.		Dimensions	Туре
48		2548	h 08	m 13.8		-05			5.8		, 54	Open cluster
40 68		2548 4590	12	39.5		-05			5.6 8.2		54 12	Globular cluster
83		5236	13	37.0		-29			8.2		11.3 × 10.2	Sc galaxy
	59	3242	10	24.8		-18	38	}	8.6		16" × 26"	Planetary nebula (Ghost of Jupite
							СС	DR∖	/US			
BBIG	HTES	тет	ARS				_			_		
	Star	1 01	R.A				Dec		IV	lag.	Spectrum	Proper name
		h	m	s		٥	'	"				
4	γ	12	15	48		-17	32	31		.59	B8	Minkar
9 7	β δ	12 12	34 29	23 52		-23 -16	23 30	48 55		.65 .95	G5 B9	Kraz Algorel
2	0	12	29 10	52 07		- 16	30 37	55 11		.95 .00	В9 К2	Algorei
-	bove ma				hiba)		0,		0.		112	
		Junio		,. me	/							

A small, dim group. The brightest stars are α (Alkes) and γ , each of magnitude 4.08. Alkes lies at R.A. 10h 59m 46s, dec. -18° 17′ 56″.



The Antennae: colliding galaxies in Corvus, NGC 4038 and 4039 (C60 and 61). (Left) Ground-based view, showing long tails of luminous matter formed by the gravitational tidal forces of the encounter. Distance 63 million lightyears. (Right) Hubble Space Telescope view: the cores of the galaxies are the orange blobs left and right of image centre, crisscrossed by filaments of dark dust. A wide band of chaotic dust, called the overlap region, stretches between the cores of the two galaxies. The sweeping spiral-like patterns, traced by bright blue star clusters, show the result of energetic star-birth activity which was triggered by the collision.

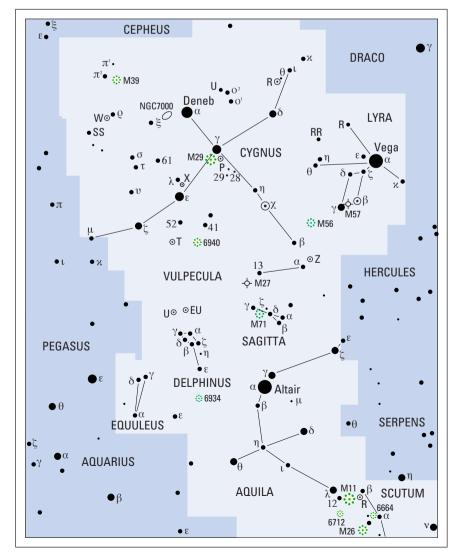
Lyra, Cygnus, Aquila, Scutum, Sagitta,



yra is a small constellation, but it contains a wealth of interesting objects. α (Vega) is the brightest star in the northern hemisphere of the sky apart from Arcturus, and is distinguished by its steely-blue colour; it is 26 light-years away, and 52 times as luminous as the Sun. During 1983 observations made from IRAS, the Infra-Red Astronomical Satellite, showed that Vega is associated with a cloud of cool material which may be planet-forming, though it would certainly be premature to claim that any planets actually exist there. Vega's tenth-magnitude companion, at a separation of 60 seconds of arc, merely happens to lie in almost the same line of sight; there is no real connection.

 β Lyrae (Sheliak) is an eclipsing binary with alternate deep and shallow minima; it is the prototype star of its class. Its variations are very easy to follow, because the neighbouring γ (3.24) makes an ideal comparison star; when β is faint there are other comparison stars in \varkappa (4.3), δ (also 4.3), and ζ (4.4). R Lyrae is a semi-regular variable, very red in colour, with a rough period of 46 days; useful comparison stars are η and θ , both of which are listed as magnitude 4.4, though I find θ to be appreciably the brighter of the two.

Close to Vega lies ε Lyrae, a splendid example of a quadruple star. Keen-eyed people can split the two main components, while a 7.6-centimetre (3-inch) telescope is powerful enough to show that each component is again double. It is worth using binoculars to look at the pair con-



sisting of δ^1 and δ^2 ; here we have a good colour contrast, because the brighter star is an M-type red giant and the fainter member is white. ζ is another wide, easy double.

M57, the Ring, is the most famous of all planetary nebulae, though not actually the brightest. It is extremely easy to find, since it lies between β and γ , and a small telescope will show it. The globular cluster M56 is within binocular range, between γ Lyrae and β Cygni; it is very remote, at a distance of over 45,000 light-years. Mythologically, Lyra represents the Lyre which Apollo gave to the great musician Orpheus.

Cygnus, the Swan, said to represent the bird into which Jupiter once transformed himself while upon a clandestine visit to the Queen of Sparta, is often called the Northern Cross for obvious reasons; the X-pattern is striking. The brightest star, Deneb, is an exceptionally luminous supergiant, at least 250,000 times brighter than the Sun, and 3000 light-years away. y Cygni or Sadr, the central star of the X, is of type F8, and equal to 23,000 Suns. One member of the pattern, β Cygni or Albireo, is fainter than the rest and also further away from the centre, so that it rather spoils the symmetry; but it compensates for this by being probably the loveliest coloured double in the sky. The primary is golden yellow, the companion vivid blue; the separation is over 34 seconds of arc, so that almost any small telescope will show both stars. It is an easy double; so too is the dim 61 Cygni, which was the first star to have its distance measured.

There are several variable stars of note. χ Cygni is a Mira star, with a period of 407 days and an exceptionally large magnitude range; at maximum it may rise to 3.3, brighter than its neighbour η , but at minimum it sinks to below 14, and since it lies in a rich area it is then none too easy to identify. χ is one of the strongest infra-red sources in the sky. U Cygni (close to the little pair consisting of o¹ and o²) and R Cygni (in the same telescopic field with θ , magnitude 4.48) are also very red Mira variables.

P Cygni, close to γ , has a curious history. In 1600 it flared up from obscurity to the third magnitude; ever since 1715 it has hovered around magnitude 5. It is very luminous and remote, and is also known to be unstable. It is worth monitoring, because there is always the chance of a new increase in brightness; good comparison stars are 28 Cygni (4.9) and 29 Cygni (5.0)

The Milky Way flows through Cygnus, and there are conspicuous dark rifts, indicating the presence of obscuring dust. There are also various clusters and nebulae. The open cluster M29 is in the same binocular field as P and γ , and though it is sparse it is not hard to identify. M39, near ρ , is also loose and contains about 30 stars.

NGC7000 (C20) is known as the North America Nebula. It is dimly visible with the naked eye in the guise of a slightly brighter portion of the Milky Way, and binoculars show it well as a wide region of diffuse nebulosity; photographs show that its shape really does bear a marked resemblance to that of the North American continent. It is nearly 500 light-years in diameter, and may owe much of

This map is dominated by three bright stars: Deneb, Vega and Altair. Because they are so prominent during summer evenings in the northern hemisphere, I once referred to them as 'the Summer Triangle', and the name has come into general use, though it is quite unofficial and is inappropriate in the southern hemisphere. The Milky Way crosses the area, which is very rich. All three stars of the 'Triangle' can be seen from most inhabited countries, though from New Zealand Deneb and Vega are always very low.

Vulpecula, Delphinus, Equuleus

Г

				l .	Lĭ	'RA			
BRI No.	GHTES [*] Star	Т ST R.A.		1	Dec.	Ма	g.	Spectrum	Proper name
0		h m		•		0	00	4.0	Maria
3 14	α 1 γ 1	8 36 8 58		+38 +32			03 24	A0 B9	Vega Sulaphat
10	β 1			+33			2 (max)	B3 B7	Shelik
	P .	0 00			21 10	0.	o (a)()	2.	ononia
	above mag		4.3: ε	(3.9) (co	mbined r	magnitude	e); R (3.9), max).	
VAI Star	RIABLES R.A.	5	D	ec.	Pane	Т.	mo	Period	Spectrum
Star	h.a.	,	۰ د	, ec.	Rang (mag		/pe	(d)	Spectrum
β	18 50.1		+33	22	3.3–4		Lyrae	12.94	B+A
R	18 55.3	3	+43	57	3.9–5		, emi-reg.	46	М
RR	19 25.5	5	+42	47	7.1–8	8.1 RI	R Lyrae	0.57	A-F
	UBLES								
Star			De	B C.	P	. A .	Sep.	Mags	
E	h m 18 44		+39	40	AB+CD	173	207.7	4.7, 5.1	
	10 4.	•	1 33	40	$\epsilon^1 = AB$		2.8	5.0, 5.1	Quadruple star
					$\epsilon^2 = CD$		2.3	5.2, 5.5	additupic star
_	18 44.8	3	+37	36		150	43.7	4.3, 5.9	
3	18 50.1		+33	22		149	45.7	var, 8.6	
	JSTERS								
S L C VI	NGC		D N I .A.		A E Dec.	Mag.	Dime	ensions	Туре
		h	m		• /	-		'	
56	6779	19	16.6	+3	80 11	8.2		7.1	Globular
									cluster
57	6720	18	53.6	+3	3 02	9.7	70″	× 150″	Planetary
									nebula (Ring
									Nebula)
					CYC	NUS			
-	_	_					_	_	
BRI	GHTES	г ст	ARS	\$					
No.	Star	R.A.			Dec.		Mag.	Spectrum	Proper name
		h m	S	0	, ,				
50		0 41	26	+45	16 49		1.25	A2	Deneb
37	· · · · ·	0 22		+40	15 24		2.20	F8	Sadr
53		0 46		+33	58 13		2.46	K0	Gienah
18		9 44		+45	07 51		2.87	A0	
6	•	9 30	43	+27	57 35		3.08	K5	Albireo
64	ζ 2	1 12	56	+30	13 37		3.20	G8	
o ² (3. been	98), 41 (4.01	l), ę (4	.02), 5	2 (4.22),				3.79), η (3.89) ous variable P	
	ble χ Cygni	can re						me maxima t considerably	
VAF	bleχCygni RIABLE:	can re		nagnitud					he red Mira
VAF	ble χ Cygni R I A B L E :	can re	each m	agnitud	e 3.3, but	most ma		considerably	he red Mira fainter than this
V A I Star	ble χ Cygni R I A B L E S R.A.	can re S	De	agnitud ec. I	e 3.3, but Range	most ma		considerably Period	he red Mira fainter than this
V A F Star	bleχCygni RIABLES R.A. h m	can re S	each m De ⊦32	nagnitud ec. I	e 3.3, but Range (mags)	most max	kima are	considerably Period (d)	he red Mira fainter than this Spectrum
VAF Star	bleχCygni RIABLES R.A. h m 19 50.6	can re S	each m De ⊦32	agnitud ec. I ′ (55 3	e 3.3, but Range (mags) 3.3–14.2	most max Type Mira	kima are rent	considerably Period (d)	he red Mira fainter than this Spectrum S
VAF Star	bleχCygni RIABLES R.A. h m 19 50.6	can re 5 + +	each m ■ De +32 +38	agnitud ec. I ; (55 3 02	e 3.3, but Range (mags) 3.3–14.2	most ma: Type Mira Recur	kima are rent	considerably Period (d)	he red Mira fainter than this Spectrum S
VAI Star	ble χ Cygni RIABLES R.A. h m 19 50.6 20 17.8	can re 5 + + +	each m ■ -32 -38	nagnitud ec. I 55 3 02 12 5	e 3.3, but Range (mags) 3.3–14.2 3–6	: most ma: Type Mira Recur nova	kima are rent	e considerably Period (d) 407 –	he red Mira fainter than this Spectrum S Pec.
VAI Star K P R U	ble χ Cygni RIABLES R.A. h m 19 50.6 20 17.8 19 36.8	can re 5 + + + +	each m ■ -32 -38 -50 -47	nagnitud 9 c. I 55 3 02 12 5 54 5	e 3.3, but Range (mags) 3.3–14.2 3–6 5.9–14.2	: most ma: Type Mira Recur nova Mira	kima are rent	Period (d) 407 – 426	he red Mira fainter than this Spectrum S Pec. M
VAF Star K P R U X W	ble x Cygni R I A B L E S R.A. h m 19 50.6 20 17.8 19 36.8 20 19.6	can re 5 + + + + + + +	each m ■ De + 32 + 38 + 50 + 47 + 35	agnitud ac. I 55 3 02 12 5 54 5 35 5	e 3.3, but Range (mags) 3.3–14.2 3–6 5.9–14.2 5.9–12.1	: most ma: Type Mira Recur nova Mira Mira	kima are rent 9id	Period (d) 407 - 426 462	he red Mira fainter than this Spectrum S Pec. M N F-G M
VAF Star	ble x Cygni R I A B L E S R.A. h m 19 50.6 20 17.8 19 36.8 20 19.6 20 43.4	can re 5 + + + + + + + + + + +	each m ■ ■ ■ ■ ■ ■ ■ ■ ■ ■ ■ ■ ■ ■ ■ ■ ■ ■ ■	agnitud ac. I 55 3 02 12 5 54 5 35 5 22 5	e 3.3, but Range (mags) 3.3–14.2 3–6 5.9–14.2 5.9–12.1 5.9–6.9	most max Type Mira Recur nova Mira Mira Cephe Semi-	kima are rent 9id	Period (d) 407 - 426 462 16.4 126	he red Mira fainter than this Spectrum S Pec. M N F-G
VAI Star P R U X W SS DOI	ble x Cygni RIA BLE S R.A. h m 19 50.6 20 17.8 19 36.8 20 19.6 20 43.4 21 36.0 21 42.7 UBLES	can re 5 + + + + + + + + + + +	each m ■ De + 32 + 38 + 50 + 47 + 35 + 45 + 43	nagnitud ec. I 7 (55 3 02 12 5 54 5 35 5 35 8 35 8	e 3.3, but Range (mags) 3.3–14.2 3–6 5.9–14.2 5.9–14.2 5.9–12.1 5.9–6.9 5.0–7.6 3.4–12.4	most ma: Type Mira Recur nova Mira Mira Cephe Semi- SS Cy	rent reg. g (U Ger	Period (d) 407 - 426 462 16.4 126 m) ±50	he red Mira fainter than this Spectrum S Pec. M N F-G M
VAF Star γ P R U X W SS DOI Star	ble χ Vggni RIABLES R.A. h m 19 50.6 20 17.8 19 36.8 20 19.6 20 43.4 21 43.7 UBLES R.A. h n	can re 5 + + + + + + + + + + + + +	each m ■ ■ ■ ■ ■ ■ ■ ■ ■ ■ ■ ■ ■ ■ ■ ■ ■ ■ ■	agnitud ac. I 55 3 02 12 5 54 5 35 5 22 5 35 8 35 8	e 3.3, but Range (mags) 3.3–14.2 3–6 5.9–14.2 5.9–12.1 5.9–6.9 5.0–7.6 3.4–12.4 P	Type Mira Recur nova Mira Mira Cephe Semi- SS Cy	rent eid reg. g (U Ger Sep. "	Period (d) 407 - 426 462 16.4 126 m) ±50 Mags	he red Mira fainter than this Spectrum S Pec. M F-G M A-G
VAF Star C R U X W SS DOU Star 3	ble χ Cygni RIABLE S R.A. h m 19 50.6 20 17.8 19 36.8 20 19.6 20 43.4 21 36.0 21 42.7 UBLES R.A. h m 19 30.2	can re 5 + + + + + + + + + + 7	•ach m • De • 32 • 38 • 50 • 47 • 35 • 45 • 43 • 43 • 43 • 43 • 43	agnitud ac. 55 3 02 12 5 54 5 35 5 22 5 35 8 ac. , 58	e 3.3, but Range (mags) 3.3–14.2 3–6 5.9–14.2 5.9–12.1 5.9–6.9 5.0–7.6 3.4–12.4 P (Type Mira Recur nova Mira Cephe Semi- SS Cy	rent id g (U Ger Sep. " 34.4	Period (d) 407 - 426 462 16.4 126 m) ±50 Mags 3.1, 5.1	he red Mira fainter than this Spectrum S Pec. M F-G M A-G Yellow, blue
VAF Star	ble χ Vggni RIABLES R.A. h m 19 50.6 20 17.8 19 36.8 20 19.6 20 43.4 21 43.7 UBLES R.A. h n	can re 5 + + + + + + + + + + 7	each m ■ ■ ■ ■ ■ ■ ■ ■ ■ ■ ■ ■ ■ ■ ■ ■ ■ ■ ■	agnitud ac. I 55 3 02 12 5 54 5 35 5 22 5 35 8 35 8	e 3.3, but Range (mags) 3.3–14.2 3–6 5.9–14.2 5.9–12.1 5.9–6.9 5.0–7.6 3.4–12.4 P (Type Mira Recur nova Mira Mira Cephe Semi- SS Cy	rent eid reg. g (U Ger Sep. "	Period (d) 407 - 426 462 16.4 126 m) ±50 Mags	he red Mira fainter than this Spectrum S Pec. M N F–G M A–G Yellow, blue Binary, 828
VAI Star	ble χ Vggni RIABLES R.A. h m 19 50.6 20 17.8 19 36.8 20 19.6 20 43.4 21 36.0 21 42.7 UBLES R.A. h m 19 30.7 19 45.6 19 5.6 19	can re 5 + + + + + + + + + + + + +	• 47 + 32 + 38 + 50 + 47 + 35 + 45 + 45 + 43 De • • + 27 + 45	agnitud ac. (55 3 02 12 5 54 5 35 5 35 5 35 8 ac. , 58 07	e 3.3, but Range (mags) 3.3–14.2 3–6 5.9–14.2 5.9–12.1 5.9–6.9 5.0–7.6 3.4–12.4 P (2	Type Mira Recur nova Mira Cephe Semi- SS Cy A.	rent reg. g (U Ger Sep. 34.4 2.4	Period (d) 407 - 426 462 16.4 126 m) ±50 Mags 3.1, 5.1 2.9, 6.3	he red Mira fainter than this Spectrum S Pec. M F-G M A-G Yellow, blue
VAI Star R U X W SSS DOU Star 3 5	ble χ Vygni RIABLES R.A. h m 19 50.6 20 17.8 19 36.8 20 43.4 21 36.0 21 42.7 UBLES R.A. h n 19 30.2 R.A. 21 06.3 21 06.5 21 06.5	can re 5 ++ + + + + + + + + + + + + + + + 0 9	De -32 -32 -33 -50 -47 -35 -445 -445 -445 -445 -445 -445 +45 +45 +45 +45 +45 +45 +45	agnitud ac. , (55 3 02 12 5 54 5 55 5 35 5 22 5 35 8 ac. , 58 07 45	e 3.3, but Range mags) 3.3–14.2 3–6 5.9–14.2 5.9–12.1 5.9–6.9 5.0–7.6 3.4–12.4 P (2 2 2 2 2 2 2 2 2 2 2 2 2	Type Mira Recur nova Mira Cephe Semi- SS Cy	rent id g (U Ger Sep. ″ 34.4	Period (d) 407 - 426 462 16.4 126 m) ±50 Mags 3.1, 5.1	he red Mira fainter than this Spectrum S Pec. M N F–G M A–G Yellow, blue Binary, 828
VAF Star R U X W SSS DOI Star 3 5 5 61 CLU	ble χ Vggni RIABLES R.A. h m 19 50.6 20 17.8 19 36.8 20 19.6 20 43.4 21 36.0 21 42.7 UBLES R.A. h m 19 30.7 19 45.6 19 5.6 19	can re S + + + + + + + + + + + + + + + + + + +	Deach m Deach m +32 +38 +50 +47 +35 +45 +45 +45 +45 +45 +45 +45 +45 +45 +4	agnitud ac. 1 55 3 02 12 5 54 5 35 5 35 5 35 5 35 5 35 7 45 45 E B U L	e 3.3, but Range mags) 3.3–14.2 3-6 5.9–14.2 5.9–14.2 5.9–12.1 5.9–6.9 5.0–7.6 3.4–12.4 P (2 A E Dec.	Type Mira Recur nova Mira Cephe Semi- SS Cy A.	rent bid reg. g (U Gen Sep. <i>"</i> 34.4 2.4 29.9	Period (d) 407 - 426 462 16.4 126 m) ±50 Mags 3.1, 5.1 2.9, 6.3 5.2, 6.0	he red Mira fainter than this Spectrum S Pec. M N F–G M A–G Yellow, blue Binary, 828
VAF Star % P R U X W SS DOI Star β δ δ 61 CLL M	ble χ Vggni RIABLES R.A. h m 19 50.6 20 17.8 19 36.8 20 19.6 20 43.4 21 36.0 21 42.7 UBLES R.A. h n 19 30. 19 45.1 21 06.3 JSTERS C NGC	can re S + + + + + + + + + + + + + + + + + +	De 	agnitud ac. 55 3 02 12 5 54 5 35 5 22 5 35 8 07 45 E B U L	e 3.3, but Range (mags) 3.3–14.2 3-6 5.9–14.2 5.9–14.2 5.9–14.2 5.9–12.1 5.9–6.9 5.0–7.6 3.4–12.4 P (2 4 C 2 4 C 2 4 C 2 4 C 2 4 C 2 4 C 2 2 4 C 2 4 C 2 2 2 2 2 2 2 2 2 2 2 2 2	Type Mira Recur nova Mira Cephe Semi- SS Cy 2.A. 054 225 148 Mag.	rent bid reg. g (U Gen Sep. <i>"</i> 34.4 2.4 29.9	Period (d) 407 - 426 462 16.4 126 m) ±50 Mags 3.1, 5.1 2.9, 6.3 5.2, 6.0	he red Mira fainter than this Spectrum S Pec. M N F-G M A-G Yellow, blue Binary, 828 years
V A F Star χ P R U V SS D O F Star β δ 61 C L L M 29	ble χ Cygni RIABLES R.A. h m 19 50.6 20 17.8 19 36.8 20 43.4 21 36.0 21 42.7 UBLES R.A. h n 19 30.0 21 42.7 UBLES R.A. 19 45.4 21 06.3 JSTERS CNGC 6913	can re S + + + + + + + + + + + + + + + + + +	De 	agnitud ac. I 55 3 02 12 5 54 5 35 5 35 5 35 5 35 5 35 5 35 5 35	e 3.3, but Range mags) 3.3–14.2 3–6 5.9–14.2 5.9–12.1 5.9–6.9 5.0–7.6 3.4–12.4 P (2 A E Dec. ° 38 32	Type Mira Recur nova Mira Cephe Semi- SS Cy 225 148 Mag. 6.6	rent eid reg. g (U Ger 34.4 2.4 29.9 Dime	Period (d) 407 - 426 462 16.4 126 m) ±50 Mags 3.1, 5.1 2.9, 6.3 5.2, 6.0	he red Mira fainter than this Spectrum S Pec. M N F-G M A-G Yellow, blue Binary, 828 years Type Open cluster
VAI Star χ P R U X W SS DOI Star β δ 61 CLL M 29 39	ble χ Cygni RIABLES R.A. h m 19 50.6 20 17.8 19 36.8 20 19.6 20 43.4 21 36.0 21 42.7 UBLES R.A. h m 19 30.2 19 45.1 21 06.3 JSTERS CNGC 6913 7092	can re S + + + + + + + + + + + + + + + + + + +	De → 32 → 38 → 50 + 47 → 35 → 445 + 45 + 45 + 45 → 443 D N I A. m 23.9 32.2	agnitud ac. I 55 3 02 12 5 54 5 35 5 35 5 35 5 35 5 07 45 E B U L +3 +4	e 3.3, but Range mags) 3.3–14.2 3–6 5.9–19.4 5.9–12.1 5.9–6.9 5.0–7.6 3.4–12.4 P (2 4 2 3 4 2 3 4 2 3 4 2 3 4 2 4 2 3 4 2 4 2 4 2 4 2 4 2 4 2 4 2 4 2 4 2 4 2 4 2 4 2 4 2 4 2 4 2 4 2 4 2 4 2 4 2 4 2 4 2 4 2 4 2 4 2 4 2 4 2 4 2 4 2 4 2 4 2 4 2 4 2 4 2 4 2 4 2 4 2 4 4 2 4 4 2 4 4 4 4 4 4 4 4 4 4 4 4 4	Type Mira Recur nova Mira Cephe Semi- SS Cy A.	rent eid reg. g (U Ger 34.4 2.4 29.9 Dime	Period (d) 407 - 426 462 16.4 126 m) ±50 Mags 3.1, 5.1 2.9, 6.3 5.2, 6.0 ensions 7 32	he red Mira fainter than this Spectrum S Pec. M N F-G M A-G Yellow, blue Binary, 828 years Type Open cluster Open cluster
VAI Star χ P R U X W SS DOI Star β δ 61 CLL M 29 39	ble χ Cygni RIABLES R.A. h m 19 50.6 20 17.8 19 36.8 20 43.4 21 36.0 21 42.7 UBLES R.A. h n 19 30.0 21 42.7 UBLES R.A. 19 45.4 21 06.3 JSTERS CNGC 6913	can re S + + + + + + + + + + + + + + + + + +	De 	agnitud ac. I 55 3 02 12 5 54 5 35 5 35 5 35 5 35 5 35 5 35 5 35	e 3.3, but Range mags) 3.3–14.2 3–6 5.9–19.4 5.9–12.1 5.9–6.9 5.0–7.6 3.4–12.4 P (2 4 2 3 4 2 3 4 2 3 4 2 3 4 2 4 2 3 4 2 4 2 4 2 4 2 4 2 4 2 4 2 4 2 4 2 4 2 4 2 4 2 4 2 4 2 4 2 4 2 4 2 4 2 4 2 4 2 4 2 4 2 4 2 4 2 4 2 4 2 4 2 4 2 4 2 4 2 4 2 4 2 4 2 4 2 4 2 4 2 4 4 2 4 4 2 4 4 4 4 4 4 4 4 4 4 4 4 4	Type Mira Recur nova Mira Cephe Semi- SS Cy 225 148 Mag. 6.6	rent eid reg. g (U Ger 34.4 2.4 29.9 Dime	Period (d) 407 - 426 462 16.4 126 m) ±50 Mags 3.1, 5.1 2.9, 6.3 5.2, 6.0	he red Mira fainter than this Spectrum S Pec. M N F-G M A-G Yellow, blue Binary, 828 years Type Open cluster Open cluster Nebula (North
VAI Star χ P R U X W SS DOI Star β δ 61 CLL M 29 39	ble χ Cygni RIABLES R.A. h m 19 50.6 20 17.8 19 36.8 20 19.6 20 43.4 21 36.0 21 42.7 UBLES R.A. h m 19 30.2 19 45.1 21 06.3 JSTERS CNGC 6913 7092	can re S + + + + + + + + + + + + + + + + + + +	De → 32 → 38 → 50 + 47 → 35 → 445 + 45 + 45 + 45 → 443 D N I A. m 23.9 32.2	agnitud ac. I 55 3 02 12 5 54 5 35 5 35 5 35 5 35 5 07 45 E B U L +3 +4	e 3.3, but Range mags) 3.3–14.2 3–6 5.9–19.4 5.9–12.1 5.9–6.9 5.0–7.6 3.4–12.4 P (2 4 2 3 4 2 3 4 2 3 4 2 3 4 2 4 2 3 4 2 4 2 4 2 4 2 4 2 4 2 4 2 4 2 4 2 4 2 4 2 4 2 4 2 4 2 4 2 4 2 4 2 4 2 4 2 4 2 4 2 4 2 4 2 4 2 4 2 4 2 4 2 4 2 4 2 4 2 4 2 4 2 4 2 4 2 4 2 4 2 4 4 2 4 4 2 4 4 4 4 4 4 4 4 4 4 4 4 4	Type Mira Recur nova Mira Cephe Semi- SS Cy A.	rent eid reg. g (U Ger 34.4 2.4 29.9 Dime	Period (d) 407 - 426 462 16.4 126 m) ±50 Mags 3.1, 5.1 2.9, 6.3 5.2, 6.0 ensions 7 32	he red Mira fainter than this Spectrum S Pec. M N F-G M A-G Yellow, blue Binary, 828 years Type Open cluster Open cluster Open cluster Nebula (North America
V A F Star γ P R U V SS D O F Star β δ 61 C L L M 29 29 339	ble χ Cygni RIABLES R.A. h m 19 50.6 20 17.8 19 36.8 20 19.6 20 43.4 21 36.0 21 42.7 UBLES R.A. h m 19 30.2 19 45.1 21 06.3 JSTERS CNGC 6913 7092	can re S + + + + + + + + + + + + + + + + + + +	De → 32 → 38 → 50 + 47 → 35 → 445 + 45 + 45 + 45 → 443 D N I A. m 23.9 32.2	agnitud ac. I 55 3 02 12 5 54 5 35 5 35 5 35 5 35 5 07 45 E B U L +3 +4	e 3.3, but Range mags) 3.3–14.2 3–6 5.9–14.2 5.9–12.1 5.9–6.9 5.0–7.6 3.4–12.4 P (2 4 2 3 4 2 3 4 2 3 4 2 4 2 3 4 2 4 2 4 2 4 2 4 2 4 2 4 2 4 2 4 2 4 2 4 2 4 2 4 2 4 2 4 2 4 2 4 2 4 2 4 2 4 2 4 2 4 2 4 2 4 2 4 2 4 2 4 2 4 2 4 2 4 2 4 2 4 2 4 2 4 2 4 2 4 2 4 2 4 4 2 4 4 2 4 4 2 4 4 4 4 4 4 4 4 4 4 4 4 4	Type Mira Recur nova Mira Cephe Semi- SS Cy A.	rent eid reg. g (U Ger 34.4 2.4 29.9 Dime	Period (d) 407 - 426 462 16.4 126 m) ±50 Mags 3.1, 5.1 2.9, 6.3 5.2, 6.0 ensions 7 32	he red Mira fainter than this Spectrum S Pec. M N F-G M A-G Yellow, blue Binary, 828 years Type Open cluster Open cluster Nebula (North
V A F Star ペ P R U X W W SSS D O F Star 3 る 5 61 C L L M 29 29 339	ble χ Cygni RIABLES R.A. h m 19 50.6 20 17.8 19 36.8 20 19.6 20 43.4 21 36.0 21 42.7 UBLES R.A. h m 19 30.2 19 45.1 21 06.3 JSTERS CNGC 6913 7092	can re S + + + + + + + + + + + + + + + + + + +	De → 32 → 38 → 50 + 47 → 35 → 445 + 45 + 45 + 45 → 443 D N I A. m 23.9 32.2	agnitud ac. I 55 3 02 12 5 54 5 35 5 35 5 35 5 35 5 07 45 E B U L +3 +4	e 3.3, but Range mags) 3.3–14.2 3–6 5.9–14.2 5.9–6.9 5.0–7.6 3.4–12.4 P () 2 A E Dec. , 38 32 18 26 14 20	Type Mira Recur nova Mira Cephe Semi- SS Cy A.	rent eid reg. g (U Ger 34.4 2.4 29.9 Dime	Period (d) 407 - 426 462 16.4 126 m) ±50 Mags 3.1, 5.1 2.9, 6.3 5.2, 6.0 ensions 7 32	he red Mira fainter than this Spectrum S Pec. M N F-G M A-G Yellow, blue Binary, 828 years Type Open cluster Open cluster Open cluster Nebula (North America
V A F Star (2) (2) (3) (3) (3) (3) (3) (3) (3) (3) (3) (3	ble χ Cygni RIABLES R.A. h m 19 50.6 20 17.8 19 36.8 20 19.6 20 43.4 21 36.0 21 42.7 UBLES R.A. h m 19 30.2 19 45.1 21 06.3 JSTERS CNGC 6913 7092	can re S + + + + + + + + + + + + +	De -32 -38 -50 -47 -43 -50 -47 -43 -445 -445 -445 -445 -445 -445 -445 -445 -445 -445 -445 -58,8 -58,8 -58,8 -58,8 -58,8 -58,9 -58,9 -58,9 -58,9 -58,9 -58,9 -58,9 -58,9 -58,9 -58,9 -58,9 -58,9 -58,9 -58,9 -58,9 -58,9 -58,9 -58,9 -58,9 -58,9 -58,9 -58,9 -58,9 -58,9 -58,9 -58,9 -58,9 -58,9 -58,9 -58,9 -58,9 -58,9 -58,9 -58,9 -58,9 -58,9 -58,9 -58,9 -58,9 -58,9 -58,9 -58,9 -58,9 -58,9 -58,9 -58,9 -58,9 -58,9 -58,9 -58,9 -58,9 -58,9 -58,9 -58,9 -58,9 -58,9 -58,9 -58,9 -58,9 -58,9 -58,9 -58,9 -58,9 -58,9 -58,9 -58,9 -58,9 -58,9 -58,9 -58,9 -58,9 -58,9 -58,9 -58,9 -58,9 -58,9 -58,9 -58,9 -58,9 -58,9 -58,9 -58,9 -58,9 -58,9 -58,9 -58,9 -58,9 -58,9 -58,9 -58,9 -58,9 -58,9 -58,9 -58,9 -58,9 -58,9 -58,9 -58,9 -58,9 -58,9 -58,9 -58,9 -58,9 -58,9 -58,9 -58,9 -58,9 -58,9 -58,9 -58,9 -58,9 -58,9 -58,9 -58,9 -58,9 -58,9 -58,9 -58,9 -58,9 -58,9 -58,9 -58,9 -58,9 -58,9 -58,9 -58,9 -58,9 -58,9 -58,9 -58,9 -58,9 -58,9 -58,9 -58,9 -58,9 -58,9 -58,9 -58,9 -58,9 -58,9 -58,9 -58,9 -58,9 -58,9 -58,9 -58,9 -58,9 -58,9 -58,9 -58,9 -58,9 -58,9 -58,9 -58,9 -58,9 -58,9 -58,9 -58,9 -58,9 -58,9 -58,9 -58,9 -58,9 -58,9 -58,9 -58,9 -58,9 -58,9 -58,9 -58,9 -58,9 -58,9 -58,9 -58,9 -58,9 -58,9 -58,9 -58,9 -58,9 -58,9 -58,9 -58,9 -58,9 -58,9 -58,9 -58,9 -58,9 -58,9 -58,9 -58,9 -58,9 -58,9 -58,9 -58,9 -58,9 -58,9 -58,9 -58,9 -58,9 -58,9 -58,9 -58,9 -58,9 -58,9 -58,9 -58,9 -58,9 -58,9 -58,9 -58,9 -58,9 -58,9 -58,9 -58,9 -58,9 -58,9 -58,9 -58,9 -58,9 -58,9 -58,9 -58,9 -58,9 -58,9 -58,9 -58,9 -58,9 -58,9 -58,9 -58,9 -58,9 -58,9 -58,9 -58,9 -58,9 -58,9 -58,9 -58,9 -58,9 -58,9 -58,9 -58,9 -58,9 -58,9 -58,9 -58,9 -58,9 -58,9 -58,9 -58,9 -58,9 -58,9 -58,9 -58,9 -58,9 -58,9 -58,9 -58,9 -58,9 -58,9 -58,9 -58,9 -58,9 -58,9 -58,9 -58,9 -58,9 -58,9 -58,9 -58,9 -58,9 -58,	agnitud ac. 1 55 3 02 12 5 54 5 35 5 35 5 35 5 35 6 35 7 45 E B U L +2 +2	e 3.3, but Range mags) 3.3–14.2 3–6 5.9–14.2 5.9–6.9 5.0–7.6 3.4–12.4 P () 2 A E Dec. , 38 32 18 26 14 20	: most ma: Type Mira Recur nova Mira Cephe Semi- SS Cy : A. 054 225 148 Mag. 6.6 4.6 6.0	rent eid reg. g (U Ger 34.4 2.4 29.9 Dime	Period (d) 407 - 426 462 16.4 126 m) ±50 Mags 3.1, 5.1 2.9, 6.3 5.2, 6.0 ensions 7 32	he red Mira fainter than this Spectrum S Pec. M N F-G M A-G Yellow, blue Binary, 828 years Type Open cluster Open cluster Open cluster Nebula (North America
V A F Star χ P R U X W SS D O I Star β δ 61 C L L M 29 39	ble χ Cygni RIABLES R.A. h m 19 50.6 20 17.8 19 36.8 20 43.4 21 36.0 21 42.7 UBLES R.A. h n 19 36.8 20 43.4 21 36.0 21 42.7 UBLES R.A. h 30.1 19 45.1 21 06.3 JSTERS CNGC 6913 7092 20 7000 GHTES	can re S + + + + + + + + + + + + +	De 	agnitud ac. 1 55 3 02 12 5 54 5 35 5 22 5 35 5 35 5 20 45 58 07 45 E B U L +3 +4 +4 +4 45 53 54 55 58 58 58 58 58 58 58 58 58	e 3.3, but Range mags) 3.3–14.2 3–6 5.9–14.2 5.9–19.1 5.9–6.9 5.0–7.6 3.4–12.4 P (2 2 2 2 3 8 2 4 20 A Q Dec.	Type Mira Recur nova Mira Cephe Semi- SS Cy 225 148 Mag. 6.6 6.0 UILA	rent eid reg. g (U Ger 34.4 2.4 29.9 Dime	Period (d) 407 - 426 462 16.4 126 m) ±50 Mags 3.1, 5.1 2.9, 6.3 5.2, 6.0 ensions 7 32	he red Mira fainter than this Spectrum S Pec. M N F-G M A-G Yellow, blue Binary, 828 years Type Open cluster Open cluster Open cluster Nebula (North America

 19
 50
 47

 19
 46
 15

19 05 24

53 α

50 17

γ ζ

+10 36 48

+13 51 48

А7 К3

B9

Tarazed

Dheneb

2.72

2.99

	Star		R.A.		D	ec.	"	Ma	ag.	Spectrum	Proper nam
65	θ	h 20	m 11	s 18	-00	, 49	17	2	.23	B9	
30	δ	20 19	25	30	+00 + 03	49	53	-	.23	F0	
16	λ	19	06	15	-04	52	57	-	.44	B9	Althalimain
	above 5 at ma			4.3: β	(Alshain)) (3.7	1), ε (4.	02), 12	4.02). 1	he Cepheid	variable η rises
	RIAB										
Star	R h	. A .		De	c. ,		ange nags)	Тур	e	Period (d)	Spectrum
η	19	52.5		+01	00		5-4.4	Cep	heid	7.2	F–G
Ŕ	19	06.4		+08	14	5.5	i–12.0	Mir	а	284	Μ
						S (CUT	UΜ			
					8h 35m 1	2s.1,	dec. –	08° 14′ :	39″, ma	ıg. 3.85.	
Also	above RIAB R	magnit L E L .A.			(4.22).	R	ange	08° 14' : Ty f		Period	Spectrum
Also V A F	above RIAB	magnit L E		4.3: β De	(4.22). c.	Ra (n		Тур		-	Spectrum G–K
Also V A F Star R	above RIAB R h	magnit L E L.A. m 47.5	tude	4.3: β De -05	(4.22). c.	R a (n 4	ange nags)	Тур	e	Period (d)	
Also V A F Star R	above RIAB R h 18	magnit LE 3.A. 47.5 RS	tude A N I R.	4.3: β De -05 D N E .A.	(4.22). c. , 42 BULA	R: (n 4. E	ange nags) 4–8.2	Тур	e Tauri	Period (d)	
Also V A F Star R C L U	above RIAB R h 18 JSTE	magnit LE A.A. 47.5 RS	tude A N I	4.3:β De -05 D N E	(4.22). c. 42 E B U L A D	R: (n 4. E ec.	ange nags) 4–8.2 ,	Tyr RV	e Tauri Dime	Period (d) 140	G–K
Also V A F Star R C L U M	above RIAB R h 18 JSTE NGC 6705 6694	magnit LE A.A. 47.5 RS ;	A N I R . 18 18	4.3: β De -05 D N E .A. 51.1 45.2	(4.22). c. , 42 E B U L A D	R: (n 4. E Dec. 10	ange nags) 4-8.2 , I 5	Tyr RV Vlag.	e Tauri Dime 1	Period (d) 140 nsions , 4 5	G–K Type Open cluster (Wild Duck) Open cluster
Also VAF Star R CLU M 11	above RIAB h 18 USTE NGC 6705	magnit LE A.A. 47.5 RS ;	ANI R. h 18	4.3: β De -05 D N E .A. 51.1	(4.22). c. 42 B U L A D -06	R: (n 4. E ec. 1(ange nags) 4-8.2 , I 5	Tyr RV Mag. 5.8	e Tauri Dime 1	Period (d) 140 nsions /	G–K Type Open cluster (Wild Duck)

SAGITTA

cluster

The only two stars above magnitude 4.3 are γ and δ . The brightest, γ , lies at R.A. 19h 58m 45s.3, dec. +19° 29' 32"; magnitude 3.47. The magnitude of δ is 3.82.

CL	USTERS	AN	DNE	BULAE	:			
м	NGC	R h	. A.	De	c. ,	Mag.	Dimensions	Туре
71	6838	19	53.8	+18	47	8.3	7.2	Globular cluster

VULPECULA

The brightest star is α : R.A. 19h 28m 42s.2, dec. +24° 39' 24", magnitude 4.44.

VAR	IABLE	s					
Star	R.A.)ec.	Range	Туре	Period	Spectrum
	h	m °	'	(mags)		(d)	
Т	20 51	.5 +28	15	5.4-6.1	Cepheid	4.4	F-G
Z	19 21	.7 +25	34	7.4–9.2	Algol	2.45	B+A
DOU	BLE						
Star	R.A.)ec.	P.A.	Sep.	Mags	
	h	m '	· ·	۰	"		
α - 8	19 28	.7 +24	40	028	413.7	4.4, 5.8	
CLU	STERS	S AND I	NEBL	JLAE			
M	NGC	R.A		Dec.	Mag.	Dimensions	Туре
		h	m	• /		'	
27	6853	19 59	9.6	+22 43	7.6	350'' imes 910''	Planetary (Dumbbell)
	6940	20 34	1.6	+28 18	6.3	31	Open cluster
				DELDU			

DELPHINUS

The brightest star is β : R.A. 20h 37m 32s.8, dec. 14° 35′ 43″, mag. 3.54. Also above magnitude 4.3: α (3.77), γ (3.9 combined magnitude), ϵ (4.03).

VAR	I A B	LES						
Star	R	.A.	De	C.	Range	Туре	Period	Spectrum
	h	m	٥	'	(mags)		(d)	
U	20	45.5	+18	05	5.6-8.9	Semi-regu	lar 110	M
EU	20	37.9	+18	16	5.8-6.9	Semi-regu	lar 59	Μ
DOU	BLE							
Star	R	.A.	De	c.	P.A.	Sep.	Mags	
	h	m	۰	'	٥	"		
γ	20	46.7	+16	07	268	9.6	4.5,5.5	
сти	STE	RS /		FBU	LAE			
		IGC	R.A.		Dec.	Mag.	Dimensions	Туре
			h n	۱	• /		'	
4	76	6934	20 34.	2	+07 24	8.9	5.9 cluster	Globular

EQUULEUS

The on	ly star above n	nag. 4.3 is $lpha$ (Kit	alpha), R.A. 21h	15m 49s.	3, dec. 05° 14' 52", mag. 3.92.	
DOU	BLE					
Star	R.A.	Dec.	P.A.	Sep.	Mags	
	h m	o /	0	"		

20 59

ε

9.1	+04	18	AB 285	1.0	6.0, 6.3	Binary,101 years	
			AB+C 070	10.7	7.1		
			AD 280	74.8	12.4		

Hercules

its illumination to Deneb. It lies in the same field as reddish ξ Cygni.

Aquila, the Eagle, commemorates the bird sent by Jupiter to fetch a shepherd boy, Ganymede, who was destined to become the cup-bearer of the gods. Altair, at a distance of 16.6 light-years, is the closest of the first-magnitude stars apart from α Centauri, Sirius and Procyon; it is ten times as luminous as the Sun, and is known to be rotating so rapidly that it must be egg-shaped. It is flanked to either side by two fainter stars, γ (Tarazed) and β (Alshain). γ is an orange K-type star, much more powerful than Altair but also much more remote.

 η Aquilae is a Cepheid variable. The range is from magnitude 3.4 to 4.4, so that δ and θ make ideal comparison stars; when η is near minimum, a useful comparison star is t (4.0).

Scutum is not an original constellation; it was one of Hevelius' inventions, and was originally Scutum Sobieskii, Sobieski's Shield. The variable R Scuti is the brightest member of the RV Tauri class, and is a favourite binocular target; there are alternate deep and shallow minima, with occasional periods of irregularity. Of the two Messier open clusters, much the more striking is the fan-shaped M11, which has been nicknamed the Wild Duck cluster and is a glorious sight in any telescope; it contains hundreds of stars, and is easily identified, being close to λ and 12 Aquilae.

Sagitta, the Arrow – Cupid's Bow – is distinctive; the main arrow pattern is made up of the two bright stars δ and γ , together with α and β (each of magnitude 4.37). There is one Messier object, M71, which was formerly classified as an open cluster, but is now thought to be a globular, though it is much less condensed than other systems of this type. It lies a little less than halfway from γ to δ .

Vulpecula was originally Vulpecula et Anser, the Fox and Goose, but the goose has long since vanished from the maps. The constellation is very dim, but is redeemed by the presence of M27, the Dumbbell, probably the finest of all planetary nebulae. There is no problem in finding it with binoculars; it is close to γ Sagittae, which is the best guide to it. A moderate power will reveal its characteristic shape. Like all planetaries it is expanding; the present diameter is of the order of two and a half light-years.

Delphinus is one of Ptolemy's original constellations. It honours a dolphin which carried the great singer Arion to safety when he had been thrown overboard by the crew of the ship which was carrying him home after winning all the prizes in a competition. Delphinus is a compact little group – unwary observers have been known to confuse it with the Pleiades. Its two leading stars have curious names: α is Svalocin, β is Rotanev. These names were given by one Nicolaus Venator, and the association is obvious enough.

 γ Delphini is a wide, easy double, and the two red semi-regular variables U and EU are good binocular objects. Near them an interesting nova, HR Delphini, flared up in 1967 and was discovered by the English amateur G. E. D. Alcock; it reached magnitude 3.7, and remained a naked-eye object for months. Its present magnitude is between 12 and 13, and as this was also the pre-outburst value it is unlikely to fade much further.

Equuleus represents a foal given by Mercury to Castor, one of the Heavenly Twins. It is so small and dim that it is surprising to find it in Ptolemy's original list, but the little triangle made up of α , δ (4.49) and γ (4.69) is not hard to identify, between Delphinus and β Aquarii. ε is a triple star, but otherwise Equuleus contains nothing of interest.

Hercules is a very large constellation; it covers 1225 square degrees, but it is not particularly rich. The best guide to it is Rasalhague, or α Ophiuchi, which is of the second magnitude – bright enough to be prominent – and is also rather isolated. Not far from it is Rasalgethi or α Herculis, which is some way away from the other main stars of the constellation. The main part of Hercules lies inside the triangle bounded by Alphekka in Corona Borealis, Rasalhague and Vega. With its high northern declination, part of it is circumpolar from the latitudes of Britain or the northern United States. Its main features are the red supergiant Rasalgethi, a wide and easy binary (ζ), and two spectacular globular clusters (M13 and M92).

In 1759 William Herschel discovered that Rasalgethi is variable. At that time only four variables had been found – Mira Ceti, Algol in Perseus, χ Cygni and R Hydrae – so that the discovery was regarded as very important. Certainly there is no doubt about the fluctuations; it is said that the extreme range is from magnitude 3.0 to 4.0, though for most of the time the star remains between 3.1 and 3.7. Officially it is classed as a semi-regular with a rough period of 90 to 100 days, but this period is by no means well marked. The variations are slow, but can be followed with the naked eye; suitable comparison stars are \varkappa Ophiuchi (3.20), δ Herculis (3.14) and γ Herculis (3.75). β Herculis (2.71), the brightest star in the constellation, is always considerably superior to Rasalgethi.

The distance of Rasalgethi is 218 light-years; the spectral type is M. What makes it so notable is its vast size. It may be even larger than Betelgeux, in which case its diameter exceeds 400 million kilometres (250 million miles). It is relatively cool – the surface temperature is well below 3000 degrees C – and its outer layers, at least, are very rarefied. It is a very powerful emitter of infra-red radiation.

Rasalgethi is also a fine double. The companion is of magnitude 5.3, and since the separation is not much short of 5 seconds of arc a small telescope will resolve the pair. The companion is often described as vivid green, though this is due mainly, if not entirely, to contrast with the redness of the primary. The companion is itself an excessively close binary, with a period of 51.6 days, and there is every reason to believe that both stars are enveloped in a huge, rarefied cloud. Rasalgethi is indeed a remarkable system.


 δ Herculis has an eighth-magnitude companion at a separation of 9 seconds of arc (position angle 236 degrees), but this is an optical pair; there is no connection between the two components, and the secondary lies well in the background. δ itself is an ordinary A-type star, 35 times as luminous as the Sun and 91 light-years away.

Of more interest is ζ Herculis, or Rutilicus, which is a fine binary; its duplicity was discovered by William Herschel in 1782. The magnitudes are 2.9 and 3.5; the period is only 34.5 years, so that both separation and position angle change quickly. In 1994, the separation was 1.6 seconds of arc, so that this is a very wide, easy pair. The primary is a G-type subgiant, 31 light-years away and rather more than five times as luminous as the Sun.

68 (u) Herculis is an interesting variable of the β Lyrae type. The secondary minimum takes the magnitude down to 5.0 and the deep minimum to only 5.3, so that the star is always within binocular or even naked-eye range. Both components are B-type giants, so close that they almost touch; as with β Lyrae, each must be pulled out into the shape of an egg. If the distance is around 600 light-years, as seems possible, each star must be well over 100 times as luminous as the Sun.

On 13 December 1934 the English amateur J. P. M. Prentice discovered a bright nova in Hercules, near ι and

						ł	HE	RCU	JLES			
BRIG	HTEST	с втл	ARS									
No.	Star		R.A.				Dec	:.	1	Mag.	Spectrum	Proper name
		h	m	s		۰	1	"				
27	β	16	30	13		+21	29	22	:	2.77	G8	Kornephoros
40	ζ	16	41	17		+31	36	10	:	2.81	G0	Rutilicus
64	α	17	14	39		+14	23	25		3.0 (max)	M5	Rasalgethi
65	δ	17	15	02		+24	50	21		3.14	A3	Sarin
67	π	17	15	03		+36	48	33		3.16	K3	
86	μ	17	46	27		+27	43	15	:	3.42	G5	
110 (4.1	ove magr 19), σ (4.20 A B L E S), 95 (4		(3.53),	ξ (3.70), γ (3. ⁻	75), ι	(3.80)	, o (3.83)), 109 (3.8	4), θ (3.86), τ (3	.89), ε (3.92),
Star	R.,	Α.		D	ec.		Ran	ge	Т	ype	Period	Spectrum
	h	m		٥	'		(ma	gs)			(d)	
α	17 1	14.6		+14	23		3-	-4	S	emi-reg.	±100?	M
30 (g)	16 2	28.6		+41	53		5.7-	-7.2	S	emi-reg.	70	Μ
68 (u)	17 1	17.3		+35	06		4.6-	-5.3	β	Lyrae	2.05	B+B
DOU	BLES											
Star	R.,	Α.		D	ec.		Р	. A .	5	Sep.	Mags	
	h	m		۰	'			۰		"		
α	17 <i>*</i>	14.6		+14	23			107		4.7	var, 5.4	Binary, 3600y red, green
ζ	16 4	11.3		+31	36		(089		1.6	2.9, 3.5	Binary, 34.5y
6	17 2	23.7		+37	09		3	316		4.1	4.6, 5.6	
	TERS	A N D			LAE							
м	NGC			. A .			Dec.		Mag.	Dir	nensions	Туре
			h	m		•						
13	6205		16	41.7		+36			5.9		16.6	Globular cluster
92	6341		17	17.1		+43	08	3	5.5		11.2	Globular cluster



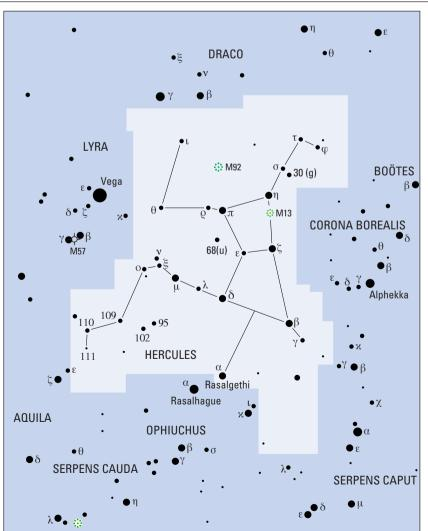
▼ The area enclosed in the quadrilateral formed by imaginary lines joining Arcturus, Vega, Altair and Antares is occupied by three large, dim constellations: Hercules, Ophiuchus and Serpens. The region is best seen during evenings in the northern summer (southern winter), but there are no really distinctive patterns. Although Hercules is so extensive it has no star much brighter than the third magnitude.

not far from the Dragon's head. It rose to magnitude 1.2, so that it remains the brightest nova to have appeared in the northern hemisphere of the sky since Nova Aquilae 1918. During its decline it was strongly green for a while, and was also unusual inasmuch as it remained a naked-eye object for several months. It has now faded back to around its pre-outburst magnitude of 15, and has been found to be an eclipsing binary with the very short period of 4 hours 39 minutes. Both components are dwarfs – one white, one red.


M13, which lies rather more than halfway between ζ and η , is the brightest globular cluster north of the celestial equator; its only superiors are ω Centauri and 47 Tucanae. M13 is just visible with the naked eye on a clear night, but it is far from obvious, and it is not surprising that it was overlooked until Edmond Halley chanced upon it in 1714 – describing it as 'a little patch, but it shows itself to the naked eye when the sky is serene and the Moon absent'. William Herschel was more enthusiastic about it: 'A most beautiful cluster of stars exceedingly condensed in the middle and very rich. Contains about 14,000 stars.' In fact this is a gross underestimate; half a million would be closer to the truth.

Like all globulars, M13 is a long way away. Its distance has been given as 22,500 light-years and its real diameter perhaps 160 light-years, with a condensed central region 100 light-years across. It lies well away from the main plane of the Milky Way, so that it has not been greatly disturbed by the concentration of mass in the centre of the Galaxy, and is certainly very old indeed. Binoculars give good views of it, and even a small telescope will resolve the outer parts into stars.

The second globular, M92, lies directly between η and t. It is on the fringe of naked-eye visibility – very keen-eyed observers claim that they can glimpse it – and telescopically it is not much inferior to M3. It is rather further away, at a distance of 37,000 light-years, and in most respects it seems to be similar to M13, though it contains a larger number of variable stars.



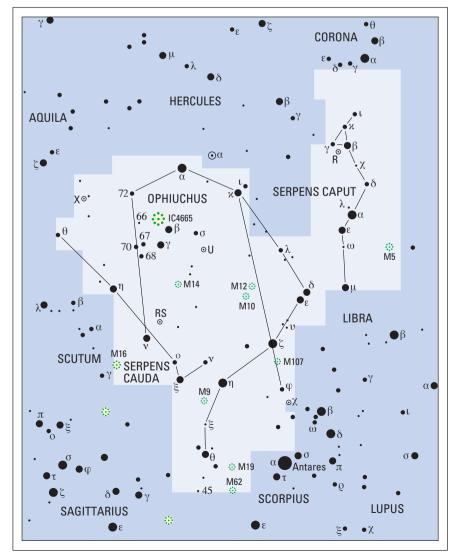
Ophiuchus, Serpens



O phiuchus is another large constellation, covering 948 square degrees of the sky, but it is confusingly intertwined with the two parts of Serpens. It straddles the equator; of its brighter stars \varkappa is at declination 9 degrees north, θ almost 25 degrees south. There is no distinctive pattern, and the only star bright enough to be really prominent is α (Rasalhague), which is 62 light-years away and 67 times as luminous as the Sun. Rasalhague is much closer and less powerful than its neighbour Rasalgethi, in Hercules (see Star Map 9), even though it looks a full magnitude the brighter of the two. It is also different in colour; Rasalhague is white, while Rasalgethi (α Hercules) is a red supergiant.

Of the other leaders of Ophiuchus, δ is of type M, and its redness contrasts well with that of the nearby ε , which is only slightly yellowish. The two are not genuine neighbours; δ is 140 light-years away, ε only just over 100. It is worth looking at them with binoculars, because they are in the same field.

On the very edge of the constellation close to σ Scorpii (one of the two stars flanking Antares) is a wide double ϱ Ophiuchi (not shown on map) which lies close to a very rich region which is a favourite photographic target. η is a binary with components which are not very unequal (the primary is no more than half a magnitude brighter than the secondary), but the separation is less than one second of arc, so that it is a good test for telescopes of around 25-centimetre (10-inch) aperture.



The most interesting variable in Ophiuchus is RS, which is a recurrent nova and the only member of the class, apart from the 'Blaze Star', T Coronae, which can flare up to naked-eye visibility – as it did in 1898, 1933, 1958, 1967 and 1987; the usual magnitude is rather below 12. It is at least 3000 light-years away, and is worth monitoring, as a new outburst may occur at any time. Ophiuchus was the site of the last galactic supernova, Kepler's Star of 1604, which for a while outshone Mars and Jupiter. It is a pity that it appeared before telescopes came into common use.

Another interesting object in the constellation is Munich 15040, better known as Barnard's Star because it was discovered, in 1916, by the American astronomer Edward Emerson Barnard. It is not easy to locate, because its magnitude is below 9. It is the closest of all stars apart from the members of the α Centauri system, and has the greatest proper motion known, so that in fact in only 190 years or so it will shift against its background by a distance equal to the apparent diameter of the full moon. It is an extremely feeble red dwarf, and irregularities in its motion have led to the belief that it is attended by at least one companion which is of planetary rather than stellar mass, though definite proof is still lacking. The guide star to it is 66 Ophiuchi, magnitude 4.6. Incidentally, this was the region where an astronomer named Poczobut, in 1777, tried to introduce a new constellation, Taurus Poniatowski, or Poniatowski's Bull; it also included 70 Ophiuchi (a well-known but rather close binary), together with 67 and 68. Not surprisingly, the little Bull has been deleted from current maps.

Ophiuchus contains no less than seven globular clusters in Messier's list. All of them are reasonably bright, so that they are favourite objects for users of binoculars or wide-field telescopes. M2 is interesting because it is less condensed than most globulars, and is therefore easier to resolve; it may be compared with its neighbour M10, which is much more concentrated.

Mythologically, Ophiuchus is identified with Aesculapius, son of Apollo and Coronis, whose skill in

These constellations

are relatively hard to identify, particularly as they are so confused. In mythology Ophiuchus was the Serpentbearer (a former name for it was Serpentarius) and Serpens was the reptile with which he was struggling and which he has apparently pulled in half! The only bright star in the region is α Ophiuchi (Rasalhaque). Ophiuchus extends into the Zodiac between Scorpius and Sagittarius, so that the major planets can pass through it.

► The globular cluster M12 in Ophiuchus, photographed by John Fletcher using a 25-cm (10-inch) reflector. M12 is easier to resolve into individual stars than other globular clusters such as M10. medicine was legendary. He was able even to restore the dead to life, and this angered the God of the Underworld, whose realm was starting to become depopulated. Jupiter reluctantly disposed of Aesculapius by striking him with a thunderbolt, but then relented sufficiently to transport him to the sky.

Serpens. Of the two halves of Serpens, the head (Caput) is much the more conspicuous, and there is one fairly bright star, the reddish α or Unukalhai: magnitude 2.65, distance 88 light-years, luminosity 90 times that of the Sun. The actual head is formed by a little triangle of stars; \varkappa (magnitude 4.09), β (3.67) and γ (3.85). Directly between β and γ is the Mira variable R Serpentis, which can rise to naked-eye visibility when at its best but which becomes very faint at minimum. Like almost all members of its class, it is very red. Its period is only nine days less than a year, so that when it peaks at times when it is above the horizon only during the hours of daylight, the maxima are virtually unobservable for several consecutive years. The date of maximum in 1994 was 25 March.

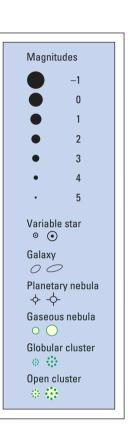
M5, which lies some way from Unukalhai, is one of the finest globular clusters in the entire sky; only ω Centauri, 47 Tucanae, M13 in Hercules and M22 in Sagittarius are brighter. It is very evident in binoculars, and has been known ever since 1702, when Gotfried Kirch discovered it. M5 is easy to resolve; the distance is 27,000 light-years, and, unlike M13, it is particularly rich in variable stars.

The Serpent's body (Cauda) is less prominent, and the brightest star, η or Alava, is only of magnitude 3.26 (distance is 52 light-years, luminosity 17 times that of the Sun). However, Cauda does contain two objects of note. One is M16, the Eagle Nebula, in which is embedded the cluster NGC6611. It is on the fringe of the constellation, adjoining Scutum, and in fact the guide star to it is γ Scuti, magnitude 4.7. The Eagle is a large, diffuse area of nebulosity, while the cluster is reasonably well marked. The two are not difficult to locate, but of course photographs are needed to bring out their full glory; there is a mass of detail, and there are areas of dark nebulosity together with small, circular 'globules', which will eventually condense into stars.

The other main feature of Cauda is θ (Alya), a particularly wide and easy double. The components are identical twins, each of magnitude 4.5 and of spectral type A5. With the naked eye, θ appears as a single star of magnitude 3.4, but good binoculars will show both components. Of course they make up a genuine binary system, but they are a long way apart – perhaps 900 times the distance between the Earth and the Sun, so that the revolution period is immensely long. The distance from us is just over 100 light-years. It may be said that θ Serpentis is one of the best 'demonstration doubles' in the entire sky. To find it, follow through the line of θ , η and δ Aquilae (Star Map 8); if this is prolonged for an equal distance beyond, it will reach θ Serpentis.

			OPHIUC	сниз		
No. S	нтезт зт		_			_
	i tar h	R.A. m s	Dec.	Mag.	Spectrum	Proper name
55	α 17	34 56	+12 33 36	2.08	A5	Rasalhague
35	η 17	10 22	-15 43 30	2.43	A3 A2	Sabik
					09.5	
13	ζ 16	37 09		2.56		Han
1	δ 16	14 21	-03 41 39	2.74	M1	Yed Prior
60	β 17	43 28	+04 34 02	2.77	K2	Cheleb
27	х 16	57 40	+09 22 30	3.20	K2	
2	ε 16	18 19	-04 41 33	3.24	G8	Yed Post
42	θ 17	22 00	-24 59 58	3.27	B2	
64	ν 17	59 01	-09 46 25	3.34	K0	
Also abc	ove magnitude	4.3: 72 (3.73), γ (3.75), λ (Marfik) (3.82	2), 67 (3.97), 70 (4	4.03), φ (4.28), 45	(4.29).
VARI	ABLES					
Star	R.A.	Dec.	Range	Type	Period	Spectrum
	h m	。,	(mags)	.,,,,,,,,,,,,,,,,,,,,,,,,,,,,,,,,,,,,,,	(d)	opoonum
χ	16 27.0	-18 27	4.2–5.0	Irregular	(0)	В
Û	17 16.5	+01 13	5.9-6.6	Algol	1.68	B+B
X	18 38.3		5.9-9.2	Mira	334	M+K
RS	17 50.2	-06 43	5.3–12.3	Recurrent		O+M
				nova		
DOUB	LES					
Star	R.A.	Dec.	P.A.	Sep.	Mags	
	h m	· · ·	0	"		
6	16 25.6	-23 27	344	3.1	5.3, 6.0	
η	17 10.4	-15 43	247	0.5	3.0, 3.5	Binary, 64 years
	., 10.4	10 40	277	0.0	0.0, 0.0	Difficult test
						Difficult test
		D NEBULAE				_
м	NGC	R.A.	Dec.	Mag. Di	mensions	Туре
		h m	• /		'	
9	6333	17 19.2	-18 31	7.9	9.3	Globular cluster
10	6254	16 57.1	-04 06	6.6	15.1	Globular cluster
12	6218	16 47.2	-01 57	6.6	14.5	Globular cluster
14	6402	17 37.6	-03 15	7.6	11.7	Globular cluster
19	6273	17 02.6	-26 16	7.1	13.5	Globular cluster
62	6266	17 01.2	-30 07	6.6	14.1	Globular cluster
				8.1	10.0	
107	6171	16 32.5	+03 13			Globular cluster
	6633	18 27.7	+06 34	4.6	27	Open cluster
	IC4665	17 46.3	+05 43	4.2	41	Open cluster
			SERPE			
			JERIE			
BRIGI	HTEST ST	ARS				
No. S	tar	R.A.	Dec.	Mag.	Spectrum	Proper name
	h	m s	0 / //			
(Caput)						
	α 15	44 16	+06 25 32	2.65	K2	Unukalhai
24	α 15	44 16	+06 25 32	2.65	K2	Unukalhai
24 (Cauda)						
24 (Cauda) 58	η 18	21 18	-02 53 56	3.26	К0	Alava
24 (Cauda) 58 63	η 18 θ 18	21 18 56 13	-02 53 56 +04 12 13	3.26 3.4 (comb	K0 ined) A5+A5	Alava Alya
24 (Cauda) 58 63 Also abo	η 18 θ 18 ove magnitude	21 18 56 13 4.3: Caput: μ (3.9	-02 53 56	3.26 3.4 (comb	K0 ined) A5+A5	Alava Alya
24 (Cauda) 58 63 Also abo V A R I A	η 18 θ 18 ove magnitude ABLE (Cap	21 18 56 13 4.3: Caput:μ (3.9 put)	-02 53 56 +04 12 13 54), β (3.67), ε (3.71),	3.26 3.4 (comb , δ (3.80), γ (3.85	K0 ined) A5+A5 5), κ (4.09); Cauda	Alava Alγa :ξ (3.54), ο (4.26).
24 (Cauda) 58 63 Also abo	η 18 θ 18 ove magnitude ABLE (Cap R.A.	21 18 56 13 4.3: Caput:μ (3.9 put) Dec.	-02 53 56 +04 12 13 54), β (3.67), ε (3.71), Range	3.26 3.4 (comb	K0 ined) A5+A5 i), x (4.09); Cauda Period	Alava Alya
24 (Cauda) 58 63 Also abc V A R I A Star	η 18 θ 18 ove magnitude ABLE (Cap R.A. h m	21 18 56 13 4.3: Caput: μ (3.9 put) Dec.,	-02 53 56 +04 12 13 54), β (3.67), ε (3.71), Range (mags)	3.26 3.4 (comb , δ (3.80), γ (3.85 Type	K0 ined) A5+A5 i), ℵ (4.09); Cauda Period (d)	Alava Alya :ξ (3.54), ο (4.26). Spectrum
24 (Cauda) 58 63 Also abo V A R I A	η 18 θ 18 ove magnitude ABLE (Cap R.A.	21 18 56 13 4.3: Caput:μ (3.9 put) Dec.	-02 53 56 +04 12 13 54), β (3.67), ε (3.71), Range	3.26 3.4 (comb , δ (3.80), γ (3.85	K0 ined) A5+A5 i), x (4.09); Cauda Period	Alava Alya :ξ (3.54), ο (4.26).
24 (Cauda) 58 63 Also abc V A R I / Star R	η 18 θ 18 ove magnitude A B L E (Ca p R.A. h m 15 50.7	21 18 56 13 4.3: Caput: μ (3.9 put) Dec.,	-02 53 56 +04 12 13 54), β (3.67), ε (3.71), Range (mags)	3.26 3.4 (comb , δ (3.80), γ (3.85 Type	K0 ined) A5+A5 i), ℵ (4.09); Cauda Period (d)	Alava Alya :ξ (3.54), ο (4.26). Spectrum
24 (Cauda) 58 63 Also abc V A R I / Star R D O U B	η 18 θ 18 ove magnitude ABLE (Cap R.A. h m 15 50.7 LES	21 18 56 13 4.3: Caput: μ (3.9 put) Dec., +15 08	-02 53 56 +04 12 13 54),β (3.67),ε (3.71), Range (mags) 5.1-14.4	3.26 3.4 (comb , δ (3.80), γ (3.85 Type Mira	K0 ined) A5+A5 (), χ (4.09); Cauda Period (d) 356	Alava Alya :ξ (3.54), ο (4.26). Spectrum
24 (Cauda) 58 63 Also abc V A R I / Star R	η 18 θ 18 ove magnitude A B L E (Ca p R.A. h m 15 50.7	21 18 56 13 4.3: Caput: μ (3.9 put) Dec.,	-02 53 56 +04 12 13 \$4), β (3.67), ε (3.71), Range (mags)	3.26 3.4 (comb , δ (3.80), γ (3.85 Type	K0 ined) A5+A5 i), ℵ (4.09); Cauda Period (d)	Alava Alya :ξ (3.54), ο (4.26). Spectrum
24 (Cauda) 58 63 Also abo V A R I A Star R D O U B Star	η 18 θ 18 bve magnitude ABLE (Cap R.A. h m 15 50.7 LES R.A. h m	21 18 56 13 4.3: Caput: μ (3.8 put) Dec. , +15 08 Dec. ,	-02 53 56 +04 12 13 i4), β (3.67), ε (3.71), Range (mags) 5.1–14.4 P.A.	3.26 3.4 (comb , δ (3.80), γ (3.85 Type Mira Sep.	K0 ined) A5+A5 ;), ∞ (4.09); Cauda (d) 356 Mags	Alava Alya : ૬ (3.54), o (4.26). Spectrum M
24 (Cauda) 58 63 Also abc V A R I / Star R D O U B	η 18 θ 18 ove magnitude ABLE (Carp R.A. h m 15 50.7 LES R.A.	21 18 56 13 4.3: Caput: μ (3.4 put) +15 08 Dec.	-02 53 56 +04 12 13 54),β (3.67),ε (3.71), Range (mags) 5.1-14.4	3.26 3.4 (comb , δ (3.80), γ (3.85 Type Mira	K0 ined) A5+A5 (), χ (4.09); Cauda Period (d) 356	Alava Alya :ξ (3.54), o (4.26). Spectrum M Binary, 3168y
24 (Cauda) 58 63 Also abo V A R I A Star R D O U B Star	η 18 θ 18 by e magnitude ABLE (Cap R.A. h m 15 50.7 LES R.A. h m 16 34.8	21 18 56 13 4.3: Caput: μ (3.8 put) Dec. , +15 08 Dec. ,	-02 53 56 +04 12 13 i4), β (3.67), ε (3.71), Range (mags) 5.1–14.4 P.A.	3.26 3.4 (comb δ (3.80), γ (3.85 Type Mira Sep. " 4.4	K0 ined) A5+A5)), ∞ (4.09); Cauda (d) 356 Mags 4.1, 5.2	Alava Alya : ૬ (3.54), o (4.26). Spectrum M
24 (Cauda) 58 63 Also abc V A R I A Star R D O U B Star δ θ	η 18 θ 18 byte magnitude ABLE (Cap R.A. h m 15 50.7 LES R.A. h m 16 34.8 18 56.2	21 18 56 13 4.3: Caput: μ (3.5 put) Pec., +15 08 Dec., +10 32 +04 12	-02 53 56 +04 12 13 i4), β (3.67), ε (3.71), Range (mags) 5.1-14.4 P.A. 177 104	3.26 3.4 (comb , δ (3.80), γ (3.85 Type Mira Sep.	K0 ined) A5+A5 ;), ∞ (4.09); Cauda (d) 356 Mags	Alava Alya :≋ (3.54), o (4.26). Spectrum M Binary, 3168y (Caput)
24 (Cauda) 58 63 Also abc V A R I / Star R D O U B Star δ θ C L U S	η 18 θ 18 θ 18 ABLE (Cap R.A. h m 15 50.7 LES R.A. h m 16 34.8 18 56.2 TERS ANI	21 18 56 13 4.3: Caput: μ (3.6 put) Dec., +15 08 Dec., +10 32 +04 12 D NEBULAE	-02 53 56 +04 12 13 i4), β (3.67), ε (3.71), Range (mags) 5.1-14.4 P.A. 177 104	3.26 3.4 (comb , δ (3.80), γ (3.85 Type Mira Sep. " 4.4 22.3	K0 ined) A5+A5)), ∞ (4.09); Cauda (d) 356 Mags 4.1, 5.2 4.5, 4.5	Alava Alya :§ (3.54), o (4.26). Spectrum M Binary, 3168y (Caput) (Cauda)
24 (Cauda) 58 63 Also abc V A R I A Star R D O U B Star δ θ	η 18 θ 18 byte magnitude ABLE (Cap R.A. h m 15 50.7 LES R.A. h m 16 34.8 18 56.2	21 18 56 13 4.3: Caput: μ (3.5 put) Pec., +15 08 Dec., +10 32 +04 12 D NEBULAE R.A.	-02 53 56 +04 12 13 i4), β (3.67), ε (3.71), Range (mags) 5.1–14.4 P.A. 177 104	3.26 3.4 (comb , δ (3.80), γ (3.85 Type Mira Sep. " 4.4 22.3	K0 ined) A5+A5)), ∞ (4.09); Cauda (d) 356 Mags 4.1, 5.2	Alava Alya :≋ (3.54), o (4.26). Spectrum M Binary, 3168y (Caput)
24 (Cauda) 58 63 Also abc V A R I A Star R D O U B Star δ θ C L U S M	η 18 θ 18 over magnitude ABLE (Cap R.A. h m 15 50.7 LES R.A. h 34.8 18 56.2 TERS AND NGC	21 18 56 13 4.3: Caput: μ (3.6 put)	-02 53 56 +04 12 13 i4), β (3.67), ε (3.71), Range (mags) 5.1-14.4 P.A. 177 104	3.26 3.4 (comb , δ (3.80), γ (3.85 Type Mira Sep. 4.4 22.3 Mag. Di	K0 ined) A5+A5 b), ∞ (4.09); Cauda (d) 356 Mags 4.1, 5.2 4.5, 4.5	Alava Alya :§ (3.54), o (4.26). Spectrum M Binary, 3168y (Caput) (Caput) (Cauda) Type
24 (Cauda) 58 63 Also abc V A R I / Star R D O U B Star δ θ C L U S	η 18 θ 18 θ 18 ABLE (Cap R.A. h m 15 50.7 LES R.A. h m 16 34.8 18 56.2 TERS ANI	21 18 56 13 4.3: Caput: μ (3.5 put) Pec., +15 08 Dec., +10 32 +04 12 D NEBULAE R.A.	-02 53 56 +04 12 13 i4), β (3.67), ε (3.71), Range (mags) 5.1–14.4 P.A. 177 104	3.26 3.4 (comb , δ (3.80), γ (3.85 Type Mira Sep. " 4.4 22.3	K0 ined) A5+A5)), ∞ (4.09); Cauda (d) 356 Mags 4.1, 5.2 4.5, 4.5	Alava Alya : § (3.54), o (4.26). Spectrum M Binary, 3168y (Caput) (Caput) (Caput) (Cauda) Type Globular cluster
24 (Cauda) 58 63 Also abc V A R I <i>J</i> Star R D O U B Star δ θ C L U S M 5	η 18 θ 18 byve magnitude A B L E (C a g R.A. h m 15 50.7 L E S R.A. h m 16 34.8 18 56.2 T E R S A N I NGC 5904	21 18 56 13 4.3: Caput: μ (3.5 put) Pec., +15 08 Dec., +10 32 +04 12 D NEBULAE R.A. h m 15 18.6	-02 53 56+04 12 13(3.67), ε (3.71),Range(mags)5.1-14.4P.A.177104+02 05	3.26 3.4 (comb , δ (3.80), γ (3.85 Type Mira Sep. 4.4 22.3 Mag. Di 5.8	K0 ined) A5+A5 i), × (4.09); Cauda Period (d) 356 Mags 4.1, 5.2 4.5, 4.5 mensions , 17.4	Alava Alya ≿§ (3.54), o (4.26). Spectrum M Binary, 3168y (Caput) (Caput) (Cauda) Type Globular cluster (Caput)
24 (Cauda) 58 63 Also abc V A R I A Star R D O U B Star δ θ C L U S M	η 18 θ 18 over magnitude ABLE (Cap R.A. h m 15 50.7 LES R.A. h 34.8 18 56.2 TERS AND NGC	21 18 56 13 4.3: Caput: μ (3.6 put)	-02 53 56 +04 12 13 i4), β (3.67), ε (3.71), Range (mags) 5.1-14.4 P.A. 177 104	3.26 3.4 (comb , δ (3.80), γ (3.85 Type Mira Sep. 4.4 22.3 Mag. Di 5.8	K0 ined) A5+A5 b), ∞ (4.09); Cauda (d) 356 Mags 4.1, 5.2 4.5, 4.5	Alava Alya ≿§ (3.54), o (4.26). Spectrum M Binary, 3168y (Caput) (Cauda) Type Globular cluster (Caput) Nebula and cluster
24 (Cauda) 58 63 Also abc V A R I <i>J</i> Star R D O U B Star δ θ C L U S M 5	η 18 θ 18 byve magnitude A B L E (C a g R.A. h m 15 50.7 L E S R.A. h m 16 34.8 18 56.2 T E R S A N I NGC 5904	21 18 56 13 4.3: Caput: μ (3.5 put) Pec., +15 08 Dec., +10 32 +04 12 D NEBULAE R.A. h m 15 18.6	-02 53 56+04 12 13(3.67), ε (3.71),Range(mags)5.1-14.4P.A.177104+02 05	3.26 3.4 (comb , δ (3.80), γ (3.85 Type Mira Sep. 4.4 22.3 Mag. Di 5.8	K0 ined) A5+A5 i), × (4.09); Cauda Period (d) 356 Mags 4.1, 5.2 4.5, 4.5 mensions , 17.4	Alava Alya Spectrum M Binary, 3168y (Caput) (Cauda) Type Globular cluster (Caput) Nebula and cluster (Caput) Nebula and cluster (Caput)
24 (Cauda) 58 63 Also abc V A R I <i>J</i> Star R D O U B Star δ θ C L U S M 5	η 18 θ 18 byve magnitude A B L E (C a g R.A. h m 15 50.7 L E S R.A. h m 16 34.8 18 56.2 T E R S A N I NGC 5904	21 18 56 13 4.3: Caput: μ (3.5 put) Pec., +15 08 Dec., +10 32 +04 12 D NEBULAE R.A. h m 15 18.6	-02 53 56+04 12 13(3.67), ε (3.71),Range(mags)5.1-14.4P.A.177104+02 05	3.26 3.4 (comb , δ (3.80), γ (3.85 Type Mira Sep. 4.4 22.3 Mag. Di 5.8	K0 ined) A5+A5 i), × (4.09); Cauda Period (d) 356 Mags 4.1, 5.2 4.5, 4.5 mensions , 17.4	Alava Alya ≿§ (3.54), o (4.26). Spectrum M Binary, 3168y (Caput) (Cauda) Type Globular cluster (Caput) Nebula and cluster
24 (Cauda) 58 63 Also abc V A R I <i>J</i> Star R D O U B Star δ θ C L U S M 5	η 18 θ 18 byve magnitude A B L E (C a g R.A. h m 15 50.7 L E S R.A. h m 16 34.8 18 56.2 T E R S A N I NGC 5904	21 18 56 13 4.3: Caput: μ (3.5 put) Pec., +15 08 Dec., +10 32 +04 12 D NEBULAE R.A. h m 15 18.6	-02 53 56+04 12 13(3.67), ε (3.71),Range(mags)5.1-14.4P.A.177104+02 05	3.26 3.4 (comb , δ (3.80), γ (3.85 Type Mira Sep. 4.4 22.3 Mag. Di 5.8	K0 ined) A5+A5 i), × (4.09); Cauda Period (d) 356 Mags 4.1, 5.2 4.5, 4.5 mensions , 17.4	Alava Alya Alya :§ (3.54), o (4.26). Spectrum M Binary, 3168y (Caput) (Caput) (Caput) (Cauda) Type Globular cluster (Caput) Nebula and cluster (Cauda) Eagle Nebula and

Scorpius, Sagittarius, Corona Australis



S corpius is often, incorrectly, referred to as Scorpio. The leader is Antares, which is sufficiently close to the celestial equator to reach a reasonable altitude over Britain and the northern United States – though the extreme southern part of the Scorpion does not rise in these latitudes; the southernmost bright star, θ or Sargas, has a declination of almost –43 degrees. Antares is generally regarded as the reddest of the first-magnitude stars, though its colour is much the same as that of Betelgeux. It is interesting to compare these two red supergiants. Antares is 600 light-years away, and 12,000 times as luminous as the Sun, so that it has only about half the power of Betelgeux; it is slightly variable, but the fluctuations, unlike those of Betelgeux, are too slight to be noticed with the naked eye.

Antares has a companion which looks slightly greenish by comparison. Both are enveloped in a huge cloud of very rarefied material, detected at infra-red wavelengths. The brightest part of the cloud associated with ϱ Ophiuchi lies less than four degrees to the north-north-west.

The long chain of stars making Scorpius is striking; it ends in the 'sting', where there are two bright stars close together – λ (Shaula) and υ (Lesath). They give the impression of being a wide double, but there is no true association, because Lesath is 1570 light-years away, Shaula only 275. Lesath is extremely luminous, and could match 9000 Suns, so that it rivals Antares; Shaula – only just below the first magnitude as seen from Earth – is a mere 1300 Sun-power. Both Shaula and Lesath are hot and bluish-white. Antares is flanked by τ and σ , both above the third magnitude. μ and ζ , further south, look like nakedeye doubles – again a line-of-sight effect. The separation between the two stars of ζ is nearly 7 minutes of arc; the fainter of the pair is 2500 light-years away, more remote than its brighter, orange neighbour.

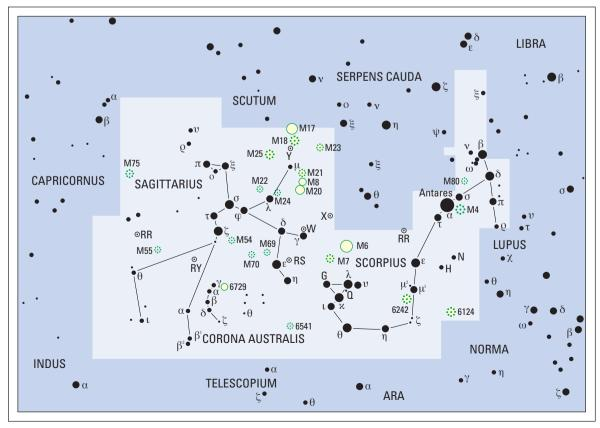
The scorpion's head is made up of β (Graffias or Akrab), v and ω . β is a fine double, so wide virtually any telescope splits it; the primary is a spectroscopic binary.

Scorpius is crossed by the Milky Way, and there are many fine star fields. There are also four clusters in Messier's list. M6 and M7 are among the most spectacular open clusters in the sky, though they are inconveniently far south from Britain and the northern United States. Both are easily seen with the naked eye, and can be resolved with binoculars; M7, the brighter of the two, was described by Ptolemy as 'a nebulous cluster following the sting of Scorpius'. Because of its large size, it is best seen with a very low magnification. M6, the Butterfly, is also very prominent, and is further away: 1300 light-years, as against 800 light-years for M7. Another bright open cluster is NGC6124, which forms a triangle with the μ and ζ pairs. It can be detected with binoculars without difficulty.

The other two Messier objects are globulars. M4 is very easy to locate, because it is in the same binocular field with Antares and less than two degrees to the west. It is just visible with the naked eye, and binoculars show it well; it is one of the closest of all globulars. No more than 7500 light-years away, it is very rich in variable stars. M80 is not so prominent, but can be located easily between Antares and β . It is 36,000 light-years away. More remote than M4, it looks much smaller; it is also more compact, with a diameter of perhaps 50 light-years. It is relatively poor in variable stars, but in 1860 a bright nova was seen in it, rising to the seventh magnitude; in the lists it is given as T Scorpii. It soon faded away, but in case it is a recurrent nova, M80 is worth monitoring.

Sagittarius is exceptionally rich, and the glorious star clouds hide our view of that mysterious region at the centre of the Galaxy. Since Sagittarius is the southernmost of the Zodiacal constellations, it is never well seen from Britain or the northern United States; part of it never rises at all. The brightest stars are ε (Kaus Australis) and σ (Nunki), with α and β only just above the fourth magnitude.

 β or Akrab, in the far south of the constellation, is an easy double, and makes up a naked-eye pair with its



The two southernmost constellations of the Zodiac. From the British Isles or the northern United States, parts of Scorpius and Sagittarius never rise. Antares can be seen, and is at its best during summer evenings. From southern countries Scorpius passes overhead, and rivals Orion for the title of the most glorious constellation in the sky, while the star clouds in Sagittarius hide our view of the centre of the Galaxy. Scorpius adjoins Libra, which was once known as the Scorpion's Claws, and the star formerly known as y Scorpii has been given a free transfer, so that it is now called σ Librae.

neighbour. ζ or Ascella is a very close, difficult binary. The components are almost equal, and the revolution period is 21 years; the separation is only about 0.3 of a second of arc, so that a telescope of at least 38-centimetre (15-inch) size is needed to resolve the pair. Users of telescopes of around this size will find it a useful test object.

There are comparatively few bright variables, but RY Sagittarii, again in the southern part of the constellation, is an R Coronae star; usually it is of magnitude 6, but falls to 15. Unfortunately, its southern declination makes it an awkward target for British and North American observers.

Sagittarius abounds in clusters and nebulae. There are three superb galactic nebulae. M20 (the Trifid) and M8 (the Lagoon) are not far from λ and μ ; they can be seen as whitish patches in binoculars. Photography brings out their vivid clouds. Close by is the open cluster M21, easy to resolve. M17, in the northern section, and known variously as the Omega, Swan or Horseshoe Nebula, is magnificent. Of the globular clusters, M22 in particular is very fine, and was the first member of the class to be discovered (by Abraham Ihle, as long ago as 1665).

There is a great deal to be seen in Sagittarius, and one

has to be systematic about it; for example, once μ has been identified it is not hard to move on to M25, M17, M21, M20 and M18, though care must be taken not to confuse them. Incidentally, M24 is not a true nebular object at all, but merely a star cloud in the Milky Way - though it does contain an open cluster, NGC6603, which lies in its northern part. When the star clouds in the area are high above the horizon, sweeping along them with binoculars or a low-power telescope will give breathtaking views.

Corona Australis, or Corona Austrinus, is one of Ptolemy's original constellations, but no legends appear to be attached to it. It is small, with no stars above the fourth magnitude, but the little semi-circle consisting of γ , α , β , δ and θ is distinctive enough, close to the relatively obscure α Sagittarii. γ is a close binary, and makes a useful test object. NGC6541 is a globular cluster, just detectable with binoculars; it lies some way from the main pattern, between θ Coronae and θ Scorpii. The variable nebula NGC6729 surrounds the erratic variable R Coronae Australis (do not confuse it with R Coronae Borealis). The changes in the nebula mimic the fluctuations of the star, but this is faint, below the range of small telescopes.

		SCORP	IUS		
BRIGHTEST	STARS				
No. Star	R.A.	Dec.	Mag.	Spectrum	Proper name
2 α 16	m s ° 29 24 −26	25 55	0.96	M1	Antares
35 λ 17	33 36 -37	06 14	1.63	B2	Shaula
θ 17	37 19 -42	59 52	1.87	F0	Sargas
26 ε 16 7 δ 16	50 10 -34 00 20 -22	17 36 37 18	2.29	K2 B0	Wei
7 δ 16 × 17	42 29 -39	01 48	2.32v 2.41	BU B2	Dschubba Girtab
8 β 16	05 26 -19	48 19	2.64	B0+B2	Graffias
34 v 17	30 46 -37	17 45	2.69	B3	Lesath
23 τ 16	35 53 -28	12 58	2.82	B0	
20 σ 16	21 11 -25	35 34	2.85	B1	Alniyat
6 π 15 ι' 17	58 51 -26 47 35 -40	06 50 07 37	2.89 3.03	B1 F2	
μ' 16	51 52 -38	07 57	3.03	B1	
G 17	49 51 -37	02 36	3.21	K2	
η 17	12 09 -43	14 21	3.33	F2	
	itude 4.3: μ² (3.57), ξ	² (3.62), ϱ (3.	88), ω ¹ (3.96), ν (4.00), ξ (4.1	6), H (4.16),
N (4.23), Q (4.29).					
VARIABLE	Dec		-	D esident	
Star R.A.	Dec.	Range (mags)	Туре	Period (d)	Spectrum
RR 16 55.6	-30 35	5.0–12.4	Mira	279	Μ
DOUBLES					
Star R.A.	Dec.	P.A.	Sep.	Mags	
h m	• /	۰	"		
ξ 16 04.4	-11 22	051	7.6	4.8, 7.3	A is double
β 16 05.4 σ 16 21.2	-19 48 -25 36	021 273	13.6 20.0	2.6, 4.9	A is double
σ 16 21.2 α 16 29.4	-25 36	273	20.0	2.9, 8.5 1.2, 5.4	Binary, 878y,
	20 20	270	2.7	1.2, 0.4	red, green
CLUSTERS	AND NEBUL	ΔF			
M NGC	R.A.	Dec.	Mag.	Dimensions	Туре
	h m	• /		'	
4 6121 6 6405	16 23.6 17 40.1	-26 32 -32 13	5.9 4.2	26.3 50	Globular cluster.
6 6405	17 40.1	-32 13	4.2	50	Open cluster (Butterfly)
7 6475	17 53.9	-34 49	3.3	80	Open cluster
80 6093	16 17.0	-22 59	7.2	8.9	Globular
					cluster
6124 6242	16 25.6 16 55.6	-40 40 -39 30	5.8 6.4	29 9	Open cluster Open cluster
0242	10 55.0	-39 30	0.4	9	Open cluster
	S /	AGITTA	ARIUS		
BRIGHTEST	CTARC				
No. Star	R.A.	Dec.	Mag.	Spectrum	Proper
h	m s °	, "	mag.	opeotrum	name
20 ε 18	24 10 -34	23 05	1.85	B9	Kaus Australia
34 σ 18	55 16 -26	17 48	2.02	B3	Nunki
38 ζ 19 19 δ 18	02 37 -29 20 59 -29	52 49 49 42	2.59 2.70	A2 K2	Ascella Kaus
13 0 10	20 55 -29	43 42	2.70	NZ	Meridonalis
22 λ 18	27 58 -25	25 18	2.81	K2	Kaus Borealis
41 π 19	09 46 -21	01 25	2.89	F2	Albaldah
10 γ 18	05 48 -30	25 26	2.99	K0	Alnasr

45

59 27 40 13

Also above magnitude 4.3: ξ^{2} (3.51), o (3.77), μ (Polis) (3.86), ϱ (3.93), β^{1} (Arkab) (3.93), α (Rukbat) (3.97), ι (4.13), β^{2} (4.29).

13

-26 -27

M3

B8

K1

3.17 3.32

18 17 37

18 45 39

19 05 56

φ

40

Star	R.A. h m	Dec.	Range (mags)	Туре	Period (d)	Spectrum
Х	17 47.6	-27 50	4.2-4.8	Cephei	d 7.01	F
W	18 05.0	-29 35	4.3-5.1	Cephei	d 7.59	F-G
RS	18 17.6	-34 06	6.0-6.9	Algol	2.41	B-A
Y	18 21.4	-18 52	5.4-6.1	Cephei	d 5.77	F
RY	19 16.5	-33 31	6.0-15	R Coro		Gp
RR	19 55.9	-29 11	5.6-14.0	Mira	335	M
D O U Star	BLES R.A.	Dec.	P.A.	Sep.	Mags	
•••••	h m	° ,	0	"	mage	
η	18 17.6	-36 46	105	3.6	3.2,7.8	
β	19 22.6	-44 28	077	28.3	3.9,8.0	Wide naked eye pair with β ²
CLU	STERS A	ND NEBU	LAE			with b
M	NGC	R.A.	Dec.	Mag.	Dimensions	Туре
_		h m				
8	6523	18 03.8	-24 23	6.0	90 x 40	Nebula
						(Lagoon)
17	6618	18 20.8	-16 11	7.0	46 x 37	Nebula
						(Omega)
18	6613	18 19.0	-17 08	6.9	9	Open cluste
20	6514	18 02.6	-23 02	7.5	29 x 27	Nebula (Trif
21	6531	18 04.6	-22 30	5.9	13.0	Open cluste
22	6656	18 36.4	-23 54	5.1	24.0	Globular cluster
23	6494	17 56.8	-19 01	5.5	27	Open cluste
24	6603	18 16.9	-18 29	4.5	90	Star cloud
25	IC4725	18 31.6	-19 15	4.6	31.0	Open cluste round
28	6626	18 24.5	-24 52	6.9	11.0	Globular cluster
54	6715	18 55.1	-30 29	7.7	9.1	Globular
0.	07.10		00 20		0	cluster
55	6809	19 40.0	-30 58	6.9	19.0	Globular
	0000		00 00	0.0		cluster
69	6637	18 31.4	-32 21	7.7	7.1	Globular
						cluster
70	6681	18 43.2	-32 18	8.1	7.8	Globular
						cluster
75	6864	20 06.1	-21 55	8.6	6.0	Globular
						cluster
		COR	ONA AU	JSTRA	LIS	
The br	rightest stars	are α (Meridian				. 19h 09m 28s
dec	37° 54′ 16″. T	he other stars n				
	BLES	Dee	DA	C		
Star	R.A. h m	Dec.	P.A .	Sep.	Mags	
x	18 33.4	-38 44	359	21.6	5.9, 5.9	
γ	19 06.4	-37 04	109	1.3	4.8, 5.1	Binary, 12v,

γ	19 06.4	-37	04	109		1.3	4.8, 5.1	Binary, 12y, good test	
CLU	STERS	AND	NEBU	LAE					
M	NGC	R	. A .	De	c.	Mag.	Dimensions	Туре	
		h	m	0	'		'		
	6541	18	08.0	-43	42	6.6	13.1	Globular cluster	
	6729	19	01.9	-36	57	var	1 (var)	Variable nebula round R Coronae Australis	

Andromeda, Triangulum, Aries, Perseus

Andromeda is a large, prominent northern constellation, commemorating the beautiful princess who was chained to a rock on the seashore to await the arrival of a monster, though fortunately the dauntless hero Perseus was first on the scene. Andromeda adjoins Perseus to one side and Pegasus to the other; why Alpheratz was transferred from the Flying Horse to the Princess remains a mystery.

Magnitudes -1 0 1 2 3 4 5 Variable star • • Galaxy 00 Planetary nebula $\rightarrow \rightarrow$ Gaseous nebula Globular cluster ÷ 🕀 Open cluster **

The three leading stars of Andromeda are all of magnitude 2.1. Their individual names are often used; α is Alpheratz, β is Mirach and γ is Almaak. Their distances are respectively 72, 88 and 121 light-years; their luminosities 96, 115 and 95 times that of the Sun. Alpheratz is an A-type spectroscopic binary; Mirach is orange-red, with colour that is very evident in binoculars. It has been suspected of slight variability. Almaak is a particularly fine double, with a K-type orange primary and a hot companion which is said to look slightly blue-green by contrast. The pair can be resolved with almost any telescope, and the companion is a close binary, making a useful test for a telescope of about 25-centimetre (10-inch) aperture. δ , between Alpheratz and Mirach, is another orange star of type K.

R Andromedae, close to the little triangle of θ (4.61), σ (4.62) and ϱ (5.18), is a Mira variable which can at times rise above the sixth magnitude, and is readily identifiable because it is exceptionally red. The trick is to locate it when it is near maximum, so that the star field can be memorized and the variable followed down to its minimum – though if you are using a small telescope you will lose it for a while, since it drops down to almost the 15th magnitude.

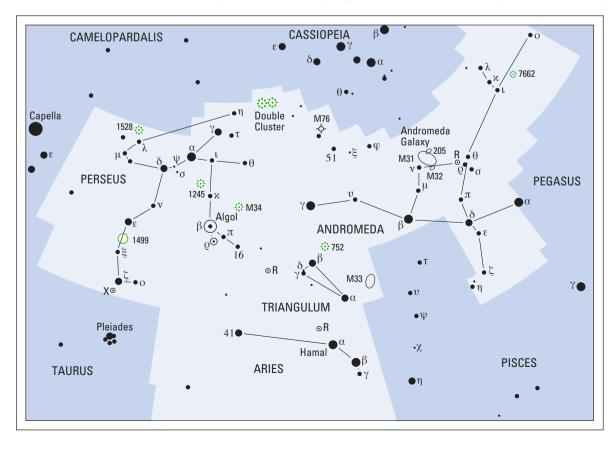
Of course the most celebrated object in Andromeda is the Great Spiral, M31. It can just be seen with the naked eye when the sky is dark and clear, and the Arab astronomer Al-Sûfi called it 'a little cloud'. It lies at a narrow angle to us, which is a great pity; if it were face-on it would indeed be glorious. The modern value for its distance is 2.2 million light-years, though if the Cepheid standard candles have been slightly under-estimated, as is possible, this value may have to be revised slightly upwards. It is a larger system than ours, and has two dwarf elliptical companions, M32 and NGC205, which are easy telescopic objects.

It has to be admitted that M31 is not impressive when seen through a telescope, and photography is needed to bring out its details. Novae have been seen in it, and there has been one supernova, S Andromedae of 1885, which reached the sixth magnitude – though it was not exhaustively studied, simply because nobody was aware of its true nature; at that time it was still believed that M31, like other spirals, was a minor feature of our own Galaxy.

The open cluster NGC752, between γ Andromedae and β Trianguli, is within binocular range, though it is scattered and relatively inconspicuous. It is worth seeking out the planetary nebula NGC7662 (C22), close to the triangle made up of γ , \varkappa and τ ; a 25-centimetre (10-inch) telescope shows its form, though the hot central star is still very faint.

Triangulum is one of the few constellations which merits its name; the triangle made up of α , β and γ is distinctive even though only β is as bright as the third magnitude. There is one reasonably bright Mira star, R Trianguli, some way from γ , but the main object of interest is the Triangulum Spiral, M33, which lies some way from α in the direction of Andromeda, and is just south of a line joining α Trianguli to β Andromedae. It is looser than M31, but placed at a better angle to us. Some observers claim to be able to see it with the naked eye; binoculars certainly show it, but it can be elusive telescopically, because its surface brightness is low. It is much less massive than our Galaxy.

Aries. According to legend, this constellation honours a flying ram which had a golden fleece, and was sent by



The constellations

in this map are best seen during evenings in northern autumn (southern spring), though it is true that the northernmost parts of Perseus and Andromeda as well as Capella, in Auriga - are circumpolar from the British Isles or the northern United States and are always very low from Australia and New Zealand. Andromeda adioins the Square of Pegasus, and indeed Alpheratz (a Andromedae) is one of the four stars of the Square. Upsilon Andromedae is known to be attended by three planets. Aries is, of course, in the Zodiac, though precession has now carried the vernal equinox across the border of Pisces.

Mercury to rescue the two daughters of the King of Thebes, who were about to be assassinated by their wicked stepmother. Aries is fairly distinctive, with a small trio of stars (α , β , γ) of which α , or Hamal, is reddish and of the second magnitude. γ , or Mesartim, is a wide, easy double with equal components. Binoculars will not split it, but almost any small telescope will do so.

Perseus. The gallant hero is well represented in the sky, and has an easily identified shape. The constellation is immersed in the Milky Way, and is very rich. There are no first-magnitude stars, but the leader, α or Mirphak, is not far below. It is of type F, 620 light-years away and 6000 times as luminous as the Sun.

 β , or Algol, is the prototype eclipsing binary, and one of the most famous stars in the sky; it lies in the head of Medusa, the Gorgon, who had been decapitated by Perseus but whose glance could still turn any living creature to stone. Algol's period is 2 days 20 hours 48 minutes 56 seconds; the primary eclipse is only about 72 per cent total, but is enough to drop the apparent magnitude from 2.1 to 3.4. The secondary minimum, when the fainter component is hidden, amounts to less than a tenth of a magnitude.

The main component (A) is of type B, and is a white star 100 times as luminous as the Sun, with a diameter of 4 million kilometres (2.5 million miles). The secondary (B) is of type G; it is about three times as luminous as the Sun, and is about 5.5 million kilometres (3.4 million miles) across, so that it is larger though less massive than the primary. The true separation is around 10.5 million kilometres (6.5 million miles), so that the components are too close together to be seen separately; there is also a third star in the system, well away from the eclipsing pair.

We can work out a good deal about the evolution of the Algol system. Originally the secondary (B) was more massive than its partner, so that it swelled out and left the Main Sequence earlier. As it expanded, its gravitational grip on its outer layers weakened, and material was captured by the other star (A), which eventually became the more massive of the two. The process is still going on. The system is a source of radio waves, from which we can tell that a stream of material is making its way from B to A. This is what is termed mass transfer, and is of the utmost importance in all studies of binary systems.

The fluctuations of Algol are easy to follow with the naked eye; the times of mimima are given in almanacs or in monthly astronomy periodicals such as *Sky & Telescope*. Suitable comparison stars are ζ (2.85), ε (2.89) and \varkappa (3.80), as well as γ Andromedae (2.14). Mirphak is rather too bright. Avoid using ϱ Persei, which is a red semi-regular variable with a range of magnitude from 3 to 4, and a very rough period which may range between 33 and 55 days.

 ζ Persei is highly luminous (15,000 times as powerful as the Sun) and is the senior member of a 'stellar association', made up of a group of hot, luminous stars which are moving outwards from a common centre and presumably had a common origin. In the same binocular field with ζ are 0 (3.83) and the irregular variable X Persei, which has a range of between magnitudes 6 and 7 and is of special note because it is an X-ray emitter.

M34, an open cluster near Algol, can be seen with binoculars. However, it pales in comparison with NGC 869 and 885, which make up the Sword-Handle. They are easy to locate – γ and δ , in the W of Cassiopeia, point to them – and can be seen with the naked eye; telescopes show a wonderful pair of clusters in the same low-power field. They rank among the most beautiful sights in the stellar sky.

	AND	ROMEDA		
BRIGHTEST STARS				-
No. Star R.A. h m 21 α 00 08 2	s ° ′ 23 +29 05	. Mag. ″ 26 2.06	A0p	Proper name Alpheratz
43 β 01 09 4	+23 + 35 + 37 + 35 + 37 + 42 + 19	14 2.06 47 2.14	M0 K2+A0	Almaak
	+30 51	40 3.27		
VARIABLES				Spectrum
Star R.A. h m R 00 24.0 +:	Dec. Rang ° ′ (mag 38 35 5.8–1/	s)	Period (d) 409	S
DOUBLES				5
Star R.A. h m	• /	A. Sep.	Mags	
γ 02 03.9 +4	42 20 0	63 9.8	2.3, 4.8	B is a binary, 61y; 5.5, 6.3; sep 0″.5
M C NGC R.A		Mag. Di	mensions Typ	e
h r 31 224 00 42	2.7 +41 16			jalaxy. Great.
32 221 00 42 205 00 44 752 01 5	0.4 +41 41	8.0	17.4×9.8 E6 g	alaxy. Com to M31. alaxy. Com to M31. en cluster
22 7662 23 25	5.9 +42 33	9.2 2		etary nebula
	TRIA	NGULUM		
BRIGHTEST STARS No. Star R.A. h m	s Dec	. Mag.	Spectrum	Proper name
	32 +34 59	14 3.00	A5	
VARIABLES				
Star R.A. h m	Dec. Rang ° ′ (mag	s)	(d)	Spectrum
R 02 37.0 +3 GALAXY	34 16 5.4–1:	2.6 Mira	266.5	
M NGC	R.A. De h m °	1	Dimensions	Туре
33 598	01 33.9 +30 A	39 5.7 .RIES	62 × 39	Sc galaxy
BRIGHTEST STARS				
No. Star R.A. h m	s ° ′	"	Spectrum	Proper name
$\begin{array}{cccccccccccccccccccccccccccccccccccc$	s ° ′ 10 +23 27 38 +20 48	" 45 2.00 29 2.64	K2 A5	Hamal Sheratan
h m 13 α 02 07 1	s ° ′ 10 +23 27 38 +20 48	" 45 2.00 29 2.64	K2 A5	Hamal Sheratan
$\begin{array}{cccccccccccccccccccccccccccccccccccc$	s ° ′ 10 +23 27 38 +20 48 c) (Nair al Butain) (3.63 Dec. Rang ° ′ (mag	" 45 2.00 29 2.64), γ (Mesartim) (3.9) (c ge Type (s)	K2 A5 ombined magnitud Period (d)	Hamal Sheratan de). Spectrum
$\begin{array}{ccccccccc} & h & m & & \\ 13 & \alpha & 02 & 07 & 1 \\ 6 & \beta & 01 & 54 & 3 \\ \text{Also above magnitude } 4.3: 41 & (\sigma \\ \textbf{VARIABLES} \\ \textbf{Star} & \textbf{R.A.} \\ h & m \end{array}$	s ° ′ 10 +23 27 18 +20 48 c) (Nair al Butain) (3.63 Dec. Range	" 45 2.00 29 2.64), γ (Mesartim) (3.9) (c ge Type (s)	K2 A5 ombined magnitud	Hamal Sheratan de).
$\begin{array}{cccccccccccccccccccccccccccccccccccc$	s ° ′ 10 +23 27 38 +20 48 c) (Nair al Butain) (3.63 Dec. Rang ° ′ (mag 38 35 5.8–1	" 45 2.00 29 2.64), γ (Mesartim) (3.9) (c ge Type (s)	K2 A5 ombined magnitud Period (d)	Hamal Sheratan de). Spectrum
$\begin{array}{cccccccccccccccccccccccccccccccccccc$	s ° ′ 10 +23 27 18 +20 48 2) (Nair al Butain) (3.63 Dec. Rang ° ′ (mag 38 35 5.8–1: Dec. P . ° ′ 19 18 (" 45 2.00 29 2.64), γ (Mesartim) (3.9) (c ge Type (s) 4.9 A. Sep. " 000 7.8	K2 A5 ombined magnitud Period (d) 409	Hamal Sheratan de). Spectrum
$\begin{array}{cccccccccccccccccccccccccccccccccccc$	s ° ′ 10 +23 27 18 +20 48 2) (Nair al Butain) (3.63 Dec. Rang ° ′ (mag 38 35 5.8–1: Dec. P . ° ′ 19 18 (" 45 2.00 29 2.64), γ (Mesartim) (3.9) (c ge Type (s) 4.9 A. Sep. "	K2 A5 ombined magnitud (d) 409 Mags	Hamal Sheratan de). Spectrum
$\begin{array}{cccccccccccccccccccccccccccccccccccc$	s ° ′ 10 +23 27 18 +20 48 2) (Nair al Butain) (3.63 Dec. Rang ° ′ (mag 38 35 5.8–1: Dec. P . ° ′ 19 18 (45 2.00 29 2.64), γ (Mesartim) (3.9) (c ge Type (s) 3.9 A. Sep. " 000 7.8 R S E U S	K2 A5 ombined magnitud (d) 409 Mags	Hamal Sheratan de). Spectrum
$\begin{array}{cccccccccccccccccccccccccccccccccccc$	s ° ′ ′ 10 +23 27 18 +20 48 2) (Nair al Butain) (3.63 Dec. Rang ° ′ (mag 38 35 5.8-1: Dec. P. ° ′ 19 18 (1) P E S ° ′ ′ 19 18 (1) P E S ° ′ ′ 1 19 +49 51 10 +40 57	μ 2.00 29 2.64 29 2.64 29 2.64 29 2.64 29 2.64 29 2.64 30 7.8 R SEUS 40 1.80 21 2.12 (mag	K2 A5 ombined magnitud (d) 409 Mags 4.8, 4.8 Spectrum F5 x) B8	Hamal Sheratan de). Spectrum S Proper name Mirphak Algol
$\begin{array}{cccccccccccccccccccccccccccccccccccc$	s ° ′ ′ 10 +23 27 188 +20 48 c) (Nair al Butain) (3.63 Dec. Rang ° ′ (mag 38 35 5.8-1: Dec. P. ° ′ 19 18 (1) P E S ° ′ ′ 19 18 (1) P E S ° ′ ′ 19 +49 51 10 +40 57 18 +31 53 51 +40 00	45 2.00 29 2.64), γ (Mesartim) (3.9) (c ge Type s) 1.9 A. Sep. 00 7.8 R S E U S . Mag. 40 1.80 21 2.12 (mag.) 01 2.85 37 2.89	K2 A5 ombined magnitud (d) 409 Mags 4.8, 4.8 Spectrum F5 B8 B1 B0.5	Hamal Sheratan de). Spectrum S Proper name Mirphak
$\begin{array}{c ccccccccccccccccccccccccccccccccccc$	s ° ′ ′ 10 +23 27 18 +20 48 2) (Nair al Butain) (3.63 Dec. Rang ° ′ (mag 38 35 5.8-1. Dec. P. ° ′ (19 19 18 (1) P E S ° ′ ′ 19 +49 51 10 +40 57 18 +31 53 51 +40 00 18 +53 30 55 +47 47	μ 2.00 29 2.64 29 2.64 29 2.64 29 2.64 29 2.64 30 Type 45 Sep. 00 7.8 R S E U S Mag. 40 1.80 21 2.12 (ma 01 2.85 37 2.89 23 2.93 15 3.01	K2 A5 ombined magnitud (d) 409 Mags 4.8, 4.8 Spectrum F5 88 B1 B0.5 G8 B5	Hamal Sheratan de). Spectrum S Proper name Mirphak Algol Atik
$\begin{array}{c c c c c c c c c c c c c c c c c c c $	s ° ′ ′ 10 +23 27 10 +23 27 18 +20 48 c) (Nair al Butain) (3.63 Dec. Rang ° ′ (mag 38 35 5.8-1. Dec. P. 19 18 (1) 19 18 (1) P E Dec s ° ′ ′ 19 +49 51 10 +40 57 18 +33 30 15 +47 47 10 +38 50 10 +38 50 liram) (3.76), v (3.77), x	μ 2.00 45 2.04 29 2.64), γ (Mesartim) (3.9) (c ge Type Is) A. Sep. 000 7.8 R S E U S 40 1.80 21 2.12 (mag.) 01 2.85 37 2.89 23 2.93 15 3.01 25 3.2 (max (Misam) (3.80), ε (3.83)	K2 A5 ombined magnitud (d) 409 Mags 4.8, 4.8 Spectrum F5 88 B1 B0.5 G8 B5) M4 3), τ (Kerb) (3.85), 1	Hamal Sheratan de). Spectrum S Proper name Mirphak Algol Atik Gorgonea Terti
$\begin{array}{c c c c c c c c c c c c c c c c c c c $	$\begin{array}{c} {}^{s} & {}^{\circ} & {}^{\prime} \\ 0 & +23 & 27 \\ 88 & +20 & 48 \\ {}^{\circ} & 48 \\ \end{array} \right) (Nair al Butain) (3.63 \\ \hline {\textbf{Dec.}} & {\textbf{Rang}} \\ {}^{\circ} & {}^{\prime} & (mag \\ 38 & 35 & 5.8-1 \\ \hline {\textbf{Dec.}} & {\textbf{P}} \\ {}^{\circ} & {}^{\prime} & (mag \\ 38 & 35 & 5.8-1 \\ \hline {\textbf{Dec.}} & {\textbf{P}} \\ {}^{\circ} & {}^{\prime} & (mag \\ 38 & 35 & 5.8-1 \\ \hline {\textbf{Dec.}} & {\textbf{P}} \\ {}^{\circ} & {}^{\prime} & (mag \\ 38 & 35 & 5.8-1 \\ \hline {\textbf{Dec.}} & {\textbf{P}} \\ {}^{\circ} & {}^{\prime} & (mag \\ 38 & 35 & 5.8-1 \\ \hline {\textbf{Pec.}} & {\textbf{P}} \\ {}^{\circ} & {}^{\prime} & (mag \\ 38 & 35 & 5.8-1 \\ \hline {\textbf{Pec.}} & {\textbf{P}} \\ {}^{\circ} & {}^{\prime} & (mag \\ {}^{\circ} & {}^{\circ} & (mag \\ {}^{\circ} & {}^{\prime} & (mag \\ {}^{\circ} & {}^{\circ} & (mag \\ {}^{\circ} & (mag \\ {}^{\circ} & (mag \\ {}^{\circ} &$	μ 2.00 29 2.64 29 2.64 30 2.64 1.9 (Mesartim) (3.9) (c ge Type si Sep. 1.9 A. Sep. 100 7.8 R SE U S 40 1.80 21 2.12 (ma 01 2.85 37 2.89 23 2.93 15 3.01 25 3.2 (max) (Misam) (3.80), r (3.83) (4.23), 16 (4.23), 16 (4.23)	K2 A5 ombined magnitud (d) 409 Mags 4.8, 4.8 Spectrum x) F5 B1 B0.5 G8 B5 M4 3), τ (Kerb) (3.85), τ 23), λ (4.29).	Hamal Sheratan de). Spectrum S Proper name Mirphak Algol Atik Gorgonea Terti (Nembus) (4.04),
$\begin{array}{c c c c c c c c c c c c c c c c c c c $	s ° ′ ′ 10 +23 27 10 +23 27 10 +23 47 12 7 13 8 14 10 15 10 16 10 17 10 18 10 19 18 10 +40 19 18 10 +40 10 +40	μ 2.00 45 2.00 29 2.64), γ (Mesartim) (3.9) (c ge Type s) 1.9 A. Sep. 00 7.8 R S E U S . Mag. 40 1.80 21 2.12 (mag.) 10 2.85 37 2.89 23 2.93 15 3.01 25 3.2 (max) (Misam) (3.80), ε (3.83) (4.23), 16 (4.23), 16 (4.23) s) Type	K2 A5 ombined magnitud (d) 409 Mags 4.8, 4.8 Spectrum F5 88 B1 B0.5 G8 B5 M4 3), τ (Kerb) (3.85), n 23), λ (4.29).	Hamal Sheratan de). Spectrum S Proper name Mirphak Algol Atik Gorgonea Terti (Nembus) (4.04), Spectrum
$\begin{array}{c ccccccccccccccccccccccccccccccccccc$	s ° ′ ′ 10 +23 27 18 +20 48 2) (Nair al Butain) (3.63 Dec. Rang ° ′ (mag 38 35 5.8–1. Dec. P. ° ′ 19 18 (P E Dec S ° ′ 19 +49 51 10 +40 57 19 +49 51 10 +40 57 19 +49 51 10 +40 57 18 +31 53 51 +40 00 18 +31 53 51 +47 47 10 +38 50 15 +47 47 16 +38 50 17 +40 (3.77), μ (4.12), μ (4.14), ψ	μ 2.00 29 2.64 29 2.64 30 2.64 45 2.00 29 2.64 3.9 (Mesartim) (3.9) (c 39 Type 4.9 Sep. 000 7.8 R SEUS Mag. 40 1.80 21 2.12 (ma 01 2.85 37 2.89 23 2.93 15 3.01 25 3.2 (max) (Misam) (3.80), ε (3.83 (4.23), 16 (4.23), 16 (4.23), 16 (4.23) 98 Semi-reg. 124 Algol 125 Semi-reg.	K2 A5 ombined magnitud (d) 409 Mags 4.8, 4.8 Spectrum x) F5 B1 B0.5 G8 B5 b1 B0.5 G8 b5 y M4 3), τ (Kerb) (3.85), 1 23), λ (4.29).	Hamal Sheratan de). Spectrum S Proper name Mirphak Algol Atik Gorgonea Terti (Nembus) (4.04),
$\begin{array}{c ccccccccccccccccccccccccccccccccccc$	$\begin{array}{c} {}^{\rm s} & {}^{\circ} & {}^{\prime} \\ {}^{\rm 0} & +23 & 27 \\ {}^{\rm 8} & +20 & 48 \\ {}^{\circ} & {}^{\prime} \\ {}^{\rm 8} & +20 & 48 \\ {}^{\circ} & {}^{\prime} \\ {}^{\rm 8} & {}^{\rm 7} \\ {}^{\rm 0} & {}^{\rm 7} \\ {}^{\rm 19} & {}^{\rm 18} \\ {}^{\rm 0} & {}^{\rm 7} \\ {}^{\rm 19} & {}^{\rm 18} \\ {}^{\rm 0} & {}^{\rm 7} \\ {}^{\rm 19} & {}^{\rm 18} \\ {}^{\rm 10} & {}^{\rm 7} \\ {}^{\rm 19} & {}^{\rm 49} & {}^{\rm 51} \\ {}^{\rm 10} & {}^{\rm +49} & {}^{\rm 51} \\ {}^{\rm 10} & {}^{\rm +49} & {}^{\rm 51} \\ {}^{\rm 10} & {}^{\rm +49} & {}^{\rm 51} \\ {}^{\rm 10} & {}^{\rm +43} & {}^{\rm 50} \\ {}^{\rm 11} & {}^{\rm +40} & {}^{\rm 00} \\ {}^{\rm 18} & {}^{\rm +53} & {}^{\rm 30} \\ {}^{\rm 11} & {}^{\rm +40} & {}^{\rm 71} \\ {}^{\rm 10} & {}^{\rm +38} & {}^{\rm 50} \\ {}^{\rm 11} \\ {}^{\rm 11} & {}^{\rm 7} & {}^{\rm 11} \\ {}^{\rm 11} & {}^{\rm 7} & {}^{\rm 11} \\ {}^{\rm 11} & {}^{\rm 11} \\ {}^{\rm 0} & {}^{\rm 7} & {}^{\rm 21} \\ {}^{\rm 11} \\ {}^{\rm 31} & {}^{\rm 50} \\ {}^{\rm 31} & {}^{\rm 22} \\ {}^{\rm 31} & {}^{\rm 50} \\ {}^{\rm 31} \\ {}^{\rm 21} \\ {}^{\rm 11} \\ {}^{\rm 1$	μ 2.64 29 2.64 29 2.64 39 2.64 45 2.00 ge Type (Mesartim) (3.9) 40 7.8 A. Sep. Mag. 40 1.80 21 2.12 (mag) 37 2.89 37 2.93 15 3.01 25 3.2 (max) (Misam) (3.80), ε (3.83) (4.23), 16 (4.23), 16 (4.23), 16 (4.23) 98 Semi-reg. 8.4 Algol 2.2 Semi-reg.	K2 A5 ombined magnitud (d) 409 Mags 4.8, 4.8 Spectrum x) F5 B1 B0.5 G8 B5 b1 B0.5 G8 b5 y M4 3), τ (Kerb) (3.85), 1 23), λ (4.29).	Hamal Sheratan de). Spectrum S Proper name Mirphak Algol Atik Gorgonea Terti o (Nembus) (4.04), Spectrum B+G M
$\begin{array}{c c c c c c c c c c c c c c c c c c c $	s ° ′ ′ 10 +23 27 10 +23 27 18 +20 48 c) (Nair al Butain) (3.63 Dec. Range ° ′ (mag 38 35 5.8-1. Dec. P. ° 19 18 (0 P E Dec. S ° ′ 19 18 (0 P E Dec. S ° ′ 19 +49 51 10 +40 57 10 +40 57 11 +40 00 18 +53 30 15 +47 47 10 +38 50 10 +38 50 0 irram) (3.76), ν (3.77), \varkappa 17), θ (4.12), μ (4.14), ψ Dec. Range ° ′ (mag 40 57 2.1-3 31 03 6.0-7	μ 2.00 29 2.64 29 2.64 30 2.64 45 2.00 29 2.64 3.9 (Mesartim) (3.9) (c 39 Type 4.9 Sep. 000 7.8 R SEUS Mag. 40 1.80 21 2.12 (ma 01 2.85 37 2.89 23 2.93 15 3.01 25 3.2 (max) (Misam) (3.80), ε (3.83 (4.23), 16 (4.23), 16 (4.23), 16 (4.23) 98 Semi-reg. 124 Algol 125 Semi-reg.	K2 A5 ombined magnitud (d) 409 Mags 4.8, 4.8 Spectrum x) F5 B1 B0.5 G8 B5 b1 B0.5 G8 b5 y M4 3), τ (Kerb) (3.85), 1 23), λ (4.29).	Hamal Sheratan de). Spectrum S Proper name Mirphak Algol Atik Gorgonea Terti (Nembus) (4.04), Spectrum B+G M X-ray
$\begin{array}{c c c c c c c c c c c c c c c c c c c $	s \circ , ' 10 +23 27 18 +20 48 \circ) (Nair al Butain) (3.63 Dec. Range \circ , (mag 38 35 5.8-1: Dec. P. \circ , ' 19 18 (C) PE Dec. S \circ , ' 19 +49 51 10 +40 57 19 +49 51 10 +40 57 19 +49 51 10 +40 57 10 +38 50 15 +47 47 10 +38 50 15 +47 47 10 +38 50 16 +47 47 10 +38 50 16 +47 47 10 +38 50 17 +40 00 18 +31 53 51 +40 00 18 +30 00 51 +40 57 2.1-3 38 50 3.2-4 31 03 6.0-7 Dec. P. 55 54 33	μ 2.00 45 2.04 29 2.64), γ (Mesartim) (3.9) (c ge Type Is) A. Sep. 000 7.8 R SE U S 40 1.80 21 2.12 (max) 01 2.85 37 2.89 23 2.93 15 3.01 25 3.2 (max) (Misam) (3.80), ε (3.83) (4.23), 16 (4.23), 16 (4.23) (4.23), 2 Semi-reg. Irregular	K2 A5 ombined magnitus Period (d) 409 Mags 4.8, 4.8 Spectrum F5 8 B1 B0.5 G8 B5 M4 3), τ (Kerb) (3.85), 1 23), λ (4.29). Period (d) 2.87 33/55	Hamal Sheratan de). Spectrum S Proper name Mirphak Algol Atik Gorgonea Terti (Nembus) (4.04), Spectrum B+G M X-ray
$\begin{array}{c c c c c c c c c c c c c c c c c c c $	s \circ , ' 10 +23 27 +20 48) (Nair al Butain) (3.63 Dec. Rang \circ , (mag 38 35 5.8-1. Dec. P. \circ , ' 19 18 (P E Dec s , ' 19 +49 51 10 +40 57 10 +40 57 10 +40 57 10 +40 57 11 +40 00 18 +53 30 15 +47 47 10 +38 50 10 -57 2.1-7 31 03 6.0-7 Dec. P. \circ , (mag 40 57 2.1-7 31 03 6.0-7 Dec. P. \circ , (mag 40 57 2.1-7 31 03 6.0-7 Dec. P. 55 54 33 U L A E . Dec.	μ 2.00 45 2.04 29 2.64), γ (Mesartim) (3.9) (c ge Type s) 7 A. Sep. 000 7.8 R SEUS 40 1.80 21 2.12 (mag.) 101 2.85 37 2.89 23 2.93 15 3.01 25 3.2 (max (Misam) (3.80), ε (3.83 (4.23), 16 (4.23), 16 (4.23), 16 (4.23), 16 (4.23), 16 (4.23), 16 (4.23), 16 (4.23), 16 (4.23), 16 (4.23), 16 (4.23), 16 (4.23), 16 (4.23), 16 (4.23), 16 (4.23), 16 (4.23), 16 (4.23), 16 (4.23), 16 (4.23), 16 (4.23), 16 (4.23), 16 (4.23), 16 (4.23), 16 (4.23), 16 (4.23), 16 (4.23), 16 (4.23), 16 (4.23), 16 (4.23), 16 (4.23), 16 (4.23), 16 (4.23), 16 (4.23), 16 (4.23), 16 (4.23), 16 (4.23), 16 (4.23), 16 (4.23), 16 (4.23), 16 (4.23), 16 (4.23), 16 (4.23), 16 (4.23), 16 (4.23), 16 (4.23), 16 (4.23), 16 (4.23), 16 (4.23), 16 (4.23), 16 (4.23), 16 (4.23), 16 (4.23), 16 (4.23), 16 (4.23), 16 (4.23), 16 (4.23), 16 (4.23), 16 (4.23), 16 (4.23), 16 (4.23), 16 (4.23), 16 (4.23), 16 (4.23), 16 (4.23), 16 (4.23), 16 (4.23), 16 (4.23), 16 (4.23), 16 (4.23), 16 (4.23), 16 (4.23), 16 (4.23), 16 (4.23), 16 (4.23), 16 (4.23), 16 (4.23), 16 (4.23), 16 (4.23), 16 (4.23), 16 (4.23), 16 (4.23), 16 (4.23), 16 (4.23), 16 (4.23), 16 (4.23), 16 (4.23), 16 (4.23), 16 (4.23), 16 (4.23),	K2 A5 ombined magnitud (d) 409 Mags 4.8, 4.8 Spectrum x) F5 B8 B1 B0.5 G8 B5) M4 3), τ (Kerb) (3.85), τ 23), λ (4.29). Period (d) 2.87 33/55 Mags	Hamal Sheratan de). Spectrum S Proper name Mirphak Algol Atik Gorgonea Terti (Nembus) (4.04), Spectrum B+G M X-ray
$\begin{array}{c ccccccccccccccccccccccccccccccccccc$	s ° ′ ′ 0 +23 27 10 +23 27 12 +20 48 c) (Nair al Butain) (3.63 Dec. Range ° ′ (mag 38 35 5.8–1. Dec. P. ° ′ 19 18 ° (12 19 18 ° ($1219 18 ° (1219 +49 5110 +40 5710 +40 5710 +40 5710 +40 5711 +40 0018 +53 3015 +47 4710 +38 5011 +40 0018 +53 3015 +47 4710 +38 5010 +38 5010 +38 5010 +38 5010 -38 5010 -38 503.2-431 03 6.0-7Dec. P.° ′ (mag40 57 2.1-738 50 3.2-431 03 6.0-7Dec. P.° ′ (mag40 57 2.1-731 03 6.0-7$	μ 2.64 29 2.64), γ (Mesartim) (3.9) (c ge Type s) A. Sep. 000 7.8 R SEUS 40 1.80 21 2.12 (ma 01 2.85 37 2.89 23 2.93 15 3.01 25 3.2 (max (Misam) (3.80), ε (3.83 (4.23), 16 (4.23), 16 (4.23), 16 (4.23), 16 (4.23), 16 (4.23), 16 (4.23), 16 (4.23), 16 (4.23), 16 (4.23), 16 (4.23), 16 (4.23), 16 (4.23), 16 (4.23), 16 (4.23), 16 (4.23), 16 (4.23), 16 (4.23), 16 (4.23), 16 (4.23), 16 (4.23), 16 (4.23), 16 (4.23), 16 (4.23), 16 (4.23), 16 (4.23), 16 (4.23), 16 (4.23), 16 (4.23), 16 (4.23), 16 (4.23), 16 (4.23), 16 (4.23), 16 (4.23), 16 (4.23), 16 (4.23), 16 (4.23), 16 (4.23), 16 (4.23), 16 (4.23), 16 (4.23), 16 (4.23), 16 (4.23), 16 (4.23), 16 (4.23), 16 (4.23), 16 (4.23), 16 (4.23), 16 (4.23), 16 (4.23), 16 (4.23), 16 (4.23), 16 (4.23), 16 (4.23), 16 (4.23), 16 (4.23), 16 (4.23), 16 (4.23), 16 (4.23), 16 (4.23), 16 (4.23), 16 (4.23), 16 (4.23), 16 (4.23), 16 (4.23), 16 (4.23), 16 (4.23), 16 (4.23), 16 (4.23), 16 (4.23), 16 (4.23), 16 (4.23), 16 (4.23), 16 (4.23), 16 (4.23), 16 (4.23), 16 (4.23), 16 (4.23), 16 (4.23), 16 (4.23), 16 (4.23), 16 (4.23), 16 (4.23), 16 (4.23), 16 (4.23), 16 (4.23), 16 (4.23), 16 (4.23), 16 (4.23), 16 (4.23), 16 (4.23), 16 (4.23), 16 (4.23), 16 (4.23), 16 (4.2	K2 A5 ombined magnitud (d) 409 Mags 4.8, 4.8 Spectrum x) F5 B1 B0.5 G8 B5 M4 3), τ (Kerb) (3.85), 1 23), λ (4.29). Period (d) 2.87 33/55 Mags 3.3,8.5 mensions	Hamal Sheratan de). Spectrum S Proper name Mirphak Algol Atik Gorgonea Terti (Nembus) (4.04), Spectrum B+G M X-ray source

Pegasus, Pisces

Pegasus forms a square – though one of its main stars has been stolen by the neighbouring Andromeda. The stars in the Square of Pegasus are not particularly bright; Alpheratz is of the second magnitude, the others between 2.5 and 3. However, the pattern is easy to pick out because it occupies a decidedly barren region of the sky. On a clear night, try to count the number of stars you can see inside the Square first with the naked eye, and then with binoculars. The answer can be somewhat surprising.

Mag	nitudes
	-1
	0
	1
•	2
•	3
•	4
•	5
⊙ Gala ⊘ Plan ↔ Gase ○	xy etary nebula
	n cluster

Three of the stars in the Square are hot and white. α Pegasi (Markab) is of type B9, 100 light-years away and 75 times as luminous as the Sun. γ (Algenib), which looks the faintest of the four, is also the most remote (520 light-years) and the most powerful (equal to 1300 Suns); the spectral type is B. The fourth star, β (Scheat), is completely different. It is an orange-red giant of type M, and the colour is evident even with the naked eye, so that binoculars bring it out well, and the contrast with its neighbours is striking. Moreover, it is variable. It has a fairly small range, from magnitude 2.3 to 2.5, but the period – around 38 days – is more marked than with most other semi-regular stars. The changes can be followed with the naked eye, α and β make good comparison stars.

When making estimates of this kind, allowance has to be made for what is termed extinction, the dimming of a star due to atmospheric absorption which naturally increases at lower altitudes above the horizon (see table).

The right ascensions of β and α are about the same, and the difference in declination is about 13 degrees. Suppose that β is at an altitude of 32 degrees; it will be dimmed by 0.2 of a magnitude. If α is directly below (as it may be to northern-hemisphere observers; in southern altitudes the reverse will apply) the altitude will be 32 - 13 = 19degrees, and the dimming will be 0.5 magnitude. If the two look equal, α will actually be the brighter by 0.3 magnitude, so that β will be 2.7. Try to find a comparison star at an altitude equal to that of the variable. This is unimportant with telescopic variables; extinction will not change noticeably over a telescopic or binocular field of view.

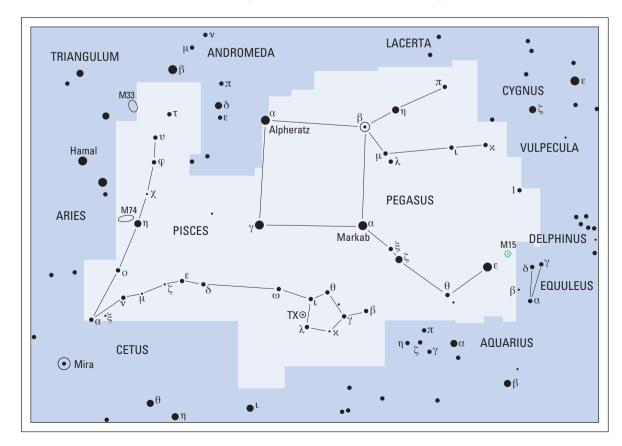
It is also interesting to compare the real luminosities of the stars in the Square. As we have seen, absolute magnitude is the apparent magnitude which a star would have if it could be seen from a standard distance of 10 parsecs, or 32.6 light-years. The values for the four stars are: Alpheratz -0.1, α Pegasi +0.2, β Pegasi -1.4 (rather variable), and $\gamma -3.0$, so that γ would dominate the scene.

The other leading star of Pegasus is ε , which is well away from the Square and is on the border of Equuleus. It is a K-type orange star, 520 light-years away and 4500 times as luminous as the Sun. It has been strongly suspected of variability, and naked-eye estimates are worthwhile; α is a good comparison, though in general ε should be slightly but detectably the brighter of the two.

The globular cluster M15, close to ε , was discovered in 1746 by the Italian astronomer Maraldi. To find it, use θ and ε as guides. It is just below naked-eye visibility, but binoculars show it as a fuzzy patch; it has an exceptionally condensed centre, and is very rich in variable stars. It is also very remote, at a distance of over 49,000 light-years. The real diameter cannot be far short of 100 light-years.

Pisces is one of the more obscure Zodiacal constellations, and consists mainly of a line of dim stars running along south of the Square of Pegasus. Mythologically its associations are rather vague; it is sometimes said to represent two fishes into which Venus and Cupid once changed themselves in order to escape from the monster Typhon, whose intentions were anything but honourable.

 α , magnitude 3.79, has three proper names: Al Rischa, Kaïtain or Okda. It is a binary, not difficult to split with a small telescope; both components have been suspected of slight variability in brightness and colour, but firm evidence is lacking. Both are of type A, and the distance from us is 100 light-years. ζ is another easy double, and here too slight variability has been suspected.



◄ Pegasus is the most prominent constellation of the evening sky during northern autumn (southern spring). The four main stars - one of which has been illogically transferred to Andromeda – make up a square, which is easy enough to identify even though maps tend to make it seem smaller and brighter than it really is. In fact the brightest star in Pegasus, ε , is some way from the Square. 51 Pegasi (just outside the square), mag. 5.5, was the first star found to be attended by a planet. Pisces is a very dim Zodiacal constellation occupying the area between Pegasus and Cetus.

E X T I N (T A E	
Altitude above horizon, °	Dimming in magnitude.
1 2 4 10 13 15 17 21 26 32 43	3.0 2.5 2.0 1.0 0.8 0.7 0.6 0.4 0.3 0.2 0.1
Above this altit can be ne	

The globular cluster M15 in Pegasus, photographed by Bernard Abrams using a 25-cm (10-inch) reflector. It can be found near to ε.

The exceptionally red N-type semi-regular variable TX (19) Piscium is worth locating. It is easily found, near the 'circlet' made up of ι , θ , γ and λ ; as it never falls below magnitude 7.7 it is always within binocular range, and its hue is almost as strong as that of the famous Garnet Star, μ Cephei.

The galaxy M74, discovered by Méchain in 1780, is one of the less massive spirals in Messier's catalogue; it can be seen with a 7.6-centimetre (3-inch) telescope, but can be rather elusive. It lies within a couple of degrees of η Piscium. There is a fairly well-defined nucleus, but the spiral arms are loose and faint, so that even Sir John Herschel mistook it for a globular cluster. The distance is around 26 million light-years.

One object in Pisces which is worth finding, though requiring at least a 25-centimetre (10-inch) telescope, is the white dwarf Wolf 28, better known as Van Maanen's Star; it was discovered in 1917 by the Dutch astronomer Adriaan van Maanen. Its position is R.A. 00h 46m.5, dec. +05 degrees 09 minutes, about two degrees south of δ Piscium. Its visual magnitude is 12.4, and it is one of the dimmest stars known, with a luminosity only about 1/6000 of that of the Sun. The diameter is about the same as that of the Earth, but in mass it is equal to the Sun, so that the density must be about a million times that of water; if you could go there and stand on the surface, you would find that your weight has been increased by about 10 million times. The proper motion amounts to nearly 3 seconds of arc per year, and the distance is less than 14 light-years, so that this is one of the nearest known of all white dwarfs.

3 R I	GHTEST	г стл	ARS							
No.	Star		R.A.			Dec	÷.	Mag.	Spectrum	Proper name
		h	m	S	0	'	"			
8	8	21	44	11	+09	52	30	2.38	K2	Enif
53	β	23	03	46	+28	04	58	2.4 (max)	M2	Scheat
54	ά	23	04	45	+15	12	19	2.49	B9	Markab
88	γ	00	13	14	+15	11	01	2.83	B2	Algenib
44	ή	22	43	00	+30	13	17	2.94	G2	Matar
42	ξ	22	41	27	+10	49	53	3.40	B8	Homan
48	ũ	22	50	00	+24	36	06	3.48	K0	Sadalbari

VARI	ABLE											
Star	1	R.A.		De	ec.	Range		Тур	e	Period	Spectrum	
	h	m		•	'	(mags)			(d)		
β	23	03.8		+28	05	2.	4-2.8	Sem	ni-reg.	38	M	
CLUS	TER											
M	NGO	2	R	.A.		D	ec.	Mag.	Dim	ensions	Туре	
			h	m		0	'			'		
15	707	8	21	30.0		+12	10	6.3		12.3	Globular cluster	
							DI C	2 5 0				

The brightest star is η (Alpherg), R.A. 01h 31m 29s, dec.+15° 20' 45″ mag. 3.62. Also above magnitude 4.3: γ (3.69), α (Al Rischa) (3.79), ω (4.01), ι (4.13), o (Torcular) (4.26), θ (4.28), ϵ (4.28).

VARI	ABLE					
Star	R.A.	Dec.	Range	Туре	Period	Spectrum
	h m	o /	(mags)		(d)	
ТΧ	23 46.4	+03 29	6.9-7.7	Irregula	r -	N
DOUE	BLES					
Star	R.A.	Dec.	P.A.	Sep.	Mags	
	h m	o /	0	"		
α	02 02.0	+02 46	279	1.9	4.2, 5.1	Binary, 933y
ζ	01 13.7	+07 35	063	23.0	5.6, 6.5	
GALA	ХҮ					
М	NGC	R.A.	Dec.	Mag.	Dimension	Туре
		h m	o /		'	
74	628	01 36.7	+15 47	9.2	10.2 imes9.5	Sc Galaxy
74	628	01 36.7	+15 47	9.2	10.2 imes 9.5	Sc Gala

Capricornus, Aquarius, Piscis Australis

Capricornus has been identified with the demigod Pan, but the mythological association is decidedly nebulous, and the pattern of stars certainly does not recall the shape of a goat, marine or otherwise. Neither can it be said that there is a great deal of interest here, even though the constellation covers over 400 square degrees of the sky. δ is the only star above the third magnitude; it is about 49 light-years away, and some 13 times as luminous as our own Sun.

Magni	tudes
	-1
O	0
	1
•	2
•	3
•	4
•	5
© Galaxy ⊘ Planet -\$ -\$ Gaseo ○ Globul & €	ary nebula

 β Capricorni is one of the less powerful of the nakedeye stars, and is not much more than twice the luminosity of the Sun, though its distance is not known with any certainty and may be less than the official value given in the Cambridge catalogue. It has a sixth-magnitude companion which is within binocular range and is itself a very close double. The bright star appears to be a spectroscopic triple, so that β Capricorni is a very complex system indeed.

 α^1 and α^2 make up a wide pair, easily separable with the naked eye, but there is no genuine association. The brighter star, α^2 , is 117 light-years away, while the fainter component, α^1 , is very much in the background at a distance of 1600 light-years; both are of type G, but while the more remote star is well over 5000 times as powerful as the Sun, the closer member of the pair could equal no more than 75 Suns. This is a classic example of an optical pair.

There are no notable variables in Capricornus, but there is one Messier object, the globular cluster M30, which lies close to ζ (which is, incidentally, a very luminous G-type giant). M30 was discovered by Messier himself in 1764, and described as 'round; contains no star'. It is in fact a small globular with a brightish nucleus; it is 41,000 light-years away, and has no characteristics of special note.

Aquarius, with an area of almost a thousand square degrees, is larger than Capricornus, but it is not a great

deal more conspicuous. It is known as the Water-bearer, but its mythological associations are vague, though it has sometimes been identified with Ganymede, the cup-bearer to the Olympian gods. Its main claim to fame is that it lies in the Zodiac. Most of it is in the southern hemisphere of the sky.

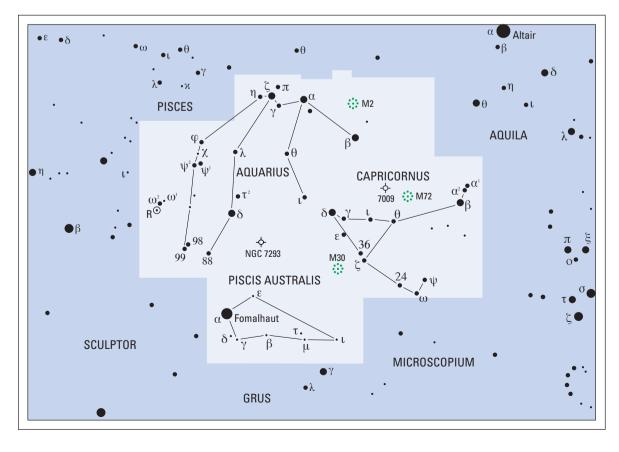
Both α and β are very luminous and remote G-type giants. The most interesting star is ζ , which is a fine binary with almost equal components; both are F-type subgiants about 100 light-years away, with a real separation of at least 15,000 million kilometres (over 9000 million miles). This is an excellent test object for a telescope of around 7.6-centimetre (3-inch) aperture.

There is a distinctive group of stars between Fomalhaut, in Piscis Australis, and α Pegasi. The three stars labelled ' ψ Aquarii' are close together, with χ and ϕ nearby; several of them are orange, and they have often been mistaken for a very loose cluster, though they are not really associated with each other.

R Aquarii is a symbiotic or Z Andromedae type variable. It is made up of a cool red giant together with a hot subdwarf – both of which seem to be intrinsically variable. The whole system is enveloped in nebulosity, and the smaller star seems to be pulling material away from its larger, less dense companion. R Aquarii is none too easy to locate, but users of larger telescopes will find that it repays study.

M2 is a particularly fine globular cluster, forming a triangle with α and β Aquarii. Some people claim that they can see it with the naked eye; with binoculars it is easy. It was discovered by Maraldi as long ago as 1746, and is very remote, at around 55,000 light-years. Its centre is not so condensed as with most globulars, and the edges are not hard to resolve.

M72 is another globular, discovered by Méchain in 1780; it is 62,000 light-years away, and comparatively 'loose'. It is one of the fainter objects in Messier's list, and



The two Zodiacal

constellations of Capricornus and Aquarius occupy a wide area, but contain little of immediate interest, and together with Pisces and Cetus they give this whole region a decidedly barren look. Fomalhaut, in Piscis Australis, is the southernmost of the first-magnitude stars to be visible from the British Isles or the northern United States; northern observers, who never see it high up, do not always appreciate how bright it really is. The celestial equator just passes through the northernmost part of Aquarius.



◄ Globular cluster M2 in the constellation Aquarius, photographed by Doug Williams and N. A. Sharp with the 0.9-m (36-inch) telescope of Kitt Peak National Observatory.

is none too easy to locate; it lies between θ Capricorni and ε Aquarii (not shown), and is surprisingly difficult to resolve into individual stars.

M73, less than 2 degrees from v Aquarii (magnitude 4.51), is not a real cluster at all, even though it has been given an NGC number; it is made up of a few disconnected stars below the tenth magnitude.

There are two interesting planetary nebulae in Aquarius. NGC7009 (C55), the Saturn Nebula, is about one degree west of v, and is a beautiful object in large telescopes, with a prominent belt of obscuring material. It is about 3900 light-years away, and around half a light-year in diameter.

NGC7293 (C63), the Helix Nebula, is the largest and the brightest of all the planetaries, and is said to be visible in binoculars as a faint patch, though a telescope is needed to show it clearly because it lies so close to v. When photographed, the Helix is seen to be not unlike the Ring Nebula in Lyra (M57), but the central star is only of the 13th magnitude.

Piscis Australis, or Piscis Austrinus, is a small though ancient constellation, apparently not associated with any myth or legend.

The only star above the fourth magnitude it contains is Fomalhaut, which is the southernmost of the firstmagnitude stars visible from the latitudes of the British Isles (from north Scotland it barely rises). It is easy to find by using β and α Pegasi, in the Square, as pointers; but beware of confusing it with Diphda or β Ceti, which is roughly aligned with the other two stars of the Square, Alpheratz and γ Pegasi. However, Diphda is a magnitude fainter than Fomalhaut.

Fomalhaut is a pure white star, 22 light-years away and 13 times more luminous than the Sun; it is therefore one of our closer stellar neighbours. In 1983, the Infra-Red Astronomical Satellite found that it is associated with a cloud of cool matter which may be planet-forming; as with Vega, β Pictoris and other such stars, we cannot certainly claim that a planetary system exists there, but neither can we rule it out, The Southern Fish contains nothing else of particular note, though β is a wide and easy optical double.

		CAPRICO	RNUS		
BRIGHTEST ST				0	
No. Star 49 δ 21 9 β 20	R.A. m s 47 02 21 00	Dec. -16 07 38 -14 46 53	Mag. 2.87 3.08	A5 F8	Proper name Deneb al Giedi Dabih
Also above magnitude α^{i} (4.24), ι (4.28).	4.3: α ² (Al Giedi) (3	8.57), γ (Nashira) (3.6	58), ζ (Yen) (3.	74), θ (4.07), ω (4.1	1), φ (4.14),
DOUBLE Star R.A. h m	Dec.	P.A.	Sep.	Mags	
α 20 18.1 β 20 21.0	-12 33 -14 47	291 267	377.7 205.0	3.6, 4.2 3.1, 6.0	Naked-eye pair
CLUSTER M NGC	R.A.	Dec.	Mag. D	Dimensions	Туре
30 7099	h m 21 40.4	°, 23 11	7.5	, 11.0	Globular cluster
		AQUAR	IUS		
BRIGHTEST ST		_			_
No. Star h	R.A. m s	Dec.	Mag.	Spectrum	Proper name
22 β 21 34 α 22	31 33 05 47	-05 34 16 -00 19 11	2.91 2.96	G0 G2	Sadalsuud Sadalmelik
76 δ 22	54 39	-15 49 15	3.27	A2	Scheat
Also above magnitude 98 (b¹) (3.97), τ (4.01), η				/4), ε (Albalı), (3.77), γ (3.84),
VARIABLE	Dee	Barras	Turne	Deviad	C
Star R.A. h m	Dec. ,	Range (mags)	Туре	Period (d)	Spectrum
R 23 43.8	-15 17	5.8–12.4	Symbioti	ic 387	M+pec
DOUBLE Star R.A. h m	Dec.	P.A.	Sep.	Mags	
ζ 2 28.8	-00 01	200	2.0	4.3, 4.5	Binary, 856y
CLUSTERS AND M C NGC	D NEBULAE R.A.	Dec.	Mag. D	Dimensions	Туре
2 7089	h m 21 33.5	° '	-	/	
			65	12.0	Globular eluctor
	20 53.5	-00 49 -12 32	6.5 9.3	12.9 5.9	Globular cluster Globular cluster
63 7293					Globular cluster Planetary nebula
	20 53.5	-12 32	9.3 6.5	5.9	Globular cluster Planetary nebula (Helix Nebula) Planetary nebula
63 7293	20 53.5 22 29.6 21 04.2	-12 32 -20 48 -11 22	9.3 6.5 8.3	5.9 770″	Globular cluster Planetary nebula (Helix Nebula)
63 7293 55 7009	20 53.5 22 29.6 21 04.2 20h 58.9, dec,12°	-12 32 -20 48 -11 22 38', is an asterism	9.3 6.5 8.3	5.9 770″ 2″.5 × 100″	Globular cluster Planetary nebula (Helix Nebula) Planetary nebula
63 7293 55 7009 M73 (NGC 6994), R.A. 2 BRIGHTEST ST No. Star	20 53.5 22 29.6 21 04.2 20h 58.9, dec, -12 ⁴ P A R R.A.	-12 32 -20 48 -11 22 38', is an asterism	9.3 6.5 8.3 2 of four stars.	5.9 770″ 2″.5 × 100″	Globular cluster Planetary nebula (Helix Nebula) Planetary nebula
63 7293 55 7009 M73 (NGC 6994), R.A. 2 BRIGHTEST ST	20 53.5 22 29.6 21 04.2 20h 58.9, dec, -12° P A R R.A. m s 57 39	-12 32 -20 48 -11 22 38', is an asterism (ISCISAUS Dec. , "	9.3 6.5 8.3 2 of four stars. 5 T R A L I S Mag. 1.16	5.9 770" 2".5 × 100"	Globular cluster Planetary nebula (Helix Nebula) Planetary nebula (Saturn Nebula)
63 7293 55 7009 M73 (NGC 6994), R.A. 2 BRIGHTEST ST No. Star h 24 α 22 Also above mag. 4.3: ε D O U B L E	20 53.5 22 29.6 21 04.2 20h 58.9, dec, -12 ^c P A R R.A. m s 57 39 (4.17), δ (4.21), β (F	-12 32 -20 48 -11 22 38', is an asterism (ISCISAUS Dec. '	9.3 6.5 8.3 5 T R A L I S Mag. 1.16 29).	5.9 770" 2".5 × 100" Spectrum A3	Globular cluster Planetary nebula (Helix Nebula) Planetary nebula (Saturn Nebula) Proper name
63 7293 55 7009 M73 (NGC 6994), R.A. 2 B R I G H T E S T S T No. Star 24 α 22 Also above mag. 4.3: ε	20 53.5 22 29.6 21 04.2 20h 58.9, dec, -12° P A R R.A. m s 57 39	-12 32 -20 48 -11 22 38', is an asterism (ISCISAUS Dec. , "	9.3 6.5 8.3 2 of four stars. 5 T R A L I S Mag. 1.16	5.9 770" 2".5 × 100" 5 Spectrum	Globular cluster Planetary nebula (Helix Nebula) Planetary nebula (Saturn Nebula) Proper name

Cetus, Eridanus (northern), Fornax

Cetus is a vast constellation, covering 1232 square degrees. Mythologically it is said to represent the seamonster which was sent to devour the Princess Andromeda, but which was turned to stone when Perseus showed it the Gorgon's head.

The brightest star, β (Diphda), can be found by using Alpheratz and γ Pegasi, in the Square, as pointers. It is an orange K-type star, 68 light-years away and 75 times as luminous as the Sun. It has been strongly suspected of variability, and is worth monitoring with the naked eye, though the lack of suitable comparison stars makes it awkward to estimate. θ and η lie close together; θ is white, and η , with a K-type spectrum, rather orange. In the same binocular field there is a faint double star, 37 Ceti.

 τ Ceti is of special interest. It is only 11.9 light-years away and about one-third as luminous as the Sun, with a K-type spectrum. It is one of the two nearest stars which can be said to be at all like the Sun (ϵ Eridani is the other), and it may be regarded as a promising candidate for the centre of a planetary system, so that efforts have been made to 'listen out' for signals from it which might be interpreted as artificial – so far with a total lack of success. The flare star UV Ceti lies less than three degrees southwest of τ .

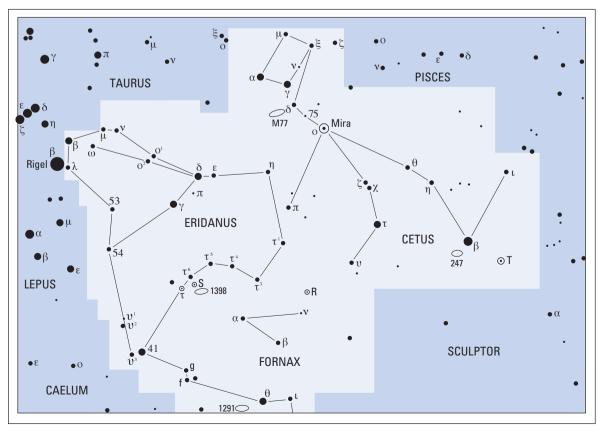
The 'head' of Cetus is made up of α , γ , μ , ξ and δ . α (Menkar) is an M-type giant, 130 light-years away and 132 times as luminous as the Sun; it too has been suspected of slight variability. It is a binary with a very long revolution period; it is fairly easy to split with a small telescope.

Mira (o Ceti) is the prototype long-period variable, and has been known to exceed the second magnitude at some maxima, though at others it barely rises above 4. It is visible with the naked eye for only a few weeks every year, but, when at its best, it alters the whole aspect of that part of the sky. It was the first variable star to be identified, and is also the closest of the M-type giants; its distance is 420 light-years, and it is over 100 times as powerful as the Sun. The average period is 331 days. Mira's diameter is around 680 million kilometres (425 million miles) but it swells and shrinks. It is a binary; the companion, of around magnitude 10, is the flare star VZ Ceti.

M77 is a massive Seyfert spiral galaxy, and is a strong radio source. It lies near δ , and is not hard to locate, but its nucleus is so bright compared with the spiral arms that with low or even moderate magnifications it takes on the guise of a rather fuzzy star. The distance is about 52 million light-years. NGC247 (C62), close to β , is fairly large, but has a low surface brightness, and is also placed at an unfavourable angle to us, so that the spiral form is not well displayed. All the other galaxies in Cetus are considerably fainter.

Eridanus. Only the northern part of this immensely long constellation is shown here; the rest sprawls down into the far south of the sky. In mythology Eridanus represents the River Po, into which the reckless youth Phaethon fell after he had obtained permission to drive the Sun-chariot for one day – with the result that the Earth was set on fire, and Jupiter had to call a reluctant halt to the proceedings by striking Phaethon with a thunderbolt.

There is not a great deal to see in the northern part of the River. There are only two stars above the third magnitude; β or Kursa, close to Rigel in Orion (type A, 96 light-years away, 83 times as luminous as the Sun) and γ or Zaurak (type M, 114 light-years away, 120 Sunpower). It is worth looking at the δ - ϵ pair. δ (Rana) is fairly close, at a distance of 29 light-years, and is a K-type star only 2.6 times as luminous as the Sun; next to it is ϵ , at a distance of 10.7 light-years, which, with τ Ceti, is one of the two nearest stars to bear any resemblance to the Sun. The IRAS satellite found that it is associated with cool material, and is known to be attended by one



The constellations

in this map are seen to advantage during evenings in late autumn (northern hemisphere) or late spring (southern). Cetus is large but rather faint, though the 'head'. containing α (Menkar) is not hard to identify. Eridanus is so immensely long that not all of it can be conveniently shown on one map; the southern part is contained in Star Map 22, the south polar region – the 'river' ends with the brilliant Achernar, which does not rise from anywhere north of Cairo. Lepus is also shown here, but is described with Orion.



planet – probably two. It is smaller and less luminous than τ Ceti, and is in fact the feeblest star visible with the naked eye apart from the far-southern ε Indi. Its absolute magnitude is 6.1, so that from our standard distance of 32.6 light-years it could not easily be seen without any optical aid.

The two Omicrons, o^1 (Beid) and o^2 (Keid), lie side by side, but are not connected. Beid is 277 light-years away and well over 150 times as luminous as the Sun, while Keid is a complex system only 16 light-years away. It is a wide, easy binary; the secondary is itself a binary consisting of a feeble red dwarf, of exceptionally low mass (no more than 0.2 that of the Sun) together with a white dwarf whose diameter is about twice that of the Earth and which seems to be associated with a third body of substellar mass.

Fornax is a 'modern' group whose name has been shortened. (There are other cases too: for example, Crux Australis, the Southern Cross, is catalogued officially simply as 'Crux'.) It was added to the sky by Lacaille in 1752; it was originally Fornax Chemica, the Chemical Furnace.

It is marked by a triangle of inconspicuous stars: α (magnitude 3.87), β (4.46) and v (4.69). It is crowded with galaxies, but all these are inconveniently faint for users of small telescopes. α is a wide double.

▼ M77 is a type Sb spiral galaxy in the constellation Cetus. A Seyfert galaxy, it shows broad and strong emission lines due to high velocity gas in the galaxy's inner regions. Cetus A, a strong radio source, is situated in the nucleus of the galaxy.

					CET	0.0		
	ITEST S tar	R.A		٥	Dec.	Mag.	Spectrum	Proper name
6	β	h m 00 43	s 35	-17	59 12	2.04	K0	Diphda
		03 02	17	+04	05 23	2.54	M2	Menkar
1	η (01 08	35	-10	10 56	3.45	K2	
6	γ	02 43	18	+03	14 09	3.47	A2	Alkaffaljidhina
		01 44	04	- 15	56 15	3.50	G8	
							.25), μ (4.27), ξ² (4.28	
		Ceti) has	s been knov	vn to rise	e to magni	tude 1.6, but m	iost maxima are mu	uch fainter than this.
ARIA tar	BLES B.A.		Dec.		Range	Туре	Period	Spectrum
Lai	h m		° ′		(mags)	Type	(d)	opectrum
	02 19.3		-02 58		1.6-10.1	Mira	331	M
	00 21.8		-20 03		5.0-6.9	Semi-reg	j. 159	Μ
ОИВ	LES							
tar	R.A.		Dec.		P.A.	Sep.	Mags	
	h m 01 49.6		-10 41		250	183.8	10.60	
	01 49.6		-10 41 $+03$ 14		250 294	2.8	4.9, 6.9 3.8, 7.3	
3	02 43.3		-02 24		234	16.5	5.7, 7.5	
·	02 19.3		-02 58		085	0.3	var, 9.5v	
LUS.	TERS AI		EBULAE				,	
C	NGC		R.A.		Dec.	Mag.	Dimensions	Туре
	4000	h	m					00
7	1068	02	42.7	-00	0 01	8.8	6.9 imes 5.9	SBp galaxy (Seyfert galaxy)
62	247	00	47.1	-20) 46	8.9	20.0 imes 7.4	Spiral galaxy
				E	ERIDA	NUS		, , , , , , , , , , , , , , , , , , ,
RIGH	ITEST S	TARS	3	_				
o. S	tar	R.A	s	0	Dec.	Mag.	Spectrum	Proper name
,	β	05 07	51	-05	05 11	2.79	A3	Kursa
		03 58	02	-13	30 31	2.95	MO	Zaurak
so abo	ve magnitu	de 4.3: δ	(Rana) (3.5	4), τ ⁴ (An	igetenar) (3	3.69), ε (3.73), ι	² (Theemini) (3.82),	53 (Sceptrum) (3.87)
), close to o', is of m	
	now of mag he evidence			of the fe	w stars to	be strongly su	spected of fading di	uring historic times,
OUB								
tar	R.A. h m		Dec.		P.A.	Sep.	Mags	
	h m 04 15.2		-07 39		107	82.8	4.9, 9.5	B is double
	01 1012		0, 00		FORM			Biolocibio
a bria	atost star is	Fornavi		h 12m 0		–28° 59′ 13″, m	2.97	
	e no other st				45.Z, uec	20 09 13 , 11	lay. 3.07.	

298

4.0

4.0, 7.0

Binary 314y

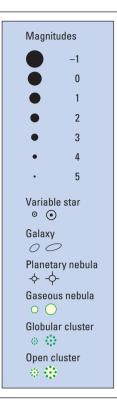


03 12.1

-28 59

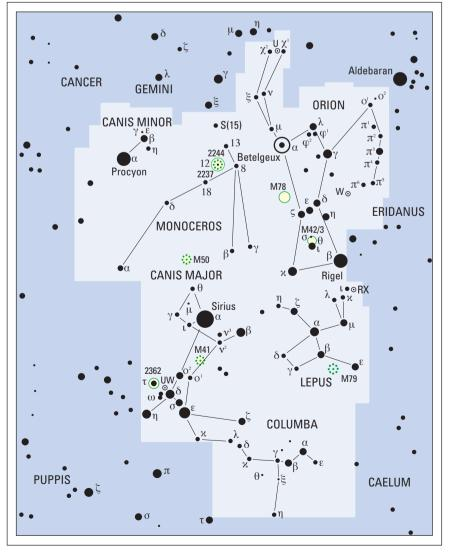
α

Orion, Canis Major, Canis Minor,



prion, the Hunter, is generally regarded as the most splendid of all the constellations. The two leaders are very different from each other; though lettered β , Rigel is the brighter, and is particularly luminous, since it could match 40,000 Suns and is some 750 light-years away. If it were as close to us as Sirius, its magnitude would be -10, and it would be one-fifth as brilliant as the full Moon. It has a companion star, which is above magnitude 7, and would be easy to see if it were not so overpowered by Rigel, and even so it has been glimpsed with a 7.6centimetre (3-inch) telescope under good conditions. The companion is itself a close binary, with a luminosity 150 times that of the Sun. α (Betelgeux) has a official magnitude range of from 0.4 to 0.9, but it seems definite that at times it can rise to 0.1, almost equal to Rigel. Good comparison stars are Procyon and Aldebaran, but allowance must always be made for extinction. The apparent diameter of Betelgeux is greater than for most other stars beyond the Sun, and modern techniques have enabled details to be plotted on its surface.

The other stars of the main pattern are γ (Bellatrix), \varkappa (Saiph) and the three stars of the Belt, δ (Mintaka), ε (Alnilam) and ζ (Alnitak). Bellatrix is 900 times as luminous as the Sun; all the others outshine the Sun by more than 20,000 times, and are over 1000 light-years away. Indeed, Saiph is not much less powerful than Rigel, but is even more remote, at 2200 light-years. Mintaka is an eclipsing binary with a very small range (magnitude 2.20



to 2.35), while both it and Alnitak have companions which are easy telescopic objects.

 σ , in the Hunter's Sword, is a famous multiple, and of course θ, the Trapezium, is responsible for illuminating the wonderful nebula M42. M43 (an extension of M42) and M78 (north of the Belt) are really only the brightest parts of a huge nebular cloud which extends over almost the whole of Orion. Other easy doubles are ι and λ.

The red semi-regular variable W Orionis is in the same binocular field with π^6 (magnitude 4.5), the southernmost member of a line of stars which, for some strange reason, are all lettered π . It has an N-type spectrum, and is always within binocular range; its colour makes it readily identifiable, and it is actually redder than Betelgeux, though the hue is not so striking because the star is much fainter. U Orionis, on the border of Orion and Taurus, is a Mira star which rises to naked-eye visibility at maximum; it is a member of a well-marked little group lying between τ Tauri and η Geminorum.

Canis Major, Orion's senior Dog, is graced by the presence of Sirius, which shines as much the brightest star in the sky even though it is only 26 times as luminous as the Sun; it is a mere 8.6 light-years away, and is the closest of all the brilliant stars apart from α Centauri. Though it is pure white, with an A-type spectrum, the effects of the Earth's atmosphere make it flash various colours. All stars twinkle to some extent, but Sirius shows the effect more than any others simply because it is so bright. The white dwarf companion would be easy to see if it were not so overpowered; the revolution period is 50 years. It is smaller than the planet Neptune, but is as massive as the Sun.

 ϵ (Adhara), δ (Wezea), η (Aludra) and o^2 are all very hot and luminous; Wezea, indeed, could match 50,000 Suns, and is over 1800 light-years away. It is not easy to appreciate that of all the bright stars in Canis Major, Sirius is much the least powerful. Adhara, only just below the official 'first magnitude', has a companion which is easy to see with a small telescope.

There are two fine open clusters in Canis Major. M41 lies in the same wide field with the reddish v^2 , forming a triangle with v^2 and Sirius; it is a naked-eye object, and can be partly resolved with binoculars. NGC2362, round the hot, luminous star τ (magnitude 4.39), is 3500 light-years away, and seems to be a very young cluster; with a low power it looks almost stellar, but higher magnification soon resolves it. In the same low-power field is the β Lyrae eclipsing binary UW Canis Majoris, which is an exceptionally massive system. According to one estimate the masses of the two components are 23 and 19 times that of the Sun, so that they rank as cosmic heavyweights. The total luminosity of the system is at least 16,000 times that of the Sun.

Canis Minor, the Little Dog, includes Procyon, 11.4 lightyears away and 10 times as luminous as the Sun. Like Sirius, it has a white dwarf companion, but the dwarf is so faint and so close-in that it is a very different object. The

◄ Orion is probably the most magnificent of all the constellations, and since it is crossed by the celestial equator it is visible from every inhabited country (though from the observatory at the South Pole, Rigel will be permanently above the horizon and Betelgeux never!). Orion is a superb guide to other groups; the Belt stars point southwards to Sirius and northwards to Aldebaran. Orion and his retinue dominate the evening sky all through northern winter (southern summer). The stars in the southernmost part of this map do not rise over Britain.

Monoceros, Lepus, Columba

$\begin{array}{c c c c c c c c c c c c c c c c c c c $						OR	101	٧			
h m s o r m m s r m m m m m m m m m m m m m m m m m m m m m m m m m m m m m m m m m m m m m m m m m m m m m m m m m m m m m m m m m m m m m m m m m m m m m m m m m m m m m m m m m m m m m m m m m m m m m m m m m m		GHTEST				Dec.		Mag.	Spectrum	Proper name	
Sh α O5 55 10 +07 24 26 0.1-0.9 M2 Betelgeux 24 γ 05 25 08 +06 20 59 1.64 B2 Betelgeux 24 γ 05 25 08 +06 20 59 1.64 B2 Betelgeux 46 ε 05 50 45 -01 12 07 1.70 B0 Alnitak 53 \varkappa 05 47 45 -09 40 11 2.06 B0 Saiph V ARIABLES Star R.A. Dec. Range Type Period Spectrum h m ° ' (mags) (d) Mags M U 05 36.1 +09 56 043 4.4 3.6,5.5 tu 05 36.4 -05 55 141 11.3 2.8,6.5 M 0 05 35.4 -05 27 5 66 60 Ge 60 Ge 60 Ge <	••••	h		-	0		"		opoottain	oper manie	
58 α 05 55 10 +07 24 26 0.1-0.9 M2 Betelgeux 24 γ 05 25 08 +06 20 59 1.64 B2 Bellatrix 50 ζ 05 36 1 -01 56 34 1.77 09.5 Alnitak 53 x 05 47 45 -09 40 11 2.06 B0 Saiph V ARIABLES Star R.A. Dec. Range Type Period Spectrum h m ° (mags) (d) M M M M M M M M M M M M M M M M M M M M M M M M M M M M M M M M M M M M M M M M M M	19 β	05	14	32	-08	12	06	0.12	B8	Rigel	
46 \hat{e} 05 36 13 -01 12 07 1.70 B0 Alnilam 50 ζ 05 50 45 -01 56 34 1.77 O9.5 Alnilam 53 χ 05 47 45 -09 40 11 2.06 B0 Saiph VARIABLES Star R.A. Dec. Range Type Period Spectrum 0 05 55.8 +20 10 4.8-12.6 Mira 372 M V 05 05.4 +01 11 5.9-7.7 Semi-reg 12 N DOUBLES Star R.A. Dec. P.A. Sep. Mags λ 05 36.1 +09 56 043 4.4 3.6,5.5 λ 05 35.4 -05 51 11 11.3 2.8,6.9 β 05 14.5 -08 12 202 9.5 0.1,6.8 CLUSTERS AND NEBULAE Mag. Dimensions Type <td>58 α</td> <td>05</td> <td>55</td> <td>10</td> <td>+07</td> <td>24</td> <td>26</td> <td>0.1–0.9</td> <td>M2</td> <td>Betelgeux</td>	58 α	05	55	10	+07	24	26	0.1–0.9	M2	Betelgeux	
$ \begin{array}{c ccccccccccccccccccccccccccccccccccc$	24 γ	05	25	08	+06	20	59	1.64	B2	Bellatrix	
$ \begin{array}{c ccccccccccccccccccccccccccccccccccc$	46 ε	05	36	13	-01	12	07	1.70	B0	Alnilam	
VARIABLES Star R.A. Dec. Range Type Period Spectrum h m ° ' (mags) (d) Mira 372 M U 05 55.8 +20 10 4.8-12.6 Mira 372 M W 05 05.4 +01 11 5.9-7.7 Semi-reg 12 N DOUBLES Star R.A. Dec. P.A. Sep. Mags λ 05 36.1 +09 56 043 4.4 3.6,5.5 λ 05 35.4 -05 55 141 11.3 2.8,6.9 β 05 14.5 -08 12 202 9.5 0.1,6.8 CLUSTERS AND NEBULAE Mag. Dec. Mag. Dimensions Type M42 1976 05 35.4 -05 27 5 66 × 60 Great Nebul M43 1982 05 35.6 -05 16 7 20 × 15 Extension of	50 C	05			-01	56	34	1.77		Alnitak	
Star R.A. Dec. Range (mags) Type Period (d) Spectrum N 05 55.8 ± 20 10 4.8 ± 12.6 Mira 372 M W 05 05.4 ± 01 11 5.9=7.7 Semi-reg 12 N DOUBLES Star R.A. Dec. P.A. Sep. Mags λ 05 35.4 -05 55 141 11.3 2.8,6.9 β 05 14.5 -08 12 202 9.5 0.1,6.8 CLUSTERS AND NEBULAE Mag. Dimensions Type f f f f M42 1976 05 35.4 -05 16 7 20×15 Extension of M43 1982 05 35.6 -05 16 7 20×15 Extension of M78 2068 05 46.7 $+00$ 03 8 8 \times 8 Nebula </td <td>53 x</td> <td>05</td> <td>47</td> <td>45</td> <td>-09</td> <td>40</td> <td>11</td> <td>2.06</td> <td>BO</td> <td>Saiph</td>	53 x	05	47	45	-09	40	11	2.06	BO	Saiph	
$\begin{array}{c c c c c c c c c c c c c c c c c c c $	VAR	IABLES									
$ \begin{array}{c c c c c c c c c c c c c c c c c c c $	Star	R.A.		De		Range	1	Гуре І	Period	Spectrum	
W 05 05.4 +01 11 5.9–7.7 Semi-reg 12 N DOUBLES Star R.A. Dec. P.A. Sep. Mags λ 05 36.1 +09 56 043 4.4 3.6,5.5 λ 05 36.1 +09 56 043 4.4 3.6,5.5 β 05 14.5 -08 12 202 9.5 0.1,6.8 CLUSTERS AND NEBULAE Mag. Dec. Mag. Dimensions Type M42 1976 05 35.4 -05 27 5 66 × 60 Great Nebul M43 1982 05 35.6 -05 16 7 20 × 15 Extension of M78 2068 05 46.7 +00 03 8 8 × 8 Nebula BRIGHTEST STARS Star R.A. Dec. Mag. Spectrum Proper name 0^{16} 06 58 38 -28 58 20 1.50 B2 Adhara <tr< td=""><td></td><td>h m</td><td>ı</td><td>۰</td><td>' (</td><td>mags)</td><td></td><td></td><td>(d)</td><td></td></tr<>		h m	ı	۰	' (mags)			(d)		
D O U B L E S Star R.A. Dec. P.A. Sep. Mags λ 05 36.1 +09 56 043 4.4 3.6,5.5 λ 05 35.4 -05 55 141 11.3 2.8,6.9 β 05 14.5 -08 12 202 9.5 0.1,6.8 CLUSTERS AND NEBULAE M NGC R.A. Dec. Mag. Dimensions Type M42 1976 05 35.4 -05 27 5 66 × 60 Great Nebul M43 1982 05 35.6 -05 16 7 20 × 15 Extension of M78 2068 05 46.7 +00 03 8 8 × 8 Nebula N m s< ° ′ ″ Star R.A. Dec. Mag. Spectrum Proper nan M m s<	U	05 55.8	3	+20	10 4	.8–12.6	1	Mira	372	M	
Star R.A. Dec. P.A. Sep. Mags h m ° ' ° " 36,5,5 λ 05 35,4 -05 55 141 11.3 2.8,6.9 β 05 14.5 -08 12 202 9.5 0.1,6.8 CLUSTERS AND NEBULAE Mag. Dimensions Type M NGC R.A. Dec. Mag. Dimensions Type M42 1976 05 35.6 -05 16 7 20 × 15 Extension of M43 1982 05 36.6 -05 16 7 20 × 15 Extension of M78 2068 05 46.7 +00 03 8 8 × 8 Nebula Star R.A. Dec. Mag. Spectrum Proper name 9α 06 45 09 -16 42 58 -1.46 A1	W	05 05.4	ļ.	+01	11 5	5.9–7.7	5	Semi-reg	12	N	
h m \circ <	DOU	BLES									
$\begin{array}{c ccccccccccccccccccccccccccccccccccc$	Star					Ρ.		Sep	•	Mags	
$\begin{array}{c ccccccccccccccccccccccccccccccccccc$	λ					0			1	3655	
β 05 14.5 -08 12 202 9.5 0.1,6.8 CLUSTERS AND NEBULAE Mag. Dimensions Type M MGC R.A. Dec. Mag. Dimensions Type M42 1976 05 35.4 -05 27 5 66 × 60 Great Nebul M43 1982 05 35.6 -05 16 7 20 × 15 Extension of M78 2068 05 46.7 +00 03 8 8 × 8 Nebula CANIS MAJOR BRIGHTEST STARS Star R.A. Dec. Mag. Spectrum Proper nar h m s ° ′ ″ ″ 9 α 06 45 09 -16 42 58 -1.46 A1 Sirius Star R.A. Dec. Mag. 15 Aldrata Adhara						-					
CLUSTERS AND NEBULAE Mag. Dimensions Type M NGC R.A. Dec. Mag. Dimensions Type M42 1976 05 35.4 -05 27 5 66×60 Great Nebul M43 1982 05 35.6 -05 16 7 20×15 Extension of M78 2068 05 46.7 $+00$ 03 8 8×8 Nebula CLNIS MAJOR BRIGHTEST STARS Star R.A. Dec. Mag. Spectrum Propen name $g \alpha$ 06 45 09 -16 42 58 -1.46 A1 Sirius Star R.A. Dec. Mag. 5.9ectrum h m s' Type Propen nam b D2 Stat Adhara 21 α 06 58 38 -28 58 20 1.50											
MGC R.A. h Dec. m Mag. (r) Dimensions (r) Type M42 1976 05 35.4 -05 27 5 66 × 60 Great Nebul Extension of 7 20 × 15 Extension of 8 M43 1982 05 35.6 -05 16 7 20 × 15 Extension of Nebula M78 2068 05 46.7 +00 03 8 8 × 8 Nebula CANIS MAJOR BRIGHTEST STARS Star R.A. Dec. Mag. Spectrum Proper name 9 α 06 45 09 -16 42 58 -1.46 A1 Sirius 21 ϵ 06 58 38 -28 58 20 1.50 B2 Adhara 25 δ 07 08 23 -26 23 36 1.86 F8 Wezea 2 α 07 24 06 -29 18 1 <							02	9.:		0.1,0.0	
h m o i i i M42 1976 05 35.4 -05 27 5 66 × 60 Great Nebul M43 1982 05 35.6 -05 16 7 20 × 15 Extension of M78 2068 05 46.7 $+00$ 03 8 8 × 8 Nebula C A NIS M A J O R BRIGHTEST STARS Star R.A. Dec. Mag. Spectrum Proper nam h m s o					BULAE					-	
M43 1982 05 35.6 -05 16 7 20×15 Extension of Nebula CANIS MAJOR CANIS MAJOR BRIGHTEST STARS Star R.A. Dec. Mag. Spectrum Proper nam 9α 06 45 09 -16 42 58 -1.46 A1 Sirius 21 ε 06 58 38 -28 58 20 1.50 B2 Adhara 25 δ 07 08 23 -26 23 36 1.86 F8 Wezea 2 η 07 24 06 -29 18 11 2.44 B5 Aludra VARIABLES Star R.A. Dec. Rage Type Period Spectrum M \circ \circ \circ \circ \circ \circ π α β Lyrae 4.39 07 <th colspan<="" th=""><th>IVI</th><th>NGC</th><th></th><th></th><th>0</th><th>Dec.</th><th>IV</th><th>lag. Din</th><th>, nensions</th><th>туре</th></th>	<th>IVI</th> <th>NGC</th> <th></th> <th></th> <th>0</th> <th>Dec.</th> <th>IV</th> <th>lag. Din</th> <th>, nensions</th> <th>туре</th>	IVI	NGC			0	Dec.	IV	lag. Din	, nensions	туре
M78 2068 05 46.7 +00 03 8 8 × 8 Nebula CANIS MAJOR BRIGHTEST STARS Star R.A. Dec. Mag. Spectrum Proper name 9 α 06 45 09 -16 42 58 -1.46 A1 Sirius 21 ε 06 58 38 -28 58 20 1.50 B2 Adhara 25 δ 07 08 23 -26 23 36 1.86 F8 Wezea 2 η 07 24 06 -29 18 11 2.44 B5 Aludra VARIABLES Star R.A. Dec. Pai. h m ° ′ ° ″ ″ M OF Pai. Star R.A. Dec.	M42	1976	05	35.4	-05	27		5 6	66 imes 60	Great Nebula	
$\begin{array}{c c c c c c c c c c c c c c c c c c c $	M43	1982	05	35.6	-05	16		7 2	20 imes 15	Extension of M42	
BRIGHTEST STARS Star R.A. Dec. Mag. Spectrum Proper name 9α 06 45 09 -16 42 58 -1.46 A1 Sirius 21ε 06 58 38 -28 58 20 1.50 B2 Adhara 25δ 07 08 23 -26 23 36 1.86 F8 Wezea 2η 07 24 06 -29 18 11 2.44 B5 Aludra VARIABLES Star R.A. Dec. Range Type Period Spectrum h m ° (mags) (d) 07 D0 DEL Star R.A. Dec. P.A. Sep. Mags α 06 45.1 -16 43 005 4.5 -1.5, 8.5 CLUSTERS AND NEBULAE Mag. Dimensions	M78	2068	05	46.7	+00	03		8	8 × 8	Nebula	
Star R.A. Dec. Mag. Spectrum Proper name 9 α 06 45 09 -16 42 58 -1.46 A1 Sirius 21 ε 06 58 38 -28 58 0 1.50 B2 Adhara 25 δ 07 08 23 -26 23 36 1.86 F8 Wezea 2 η 07 24 06 -29 18 11 2.44 B5 Aludra VARIABLES Star R.A. Dec. Range Type Period Spectrum 07 18.4 -24 34 4.0-5.3 β Lyrae 4.39 07 DOUBLE Star R.A. Dec. P.A. Sep. Mags α 06 45.1 -16 43 005 4.5 -1.5, 8.5 CLUSTERS AND NEBULAE Mag. Dimensions Type M											
$\begin{array}{cccccccccccccccccccccccccccccccccccc$					СА	NIS	MA	A J O R			
$\begin{array}{cccccccccccccccccccccccccccccccccccc$		GHTEST			C A				Spectrum	Proper pame	
$\begin{array}{cccccccccccccccccccccccccccccccccccc$			R.A	•		Dec.			Spectrum	Proper name	
2 η 07 24 06 -29 18 11 2.44 B5 Aludra V A R I A B L E S Star R.A. Dec. Range Type Period Spectrum h m ° ' (mags) (d) 07 07 DUW 07 18.4 -24 34 4.0-5.3 β Lyrae 4.39 07 D OU B L E Star R.A. Dec. P.A. Sep. Mags α 06 45.1 -16 43 005 4.5 -1.5, 8.5 CLUSTERS AND NEBULAE Mag. Dimensions Type h m ° ' ' ' ' MAGC R.A. Dec. Mag. Dimensions Type M m ° ' ' ' ' ' M MGC R.A. Dec. Mag. Dimensions ' M41 2287 06 <td>Star 9α</td> <td>h 06</td> <td>R.A m 45</td> <td></td> <td>° 16</td> <td>Dec. , 42</td> <td>" 58</td> <td>Mag. 1.46</td> <td>A1</td> <td>Sirius</td>	Star 9α	h 06	R.A m 45		° 16	Dec. , 42	" 58	Mag. 1.46	A1	Sirius	
VARIABLES Star R.A. Dec. Range Type Period Spectrum h m ° ′ (mags) (d) UW 07 18.4 -24 34 4.0-5.3 βLyrae 4.39 07 DOUBLE Star R.A. Dec. P.A. Sep. Mags h m ° ′ ° ″ ″ α 06 45.1 -16 43 005 4.5 -1.5,8.5 CLUSTERS AND NEBULAE M NGC R.A. Dec. Mag. Dimensions Type h m ° ′ ′ ′ ′ ′	Star 9α 21ε	h 06 06	R.A m 45 58	09 38	。 -16 -28	Dec. , 42 58	" 58 20	Mag. 1.46 1.50	A1 B2	Sirius Adhara	
Star R.A. Dec. Range (mags) Type Period (d) Spectrum h m ° (mags) (d) 07 UW 07 18.4 -24 34 4.0-5.3 β Lyrae 4.39 07 D O U B L E Star R.A. Dec. P.A. Sep. Mags h m ° ° ° ″ ° ″ α 06 45.1 -16 43 005 4.5 -1.5, 8.5 CLUSTERS A ND NEBULAE Mag. Dimensions Type h m ° ′ ′ ′ M NGC R.A. Dec. Mag. Dimensions Type h m ° ′ ′ ′ ′ ′	Star 9α 21ε	h 06 07	R.A m 45 58 08	s 09 38 23	。 16 28 26	Dec. , 42 58 23	" 58 20 36	Mag. 1.46 1.50 1.86	A1 B2 F8	Sirius Adhara Wezea	
h m ° (mags) (d) UW 07 18.4 -24 34 4.0-5.3 βLyrae 4.39 07 D O U B L E Star R.A. Dec. P.A. Sep. Mags h m ° ′ ° ″ ′ ′ ″ ΄ ΄ ΄ α 06 45.1 -16 43 005 4.5 -1.5, 8.5 C L U S T E R S A N D N E B U L A E M NGC R.A. Dec. Mag. Dimensions Type h m ° ′ ′ ′ ΄ ΄ M41 2287 06 47.0 -20 44 4.5 38 Open cluste	Star 9 α 21 ε 25 δ	h 06 07	R.A m 45 58 08	s 09 38 23	。 16 28 26	Dec. , 42 58 23	" 58 20 36	Mag. 1.46 1.50 1.86	A1 B2 F8	Sirius Adhara Wezea	
In In <t< th=""><th>9α 21ε 25δ 2η</th><th>h 06 06 07 07</th><th>R.A m 45 58 08 24</th><th>s 09 38 23</th><th>。 16 28 26</th><th>Dec. , 42 58 23</th><th>" 58 20 36</th><th>Mag. 1.46 1.50 1.86</th><th>A1 B2 F8</th><th>Sirius Adhara Wezea</th></t<>	9α 21ε 25δ 2η	h 06 06 07 07	R.A m 45 58 08 24	s 09 38 23	。 16 28 26	Dec. , 42 58 23	" 58 20 36	Mag. 1.46 1.50 1.86	A1 B2 F8	Sirius Adhara Wezea	
DOUBLE Star R.A. Dec. P.A. Sep. Mags h m ' ' ' '' α 06 45.1 -16 43 005 4.5 -1.5, 8.5 CLUSTERS AND NEBULAE M NGC R.A. Dec. Mag. Dimensions Type h m ' ' M41 2287 06 47.0 -20 44 4.5 38 Open cluste	Star 9 α 21 ε 25 δ 2 η V A R	h 06 07 07 IABLES R.A.	R.A m 45 58 08 24	s 09 38 23 06 De	° −16 −28 −26 −29 c.	Dec. 42 58 23 18 Range	" 58 20 36 11	Mag. - 1.46 1.50 1.86 2.44	A1 B2 F8 B5 Period	Sirius Adhara Wezea Aludra	
Star R.A. h Dec. m P.A. o Sep. " Mags α 06 45.1 -16 43 005 4.5 -1.5, 8.5 CLUSTERS A ND N B B U L A E Mag. Dimensions Type h m ° ′ ′ ′ ′ MAGC R.A. Dec. Mag. Dimensions Type h m ° ′ ′ ′ M41 2287 06 47.0 -20 44 4.5 38 Open cluste	Star 9 α 21 ε 25 δ 2 η V A R Star	h 06 07 07 IABLES R.A. h m	R.A m 45 58 08 24	s 09 38 23 06 De	° −16 −28 −26 −29 c.	Dec. 42 58 23 18 Range (mags)	" 58 20 36 11	Мад. – 1.46 1.50 1.86 2.44 Гуре	A1 B2 F8 B5 Period (d)	Sirius Adhara Wezea Aludra Spectrum	
h m ° ′ ° ″ ″ ° ″ ″ ° ″ ° ″ ° ″ ° ° ″ ° ° ″ ° ° ″ ° ° ° ° ° ° ° ° ° ° ° ° ° ° ° ° ° ° ° °	Star 9 α 21 ε 25 δ 2 η V A R Star UW	h 06 07 07 IABLES R.A. h m 07 18.4	R.A m 45 58 08 24	s 09 38 23 06 De	° −16 −28 −26 −29 c.	Dec. 42 58 23 18 Range (mags)	" 58 20 36 11	Мад. – 1.46 1.50 1.86 2.44 Гуре	A1 B2 F8 B5 Period (d)	Sirius Adhara Wezea Aludra Spectrum	
CLUSTERS AND NEBULAE M NGC R.A. Dec. Mag. Dimensions Type h m ° ′ ′ ′ M41 2287 06 47.0 -20 44 4.5 38 Open cluste	Star 9 α 21 ε 25 δ 2 η V A R Star UW D O U	h 06 07 07 IABLES R.A. h m 07 18.4	R.A m 45 58 08 24	s 09 38 23 06 De	- 16 - 28 - 26 - 29 c.	Dec. 42 58 23 18 Range (mags) 4.0–5.3	, 58 20 36 11	Mag. - 1.46 1.50 1.86 2.44 Type 3 Lyrae	A1 B2 F8 B5 Period (d) 4.39	Sirius Adhara Wezea Aludra Spectrum 07	
M NGC R.A. Dec. Mag. Dimensions Type h m ° ' ' ' ' M41 2287 06 47.0 -20 44 4.5 38 Open cluste	Star 9 α 21 ε 25 δ 2 η V A R Star UW D O U	h 06 06 07 07 IABLES R.A. h m 07 18.4 IBLE R.A	R.A m 45 58 08 24	9 38 23 06 De -24	-16 -28 -26 -29 c. 1 34	Dec. 42 58 23 18 Range (mags) 4.0–5.3	58 20 36 11	Mag. - 1.46 1.50 1.86 2.44 Type 3 Lyrae	A1 B2 F8 B5 Period (d) 4.39	Sirius Adhara Wezea Aludra Spectrum 07	
h m ° ′ ′ ′ ′ ′ ′ ′ ′ ′ ′ ′ ′ ′ ′ ′ ′ ′ ′	Star 9 α 21 ε 25 δ 2 η V A R Star UW D O U Star	h 06 07 07 IABLES R.A. h m 07 18.4 IBLE R.A h	R.A m 45 58 08 24	s 09 38 23 06 De °	-16 -28 -26 -29 c. 34	Dec. , 42 58 23 18 Range (mags) 4.0–5.3 P.4	58 20 36 11	Mag. 1.46 1.50 1.86 2.44 Type 3 Lyrae	A1 B2 F8 B5 Period (d) 4.39	Sirius Adhara Wezea Aludra Spectrum 07 Mags	
M41 2287 06 47.0 -20 44 4.5 38 Open cluste	9 α 21 ε 25 δ 2 η V A R Star UW D O U Star α	h 06 07 1A BLES R.A. h m 07 18.4 IBLE R.A h 06 45	R.A m 45 58 08 24	- s 09 38 23 06 De -24	-16 -28 -26 -29 34 Dec. 5 43	Dec. , 42 58 23 18 Range (mags) 4.0–5.3 P., 0	58 20 36 11	Mag. 1.46 1.50 1.86 2.44 Type 3 Lyrae	A1 B2 F8 B5 Period (d) 4.39	Sirius Adhara Wezea Aludra Spectrum 07 Mags	
	9 α 21 ε 25 δ 2 η V A R Star UW D O U Star α C L U	h 06 07 07 IABLES R.A. h 07 18.4 IBLE R.A h 06 45 STERS	R.A m 45 58 08 24	- s 09 38 23 06 - 24 - 16 D N E R.A.	- 16 - 28 - 26 - 29 34 Dec. 34 BULAE	Dec. , 42 58 23 18 Range (mags) 4.0–5.3 P. . 0	58 20 36 11	Mag. -1.46 1.50 1.86 2.44 Type 3 Lyrae Sep 4.5	A1 B2 F8 B5 Period (d) 4.39	Sirius Adhara Wezea Aludra Spectrum 07 Mags -1.5, 8.5	
2302 0/ 17.8 -24 5/ 4 8 Open cluste	9 α 21 ε 25 δ 2 η V A R Star UW D O U Star α C L U M	h 06 07 07 IABLES R.A. h m 07 18.4 IBLE R.A h 06 45 STERS NGC	R.A m 45 58 08 24 24	• • • • • • • • • • • • • •	- 16 - 28 - 26 - 29 34 Dec. 5 43 BULAE	Dec. 42 58 23 18 Range (mags) 4.0–5.3 P 0 Dec.	″ 20 36 11 • • • • • • • •	Mag. -1.46 1.50 1.86 2.44 Type 3 Lyrae 4.5 Lyrae 4.5 Lyrae 4.5	A1 B2 F8 B5 Period (d) 4.39	Sirius Adhara Wezea Aludra Spectrum 07 Mags -1.5, 8.5 Type	
· · · ·	9 α 21 ε 25 δ 2 η V A R Star UW D O U Star α C L U M	h 06 07 07 IABLES R.A. h m 07 18.4 IBLE R.A h 06 45 STERS NGC 2287	R.A m 45 58 08 24 5	• • • • • • • • • • • • • •	-16 -28 -26 -29 34 Dec. ; 43 BULAE ₀ -20	Dec. 42 58 23 18 Range (mags) 4.0–5.3 P 0 Dec. , 44	,″ 58 20 36 11	Mag. -1.46 1.50 1.86 2.44 Type 3 Lyrae 4.5	A1 B2 F8 B5 Period (d) 4.39	Sirius Adhara Wezea Aludra Spectrum 07 Mags - 1.5, 8.5 Type Open cluster	

		0.7.1	_			MINO		
BRI(Star	GHTEST R h m	. A .	۲S °	Dec.		Mag.	Spectrum	Proper name
10α 3β	07 3 07 2	9 18	+05 +08	13 17	30 21	0.38 2.90	F5 B8	Procyon Gomeisa
				МC	DNO	CEROS	5	
The b	rightest star	is β: R.A	. 06h 28	m 49s	, dec. –	07° 01′ 58″, r	mag. 3.7.	
DOU Star	JBLE R.4		D	ec.		P.A.	Sep.	Mags
	h	m	٥	'		°	"	Ū.
ε S (15)		3.8 1.0	+04 +09	36 54		027 AB 213	13.4 2.8	4.5, 6.5 4.7v, 7.5
	STERS		N E B U					
М	NGC	R.A. h	m	•	Dec.	Mag.	Dimensions	Туре
50	2323	07 03	.2	-08	20	5.9	16	Open cluster
	2237 2244	06 32	3 4	+05 +04	03 52	~6 5	80 imes 60 24	Nebula Open cluster
					I F	PUS	_	
_	_	_	_	_		00	_	_
BRI(Star	GHTEST	STAF A.	RS	Dec		Mag.	Spectrum	Proper name
	h m	s	٥	'	"	-	-	-
11α 9β	05 32 05 28		-17 -20	49 45	20 35	2.58 2.84	F0 G2	Arneb Nihal
9p 2μ	05 20		-20	45 12	20	3.31	B9	Nilldi
VAR	IABLES							
Star	R.A.	D	ec.		ange	Туре	Period	Spectrum
RX	h m 05 11.4	-11	51		nags) .0–7.0	Irregul	(d) ar –	М
						-		
DOU	JDLES							
	R./			ec.		P.A.	Sep.	Mags
Star	R.4 h	m	٥	'		۰	"	C C
Star א	R.4 h 05 1						Sep. 	Mags 4.5,7.4 2.8,7.3
Star κ β	R.4 h 05 1 05 2	m 3.2	。 -12	, 56		。 358	" 2.6	4.5,7.4
Star ^κ β γ C L U	R.4 h 05 1 05 2 05 4 STERS	m 3.2 8.2 4.5 AND I	。 -12 -20 -22	, 56 46 27 LAE		。 358 330 350	" 2.6 2.5 96.3	4.5,7.4 2.8,7.3 3.7,6.3
Star κ β γ C L U	R.4 h 05 1 05 2 05 4	m 3.2 8.2 4.5 A N D I R.A.	∘ -12 -20 -22 NEBU	, 56 46 27		。 358 330	" 2.6 2.5	4.5,7.4 2.8,7.3
Star κ β γ C L U M	R.4 h 05 1 05 2 05 4 STERS NGC	m 3.2 8.2 4.5 A N D I R.A. m s	。 -12 -20 -22 NEBU	, 56 46 27 LAE Dec.		。 358 330 350	" 2.6 2.5 96.3	4.5,7.4 2.8,7.3 3.7,6.3
Star κ β γ C L U M	R.A h 05 1 05 2 05 4 STERS NGC	m 3.2 8.2 4.5 A N D I R.A. m s	。 -12 -20 -22 NEBU	, 56 46 27 LAE Dec. 24 3:	3	。 358 330 350 Mag.	" 2.6 2.5 96.3 Dimensions	4.5,7.4 2.8,7.3 3.7,6.3 Type Globular
Star ^χ β C L U M79 B R I 0	R.4 h 05 1 05 2 05 4 STERS NGC h 1904 05 GHTEST	m 3.2 8.2 4.5 ANDI R.A. 24 30	。 -12 -20 -22 NEBU	, 56 46 27 LAE Dec. 24 3:	, 3 C O L I	。 358 330 350 Mag. 9.9 J M B A	" 2.6 2.5 96.3 Dimensions 8.7	4.5,7.4 2.8,7.3 3.7,6.3 Type Globular cluster
M M79	R.4 h 05 1 05 2 05 4 STERS NGC h 1904 05	m 3.2 8.2 4.5 ANDI R.A. 24 30 STAF A.	。 -12 -20 -22 NEBU	, 56 46 27 LAE Dec. 24 3:	, 3 C O L I	。 358 330 350 Mag. 9.9	" 2.6 2.5 96.3 Dimensions	4.5,7.4 2.8,7.3 3.7,6.3 Type Globular

revolution period is 40 years. The only other brightish star in Canis Major is β , which makes a pretty little group with the much fainter ϵ , η and γ .

Monoceros is not an original constellation; it was created by Hevelius in 1690, and although it represents the fabled unicorn there are no legends attached to it. Much of it is contained in the large triangle bounded by Procyon, Betelgeux and Saiph. There are no bright stars, but there are some interesting doubles and nebular objects, and the constellation is crossed by the Milky Way. β is a fine triple; William Herschel, who discovered it in 1781, called it 'one of the most beautiful sights in the heavens'. S Monocerotis is made up of a whole group of stars, together with the Cone Nebula, which is elusive but not too hard to photograph. The open cluster NGC2244, round the star 12 Monocerotis (magnitude 5.8), is easy to find with binoculars; surrounding it is the Rosette Nebula, NGC2237, which is 2600 light-years away and over 50 light-years across. Photographs show the dark dust-lanes and globules which give it such a distinctive appearance. M50 is an unremarkable open cluster near the border between Monoceros and Canis Major.

Lepus, the Hare, is placed here because it represents an animal which Orion is said to have been particularly fond of hunting. Of the two leaders, α (Arneb) is an F-type supergiant, 950 light-years away and 6800 times as luminous as the Sun; β (Nihal) is of type G, 316 light-years away and 600 Sun-power. γ is a wide, easy double. R Leporis, nicknamed the Crimson Star, is a Mira variable making a triangle with \varkappa (4.36) and μ ; it can reach naked-eye visibility, and can be followed with binoculars for parts of its cycle. It is cool by stellar standards – hence its strong red colour – but is 1000 light-years away, and at least 500 times more powerful than the Sun.

M79, discovered by Méchain in 1780, is a globular cluster at a distance of 43,000 light years; it lies in line with α and β . It is not too easy to find with binoculars, but a small telescope will show it clearly.

Columba (originally Columba Noae, Noah's Dove) contains little of immediate interest, but the line of stars south of Orion, of which α and β are the brightest members, makes it easy to identify. μ , magnitude 5.16, is one of three stars which seem to have been 'shot out' of the Orion nebulosity, and are now racing away from it in different directions; the other two are 53 Arietis and AE Aurigae. μ Columbae is of spectral type O9.5, so that it is certainly very young; it has the high proper motion of 0.025 of a second of arc per year.

Taurus, Gemini

Taurus is a large and conspicuous Zodiacal constellation, representing the bull into which Jupiter once changed himself for thoroughly discreditable reasons. It has no well-defined pattern, but it does contain several objects of special interest.

α (Aldebaran), in line with Orion's Belt, is an orangered star of type K0, 65 light-years away and 140 times as luminous as the Sun. It looks very similar to Betelgeux, though it is not nearly so remote or powerful; it makes a good comparison for Betelgeux, though generally it is considerably the fainter of the two. The stars of the Hyades cluster extend from it in a sort of V-formation, but there is no true association; Aldebaran is not a cluster member, and merely happens to lie about halfway between the Hyades and ourselves – which is rather a pity, since its brilliant orange light tends to drown the fainter stars. The leading Hyades are γ (3.63), ε (3.54), δ (3.76) and θ (3.42). The cluster was not listed by Messier, presumably because there was not the slightest chance of confusing it with a comet.

Because the Hyades are so scattered, they are best seen with binoculars. σ consists of two dim stars close to Aldebaran; δ makes up a wide pair with the fainter star 64 Tauri, of magnitude 4.8; and θ is a naked-eye double, made up of a white star of magnitude 3.4 and a K-type orange companion of magnitude 3.8. The colour contrast is striking in binoculars. Here, too, we are dealing with a line-of-sight effect; the white star is the closer to us by 15 light-years, though undoubtedly the two have condensed out of the same nebula which produced all the rest of the Hyades.

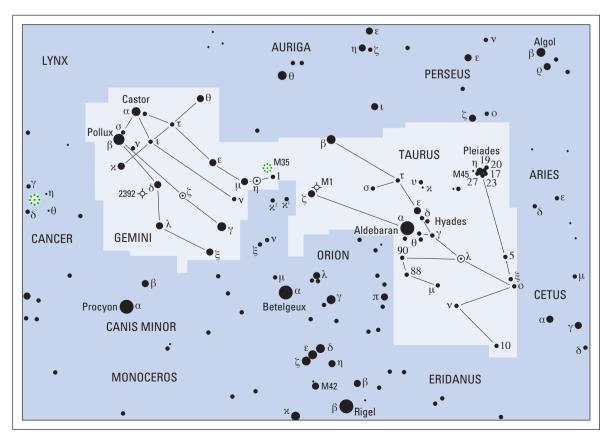
Messier did include the Pleiades in his catalogue, and gave them the number 45. Of course, they have been known since very early times; they are referred to by Homer and Hesiod, and are mentioned three times in the Bible. The leader, η Tauri or Alcyone, is of the third magnitude; then follow Electra, Atlas, Merope, Maia, Taygete, Celaeno, Pleione and Asterope. This makes nine, though the cluster is always nicknamed the Seven Sisters. However, Pleione is close to Atlas, and is an unstable shell star which varies in light, while Celaeno (magnitude 5.4) and Asterope (5.6) are easy to overlook. On the next clear night, see how many separate stars you can see in the cluster without optical aid; if you can manage a dozen, you are doing very well indeed. Binoculars show many more, and the total membership of the cluster amounts to several hundreds. The average distance of the stars is just over 400 light-years.

The Pleiades are at their best when viewed under very low magnification. The leading stars are hot and bluishwhite, and the cluster – unlike the Hyades – is certainly very young; there is considerable nebulosity, so that star formation is presumably still going on. This nebulosity is very difficult to see through a telescope, but is surprisingly easy to photograph.

The other nebular object is M1, the Crab, which is the remnant of the supernova of 1054. It can be glimpsed with powerful binoculars, close to the third-magnitude ζ ; a telescope shows its form, but photography is needed to bring out its intricate structure. It is expanding, and inside is a pulsar which powerful equipment can record as a faint, flickering object – one of the few pulsars to be optically identified.

λ Tauri is an Algol variable, easy to follow with the naked eye; good comparison stars are γ, o, ξ and μ. The real separation of the components is of the order of 14 million kilometres (nearly 9 million miles), so that they cannot be seen separately; eclipses of the primary are 40 per cent total. The distance is 326 light-years; λ is much more luminous than Algol, but is also much further away. The only other Algol stars to exceed magnitude 5 at maximum are Algol itself, δ Librae and the far-southern ζ Phoenicis.

Of the other leading stars in Taurus, ζ (Alheka) is a highly luminous B-type giant, 490 light-years away and



These two large,

important Zodiacal constellations form part of Orion's retinue, and are thus best seen during evenings in northern winter (southern summer). Taurus contains the two most famous open clusters in the sky, the Pleiades and the Hyades, while the 'Twins', Castor and Pollux, make an unmistakable pair. The Milky Way flows through Gemini, and there are many rich star fields. Canis Minor is shown here, but is described with Map 16.



1300 times as powerful as the Sun. β (Alnath) is very prominent, and has been transferred from Auriga to Taurus – which seems illogical, as it belongs much more naturally to the Auriga pattern. It is 130 light-years from us, and can equal 470 Suns.

Gemini. The Heavenly Twins, Castor and Pollux, make up a striking pair. Pollux is the brighter; it is 34 light-years away as against 53 light-years for Castor, and it is an orange K-type star, outshining the Sun by over 30 times. Castor is a fine binary with a revolution period of 420 years; though the separation is less than it used to be a century ago, it is still a suitable target for small telescopes. Each component is a spectroscopic binary, and there is a third member of the system, YY Geminorum, which is an eclipsing binary.

There are two notable variables in Gemini. ζ is a typical Cepheid, with a period of 10.15 days; this is almost twice the period of δ Cephei itself, and ζ Geminorum is correspondingly the more luminous, since at its peak it is well over 5000 times as luminous as the Sun. η , or Propus, is a red semi-regular with an extreme range of magnitude 3.1 to 3.9, and a rough period of around 233 days; a good comparison star is μ , which is of the same spectral type (M3) and the same colour. Also in the Twins is U Geminorum, the prototype dwarf nova. Stars of this type are known either as U Geminorum stars or as SS Cygni stars; it is true that U Geminorum is much the fainter of the two, since its 'rest' magnitude is only 14.9 and it never reaches magnitude 8. The average interval between outbursts is just over 100 days.

M35 is a very conspicuous cluster close to η and μ . It is 2850 light-years away, and was discovered by de Chéseaux in 1746; Messier called it 'a cluster of very small stars'. It is worth seeking out NGC2392, the Eskimo Nebula, which is a planetary lying between \varkappa and λ ; the central star is of the tenth magnitude. The Eskimo is decidedly elusive, but photographs taken with larger

TAURUS

BRI	GΗTE	S T :	STA	RS						
No.	Star		R.A.			Dec.		Mag.	Spectrum	Proper name
		h	m	S	۰	'	"			
87	α	04	35	55	+16	30	33	0.85	K5	Aldebaran
112	β	05	26	17	+28	36	27	1.65	B7	Al Nath
25	η	03	47	29	+24	06	18	2.87	B7	Alcyone
123	ζ	05	37	39	+21	08	33	3.00	B2	Alheka
35	λ	04	00	41	+12	29	15	3.4 (max)	B3	
78	θ^2	04	28	40	+15	52	15	3.42	A7	

Also above magnitude 4.3: ϵ (Ain) (3.54), o (3.60), 27 (Atlas) (3.63), γ (Hyadum Primus) (3.63), 17 (Electra) (3.70), ξ (3.74), δ (3.76), θ^i (3.85), 20 (Maia) (3.88), v (3.91), 5 (4.11), 23 (Merope) (4.18), \varkappa (4.22), 88 (4.25), 90 (4.27), 10 (4.28), μ (4.29), v (4.29), 19 (Taygete) (4.30), τ (4.28), δ^i (4.30). β (Al Nath) was formerly included in Auriga, as γ Aurigæ.

V A	RIABL	ES								
Star	r	R	. A .	De	c.	Range	T	уре	Period	Spectrum
		h	m	۰	1	(mags)			(d)	
λ		04	00.7	+12	29	3.3-3.8	A	lgol	3.95	B+A
BU (Pleione)	03	49.2	+24	08	4.8-5.5	lr	regular	-	Вр
Т		04	22.0	+19	32	8.4–13.5	Т	Tauri	-	G–K
SU		05	49.1	+19	04	9.0–16.0	R	Coronæ	-	G0p
DO	UBLE	s								
Star	r R	. A .		Dec.		P.A.	Sep.	M	lags	
	h	m		• •		۰	"			
θ	04	28.7	+1	5 32		346	337.4	3.4	4, 3.8	Naked-eye
σ	04	39.3	+1	5 55		193	431.2	4.7	7, 5.1	Naked-eye
K+6	7 04	25.4	+2	2 18		173	339	4.2	2, 5.3	Naked-eye
CL	USTEF	RS A		NEBU	LAE					
M	NGC		R.A.			ec.	Mag.	Dimens	ions	Туре
			h	m	۰	1		'		
1	1952		05 34	.5	+22	01	10	6.4		Supernova remnant (Cr
45	1432/5		03 47	.0	+24	07	3	110		Open cluster (Pleiades)
			04 2	27	+16	00	1	330		Open cluster (Hyades)

rab)

telescopes show its curious 'face'. Like all planetaries it is expanding, and has now reached a diameter of more than half a light-year. It was William Herschel who first called these objects 'planetary nebulae', because he thought that their disks made them look like planets – but the name could hardly be less appropriate.

▼ The Pleiades cluster in Taurus, photographed by Bernard Abrams using a 25-cm (10-inch) reflector. Known since ancient times, Messier included them as 45.

						GE	MI	NI		
BRI	GHTE	sт :	STA	RS						
No.	Star		R.A			Dec		Mag.	Spectrum	Proper name
		h	m	S	۰	'	"			
78	β	07	45	19	+28	01	34	1.14	K0	Pollux
66	α	07	34	36	+31	53	18	1.58	A0	Castor
24	γ	06	37	43	+16	23	57	1.93	A0	Alhena
13	μ	06	22	58	+22	30	49	2.88	M3	Tejat
27	8	06	43	56	+25	07	52	2.98	G8	Mebsuta
7	η	06	14	53	+22	30	24	3.1 (max)	M3	Propus
31	ξ	06	45	17	+12	53	44	3.36	F5	Alzirr

Also above magnitude 4.3: δ (Wasat) (3.53), \varkappa (3.57), λ (3.58), θ (3.60), ζ (Mekbuda) (3.7 max), ι (3.79), υ (4.06), ν (4.15), 1 (4.16), ϱ (4.18), σ (4.28).

VAF		BLES	;								
Star	R	.A.		De	c.	Ra	ange	Туре		Period	Spectrum
	h	m		۰	'	(m	nags)			(d)	
η	06	14.9	+	22	30	3.	1–3.9	Semi-re	egular	+233	M
ζ	07 (04.1	+	20	34	3.	7–4.1	Cepheio	b	10.15	F–G
DO	JBL	ES									
Star		R.A.		D	ec.		P.A.	Se	p.	Mags	
	h	m		۰	'		۰		"		
η	06	14.9	-	+22	30		266	1	.4	3v, 8.8	Binary, 470y
α	07	34.6	-	+31	53	J	AB 088	2	.5	1.9, 2.9	Binary 420y
						۱	AC 164	72	.5	8.8	
CLU	ST	ERS	A N	DN	IEBU	LA	E				
M	NG	С	1	R.A.		D	ec.	Mag.	Dim	nensions	Туре
			h	m		۰	'			'	
35	2168	3	06	08.9		+24	20	5		28	Open cluster
	2392		07	29.2		+20	55	10	13′	" × 44″	Planetary nebula (Eskimo
											Nebula)

Auriga, Lynx

Auriga, the Charioteer, is a brilliant northern constellation, led by Capella. In mythology it honours Erechthonius, son of Vulcan, the blacksmith of the gods; he became King of Athens, and invented the four-horse chariot.

Capella is the sixth brightest star in the entire sky, and is only 0.05 of a magnitude inferior to Vega. It and Vega are on opposite sides of the north celestial pole, so that when Capella is high up Vega is low down, and vice versa; from Britain, neither actually sets, and Capella is near the zenith or overhead point during evenings in winter. It can be seen from almost all inhabited countries, though it is lost from the extreme southern tip of New Zealand.

Capella is yellow, like the Sun, but is a yellow giant rather than a dwarf – or, rather, two giants, because it is a very close binary. One component is 90 times as luminous as the Sun, and the other 70 times; the distance between them is not much more than 100 million kilometres (60 million miles).

The distance from us is 42 light-years. The second star of Auriga, β (Menkarlina), is also a spectroscopic binary, and is actually an eclipsing system with a very small magnitude range. The components are more or less equal, and a mere 12 million kilometres (7.5 million miles) apart; both are of type A.

Of course, the most intriguing objects in Auriga are the two eclipsing binaries ε and ζ , which have been described earlier. It is sheer chance that they lie side by side, because they are at very different distances – 520 light-years for ζ ; as much as 4600 light-years for ε . The third member of the trio of the Haedi or Kids, η Aurigae, is a useful comparison; the magnitude is 3.17.

It is worth keeping a close watch on ε , because even during long intervals between eclipses it seems to fluctuate slightly. The catalogues give its normal magnitude as 2.99, in which case it appears very slightly but perceptibly brighter than η . All three Kids are in the same low-power binocular field, and this is probably the best way to make estimates of ε ; ζ is much fainter, and the only really useful comparison star is v, of magnitude 3.97.

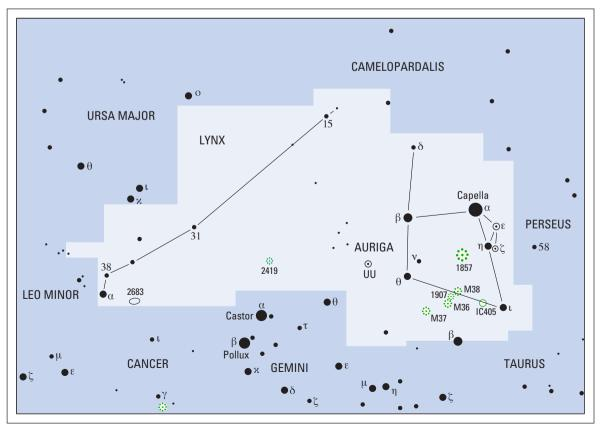
Of the other main stars of the Charioteer, t and the rather isolated δ , are reddish, with K-type spectra. θ is white, and has two companions; the closer pair makes up a slow binary system, while the more remote member of the group, of magnitude 10.6, merely lies in almost the same line of sight.

Auriga is crossed by the Milky Way, and there are several fine open clusters, of which three are in Messier's list. M36 and M38 were both discovered by Guillaume Legentil in 1749, and M37 by Messier himself in 1764; but no doubt all had been recorded earlier, because all are bright.

M36 is easy to resolve, and is 3700 light-years away. M37, at about the same distance, is in the same lowerpower field as θ , which is a very good way of identifying it; the brightest stars in the cluster form a rough trapezium. M38 is larger and looser, and rather less bright. It lies slightly away from the mid-point of a line joining θ to t, and within half a degree of it is a much smaller and dimmer cluster, NGC1907.

Note also the Flaming Star Nebula round the irregular variable AE Aurigae – one of the 'runaway stars' which seem to have been ejected from the Orion nebulosity (the others are 53 Arietis and μ Columbae). AE Aurigae illuminates the diffuse nebulosity, which is elusive telescopically though photographs show intricate structure. The distance is of the order of 1600 light-years.

Lynx is a very ill-defined and obscure northern constellation, created by Hevelius in 1790; it has no mythological associations, and it has been said that only a lynx-eyed observer can see anything there at all. In fact there is one brightish star, α (magnitude 3.13), which is decidedly isolated, and forms an equilateral triangle with Regulus



 Capella, the brightest star in Auriga - and the sixth brightest star in the entire sky - is near the zenith or overhead point during evenings in winter, as seen from the northern hemisphere; this is the position occupied by Vega during summer evenings. From Britain or the northern United States, Capella does not set, though at its lowest it skims the horizon. The Auriga quadrilateral is very easy to identify; a fifth bright star, Alnath, which seems logically to belong to the Auriga pattern, has been transferred to Taurus, and is now β Tauri instead of γ Aurigae.



Magnitudes

-1

and Pollux. It is of type M, and obviously red; its distance is 166 light-years, and it is 120 times as luminous as the Sun. None of the other stars in Lynx have been given Greek letters, though one of them, 31 Lyncis, has been dignified with a proper name: Alsciaukat.

The globular cluster NGC2419 (C25), about 7 degrees north of Castor, is faint and none too easy to identify. This is not because it is feeble – on the contrary it is exceptionally large, and must be around 400 light-years across – but because it is so far away.

The distance has been estimated at around 300,000 light-years, and though this may be rather too great it is clear that the cluster is at the very edge of the Milky Way system. It may even be escaping altogether, in which case it will become what is termed an intergalactic tramp. It is very rich, and, predictably, its leading stars are red and yellow giants.

We have little direct knowledge of the isolated star systems that lie between the galaxies. There is every reason to believe they exist, but since they will be so much less luminous than full-scale galaxies they will be far less easy to detect.

Indeed, galaxies of very low surface brightness may also be very elusive. Modern electronic techniques used with large telescopes may be able to track these isolated objects, but at the moment we do not know how many of them there are. At least it seems unlikely that NGC2419 will become the only intergalactic tramp.

▼ AE Aurigae is an irregular variable star within the constellation Auriga. This spectacular image was obtained by the 0.9-m (36-inch) telescope at the Kitt Peak National Observatory. AE Aurigae is the bright blue star in the centre of the image, and it is is surrounded by what is known as the Flaming Star Nebula. This false-colour image was created by combining images taken in three different wavelengths.

						Αl	JRI	GA		
3 R I (GHTES	т ст	A R S	;						
Vo.	Star		R.A.	•	0	Dec	• "	Mag	J. Spectrum	Proper name
3	α	h 05	m 16	s 41	+45	, 59	" 53	0.08	G8	Capella
34	β	05	59	32	+45	56	53 51	1.90	A2	Menkarlina
37	θ	05	59	43	+37	12	45	2.62	A0p	Werkarinia
	ĩ	04	56	59	+33	09	58	2.69	K3	Hassaleh
,	ε	05	01	58	+43	49	24	2.99	v F0	Almaaz
0	η	05	06	31	+41	14	04	3.17	B3	
Also a	bove mag	nitude 4	4.3: δ	(3.72), ζ	Sadatoni)	(3.75)	(max)			
/ A R	IABLE	s								
Star		. A .		Dec.		Rang		Туре	Period	Spectrum
	h	m			,	(mag			(d)	_
	05	02.0		+43 4		3.0-3.		Eclips	0	F
;	05	02.5		+41 0		3.7-4.		Eclips	0	K+B
JU	06	36.5		+38 2	/	5.1–6.	8	Semi-	reg. 234	N
	BLE									
Star		. A .		Dec.		Ρ.	A .	Sep.	Mags	
	h 05	m			, ,				0.074	
)	05	59.7		+37 1	చ	AB 3 AC 2		3.6 50.0	,	
						AC Z	.97	50.0	10.0	
	STERS			BULA		_				_
VI	C NGC		h h	. A. m		Dec.		Mag.	Dimensions	Туре
36	1960		05	36.1	+34	1 08		6.0	12	Open cluster
37	2099		05	52.4	+32			5.6	24	Open cluster
38	1912		05	28.7	+35	5 50		6.4	21	Open cluster
	1857		05	20.2	+39) 21		7.0	6	Open cluster
3	31 IC405		05	16.2	+34	16		var	30 imes19	Nebula: Flaming
										Star Nebula,
										round AE Auriga
						L	YN	Х		
BRIC	GHTES	т ст	A R							
No.	Star		R.A.		0	Dec	• "	Mag.	Spectrum	Proper name
40	a	h 09	m 21	s 03	+34	23	33	3.13	МО	
					1 (Alsciau			0.10		
	STERS									
	C NGC		R	. A .	1	Dec.		Mag.	Dimensions	Туре
			h	m		· ·			'	
2	25 2419 2683		07 08	38.2	+38			10.4	41	Globular cluster
			no	52.7	+33	3 25		9.7	9.3×2.5	Sc galaxy



Magnitudes

-1

0

1

2

3

4

5

Variable star • •

Galaxy

00

 $\phi \phi$

0 ()

**

Planetary nebula

Gaseous nebula

Globular cluster @ 🕀

Open cluster

Carina, Vela, Pyxis, Antlia, Pictor,

arina, the Keel. We now come to the main constellations of the southern sky, most of which are inaccessible from the latitudes of Britain, Europe or most of the mainland United States. The brightest part of the old Argo is the Keel, which contains Canopus, the second brightest star in the sky. It looks half a magnitude fainter than Sirius, but this is only because it is so much more remote. It is 15,000 times as luminous as the Sun, and therefore well over 500 times as luminous as Sirius. The spectral type is F, and this means that in theory it should look slightly yellowish, but to most observers it appears pure white. Its declination is 53 degrees S. Over parts of Australia and South Africa it sets briefly, but it is circumpolar from Sydney, Cape Town and the whole of New Zealand.

The second brightest star in the Keel is β or Miaplacidus, of type A and 85 times as luminous as the Sun. ε and ι Carinae, together with \varkappa and δ Velorum, make up the False Cross, which is of much the same shape as the Southern Cross and is often confused with it, even though it is larger and not so brilliant. As with the Southern Cross, three of its stars are hot and bluishwhite while the fourth - in this case ε Carinae - is red: ε is of type K, 530 light-years from us and 6000 Sunpower. t Carinae is of type F, very luminous (6800 times more so than the Sun) and over 800 light-years away. Its proper name is Tureis, but it has also been called Aspidske.

ZZ Carinae is a bright Cepheid, and R Carinae is one of the brightest of all Mira stars, rising to magnitude 3.9 at some maxima. However, the most interesting variable is n, which has been described earlier. For a while during the 19th century it outshone even Canopus; today it is just below naked-eye visibility, but it may brighten again at any time. The associated nebula can be seen with the naked eye; it contains a famous dark mass nicknamed the Keyhole. Telescopically, η looks quite unlike a normal star, and its orange hue is very pronounced. In the future -

perhaps tomorrow, perhaps not for a million years - it will explode as a supernova, and it will then provide us with a truly magnificent spectacle.

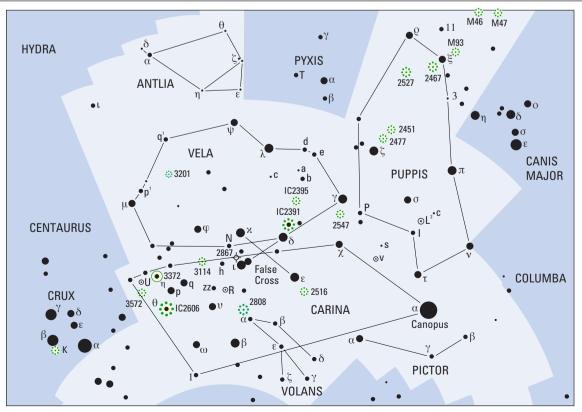
The cluster IC2602 (C102), round θ Carinae, is very fine; it forms a triangle with β and ι . Also imposing is NGC 2516, which lies in line with δ Velorum and ϵ Carinae in the False Cross; NGC2867, between t Carinae and \varkappa Velorum, is a planetary nebula which is just within binocular range. The whole of Carina is very rich, and there are a great many spectacular star fields.

Vela, the Sails of Argo, are also full of interest, though less striking than the Keel. The brightest star is γ (Regor), which is a Wolf-Rayet star of spectral type W, and is very hot and unstable. It is a fine, easy double, and there are three fainter companions nearby. δ Velorum, in the False Cross, has a fifth-magnitude companion which is visible in a very small telescope, and in the same binocular field lies the open cluster NGC2391 (C85), round the 3.6-magnitude star o Velorum. In a low-power telescope, or even in binoculars, the cluster has a vaguely cruciform appearance. Another naked-eye cluster is NGC2547, near Regor. **Pyxis** (originally Pyxis Nautica, the Mariner's Compass).

A small constellation north of Vela. The only object of immediate interest is the recurrent nova T Pyxidis, which is normally of about the 14th magnitude, but has flared up to near naked-eye visibility on several occasions. It makes a triangle with α and γ , but in its usual state it is not at all easy to identify.

Antlia, originally Antlia Pneumatica, was added to the sky by Lacaille in 1752, and seems to be one of the totally unnecessary constellations. It adjoins Vela and Pyxis, and is entirely unremarkable.

Pictor (originally Equuleus Pictoris, the Painter's Easel) is another of Lacaille's constellations. It lies near Canopus; there are no bright stars, but β – which has no individual name - has become famous because of the associated cloud of cool material which may be planet-forming. It is



This region is well south of the equator, and most of it is invisible from Britain or the northern United States, though part of Puppis can be seen. From southern countries such as Australia. Canopus – the second brightest star in the sky is near the zenith during evenings around February; it rises from Alexandria, but not from Athens - an early proof that the Earth is not flat. Carina, Vela and Puppis were once combined as Argo Navis, the Ship Argo; another section formed when Argo was dismembered was Malus (the Mast), part of which survives as Pyxis. The whole region, particularly Carina, is very rich.



Volans, Puppis

78 light-years away, and also 78 times as luminous as the Sun. In 1925 a bright nova, RR Pictoris, flared up in the Painter, and remained fairly prominent for some time before fading back to obscurity.

Volans (originally Piscis Volans, the Flying Fish). A small constellation which, rather confusingly, intrudes into Carina between Canopus and Miaplacidus. It contains little of interest, though γ is a wide, easy double.

Puppis. The Argo's poop, part of which is sufficiently far north to rise in British latitudes though the brightest star, ζ , cannot do so. ζ is a very hot 0-type star, 63,000 times as luminous as the Sun and therefore the equal of Rigel in Orion; it is 2400 light-years away. L² is a semi-

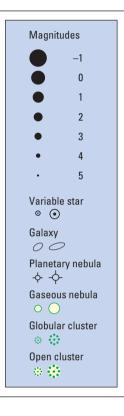
regular variable with a range of magnitude from 3.4 to just below 6; V Puppis is of the β Lyrae type, with a range of about half a magnitude.

There are only three Messier objects in Puppis, because the rest of the constellation never rises over France, where Messier spent all his life. All three are open clusters. M46 and M47 are neighbours, more or less in line with β Canis Majoris and Sirius. M93, in the binocular field with ξ Puppis, is fairly bright and condensed. Admiral Smyth, the well-known last-century amateur astronomer, commented that the arrangement of the brighter stars in M93 reminded him of a starfish. The distance is 3600 light-years.

			CARI	NA			CLUS	TERS	AND NE	BULAE	(cont.)		
BRIG	HTEST	STARS						NGC	R.A.	I	Dec.	Mag.	Dimensions	Туре
Star	R.A. h m	s	Dec.	Mag.	Spectrum	Proper name	IC	2395	h r 08 41.			4.6	8	Open cluster
α	06 23	57 — 5	2 41 44	-0.72	F0	Canopus		2547	08 10.			4.7	20	Open cluster
β	09 13	12 -6		1.68	A0	Miaplacidus	79	3201	10 17.	6 -4	6 25	6.7	18	Globular
ε	08 22	31 -5	9 30 34	1.86	К0	Avior								cluster
ι	09 17	05 -5	9 16 31	2.25	F0	Tureis		_	_	_		~		
θ	10 42	57 -6	4 23 39	2.76	B0						P Y X I S	2		
υ	09 47	06 -6	5 04 18	2.97	A0								0.00	
1(ZZ)	09 45	15 -6	2 30 28	3.3 (ma	x.) G0					3h 43m 35s.5		3° 11′ 11″,	, mag. 3.68.	
6	10 32	01 -6	1 41 07	3.32	B3		Also ab	ove magni	tude 43: β (3	3.97), γ (4.01))			
ω	10 13	44 -7	0 02 16	3.32	B7		VARI	ABLE						
W	10 17	05 -6		3.40	K5		Star	R.A.	Dec	. Ran	nae	Туре	Period	Spectrum
q	09 10	58 -5		3.44	B0			h m		′ (ma	-		(d)	•
х	07 56	47 -5	2 58 56	3.47	B2		Т	09 04.7	-32			ecurrent n		
Also abo	ove magnit	ude 4.3: u (3.	78), c (3.84), R (3	.9 max.), x (3	.91), 1 (4.00), h ((4.08).				A	NTLI	A		
	ABLES													
Star	R.A.	Dec.	(mage)	Туре	Period	Spectrum	fhe on	y star brig	hter than m	agnitude 4.3	is α: R.A.	10h 27m	09s, dec31° (J4' 14", mag. 4.
n	h m 10 45.1	-59 41	(mags) 0.87.9	Irregular	(d)	Pec				Р	ICTO	R		
η ZZ	10 45.1 09 45.2	-62 30		Cepheid	35.5	F-K					1010	~		
R	09 45.2	-62 47		Mira	309	M	BRIG	HTEST	STARS					
U	10 57.8	-59 44		Cepheid	38.8	F-G	Star	R.A		Dec.		Mag.	Spectrum	Proper nam
		50 11		priora		-			s	0 / //		,		
D O U B Star	R.A.		Dec.	P.A.	Sep.	Mags	α	06 48		61 56 2	29	3.27	A5	-
υ	h i 09 47	m .1 −€	。 , 5 04	。 127	" 5.0	3.1, 6.1							e star now know	wn to be
					0.0		associa	ted with a	disk of mate	erial which m	nay be pla	inet-formi	ng.	
M C		ND NEB R.A.	Dec.	Mag	Dimensions	Туре				V	OLAN	۹S		
		h m	• /		'									
102	IC2602	10 43.2	-64 24	2	50	Open cluster,	The bri	ghtest star	is γ: R.A. 07	'h 08m 42s.3	, dec70	0° 29′ 50″,	combined mag	nitude 3.6.
						round θ	Also ab	ove magni	tude 4.3: β (3.77), ς (3.95	5), δ (3.98)	, α (4.00).		
96		07 58.3	-60 52	3.8	30	Open cluster	DOU	RIEC						
	3114	10 02.7	-60 07	4.2	35	Open cluster					DA	Sor	Mons	
	3572	11 10.4	-60 14	6.6	7	Open cluster	Star	R.A. h m	Dec	. ,	P.A.	Sep.	Mags	
						Olaha Isa		h m	•					
	2808	09 12.0	-64 52	6.3	14	Globular				00	000	10.0	40.50	
					14	cluster	γ	07 08.8	-70	30	300	13.6	4.0, 5.9	
92	3372	10 43.8	-59 52	6		cluster Nebula, round η	γ						4.0, 5.9	_
92					14	cluster Nebula, round η Planetary	γ				300 UPPI		4.0, 5.9	
92	3372	10 43.8	-59 52 -58 19	6 9.7		cluster Nebula, round η	BRIG	07 08.8 HTEST	-70 STARS	Р		S	-	
92	3372	10 43.8	-59 52	6 9.7		cluster Nebula, round η Planetary		07 08.8 HTEST R.A	-70 STARS				4.0, 5.9 Spectrum	Proper nam
-	3372 2867	10 43.8 09 21.4	-59 52 -58 19	6 9.7		cluster Nebula, round η Planetary	BRIG Star	07 08.8 HTEST R.A h m	-70 STARS s	Р . Dec. ° '	UPPI	S Mag.	Spectrum	-
BRIGI	3372 2867 HTEST	10 43.8 09 21.4	-59 52 -58 19 V E L	6 9.7	11″	cluster Nebula, round η Planetary nebula	BRIG Star	07 08.8 HTEST R.A h m 08 03	-70 STARS	Р -40 00	UPPI "	S Mag. 2.25	Spectrum 05.8	Proper nam Suhail Hadar
BRIGI	3372 2867 H T E S T R.A.	10 43.8 09 21.4	-59 52 -58 19	6 9.7		cluster Nebula, round η Planetary	BRIG Star ζ π	07 08.8 HTEST R.A h m 08 03 07 17	-70 STARS	Dec. , , -40 00 - -37 05 !	UPPI	S Mag. 2.25 2.70	Spectrum O5.8 K5	Suhail Hadar
BRIGI	3372 2867 HTEST R.A. hm	10 43.8 09 21.4 STARS s	-59 52 -58 19 V E L	6 9.7 . A Mag.	11" Spectrum	cluster Nebula, round η Planetary nebula	BRIG Star ζ π Q	07 08.8 HTEST R.A h m 08 03 07 17 08 07	-70 STARS	P Dec. -40 00 - -37 05 9 -24 18 -	" U P P I " 12 51 15	S Mag. 2.25 2.70 2.81	Spectrum 05.8 K5 F6	-
BRIGI Star γ	3372 2867 HTEST R.A. h m 08 09	10 43.8 09 21.4 S T A R S ^S 32 -4	-59 52 -58 19 VEL Dec. 7 20 12	6 9.7 . A Mag. 1.78	11" Spectrum WC7	cluster Nebula, round η Planetary nebula Proper name Regor	BRIG Star ξ π Q τ	07 08.8 HTEST R.A h m 08 03 07 17 08 07 06 49	-70 STARS 35 - 09 - 33 - 56 -	P Dec. , , -40 00 - -37 05 - -24 18 - -50 36 -	" U P P I " 12 51 15 53	S Mag. 2.25 2.70 2.81 2.93	Spectrum 05.8 K5 F6 K0	Suhail Hadar
BRIG Star γ δ	3372 2867 H T E S T R.A. h m 08 09 08 44	10 43.8 09 21.4 S T A R S 32 -4 42 -5	-59 52 -58 19 VEL Dec. 7 20 12 4 42 30	6 9.7 . A Mag. 1.78 1.96	11" Spectrum WC7 A0	cluster Nebula, round η Planetary nebula Proper name Regor Koo She	BRIG Star ξ π Q τ υ	07 08.8 HTEST R.A h m 08 03 07 17 08 07 06 49 06 37	-70 STARS 35- 09- 33- 56- 45-	Pec. -40 00 - -37 05 ! -24 18 - -50 36 ! -43 11 4	" " " " " " " " " " " " " " " " " " "	S Mag. 2.25 2.70 2.81 2.93 3.17	Spectrum 05.8 K5 F6 K0 B8	Suhail Hadar
BRIG Star γ δ λ	3372 2867 H T E S T R.A. h m 08 09 08 44 09 08	10 43.8 09 21.4 S T A R S 32 -4 42 -5 00 -4	-59 52 -58 19 VEL Dec. 7 20 12 4 42 30 3 25 57	6 9.7 . A Mag. 1.78 1.96 2.21	11" Spectrum WC7 A0 K5	cluster Nebula, round η Planetary nebula Proper name Regor Koo She Al Suhail al Wazn	<mark>BRIG</mark> Star ξ π Ω τ υ σ	07 08.8 HTEST R.A h m 08 03 07 17 08 07 08 07 06 49 06 37 07 29	-70 STARS 35 - 09 - 33 - 56 - 45 - 14 -	Pec. -40 00 - -37 05 ! -24 18 - -50 36 ! -43 11 4 -43 18 0	" " 12 51 15 53 45 05	S Mag. 2.25 2.70 2.81 2.93 3.17 3.25	Spectrum O5.8 K5 F6 K0 B8 K5	Suhail Hadar Turais
BRIG Star γ δ λ χ	3372 2867 HTEST R.A. h m 08 09 08 44 09 08 09 22	10 43.8 09 21.4 S T A R S 32 -4 42 -5 00 -4 07 -5	-59 52 -58 19 VEL Dec. 7 20 12 4 42 30 3 25 57 5 00 38	6 9.7 . A Mag. 1.78 1.96 2.21 2.50	11" Spectrum WC7 A0 K5 B2	cluster Nebula, round η Planetary nebula Proper name Regor Koo She	B R I G Star ζ π Q τ υ σ ε	07 08.8 HTEST R.A h m 08 03 07 17 08 07 06 49 06 37 07 29 07 49	70 STARS 35 09 33 56 45 14 18	P -40 00 - -37 05 ! -24 18 - -50 36 ! -43 11 4 -43 18 (-24 51 3	" UPPI "12 51 15 53 45 05 35	S Mag. 2.25 2.70 2.81 2.93 3.17 3.25 3.34	Spectrum 05.8 K5 F6 K0 B8 K5 G3	Suhail Hadar
BRIG Star γ δ λ χ μ	3372 2867 H T E S T R.A. h m 08 09 08 44 09 08	10 43.8 09 21.4 S T A R S 32 -4 42 -5 00 -4	-59 52 -58 19 VEL 0 Dec. 7 20 12 4 42 30 3 25 57 5 00 38 9 25 12	6 9.7 . A Mag. 1.78 1.96 2.21	11" Spectrum WC7 A0 K5	cluster Nebula, round η Planetary nebula Proper name Regor Koo She Al Suhail al Wazn	<mark>BRIG</mark> Star ξ π Ω τ υ σ	07 08.8 HTEST R.A h m 08 03 07 17 08 07 08 07 06 49 06 37 07 29	70 STARS 35 - 09 - 33 - 56 - 45 - 14 - 18 -	P -40 00 - -37 05 9 -24 18 - -50 36 9 -43 11 4 -43 18 0 -24 51 3	" UPPI "12 51 15 53 45 05 35	S Mag. 2.25 2.70 2.81 2.93 3.17 3.25	Spectrum O5.8 K5 F6 K0 B8 K5	Suhail Hadar Turais
BRIGI Star γ δ λ λ χ μ Ν	3372 2867 HTEST R.A. h m 08 09 08 44 09 08 09 02 10 46 09 31	10 43.8 09 21.4 S T A R S ^S 32 -4 42 -5 00 -4 07 -5 46 -4 13 -5	-59 52 -58 19 VEL Dec. 7 20 12 4 42 30 3 25 57 5 00 38 9 25 12 7 02 04	6 9.7 Mag. 1.78 1.96 2.21 2.50 2.69 3.13	11" Spectrum WC7 A0 K5 B2 G5 K5	cluster Nebula, round η Planetary nebula Proper name Regor Koo She Al Suhail al Wazn Markeb	B R I G Star ζ π Q τ υ σ ξ ξ	07 08.8 H T E S T R.A h m 08 03 07 17 06 49 06 37 07 29 07 29 07 49 07 13	-70 S T A R S 35 - 09 33 - 56 - 45 - 14 - 18 - 13 -	P -40 00 - -37 05 9 -24 18 - -50 36 9 -43 11 4 -43 18 (-24 51 2 -45 10 9	" U P P I 12 51 15 53 45 05 335 59 3	S Mag. 2.25 2.70 2.81 2.93 3.17 3.25 3.34 3.4 (max)	Spectrum 05.8 K5 F6 K0 B8 K5 G3	Suhail Hadar Turais Asmidiske
BRIG Star γ δ λ χ μ Ν Also abo	3372 2867 HTEST R.A. h m 08 09 08 44 09 08 09 02 10 46 09 31 over magnit	10 43.8 09 21.4 S T A R S 32 -4 42 -5 00 -4 07 -5 46 -4 13 -5 ude 4.3: φ (3.	-59 52 -58 19 V E L Dec. 7 20 12 4 42 30 3 25 57 5 00 38 9 25 12	6 9.7 Mag. 1.78 1.96 2.21 2.50 2.69 3.13	11" Spectrum WC7 A0 K5 B2 G5 K5	cluster Nebula, round η Planetary nebula Proper name Regor Koo She Al Suhail al Wazn Markeb	BRIG Star ζ π Q τ τ υ σ ε ξ Also ab	07 08.8 H T E S T R.A h m 08 03 07 17 06 49 06 37 07 29 07 29 07 49 07 13	-70 S T A R S 35 - 09 33 - 56 - 45 - 14 - 18 - 13 -	P -40 00 - -37 05 9 -24 18 - -50 36 9 -43 11 4 -43 18 (-24 51 2 -45 10 9	" U P P I 12 51 15 53 45 05 335 59 3	S Mag. 2.25 2.70 2.81 2.93 3.17 3.25 3.34 3.4 (max)	Spectrum 05.8 K5 F6 K0 B8 K5 G3 M5	Suhail Hadar Turais Asmidiske
B R I G I Star γ δ λ χ μ Ν Also abc a (3.91),	3372 2867 HTEST R.A. h m 08 09 08 44 09 08 09 02 10 46 09 31 ove magnit 4 (4.14), x	10 43.8 09 21.4 S T A R S 32 -4 42 -5 00 -4 07 -5 46 -4 13 -5 ude 4.3: φ (3.	-59 52 -58 19 VEL Dec. 7 20 12 4 42 30 3 25 57 5 00 38 9 25 12 7 02 04	6 9.7 Mag. 1.78 1.96 2.21 2.50 2.69 3.13	11" Spectrum WC7 A0 K5 B2 G5 K5	cluster Nebula, round η Planetary nebula Proper name Regor Koo She Al Suhail al Wazn Markeb	BRIG Star ζ π Q τ τ υ σ ε ξ Also ab	07 08.8 H T E S T R.A h m 08 03 07 17 08 07 06 49 06 37 07 49 07 29 07 49 07 13 ove magni	-70 S T A R S 35 - 09 33 - 56 - 45 - 14 - 18 - 13 -	P -40 00 - -37 05 9 -24 18 - -50 36 9 -43 11 4 -43 18 (0 -24 51 2 -45 10 9 3.59), s (3.73	" " " " " " " " " " " " " " " " " " "	S Mag. 2.25 2.70 2.81 2.93 3.17 3.25 3.34 3.4 (max)	Spectrum 05.8 K5 F6 K0 B8 K5 G3 M5	Suhail Hadar Turais Asmidiske
B R I G I Star γ δ λ χ μ Ν Also abo a (3.91), D O U B	3372 2867 HTEST R.A. h m 08 09 08 44 09 08 09 22 10 46 09 31 04 60 9 31 byte magnit 4 (4.14), x SLES	$\begin{array}{cccc} 10 & 43.8 \\ 09 & 21.4 \\ \end{array}$ S T A R S $\begin{array}{c} s \\ 32 & -4 \\ 42 & -5 \\ 00 & -4 \\ 42 & -5 \\ 00 & -4 \\ 13 & -5 \\ 13 & -5 \\ 00 & -4 \\ 13 & -5 \\ 00 & -4 \\ 13 & -5 \\ 00 & -4 \\ 13 & -5 \\ 00 & -4 \\ 13 & -5 \\ 00 & -4 \\ 13 & -5 \\ 00 & -4 \\ 07 & -5 \\ 00 & -4 \\ 07 & -5 \\ 00 & -4 \\ 07 & -5 \\ 00 & -4 \\ 07 & -5 \\ 00 & -4 \\ 07 & -5 \\ 00 & -4 \\ 07 & -5 \\ 00 & -4 \\ 07 & -5 \\ 00 & -4 \\ 07 & -5 \\ 00 & -4 \\ 07 & -5 \\ 00 & -4 \\ 07 & -5 \\ 00 & -4 \\ 07 & -5 \\ 00 & -4 \\ 07 & -5 \\ 00 & -4 \\ 07 & -5 \\ 00 & -4 \\ 07 & -5 \\ 00 & -4 \\ 07 & -5 \\ 00 & -4 \\ 07 & -5 \\ 00 & -4 \\ 07 & -5 \\ 00 & -4 \\ 07 & -5 \\ 00 & -4 \\ 07 & -5 \\ 00 & -4 \\ 07 & -5 \\ 00 & -4 \\ 07 & -5 \\ 00 & -4 \\ 07 & -5 \\ 00 & -4 \\ 07 & -5 \\ 00 & -4 \\ 07 & -5 \\ 00 & -4 \\ 07 & -5 \\ 00 & -4 \\ 07 & -5 \\ 00 & -4 \\ 07 & -5 \\ 00 & -4 \\ 07 & -5 \\ 00 & -4 \\ 07 & -5 \\ 00 & -4 \\ 07 & -5 \\ 00 & -4 \\ 07 & -5 \\ 00 & -4 \\ 07 & -5 \\ 00 & -4 \\ 07 & -5 \\ 00 & -4 \\ 07 & -5 \\ 00 & -4 \\ 07 & -5 \\ 00 & -4 \\ 07 & -5 \\ 00 & -4 \\ 07 & -5 \\ 00 & -4 \\ 00 & -4 \\ 00 & -4 \\ 00 & -4 \\ 00 & -4 \\ 00 & -4 \\ 00 & -4 \\ 00 & -4 \\ 00 & -4 \\ 00 & -5 \\ 00 & -4 \\ 00 & -4 \\ 00 & -4 \\ 00 & -4 \\ 00 & -4 \\ 00 & -4 \\ 00 & -4 \\ 00 & -4 \\ 00 & -4 \\ 00 & -4 \\ 00 & -4 \\ 00 & -4 \\ 00 & -4 \\ 00 & -4 \\ 00 & -4 \\ 00 & -4 \\ 00 & -4 \\ 00 & -4 \\ 00 & -4 \\ 00 & -4 \\ 00 & -4 \\ 00 & -4 \\ 00 & -4 \\ 00 & -4 \\ 00 & -4 \\ 00 & -4 \\ 00 & -4 \\ 00 & -4 \\ 00 & -4 \\ 00 & -4 \\ 00 & -4 \\ 00 & -4 \\ 00 & -4 \\ 00 & -4 \\ 00 & -4 \\ 00 & -4 \\ 00 & -4 \\ 00 & -4 \\ 00 & -4 \\ 00 & -4 \\ 00 & -4 \\ 00 & -4 \\ 00 & -4 \\ 00 & -4 \\ 00 & -4 \\ 00 & -4 \\ 00 & -4 \\ 00 & -4 \\ 00 & -4 \\ 00 & -4 \\ 00 & -4 \\ 00 & -4 \\ 00 & -4 \\ 00 & -4 \\ 00 & -4 \\ 00 & -4 \\ 00 & -4 \\ 00 & -4 \\ 00 & -4 \\ 00 & -4 \\ 00 & -4 \\ 00 & -4 \\ 00 & -4 \\ 00 & -4 \\ 00 & -4 \\ 00 & -4 \\ 00 & -4 \\ 00 & -4 \\ 00 & -4 \\ 00 & -4 \\ 00 & -4 \\ 00 & -4 \\ 00 & -4 \\ 00 & -4 \\ 00 & -4 \\ 00 & -4 \\ 00 & -4 \\ 00 & -4 \\ 00 & -4 \\ 00 & -4 \\ 00 & -4 \\ 00 & -4 \\ 00 & -4 \\ 00 & -4 \\ 00 & -4 \\ 00 & -4 \\ 00 & -4 \\ 00 & -4 \\ 00 & -4 \\ 00 & -4 \\ 00 & -4 \\ 00 & -4 \\ 00 & -4 \\ 00 & -4 \\ 00 & -4 \\ 00 & -4 \\ 00 & -4 \\ 00 & -4$	-59 52 -58 19 V E L Φ ec. 4 42 30 3 25 57 5 00 38 9 25 12 7 02 04 54), ψ (3.60), o (3	6 9.7 Mag. 1.78 1.96 2.21 2.50 2.69 3.13 3.62), c (3.75)	11" Spectrum WC7 A0 K5 B2 G5 K5 , p (3.84),b (3.84	cluster Nebula, round η Planetary nebula Proper name Regor Koo She Al Suhail al Wazn Markeb	BRIG Star ζ π ξ τ υ σ ε ξ Δlso ab	07 08.8 H T E S T R.A h m 08 03 07 17 06 49 06 37 07 29 07 49 07 13 over magni A B L E S	-70 S T A R S 35 - 09 - 33 - 56 - 45 - 14 - 18 - 13 - 13 - 14 - 13 - 14 - 13 - Dec	P -40 00 - -37 05 9 -24 18 - -50 36 9 -43 11 4 -43 18 (0 -24 51 2 -45 10 9 3.59), s (3.73	" " 12 51 15 53 45 55 35 559 3 3), α (3.82) 139	S Mag. 2.25 2.70 2.81 2.93 3.17 3.25 3.34 3.4 (max) , 3 (3.96),	Spectrum O5.8 K5 F6 K0 B8 K5 G3 M5 P (4.11), 11 (4.2	Suhail Hadar Turais Asmidiske 0).
B R I G I Star γ δ λ χ μ Ν Also abo a (3.91), D O U B	3372 2867 HTEST R.A. h m 08 09 08 44 09 08 09 22 10 46 09 31 0 46 (4.14), x 5LES R.A.	10 43.8 09 21.4 STARS S2 -4 42 -5 00 -4 07 -5 46 -4 13 -5 ude 4.3: φ (3. (4.28). Dec.	-59 52 -58 19 VEL Dec. 7 20 12 4 42 30 3 25 57 5 00 38 9 25 12 7 02 04	6 9.7 Mag. 1.78 1.96 2.21 2.50 2.69 3.13	11" Spectrum WC7 A0 K5 B2 G5 K5	cluster Nebula, round η Planetary nebula Proper name Regor Koo She Al Suhail al Wazn Markeb	BRIG Star ζ π ξ τ υ σ ε ξ Δlso ab	07 08.8 H T E S T R.A h m 08 03 07 17 08 07 06 49 06 37 07 29 07 49 07 13 ove magni A B L E S R.A.	-70 STARS 35 - 09 - 33 - 56 - 45 - 14 - 18 - 13 - tude 4.3: c (Decc °	P -40 00 - -37 05 9 -24 18 - -50 36 9 -43 11 4 -43 18 (-24 51 3 -45 10 9 3.59), s (3.73 -45 10 9 3.59), s (3.73)	" 12 51 15 53 45 05 35 59 3 (3.82) nge ggs)	S Mag. 2.25 2.70 2.81 2.93 3.17 3.25 3.34 3.4 (max) , 3 (3.96),	Spectrum O5.8 K5 F6 K0 B8 K5 G3 M5 P (4.11), 11 (4.2 Period	Suhail Hadar Turais Asmidiske 0).
BRIGI Star γ δ λ χ μ N Also abc a (3.91), D O U B Star	3372 2867 HTEST R.A. h m 08 44 09 08 44 09 08 09 22 10 46 09 31 ove magnit 4 (4.14), x SLES R.A. h m	10 43.8 09 21.4 STARS STARS 32 -4 42 -5 00 -4 07 -5 46 -4 13 -5 ude 4.3: φ (3. (4.28).	-59 52 -58 19 VEL Dec. 7 20 12 4 42 30 3 25 57 5 00 38 9 25 12 7 02 04 54), ψ (3.60), ο (3 P.A.	6 9.7 Mag. 1.78 1.96 2.21 2.50 2.69 3.13 3.62), c (3.75) Sep. "	11" Spectrum WC7 A0 K5 B2 G5 K5 . p (3.84),b (3.84 Mags	cluster Nebula, round η Planetary nebula Proper name Regor Koo She Al Suhail al Wazn Markeb	BRIG Star	07 08.8 H T E S T R.A h m 08 03 07 17 08 07 06 49 06 37 07 29 07 49 07 13 over magni A B L E S R.A. h m	-70 S T A R S 35 - 33 - 33 - 56 - 45 - 14 - 18 - 13 - 13 - tude 4.3: c (Dec -44 - -44 -	P -40 00 - -7 05 ! -24 18 - -50 36 ! -43 18 (-43 18 (-24 51 2 -45 10 ! 3.59), s (3.73 . Rar , (ma 39 3.4-	 " " 12 51 15 53 45 05 35 59 38), α (3.82) nge ngs 6.2 S 	S Mag. 2.25 2.70 2.81 2.93 3.17 3.25 3.34 3.4 (max) , 3 (3.96), Type	Spectrum O5.8 K5 F6 K0 B8 K5 G3 M5 P (4.11), 11 (4.2 Period (d)	Suhail Hadar Turais Asmidiske 0). Spectrum
BRIGI Star γ δ λ μ N Also abo a (3.91), DOUB Star δ	3372 2867 HTEST R.A. h m 08 09 08 44 09 08 09 02 10 46 09 31 ove magnit 4 (4.14), x SLES R.A. h m 08 44.7	$\begin{array}{cccccccccccccccccccccccccccccccccccc$	-59 52 -58 19 VEL Dec. 7 20 12 4 42 30 3 25 57 5 00 38 9 25 12 7 02 04 54), ψ (3.60), ο (3 P.A. ° 153	6 9.7 . A Mag. 1.78 1.96 2.21 2.50 2.69 3.13 .62), c (3.75) Sep. " 2.6	11" Spectrum WC7 A0 K5 B2 G5 K5 , p (3.84),b (3.84 Mags 2.1, 5.1	cluster Nebula, round η Planetary nebula Proper name Regor Koo She Al Suhail al Wazn Markeb), q (3.85),	BRIG Star ² ^π ² ² ³ ⁴ ³ ⁴ ⁴ ⁵ ⁴ ⁵ ⁴ ⁴ ⁵ ⁴ ⁵ ⁴ ⁵ ⁷ ⁸ ⁸ ⁸ ⁹ ⁷ ⁹ ⁹ ⁷ ⁹ ⁹ ⁷ ⁹ ⁹ ⁷ ⁹ ⁹ ⁷ ⁹ ⁹ ¹⁰ ⁹ ¹⁰ ¹⁰ ¹⁰ ¹⁰ ¹⁰ ¹⁰ ¹⁰ ¹⁰ ¹⁰ ¹⁰ ¹⁰ ¹⁰ ¹⁰ ¹⁰ ¹⁰ ¹⁰ ¹⁰ ¹⁰ ¹⁰ ¹⁰ ¹⁰ ¹⁰ ¹⁰ ¹⁰ ¹⁰ ¹⁰ ¹⁰ ¹⁰ ¹⁰ ¹⁰ ¹⁰ ¹⁰ ¹⁰ ¹⁰ ¹⁰ ¹⁰ ¹⁰ ¹⁰ ¹⁰ ¹⁰ ¹⁰ ¹⁰ ¹⁰ ¹⁰ ¹⁰ ¹⁰ ¹⁰ ¹⁰ ¹⁰ ¹⁰ ¹⁰ ¹⁰ ¹⁰ ¹⁰ ¹⁰ ¹⁰ ¹⁰ ¹⁰ ¹⁰ ¹⁰ ¹⁰ ¹⁰ ¹⁰ ¹⁰ ¹⁰ ¹⁰ ¹⁰ ¹⁰ ¹⁰ ¹⁰ ¹⁰ ¹⁰ ¹⁰ ¹⁰ ¹⁰ ¹⁰ ¹⁰ ¹⁰ ¹⁰ ¹⁰ ¹⁰ ¹⁰ ¹⁰ ¹⁰ ¹⁰ ¹⁰ ¹⁰ ¹⁰ ¹⁰ ¹⁰ ¹⁰ ¹⁰ ¹⁰ ¹⁰ ¹⁰ ¹⁰ ¹⁰ ¹⁰ ¹⁰ ¹⁰ ¹⁰ ¹⁰ ¹⁰ ¹⁰ ¹⁰ ¹⁰ ¹⁰ ¹⁰ ¹⁰ ¹⁰ ¹⁰ ¹⁰ ¹⁰ ¹⁰ ¹⁰ ¹⁰ ¹⁰ ¹⁰ ¹⁰ ¹⁰ ¹⁰ ¹⁰ ¹⁰ ¹⁰ ¹⁰ ¹⁰ ¹⁰ ¹⁰ ¹⁰ ¹⁰ ¹⁰ ¹⁰ ¹⁰ ¹⁰ ¹⁰ ¹⁰ ¹⁰ ¹⁰ ¹⁰ ¹⁰ ¹⁰ ¹⁰ ¹⁰ ¹⁰ ¹⁰ ¹⁰ ¹⁰ ¹⁰ ¹⁰ ¹⁰ ¹⁰ ¹⁰ ¹⁰ ¹⁰ ¹⁰ ¹⁰ ¹⁰ ¹⁰ ¹⁰ ¹⁰ ¹⁰ ¹⁰ ¹⁰ ¹⁰ ¹⁰ ¹⁰ ¹⁰ ¹⁰ ¹⁰ ¹⁰ ¹⁰ ¹⁰ ¹⁰ ¹⁰ ¹⁰ ¹⁰ ¹⁰ ¹⁰ ¹⁰ ¹⁰ ¹⁰ ¹⁰ ¹⁰ ¹⁰ ¹⁰ ¹⁰ ¹⁰ ¹⁰ ¹⁰ ¹⁰ ¹⁰ ¹⁰ ¹⁰ ¹⁰ ¹⁰ ¹⁰ ¹⁰ ¹⁰ ¹⁰ ¹⁰ ¹⁰ ¹⁰ ¹⁰ ¹⁰ ¹⁰ ¹⁰ ¹⁰ ¹⁰ ¹⁰ ¹⁰ ¹⁰ ¹⁰ ¹⁰ ¹⁰ ¹⁰ ¹⁰ ¹⁰ ¹⁰ ¹⁰ ¹⁰ ¹⁰ ¹⁰ ¹⁰ ¹⁰ ¹⁰ ¹⁰ ¹⁰ ¹⁰ ¹⁰ ¹⁰ ¹⁰ ¹⁰ ¹⁰ ¹⁰ ¹⁰ ¹⁰ ¹⁰ ¹⁰ ¹⁰ ¹⁰ ¹⁰ ¹⁰ ¹⁰ ¹⁰ ¹⁰ ¹⁰ ¹⁰ ¹⁰ ¹⁰ ¹⁰ ¹⁰ ¹⁰ ¹⁰ ¹⁰ ¹⁰ ¹⁰ ¹⁰ ¹⁰ ¹⁰ ¹⁰ ¹⁰ ¹⁰ ¹⁰ ¹⁰ ¹⁰ ¹⁰ ¹⁰ ¹⁰ ¹⁰ ¹⁰ ¹⁰ ¹⁰ ¹⁰ ¹⁰ ¹⁰ ¹⁰ ¹⁰ ¹⁰ ¹⁰ ¹⁰ ¹⁰ ¹⁰ ¹⁰ ¹⁰ ¹⁰ ¹⁰ ¹⁰ ¹⁰ ¹⁰ ¹⁰ ¹⁰ ¹⁰ ¹⁰ ¹⁰ ¹⁰ ¹⁰ ¹⁰ ¹⁰ ¹⁰ ¹⁰ ¹⁰ ¹⁰ ¹⁰ ¹⁰ ¹⁰	07 08.8 H T E S T R.A h m 08 03 07 17 08 07 06 49 06 37 07 29 07 49 07 13 ove magni A B L E S R.A. h m 07 13.5 07 58.2	-70 S T A R S 35 - 33 - 33 - 56 - 45 - 14 - 18 - 13 - 14 - 13 - tude 4.3: c (Decc ° -44 : -49	P -40 00 - -37 05 9 -24 18 - -50 36 9 -43 11 4 -43 11 4 -43 18 (-24 51 3 -45 10 9 3.59), s (3.73 . Rar , (ma 39 3.4- 15 4.7-	 " " 12 51 15 53 45 05 35 59 38), α (3.82) nge ngs 6.2 S 	S Mag. 2.25 2.70 2.81 2.93 3.17 3.25 3.34 3.4 (max) 4, 3 (3.96), Type Semi-reg.	Spectrum 05.8 K5 F6 K0 B8 K5 G3 M5 P (4.11), 11 (4.2 Period (d) 140	Suhail Hadan Turais Asmidiske 0). Spectrum M
B R I G I Star γ δ λ χ μ N Also abo a (3.91), D O U B Star δ μ	3372 2867 HTEST R.A. h m 08 09 08 44 09 08 09 22 10 46 09 31 0000 magnit 4 (4.14), x 4 LES R.A. h m 08 44. 09 31	$\begin{array}{cccccccccccccccccccccccccccccccccccc$	-59 52 -58 19 V E I 0 Dec. 7 20 12 4 42 30 3 25 57 5 00 38 9 25 12 7 02 04 54), ψ (3.60), ο (3 P.A. 153 055	6 9.7 . A Mag. 1.78 1.96 2.21 2.50 2.69 3.13 	11" Spectrum WC7 A0 K5 B2 G5 K5 , p (3.84),b (3.84 Mags 2.1, 5.1 2.7, 6.4.	cluster Nebula, round η Planetary nebula Proper name Regor Koo She Al Suhail al Wazn Markeb	BRIG Star ζ π Q τ υ σ ε ξ Also ab V A RI Star L ² V C L U S	07 08.8 H T E S T R.A h m 08 03 07 17 08 07 06 49 06 37 07 29 07 49 07 13 over magni A B L E S R.A. h m 07 135 07 58.2 STER S	-70 STARS 35 - 33 - 33 - 33 - 33 - 33 - 33 - 56 - 45 - 14 - 18 - 13 - 13 - 14 - 13 - - - - - - - - - - - - -	P -40 00 - -37 05 ! -24 18 - -50 36 ! -43 18 (-43 18 (-24 51 2 -45 10 ! 3.59), s (3.73 . Rar , (ma 39 3.4- 15 4.7- BULAE	 " " 12 51 15 53 45 05 35 59 38), α (3.82) nge ngs 6.2 S -5,2 β 	S Mag. 2.25 2.70 2.81 2.93 3.17 3.25 3.34 3.4 (max) 4, 3 (3.96), Type Semi-reg. Lyræ	Spectrum 05.8 K5 F6 K0 B8 K5 G3 M5 P (4.11), 11 (4.2 Period (d) 140 1.45	Suhail Hadan Turais Asmidiske 0). Spectrum M B+B
B R I G I Star γ δ λ χ μ Ν Also abo a (3.91), D O U B Star δ μ	3372 2867 HTEST R.A. h m 08 09 08 44 09 08 09 02 10 46 09 31 ove magnit 4 (4.14), x SLES R.A. h m 08 44.7	$\begin{array}{cccccccccccccccccccccccccccccccccccc$	-59 52 -58 19 V E I Dec. 7 20 12 4 42 30 3 25 57 5 00 38 9 25 12 7 02 04 54), ψ (3.60), o (3 P.A. 055 AB 220	6 9.7 Mag. 1.78 1.96 2.21 2.50 2.69 3.13 3.62), c (3.75) Sep. " 2.6 2.3 41.2	11" Spectrum WC7 A0 K5 B2 G5 K5 , p (3.84),b (3.84 Mags 2.1, 5.1 2.7, 6.4. 1.9, 4.2	cluster Nebula, round η Planetary nebula Proper name Regor Koo She Al Suhail al Wazn Markeb), q (3.85),	BRIG Star ² ^π ² ² ³ ⁴ ³ ⁴ ⁴ ⁵ ⁴ ⁵ ⁴ ⁴ ⁵ ⁴ ⁵ ⁴ ⁵ ⁷ ⁸ ⁸ ⁸ ⁹ ⁷ ⁹ ⁹ ⁷ ⁹ ⁹ ⁷ ⁹ ⁹ ⁷ ⁹ ⁹ ⁷ ⁹ ⁹ ¹⁰ ⁹ ¹⁰ ¹⁰ ¹⁰ ¹⁰ ¹⁰ ¹⁰ ¹⁰ ¹⁰ ¹⁰ ¹⁰ ¹⁰ ¹⁰ ¹⁰ ¹⁰ ¹⁰ ¹⁰ ¹⁰ ¹⁰ ¹⁰ ¹⁰ ¹⁰ ¹⁰ ¹⁰ ¹⁰ ¹⁰ ¹⁰ ¹⁰ ¹⁰ ¹⁰ ¹⁰ ¹⁰ ¹⁰ ¹⁰ ¹⁰ ¹⁰ ¹⁰ ¹⁰ ¹⁰ ¹⁰ ¹⁰ ¹⁰ ¹⁰ ¹⁰ ¹⁰ ¹⁰ ¹⁰ ¹⁰ ¹⁰ ¹⁰ ¹⁰ ¹⁰ ¹⁰ ¹⁰ ¹⁰ ¹⁰ ¹⁰ ¹⁰ ¹⁰ ¹⁰ ¹⁰ ¹⁰ ¹⁰ ¹⁰ ¹⁰ ¹⁰ ¹⁰ ¹⁰ ¹⁰ ¹⁰ ¹⁰ ¹⁰ ¹⁰ ¹⁰ ¹⁰ ¹⁰ ¹⁰ ¹⁰ ¹⁰ ¹⁰ ¹⁰ ¹⁰ ¹⁰ ¹⁰ ¹⁰ ¹⁰ ¹⁰ ¹⁰ ¹⁰ ¹⁰ ¹⁰ ¹⁰ ¹⁰ ¹⁰ ¹⁰ ¹⁰ ¹⁰ ¹⁰ ¹⁰ ¹⁰ ¹⁰ ¹⁰ ¹⁰ ¹⁰ ¹⁰ ¹⁰ ¹⁰ ¹⁰ ¹⁰ ¹⁰ ¹⁰ ¹⁰ ¹⁰ ¹⁰ ¹⁰ ¹⁰ ¹⁰ ¹⁰ ¹⁰ ¹⁰ ¹⁰ ¹⁰ ¹⁰ ¹⁰ ¹⁰ ¹⁰ ¹⁰ ¹⁰ ¹⁰ ¹⁰ ¹⁰ ¹⁰ ¹⁰ ¹⁰ ¹⁰ ¹⁰ ¹⁰ ¹⁰ ¹⁰ ¹⁰ ¹⁰ ¹⁰ ¹⁰ ¹⁰ ¹⁰ ¹⁰ ¹⁰ ¹⁰ ¹⁰ ¹⁰ ¹⁰ ¹⁰ ¹⁰ ¹⁰ ¹⁰ ¹⁰ ¹⁰ ¹⁰ ¹⁰ ¹⁰ ¹⁰ ¹⁰ ¹⁰ ¹⁰ ¹⁰ ¹⁰ ¹⁰ ¹⁰ ¹⁰ ¹⁰ ¹⁰ ¹⁰ ¹⁰ ¹⁰ ¹⁰ ¹⁰ ¹⁰ ¹⁰ ¹⁰ ¹⁰ ¹⁰ ¹⁰ ¹⁰ ¹⁰ ¹⁰ ¹⁰ ¹⁰ ¹⁰ ¹⁰ ¹⁰ ¹⁰ ¹⁰ ¹⁰ ¹⁰ ¹⁰ ¹⁰ ¹⁰ ¹⁰ ¹⁰ ¹⁰ ¹⁰ ¹⁰ ¹⁰ ¹⁰ ¹⁰ ¹⁰ ¹⁰ ¹⁰ ¹⁰ ¹⁰ ¹⁰ ¹⁰ ¹⁰ ¹⁰ ¹⁰ ¹⁰ ¹⁰ ¹⁰ ¹⁰ ¹⁰ ¹⁰ ¹⁰ ¹⁰ ¹⁰ ¹⁰ ¹⁰ ¹⁰ ¹⁰ ¹⁰ ¹⁰ ¹⁰ ¹⁰ ¹⁰ ¹⁰ ¹⁰ ¹⁰ ¹⁰ ¹⁰ ¹⁰ ¹⁰ ¹⁰ ¹⁰ ¹⁰ ¹⁰ ¹⁰ ¹⁰ ¹⁰ ¹⁰ ¹⁰ ¹⁰ ¹⁰ ¹⁰ ¹⁰ ¹⁰ ¹⁰ ¹⁰ ¹⁰ ¹⁰ ¹⁰ ¹⁰ ¹⁰ ¹⁰ ¹⁰ ¹⁰ ¹⁰ ¹⁰ ¹⁰ ¹⁰ ¹⁰ ¹⁰ ¹⁰ ¹⁰ ¹⁰ ¹⁰ ¹⁰ ¹⁰ ¹⁰ ¹⁰ ¹⁰ ¹⁰ ¹⁰ ¹⁰ ¹⁰ ¹⁰ ¹⁰ ¹⁰ ¹⁰ ¹⁰ ¹⁰ ¹⁰ ¹⁰ ¹⁰ ¹⁰ ¹⁰ ¹⁰ ¹⁰ ¹⁰ ¹⁰ ¹⁰ ¹⁰ ¹⁰ ¹⁰ ¹⁰ ¹⁰ ¹⁰ ¹⁰	07 08.8 H T E S T R.A h m 08 03 07 17 08 07 06 49 06 37 07 29 07 49 07 13 over magni A B L E S R.A. h m 07 135 07 58.2 STER S	-70 STARS 35 - 09 - 33 - 56 - 45 - 14 - 18 - 13 - 13 - tude 4.3: c (Dec -44 - -49 - AND NE R.A.	P -40 00 - -37 05 9 -24 18 - -50 36 9 -43 11 4 -43 18 (-24 51 2 -45 10 9 3.59), s (3.73 . Rar , (ma 39 3.4 -4.7- BULAE Dec	UPPI 12 51 15 53 45 05 35 59 33), α (3.82) nge ngs) 6.2 S -5.2 β c.	S Mag. 2.25 2.70 2.81 2.93 3.17 3.25 3.34 3.4 (max) 4, 3 (3.96), Type Semi-reg. Lyræ	Spectrum 05.8 K5 F6 K0 B8 K5 G3 M5 P (4.11), 11 (4.2 Period (d) 140	Suhail Hadar Turais Asmidiske 0). Spectrum M
B R I G I Star γ δ λ χ μ N Also abo a (3.91), D O U B Star δ μ	3372 2867 HTEST R.A. h m 08 09 08 44 09 08 09 22 10 46 09 31 0000 magnit 4 (4.14), x 4 LES R.A. h m 08 44. 09 31	$\begin{array}{cccccccccccccccccccccccccccccccccccc$	-59 52 -58 19 VEL Dec. 7 20 12 4 42 30 3 25 57 5 00 38 9 25 12 7 02 04 54), ψ (3.60), o (3 P.A. 0 153 055 AB 220 AC 151	6 9.7 Mag. 1.78 1.96 2.21 2.50 2.69 3.13 (.62), c (3.75) Sep. " 2.6 2.3 41.2 62.3	11" Spectrum WC7 A0 K5 B2 G5 K5 , p (3.84),b (3.84 Mags 2.1, 5.1 2.7, 6.4. 1.9, 4.2 8.2	cluster Nebula, round η Planetary nebula Proper name Regor Koo She Al Suhail al Wazn Markeb), q (3.85),	BRIG Star	07 08.8 H T E S T R.A h m 08 03 07 17 08 07 06 49 06 37 07 29 07 49 07 13 ove magni A B L E S R.A. h m 07 13.5 07 58.2 ST E R S NGC	-70 STARS 35 - 09 - 33 - 56 - 45 - 14 - 18 - 13 - 14 - 13 - 14 - 13 - 14 - 45 - - 45 - - - 45 - - - 45 - - - 45 - - - 45 - - - 45 - - - 45 - - - - 45 - - - - - - - - - - - - - -	P -40 00 - -37 05 ! -24 18 - -50 36 ! -43 11 4 -43 18 (-24 51 3 -45 10 ! 3.59), s (3.73 . Rar , (ma 39 3.4- 15 4.7- BULAE Dec	 " UPPI " 12 51 15 53 55 35 55 33), α (3.82) nge nge nge nge nge nge a (3.82) 	S Mag. 2.25 2.70 2.81 2.93 3.17 3.25 3.34 3.4 (max) , 3 (3.96), Type Semi-reg. Lyræ Mag.	Spectrum O5.8 K5 F6 K0 B8 K5 G3 M5 P (4.11), 11 (4.2 Period (d) 140 1.45 Dimensions ,	Suhail Hadar Turais Asmidiske 0). Spectrum M B+B Type
B R I G I Star γ δ λ χ μ N Also abo a (3.91), D O U B Star δ μ	3372 2867 HTEST R.A. h m 08 09 08 44 09 08 09 22 10 46 09 31 0000 magnit 4 (4.14), x 4 LES R.A. h m 08 44. 09 31	$\begin{array}{cccccccccccccccccccccccccccccccccccc$	-59 52 -58 19 V E L Dec. 7 20 12 4 42 30 3 25 57 5 00 38 9 25 12 7 02 04 54), ψ (3.60), o (3 P.A. 055 AB 220 AC 151 AD 141	6 9.7 . A Mag. 1.78 1.96 2.21 2.50 2.69 3.13 	11" Spectrum WC7 A0 K5 B2 G5 K5 p (3.84),b (3.84 Mags 2.1, 5.1 2.7, 6.4. 1.9, 4.2 8.2 9.1	cluster Nebula, round η Planetary nebula Proper name Regor Koo She Al Suhail al Wazn Markeb), q (3.85),	B R I G Star ζ π Q τ υ σ ε ξ Also ab V A R I Star L² V C L U S M 46	07 08.8 H T E S T R.A h m 08 03 07 17 08 07 06 49 06 37 07 29 07 49 07 13 007 13 007 13.5 07 58.2 S T E R S S NGC 2437	-70 STARS 35 - 33 - 33 - 56 - 45 - 14 - 18 - 18 - 13 - 14 - 13 - 14 - 13 - 14 - - 14 - - 14 - - 14 - - - - - - - - - - - - -	P Dec. -40 00 - -37 05 9 -24 18 - -43 11 4 -43 11 4 -43 18 (-24 51 3 -45 10 9 3.59), s (3.73 . Rar ' (ma 39 3.4- 15 4.7- BULAE Dec. -14	 " 12 51 15 53 55 35 59 38), α (3.82) nge nge	S Mag. 2.25 2.70 2.81 2.93 3.17 3.25 3.34 3.4 (max) 4, 3 (3.96), Type Semi-reg. Lyræ Mag. 6.1	Spectrum 05.8 K5 F6 K0 B8 K5 G3 M5 P (4.11), 11 (4.2 Period (d) 140 1.45 Dimensions 27	Suhail Hada Turais Asmidiske 0). Spectrum M B+B Type Open cluster
B R I G I Star γ δ λ χ μ N Also abo a (3.91), D O U B Star δ μ	3372 2867 HTEST R.A. h m 08 09 08 44 09 08 09 22 10 46 09 31 0000 magnit 4 (4.14), x 4 LES R.A. h m 08 44. 09 31	$\begin{array}{cccccccccccccccccccccccccccccccccccc$	-59 52 -58 19 VEL Dec. 7 20 12 4 42 30 3 25 57 5 00 38 9 25 12 7 02 04 54), ψ (3.60), o (3 P.A. 0 153 055 AB 220 AC 151	6 9.7 Mag. 1.78 1.96 2.21 2.50 2.69 3.13 (.62), c (3.75) Sep. " 2.6 2.3 41.2 62.3	11" Spectrum WC7 A0 K5 B2 G5 K5 , p (3.84),b (3.84 Mags 2.1, 5.1 2.7, 6.4. 1.9, 4.2 8.2	cluster Nebula, round η Planetary nebula Proper name Regor Koo She Al Suhail al Wazn Markeb), q (3.85),	B R I G Star ζ π Q τ υ σ ε ξ Also ab V A R I Star L² V C L U S M 46 47	07 08.8 H T E S T R.A h m 08 03 07 17 08 07 06 49 06 37 07 29 07 49 07 13 over magni A B L E S R.A. h m 07 13.5 07 58.2 S T E R S S NGC 2437 2422	-70 STARS 35 - 09 - 33 - 56 - 14 - 13 - 13 - 13 - 13 - 13 - 14 - 45 - - 45 - - 45 - - 14 - - 13 - - 14 - - 13 - - 45 - - - 45 - - - 45 - - - 45 - - - 45 - - - 45 - - - - 45 - - - - 45 - - - - 4 - - - - - - - - - - - - -	P -40 00 - -37 05 9 -24 18 - -43 11 4 -43 18 (-43 18 (-24 51 2 -45 10 9 3.59), s (3.73 3.59), s (3.73 . Rar , (ma 39 3.4- 15 4.7- BULAE Dec -14 -14	 " 12 51 15 53 45 05 35 59 38), α (3.82) nge ngs 6.2 S 5.2 β c. , 49 30 	S Mag. 2.25 2.70 2.81 2.93 3.17 3.25 3.34 3.4 (max) 4, 3 (3.96), Type Semi-reg. Lyræ Mag. 6.1 4.4	Spectrum 05.8 K5 F6 K0 B8 K5 G3 M5 P (4.11), 11 (4.2 Period (d) 140 1.45 Dimensions , 27 30	Suhail Hadar Turais Asmidiske 0). Spectrum M B+B Type Open cluster Open cluster
B R I G I Star γ δ λ χ μ Ν N Also abo a (3.91), D O U B Star δ μ γ	3372 2867 HTEST R.A. h m 08 09 08 44 09 08 09 22 10 46 09 31 04 60 9 31 byte magnit 4 (4.14), x SLES R.A. h m 08 44. 09 31 byte magnit 4 (4.14), x SLES R.A. h m 08 09 22 10 46.8 08 09.5	$\begin{array}{cccccccccccccccccccccccccccccccccccc$	-59 52 -58 19 V E L Dec. 4 42 30 3 25 57 5 00 38 9 25 12 7 02 04 54), ψ (3.60), ο (3 P.A. 055 AB 220 AC 151 AD 141 DE 146	6 9.7 . A Mag. 1.78 1.96 2.21 2.50 2.69 3.13 	11" Spectrum WC7 A0 K5 B2 G5 K5 p (3.84),b (3.84 Mags 2.1, 5.1 2.7, 6.4. 1.9, 4.2 8.2 9.1	cluster Nebula, round η Planetary nebula Proper name Regor Koo She Al Suhail al Wazn Markeb), q (3.85),	B R I G Star ζ π Q τ υ σ ε ξ Also ab V A R I Star L² V C L U S M 46	07 08.8 H T E S T R.A h m 08 03 07 17 06 49 06 37 07 29 07 49 07 13 00 E B S R.A. h m 07 13.5 C T E R S C T E R S C 2437 2422 2447	-70 STARS 35 - 09 - 56 - 14 - 18 - 14 - 13 - 14 Dec -44 - Dec AND NE R.A. h m 07 36.6 07 44.6	P	"UPPI " 12 51 15 33 59 35 59 38), α (3.82) nge nges -5,2 49 30 52	S Mag. 2.25 2.70 2.81 2.93 3.17 3.25 3.34 3.4 (max) 4, 3 (3.96), Type Semi-reg. Lyræ Mag. 6.1	Spectrum O5.8 K5 F6 K0 B8 K5 G3 M5 P (4.11), 11 (4.2 Period (d) 1.40 1.45 Dimensions , 27 30 22	Suhail Hadar Turais Asmidiske 0). Spectrum M B+B Type Open cluster Open cluster Open cluster
B R I G I Star γ δ λ χ μ N Also abo a (3.91), D O U B Star δ μ γ C L U S	3372 2867 HTEST R.A. h m 08 09 08 44 09 08 09 22 10 46 09 31 046 09 31 0000 magnit 4 (4.14), x 5 LES R.A. h m 08 44.7 10 46.8 08 09.5	$\begin{array}{cccccccccccccccccccccccccccccccccccc$	-59 52 -58 19 V E L Dec. 4 42 30 3 25 57 5 00 38 9 25 12 7 02 04 54), ψ (3.60), ο (3 P.A. 055 AB 220 AC 151 AD 141 DE 146	6 9.7 . A Mag. 1.78 1.96 2.21 2.50 2.69 3.13 	11" Spectrum WC7 A0 K5 B2 G5 K5 p (3.84),b (3.84 Mags 2.1, 5.1 2.7, 6.4. 1.9, 4.2 8.2 9.1	cluster Nebula, round η Planetary nebula Proper name Regor Koo She Al Suhail al Wazn Markeb), q (3.85),	B R I G Star ζ π Q τ υ σ ε ξ Also ab V A R I Star L² V C L U S M 46 47	07 08.8 H T E S T R.A h m 08 03 07 17 06 49 06 37 07 29 07 49 07 13 000 magni A B L E S R.A. h m 07 13.5 S R.C 2437 2422 2447	-70 STARS 35 - 09 - 33 - 56 - 14 - 13 - 13 - 13 - 13 - 13 - 14 - 45 - - 45 - - 45 - - 14 - - 13 - - 14 - - 13 - - 45 - - - 45 - - - 45 - - - 45 - - - 45 - - - 45 - - - - 45 - - - - 45 - - - - 4 - - - - - - - - - - - - -	P	"UPPI " 12 51 15 33 59 35 59 38), α (3.82) nge nges -5,2 49 30 52	S Mag. 2.25 2.70 2.81 2.93 3.17 3.25 3.34 3.4 (max) 4, 3 (3.96), Type Semi-reg. Lyræ Mag. 6.1 4.4	Spectrum 05.8 K5 F6 K0 B8 K5 G3 M5 P (4.11), 11 (4.2 Period (d) 140 1.45 Dimensions , 27 30	Suhail Hadar Turais Asmidiske 0). Spectrum M B+B Type Open cluster Open cluster Open cluster
B R I G I Star γ δ λ μ N Also abc a (3.91), D O U B Star δ μ γ C L U S	3372 2867 HTEST R.A. h m 08 09 08 44 09 08 09 22 10 46 09 31 046 09 31 0000 magnit 4 (4.14), x 5 LES R.A. h m 08 44.7 10 46.8 08 09.5	10 43.8 09 21.4 STARS $s^{32} -4$ 42 -5 00 -4 07 -5 46 -4 13 -5 ude 4.3: φ (3. (4.28). Dec. \circ 43 -49 25 -47 20 AND NEB	-59 52 -58 19 V E L 0 0 12 4 42 30 3 25 57 5 00 38 9 25 12 7 02 04 54), ψ (3.60), ο (3 055 AB 220 AC 151 AD 141 DE 146 ULAE	6 9.7 . A Mag. 1.78 1.96 2.21 2.50 2.69 3.13 	11" Spectrum WC7 A0 K5 B2 G5 K5 , p (3.84),b (3.84 Mags 2.1, 5.1 2.7, 6.4. 1.9, 4.2 8.2 9.1 12.5	cluster Nebula, round η Planetary nebula Proper name Regor Koo She Al Suhail al Wazn Markeb), q (3.85), Binary, 116y	B R I G Star ζ π Q τ υ σ ε ξ Also ab V A R I Star L² V C L U S M 46 47 93	07 08.8 H T E S T R.A h m 08 03 07 17 06 49 06 37 07 29 07 49 07 13 00 E B S R.A. h m 07 13.5 C T E R S C T E R S C 2437 2422 2447	-70 STARS 35 - 09 - 56 - 14 - 18 - 14 - 13 - 14 Dec -44 - Dec AND NE R.A. h m 07 36.6 07 44.6	P -40 00 - -37 05 ! -24 18 - -50 36 ! -43 11 4 -43 18 (-24 51 3 -45 10 ! 3.59), s (3.73 Rar ' (ma 39 3.4- 15 4.7- B ULAE Dec -14 -14 -23 -38	 "UPPI "12 51 15 53 55 55 33), α (3.82) nge ng	S Mag. 2.25 2.70 2.81 2.93 3.17 3.25 3.34 3.4 (max) a, 3 (3.96), Type Semi-reg. Lyræ Mag. 6.1 4.4 6.2	Spectrum O5.8 K5 F6 K0 B8 K5 G3 M5 P (4.11), 11 (4.2 Period (d) 1.40 1.45 Dimensions , 27 30 22	Suhail Hadar Turais Asmidiske 0). Spectrum M B+B Type Open cluster Open cluster Open cluster Open cluster
B R I G I Star γ δ λ μ N Also abc a (3.91), D O U B Star δ μ γ C L U S	3372 2867 HTEST R.A. h m 08 09 08 44 09 08 09 22 10 46 09 31 00 46 09 31 00 46 8 44.7 10 46.8 08 44.7 10 46.8 08 55 TERS A	10 43.8 09 21.4 STARS 32 -4 42 -5 00 -4 07 -5 46 -4 13 -5 ude 4.3: φ (3. (4.28). Dec. -54 43 -49 25 -47 20	-59 52 -58 19 V E L Dec. 7 20 12 4 42 30 3 25 57 5 00 38 9 25 12 7 02 04 54), ψ (3.60), o (3 P.A. 153 055 AB 220 AC 151 AD 141 DE 146 U L A E Dec.	6 9.7 . A Mag. 1.78 1.96 2.21 2.50 2.69 3.13 	11" Spectrum WC7 A0 K5 B2 G5 K5 , p (3.84),b (3.84 Mags 2.1, 5.1 2.7, 6.4. 1.9, 4.2 8.2 9.1 12.5	cluster Nebula, round η Planetary nebula Proper name Regor Koo She Al Suhail al Wazn Markeb), q (3.85), Binary, 116y	B R I G Star ζ π Q τ υ σ ε ξ Also ab V A R I Star L² V C L U S M 46 47 93	07 08.8 H T E S T R.A h m 08 03 07 17 06 49 06 37 07 29 07 49 07 13 00 80 R.A. h m 07 13.5 07 58.2 S T E R S 2437 2427 2447	-70 STARS 35 -09 -33 -09 -09 -09 -09 -09 -18 -18 -18 -18 -11 -13 -11 -13 -14 -13 -14 -13 -14 -13 -14 -13 -14 -14 -14 -14 -14 -14 -14 -14	P Dec. -40 00 - -37 05 9 -24 18 - -50 36 9 -43 11 4 -43 18 (-24 51 3 -45 10 9 3.59), s (3.73 3.59), s (3.73), s	γ P P I 12 51 55 3 35 59 3 35 59 3 38), α (3.82) 9 6.2 S 998 -6.2 S -5.5,2 β 23 30 52 33 -58	S Mag. 2.25 2.70 2.81 2.93 3.17 3.25 3.34 3.4 (max) , 3 (3.96), Type Semi-reg. Lyræ Mag. 6.1 4.4 6.2 5.8	Spectrum O5.8 K5 F6 K0 B8 K5 G3 M5 P (4.11), 11 (4.2 Period (d) 140 1.45 Dimensions , 27 30 22 27	Suhail Hadar Turais Asmidiske 0). Spectrum M B+B

Centaurus, Crux Australis, Triangulum Australe,

Centaurus was one of Ptolemy's original 48 groups. α and β are the Pointers to the Southern Cross; α , the brightest star in the sky apart from Sirius and Canopus, has been known as Toliman, Rigel Kentaurus and Rigel Kent, but astronomers refer to it simply as α Centauri. It is the nearest of the bright stars, and only slightly further away than its dim red dwarf companion Proxima, which is only of the 11th magnitude and is difficult to identify; it lies two degrees from α , and is a feeble flare star.



 α itself is a magnificent binary, with components of magnitudes 0.0 and 1.2. The primary is a G-type yellow star rather more luminous than the Sun; the K-type secondary is the larger of the two, but has less than half the Sun's luminosity. The revolution period is 80 years. The apparent separation ranges from 2 to 22 seconds of arc, so that the pair is easy to resolve with a small telescope.

 β , known as Agena or Hadar, is a B-type star, 530 light-years away and 13,000 times the luminosity of the Sun. γ is a binary with almost equal components, but the separation is less than 1.5 seconds of arc, so that at least a 10-centimetre (4-inch) telescope is needed to resolve it. The Mira variable R Centauri lies between α and β . At its best it reaches naked-eye visibility.

 ω Centauri is much the finest globular cluster in the sky. To the naked eye, it is a hazy patch in line with Agena and second-magnitude ε Centauri. It is one of the nearer globulars at around 17,000 light-years. It probably contains over a million stars, concentrated near the centre of the system within no more than a tenth of a light-year.

There are several bright open clusters in Centaurus, notably the two near λ . There is also a remarkable galaxy, NGC5128 (C77), which is crossed by a dark dust-lane, and is a fairly easy telescopic object. In 1986 a bright supernova was discovered in it by an Australian amateur astronomer, Robert Evans, using his 32-centimetre (13-inch) reflector.

Crux Australis. There can be few people who cannot identify the Southern Cross, though it was not accepted as a separate constellation until 1679. One of the four stars, δ , is more than a magnitude fainter than the rest, which rather spoils the symmetry; neither is there a central star to make an X, as with Cygnus in the far north. α , β and δ are hot and bluish-white, while γ is a red giant of type M. α (Acrux) is a wide double, and there is a third star in the same telescopic field. β , of type B, is slightly variable.

Triangulum Australe. The three leaders, α , β and γ , form a triangle; α is identifiable because of its orange-red hue. It is 55 light-years away, and 96 times as luminous as the Sun. The globular cluster NGC6025 lies near β and is not far below naked-eye visibility; binoculars show it well.

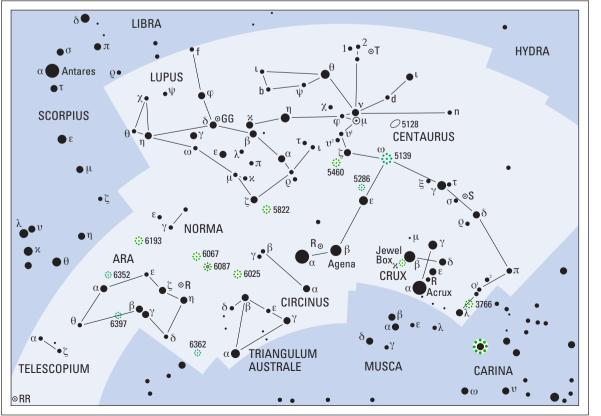
Circinus was one of Lacaille's additions, lying between the Pointers and Triangulum Australe. α is a wide double; γ is a close binary.


Ara lies between θ Scorpii and α Trianguli Australis. Three of its leading stars, β , ζ and η , are orange K-type giants; R Arae, in the same binocular field with ζ and η , is an Algol-type eclipsing binary which never becomes as faint as the seventh magnitude. Ara contains several brightish clusters, of which the most notable is the globular NGC6397 (C86), close to the β - γ pair. It seems to be no more than 8200 light-years away – probably the closest globular cluster. NGC6352 (C81), near α , is considerably brighter even though it is further away.

Telescopium is a small, dim constellation near Ara. The only object of note is the variable RR Telescopii, less than four degrees from α Pavonis. It is very faint indeed, but has flared up to the seventh magnitude.

Norma is another obscure constellation formed by Lacaille, and once known as Quadra Euclidis, or Euclid's Quadrant. It adjoins Ara and Lupus, and contains two fairly bright open clusters; NGC6067, not far from γ , and the adjacent NGC6087 (C89), round the Cepheid variable S Normae.

Lupus is an original constellation. It contains a number of brightish stars, though there is no well-marked pattern. NGC5722, close to ζ , is an open cluster within binocular





The Southern Cross,

Crux Australis, is the smallest constellation in the sky, but one of the most conspicuous, even if it is shaped more like a kite than an X. It is almost surrounded by Centaurus, and the brilliant Pointers, α and β Centauri, show the way to it. Most of Centaurus is too far south to be seen from Europe; from New Zealand, Crux is circumpolar. It is highest during evenings in southern autumn. Centaurus is an imposing constellation; it contains the finest of all globular clusters, ω Centauri.

Circinus, Ara, Telescopium, Norma, Lupus

range, and \varkappa is an easy double. In 1006 a supernova flared up here, and became almost as bright as the quarter-moon.

The Jewel Box open cluster, NGC4755 (C94), round \varkappa Crucis, is one of the loveliest in the sky; its main stars form a triangle, around a striking red supergiant. It is 7700

light-years away, and the cluster is about 25 light-years across; it is believed to be no more than a few million years old, so that by cosmic standards it is a true infant. Close by it is the dark nebula known as the Coal Sack, which can be detected with the naked eye as an almost starless region.

	CENT	AURUS		
BRIGHTEST STARS Star R.A.	Dec.	Mag.	Spectrum	Proper name
h m s ° α 14 39 37 -60	, " 50 02	-0.27	G2+K1	
β 14 03 49 -60	22 22	0.61	B1	Agena
$\begin{array}{cccccccccccccccccccccccccccccccccccc$	22 12 57 34	2.06 2.17	K0 A0	Haratan Menkent
έ 13 39 53 -53	27 58	2.30	B1	
η 14 35 30 -42 ζ 13 55 32 -47	09 28 17 17	2.31 2.55	B3 B2	Al Nair al
ς 13 55 52 -47	17 17	2.55	DZ	Kentaurus
δ 12 08 21 -50	43 20	2.60	B2	
μ 13 20 36 -36 μ 13 49 37 -42	42 44 28 25	2.75 3.04 max	A2 B3	
× 14 59 10 -42	06 15	3.13	B2	Ke Kwan
$\begin{array}{cccccccccccccccccccccccccccccccccccc$	01 11 41 16	3.13 3.41	B9 B2	
Also above magnitude 4.3: φ				(3.91), 65G (4.11),
1 (4.23), n (4.27), 2 (4.19), ξ² (4	1.27).			
VARIABLES Star R.A. Dec.	Bongo	Turno	Devied	Encotrum
Star R.A. Dec. h m °	(mags)	Туре	Period (d)	Spectrum
R 14 16.6 -59 55	5.3–11.8		546	М
μ 13 49.6 -42 28 T 13 41.8 -33 36		Irregular Semi-reg		B K–M
S 12 24.6 -49 26		Semi-reg		N
DOUBLES				
Star R.A. Dec. h m ° ′	P.A.	Sep.	Mags	
α 14 39.6 -60 50	215	19.7	0.0, 1.2	Binary, 80y
γ 12 41.5 -48 58	353	1.4	2.9, 2.9	Binary, 84y
CLUSTERS AND NEI M C NGC R.A.	BULAE Dec.	Mag	Dimensions	Tuno
h m	o , pec.	Mag.	Dimensions	Туре
IC2944 11 36.6	-63 02	4.5	15	Open cluster
3766 11 36.1	-61 37	5.3	12	(λ Centauri) Open cluster
5460 14 07.6	-48 19	5.6	25	Open cluster
80 5139 13 25.8	-47 29	3.6	36	Globular
				cluster (ω Centauri)
84 5286 13 46.4	-51 22	7.6	9	Globular
				cluster
77 5128 13 25 5	-43 01	7.0	182×143	
77 5128 13 25.5	-43 01	7.0	18.2 × 14.3	SOp galaxy (Centaurus A)
		7.0 USTRAL		
BRIGHTEST STARS Star R.A.	CRUX A Dec.			
BRIGHTEST STARS Star R.A. h m s °	CRUX A	USTRAL Mag.	. S Spectrum	(Centaurus A) Proper name
BRIGHTEST STARS Star R.A.	CRUX A Dec.	USTRAL	. I S	(Centaurus A)
BRIGHTEST STARS Star R.A. h m s α 12 26 26 -63 β 12 47 43 -59 γ 12 31 10 -57	Dec. 05 56 41 19 06 47	USTRAL Mag. 0.83 1.25 1.63	IS Spectrum B1+B3 B0 M3	(Centaurus A) Proper name
$\begin{array}{c c c c c c c c c c c c c c c c c c c $	Dec. 05 56 41 19 06 47 44 55	USTRAL Mag. 0.83 1.25 1.63 2.80	I S Spectrum B1+B3 B0 M3 B2	(Centaurus A) Proper name
BRIGHTEST STARS Star R.A. h m s α 12 26 26 -63 β 12 47 43 -59 γ 12 31 10 -57	Dec. 05 56 41 19 06 47 44 55	USTRAL Mag. 0.83 1.25 1.63 2.80	I S Spectrum B1+B3 B0 M3 B2	(Centaurus A) Proper name
$\begin{array}{c c c c c c c c c c c c c c c c c c c $	Dec. 05 56 41 19 06 47 44 55	USTRAL Mag. 0.83 1.25 1.63 2.80	I S Spectrum B1+B3 B0 M3 B2	(Centaurus A) Proper name
$\begin{array}{c c c c c c c c c c c c c c c c c c c $	CRUX A Dec. , " , " , " , " , " , " , " , "	USTRAL Mag. 0.83 1.63 2.80), ξ (4.04), η (4. Sep.	I S Spectrum B1+B3 B0 M3 B2 15). Mags	(Centaurus A) Proper name
$\begin{array}{c c c c c c c c c c c c c c c c c c c $	CRUX A Dec. , " 05 56 41 19 06 47 44 55 (3.59), μ' (4.03)	USTRAL Mag. 0.83 1.25 1.63 2.80 , ξ (4.04), η (4.	IS Spectrum B1+B3 B0 M3 B2 15).	(Centaurus A) Proper name
$\begin{array}{c c c c c c c c c c c c c c c c c c c $	CRUX Α Dec. , " 05 56 41 19 06 47 44 55 (3.59), μ' (4.03) P.A. ° 115 202 031	USTRAL Mag. 0.83 1.25 1.63 2.80 , ξ (4.04), η (4. Sep. " 4.4 90.1 110.6	I S Spectrum B1+B3 B0 M3 B2 15). Mags 1.4, 1.9 1.0, 4.9 1.6, 6.7	(Centaurus A) Proper name
$\begin{array}{c c c c c c c c c c c c c c c c c c c $	Dec. , " , " 05 56 41 19 06 47 44 55 (3.59), µ ¹ (4.03) P.A. ° 115 202	USTRAL Mag. 0.83 1.25 1.63 2.80 , ξ (4.04), η (4. Sep. 4.4 90.1	I S Spectrum B1+B3 B0 M3 B2 15). Mags 1.4, 1.9 1.0, 4.9 1.6, 6.7 9.5	(Centaurus A) Proper name
$\begin{array}{c c c c c c c c c c c c c c c c c c c $	CRUX Α Dec. / / 19 06 47 44 55 (3.59), μ ¹ (4.03) P.A. 031 082 017	USTRAL Mag. 0.83 1.25 1.63 2.80 λ ξ (4.04), η (4. Sep. " 4.4 90.1 110.6 155.2	I S Spectrum B1+B3 B0 M3 B2 15). Mags 1.4, 1.9 1.0, 4.9 1.6, 6.7	(Centaurus A) Proper name
$\begin{array}{c c c c c c c c c c c c c c c c c c c $	CRUX A Dec. ' ' ' 05 56 41 19 06 47 44 55 (3.59), µ' (4.03) P.A. ° 115 202 031 082 017 BULAE Dec.	USTRAL Mag. 0.83 1.25 1.63 2.80 ,ξ (4.04), η (4. Sep. 4.4 90.1 110.6 155.2 34.5	I S Spectrum B1+B3 B0 M3 B2 15). Mags 1.4, 1.9 1.0, 4.9 1.6, 6.7 9.5	(Centaurus A) Proper name
$\begin{array}{c c c c c c c c c c c c c c c c c c c $	CRUX Α Dec. 95 56 41 19 06 47 44 55 (3.59), μ ¹ (4.03) P.A. 031 082 031 082 017 BULAE Dec. 9 / 10 07 08 017 08 017 08 017 08 017 08 017 08 017 08 017 08 017 08 017 08 08 09 08 09 09 09 09 09 09 09 09 09 09	USTRAL Mag. 0.83 1.25 1.63 2.80 ,ξ (4.04), η (4. Sep. 4.4 90.1 110.6 155.2 34.5	IS Spectrum B1+B3 B0 M3 B2 15). Mags 1.4, 1.9 1.0, 4.9 1.6, 6.7 9.5 4.0, 5.2	(Centaurus A) Proper name Acrux Type
$\begin{array}{c c c c c c c c c c c c c c c c c c c $	CRUX Α Dec. 95 56 41 19 06 47 44 55 (3.59), μ ¹ (4.03) P.A. 031 082 031 082 017 BULAE Dec. 9 / 10 07 08 017 08 017 08 017 08 017 08 017 08 017 08 017 08 017 08 017 08 08 09 08 09 09 09 09 09 09 09 09 09 09	USTRAL Mag. 0.83 1.25 1.63 2.80 ,ξ (4.04), η (4. Sep. " 4.4 90.1 110.6 155.2 34.5 Mag.	I S Spectrum B1+B3 B0 M3 B2 15). Mags 1.4, 1.9 1.0, 4.9 1.6, 6.7 9.5 4.0, 5.2 Dimensions	(Centaurus A) Proper name Acrux Type Open cluster × Crucis
$\begin{array}{c c c c c c c c c c c c c c c c c c c $	CRUX Α Dec. , , , , , , , , , , , , , , , , , , ,	USTRAL Mag. 0.83 1.25 1.63 2.80 ,ξ (4.04), η (4. Sep. " 4.4 90.1 110.6 155.2 34.5 Mag.	I S Spectrum B1+B3 B0 M3 B2 15). Mags 1.4, 1.9 1.6, 6.7 9.5 4.0, 5.2 Dimensions '10	(Centaurus A) Proper name Acrux Type Open cluster × Crucis (Jewel Box)
$\begin{array}{c c c c c c c c c c c c c c c c c c c $	CRUX Α Dec. 95 56 41 19 06 47 44 55 (3.59), μ ¹ (4.03) P.A. 031 082 031 082 017 BULAE Dec. 9 / 10 07 08 017 08 017 08 017 08 017 08 017 08 017 08 017 08 017 08 017 08 08 09 08 09 09 09 09 09 09 09 09 09 09	USTRAL Mag. 0.83 1.25 1.63 2.80 ,ξ (4.04), η (4. Sep. " 4.4 90.1 110.6 155.2 34.5 Mag.	I S Spectrum B1+B3 B0 M3 B2 15). Mags 1.4, 1.9 1.0, 4.9 1.6, 6.7 9.5 4.0, 5.2 Dimensions	(Centaurus A) Proper name Acrux Type Open cluster × Crucis
$\begin{array}{c c c c c c c c c c c c c c c c c c c $	CRUX A Dec. , , , , , , , , , , , , , , , , , , ,	USTRAL Mag. 0.83 1.25 1.63 2.80 ,ξ (4.04), η (4. Sep. " 4.4 90.1 110.6 155.2 34.5 Mag. 4 -	I S Spectrum B1+B3 B0 M3 B2 15). Mags 1.4, 1.9 1.0, 4.9 1.6, 6.7 9.5 4.0, 5.2 Dimensions '10 400 × 300	(Centaurus A) Proper name Acrux Type Open cluster * Crucis (Jewel Box) Dark nebula
$\begin{array}{c c c c c c c c c c c c c c c c c c c $	CRUX A Dec. , , , , , , , , , , , , , , , , , , ,	USTRAL Mag. 0.83 1.25 1.63 2.80 ,ξ (4.04), η (4. Sep. " 4.4 90.1 110.6 155.2 34.5 Mag.	I S Spectrum B1+B3 B0 M3 B2 15). Mags 1.4, 1.9 1.0, 4.9 1.6, 6.7 9.5 4.0, 5.2 Dimensions '10 400 × 300	(Centaurus A) Proper name Acrux Type Open cluster * Crucis (Jewel Box) Dark nebula
$\begin{array}{c c c c c c c c c c c c c c c c c c c $	CRUX A Dec. , , , , , , , , , , , , , , , , , , ,	USTRAL Mag. 0.83 1.25 1.63 2.80 ,ξ (4.04), η (4. Sep. " 4.4 90.1 110.6 155.2 34.5 Mag. 4 -	I S Spectrum B1+B3 B0 M3 B2 15). Mags 1.4, 1.9 1.0, 4.9 1.6, 6.7 9.5 4.0, 5.2 Dimensions '10 400 × 300	(Centaurus A) Proper name Acrux Type Open cluster * Crucis (Jewel Box) Dark nebula
$\begin{array}{c c c c c c c c c c c c c c c c c c c $	CRUX Α Dec. , , , , , , , , , , , , , , , , , , ,	USTRAL Mag. 0.83 1.25 1.63 2.80 ,ξ (4.04), η (4. Sep. " 4.4 90.1 110.6 155.2 34.5 Mag. 4 -	I S Spectrum B1+B3 B0 M3 B2 15). Mags 1.4, 1.9 1.0, 4.9 1.6, 6.7 9.5 4.0, 5.2 Dimensions '10 400 × 300	(Centaurus A) Proper name Acrux Type Open cluster * Crucis (Jewel Box) Dark nebula
$\begin{array}{c c c c c c c c c c c c c c c c c c c $	CRUX Α Dec. , , , , , , , , , , , , , , , , , , ,	USTRAL Mag. 0.83 1.25 1.63 2.80 (4.04), η (4. Sep. 4.4 90.1 110.6 155.2 34.5 Mag. 4 - UM AUS Mag.	I S Spectrum B1+B3 B0 M3 B2 15). Mags 1.4, 1.9 1.0, 4.9 1.0, 4.9 1.6, 6.7 9.5 4.0, 5.2 Dimensions 10 400 × 300 T R A L E Spectrum	(Centaurus A) Proper name Acrux Type Open cluster * Crucis (Jewel Box) Dark nebula (Coal Sack) Proper name
$\begin{array}{c c c c c c c c c c c c c c c c c c c $	CRUX Α Dec. , , , , , , , , , , , , , , , , , , ,	USTRAL Mag. 0.83 1.25 1.63 2.80 ,ξ (4.04), η (4. Sep. 4.4 90.1 110.6 155.2 34.5 Mag. 4 - UMAUS Mag. 1.92 2.85	I S Spectrum B1+B3 B0 M3 B2 15). Mags 1.4, 1.9 1.6, 6.7 9.5 4.0, 5.2 Dimensions '10 400 × 300 T R A L E Spectrum K2 F5	(Centaurus A) Proper name Acrux Type Open cluster × Crucis (Jewel Box) Dark nebula (Coal Sack)
$\begin{array}{c c c c c c c c c c c c c c c c c c c $	CRUX Α Dec. , , , , , , , , , , , , , , , , , , ,	USTRAL Mag. 0.83 1.25 1.63 2.80 ,ξ (4.04), η (4. Sep. 4.4 90.1 110.6 155.2 34.5 Mag. 4 - UM AUS Mag. 1.92 2.85 2.89	IS Spectrum B1+B3 B0 M3 B2 15). Mags 1.4, 1.9 1.0, 4.9 1.6, 6.7 9.5 4.0, 5.2 Dimensions ' 10 400 × 300 TRALE Spectrum K2	(Centaurus A) Proper name Acrux Type Open cluster * Crucis (Jewel Box) Dark nebula (Coal Sack) Proper name
$\begin{array}{c c c c c c c c c c c c c c c c c c c $	CRUX Α Dec. , , , , , , , , , , , , , , , , , , ,	USTRAL Mag. 0.83 1.25 1.63 2.80 ,ξ (4.04), η (4. Sep. 4.4 90.1 110.6 155.2 34.5 Mag. 4 - UM AUS Mag. 1.92 2.85 2.89	I S Spectrum B1+B3 B0 M3 B2 15). Mags 1.4, 1.9 1.6, 6.7 9.5 4.0, 5.2 Dimensions '10 400 × 300 T R A L E Spectrum K2 F5	(Centaurus A) Proper name Acrux Type Open cluster * Crucis (Jewel Box) Dark nebula (Coal Sack) Proper name
$\begin{array}{c c c c c c c c c c c c c c c c c c c $	CRUX Α Dec. , , , , , , , , , , , , , , , , , , ,	USTRAL Mag. 0.83 1.25 1.63 2.80 1.5 (4.04), η (4. Sep. 4.4 90.1 110.6 155.2 34.5 Mag. 4 - UMAUS Mag. 1.92 2.85 2.89 ε.ε(4.11).	I S Spectrum B1+B3 B0 M3 B2 15). Mags 1.4, 1.9 1.6, 6.7 9.5 4.0, 5.2 Dimensions '10 400 × 300 T R A L E Spectrum K2 F5	(Centaurus A) Proper name Acrux Type Open cluster * Crucis (Jewel Box) Dark nebula (Coal Sack) Proper name
$\begin{array}{c c c c c c c c c c c c c c c c c c c $	CRUX Α Dec. " 05 56 41 19 06 47 44 55 (3.59), μ ⁱ (4.03) P.A. 0115 202 031 082 017 BULAE Dec. " -60 20 -63 ANGULU Dec. " 01 39 25 50 40 46 (3.85), ε (4.03), BULAE Dec. "	USTRAL Mag. 0.83 1.25 1.63 2.80 ,ξ (4.04), η (4. Sep. 4.4 90.1 110.6 155.2 34.5 Mag. 4 - UM AUS Mag. 1.92 2.85 2.89 .ε (4.11). Mag.	I S Spectrum B1+B3 B0 M3 B2 15). Mags 1.4, 1.9 1.0, 4.9 1.0, 4.9 1.0, 4.9 1.0, 4.9 1.0, 5.2 Dimensions 10 400 × 300 T R A L E Spectrum K2 F5 A0 Dimensions	(Centaurus A) Proper name Acrux Type Open cluster Crucis (Jewel Box) Dark nebula (Coal Sack) Proper name Atria Type
$\begin{array}{c c c c c c c c c c c c c c c c c c c $	CRUX Α Dec. , , , , , , , , , , , , , , , , , , ,	USTRAL Mag. 0.83 1.25 1.63 2.80 1.5 (4.04), η (4. Sep. " 4.4 90.1 110.6 155.2 34.5 Mag. 4 - UMAUS Mag. 1.92 2.85 2.89 .ε (4.11).	I S Spectrum B1+B3 B0 M3 B2 15). Mags 1.4, 1.9 1.0, 4.9 1.6, 6.7 9.5 4.0, 5.2 Dimensions '0 400 × 300 T R A L E Spectrum K2 F5 A0	(Centaurus A) Proper name Acrux Type Open cluster × Crucis (Jewel Box) Dark nebula (Coal Sack) Proper name Atria

R.A. h m	s	0	Dec.	"	Mag.	Spectrum	Proper name
				13	3.19	FU	
	J						
R.A.		Dec.	Ρ.		Sep.	Mags	
				•	"		
4 42.5	-	64 59	23	Z	15.7	3.2, 8.6	
				Δ	RΔ		
	_	_		/\		_	_
	т ст	ARS	Dee		Man	C	D
	s	0	Dec.	"	way.	Spectrum	Proper name
7 25	18	-55	31 4	17	2.85	K3	
	50	-49			2.95	B3	Choo
	gintuu	0 4.0.01	(0.02), 0	(0.00),	1 (0.70), c (-		
R.A.	n	Dec. ,			Туре	Period (d)	Spectrum
6 39.	7 –	57 00	6.	0-6.9	Algol	4.42	В
NGC			De	ю с.	Mag.	Dimensions	Туре
6193			-48	46	5.2	15	Open cluster
		25.5	-48	25	8.1	7.1	Globular
							cluster
6362	17	31.9	-67	03	8.3	10.7	Globular
6397	17	40.7	-53	40	5.6	25.7	cluster Globular cluster
	R.A. h m 4 42 over maar LES R.A. h m 4 42.5 R.A. h m 7 25 7 31 7 25 over maar A B LE 6 58 R.A. h m 7 25 over maar A B LE M G G 382 G 362	R.A. h m s 4 42 28 ove magnitud LES R.A. h m 4 42.5 -4 HTEST ST R.A. h m h m s 7 25 18 7 31 50 6 58 37 7 25 23 ove magnitud A B LE R.A. h m 6 39.7 - T E R S A NI NGC R NGC R h 6 6352 17 6362 17	h m s ° 4 42 28 -64 ove magnitude 4.3; β 1 E E S R.A. Dec. h m ° ′ 4 42.5 -64 59 H T E S T S T A R S R.A. h m s ° 7 25 18 -55 7 31 50 -49 6 58 37 -55 7 25 23 -66 ove magnitude 4.3; δ 1 A B L E R.A. Dec. h m ° ′ 6 39.7 -57 00 T E R S A N D N E I NGC R.A. h m 6 6352 17 25.5 6362 17 31.9	HTEST STARS R.A. Dec. h m s -64 58 4 ove magnitude 4.3: β (4.07). LES R.A. Dec. P. h m \circ ' 4 42.5 -64 59 23 HTEST STARS R.A. Dec. h m s \circ ' 7 25 18 -55 31 4 7 31 50 -49 52 3 6 58 37 -55 59 2 6 58 37 -55 59 2 7 25 23 -56 22 3 ove magnitude 4.3: δ (3.62), θ ABLE R.A. Dec. Ra h m \circ ' (n 6 39.7 -57 00 6. TERS AND NEBULA NGC R.A. Dec. h m \circ (6. 15 45.1 -48 6352 17 25.5 -48 6362 17 31.9 -67	HTEST STARS R.A. Dec. h m s -64 58 43 ove magnitude 4.3: β (4.07). LES R.A. Dec. P.A. h m \circ ' \circ 4 42.5 -64 59 232 HTEST STARS R.A. Dec. h m s \circ ' " 7 25 18 -55 31 47 7 31 50 -49 52 34 6 58 37 -55 59 24 7 25 23 -56 22 39 ove magnitude 4.3: δ (3.62), θ (3.66), ABLE R.A. Dec. Range h m \circ ' (mags) 6 39.7 -57 00 6.0-6.9 TERS AND NEBULAE NGC R.A. Dec. h m \circ ' (mags) 6 39.7 -57 00 6.0-6.9 TERS AND NEBULAE NGC R.A. Dec. h m \circ ' (mags) 6 39.7 -57 00 6.0-6.9 15 25 25 25 26 16 41.3 -48 46 6 352 17 25.5 -48 25 6 362 17 31.9 -67 03	R.A. Dec. Mag. h m s \circ ' ''' ''' h m s \circ ' ''' ''' h m s \circ ' ''' ''' ove magnitude 4.3: β (4.07). ''' L E S R.A. Dec. P.A. h m ° \circ ''' ''' 4 42.5 -64 59 232 15.7 A R A H Dec. Mag. h m ° '' Mag. h m s \circ ''' Mag. h m s '' Mag. h m s '' Mag. 7 31 50 -49 52 34 2.95 6 58 37 -55 59 24 3.13 7 25 23 -56 22 39 3.34 ove magnitude 4.3: \circ (3.62), θ (3.66), η (3.76), ϵ^{i} (A A B L E R.A. Dec. Range h m ° '' (mags) 6 39.7 -57 00 6.0-6.9 Algol T ER S AND N E B U L A E Mag	HTEST STARS R.A. Dec. Mag. Spectrum h m s -64 58 43 3.19 F0 ove magnitude 4.3: β (4.07). :: : : : : : : : : : : : : : : : : : : : : : : : : : : : : : : : : : : : : : : : : : : : : : : : : : : : : : : : : : : : : : : : : : : : : : : : : : : : : : : : : : : : : : : : : : : : : : : : : : :

CIRCINUS

TELESCOPIUM

			is α: R.A itude 4.3		26m 58s.2, de 13).	c. −45° 58′ ()6", mag. 3.51	
V A F Star		BLES R.A.	De	c.	Range	Туре	Period	Spectru
	h	m	0	'	(mags)		(d)	
RR	20	04.2	-55	43	6.5-16.5	Z Andron	nedae –	F5p
					NOR	MA		

The only star in Norma above magnitude 4.3 is γ^{a} : R.A. 16h 19m 50s, dec. -50° 09' 20", mag. 4.02.

VA	RIA	BLES	;						
Sta	r	R.A.		Dec	. R	ange	Туре	Period	Spectrum
	ł	n m		•	′ (n	nags)		(d)	
S	16	5 18.9	-	-57	54 6.	1–6.8	Cepheid	9.75	F–G
CL	USI	TERS	AN	DN	EBULA	E			
M	С	NGC	B	.A.	D	ec.	Mag.	Dimensions	Туре
			h	m	0	'		· ·	
		6067	16	18.9	-54	13	5.6	13	Open cluster
	89	6087	16	18.9	-57	54	5.4	12	Open cluster
									(S Normae
									cluster)

LUPUS

Star	• · ·	R.A.		TARS	Dec.		Mag.	Spectrum	Proper name
α	14	41	56	-47	23	17	2.30	B1	Men
β	14	58	32	-43	08	02	2.68	B2	Ke Kouan
γ	15	35	08	-41	10	00	2.78	B3	
δ	15	21	22	-40	38	51	3.22	B2	
ε	15	22	41	-44	41	21	3.37	B3	
ζ	15	12	17	-52	05	57	3.41	G8	
ή	16	00	07	-38	23	48	3.41	B2	
	abov	e ma	ignitu	de 4.3: φ	(3.56)	, x (3.	72), π (3.89), χ (3	8.95), φ (4.05), λ	(4.05), 0 (4.23),
μ (4.2	27).		-						

VARIABLE Period Spectrum Star R.A. Dec. Range Type (mags) 5.4–6.0 m (d) 2.16 18.9 GG -40 B+A 47 β Lyrae 15 DOUBLES Star R.A. с Е S **R.A.** h Dec. P.A. Sep. Mags m 15 11.9 -48 44 144 26.8 3.9, 5.8 К CLUSTERS M NGC AND NEBULAE **R.A.** h r Dec. Mag. Dimensions Туре m 5822 15 16.8 -45 39 7 40 Open cluster

Grus, Phoenix, Tucana, Pavo, Indus,

G rus, the Crane, is much the most prominent of the four Southern Birds; one way to identify it is to continue the line from α and β Pegasi, in the Square, through Fomalhaut. The line of stars running from γ through β and on to ϵ and ζ really does give some impression of a bird in flight. The little pairs making up δ and μ give the impression of being wide doubles, though both are due to nothing more than line-of-sight effects.

Magnitudes -1 0 1 2 3 4 5 Variable star • • Galaxy 00 Planetary nebula $\phi \phi$ Gaseous nebula Globular cluster @ 🕀 Magellanic Cloud Of the two leaders of the Crane, α (Alnair) is a bluishwhite B-star, 150 light-years away and 100 times as luminous as the Sun. β (Al Dhanab) is an M-type giant, 228 light-years away and 750 Sun-power. The two are almost equally bright, and the contrast between the steely hue of Alnair and the warm orange of Al Dhanab is striking in binoculars – or even with the naked eye. Grus contains a number of faint galaxies, but there is not much of interest here for the user of a small telescope.

Phoenix was the mythological bird which periodically burned itself to ashes, though this did not perturb it in the least and it soon recovered. α (Ankaa) is the only bright star; it is of type K, decidedly orange, lying at a distance of 78 light-years. It is 75 times as luminous as the Sun. It makes up a triangle with Achernar in Eridanus and Al Dhanab in Grus, which is probably the best way to identify it.

The main object of interest is ζ Phoenicis, which is a typical Algol eclipsing binary with a range from magnitude 3.6 to 4.4; the variations are easy to follow with the naked eye, and there are suitable comparison stars in β (3.31), δ (3.95) and η (4.36). Both components are of type B. This is actually the brightest of all stars of its kind apart from Algol itself and λ Tauri.

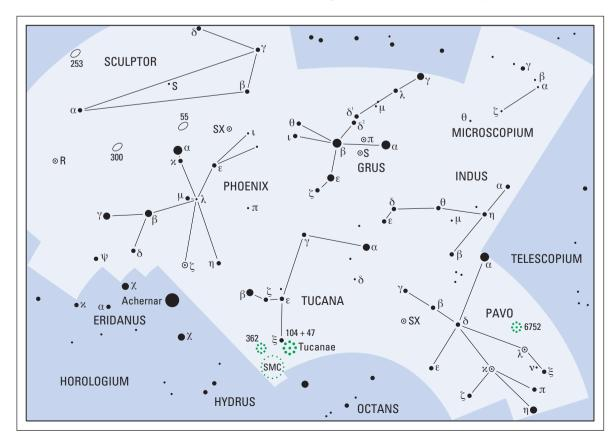
The interesting variable SX Phoenicis lies less than seven degrees west of Ankaa. It is a pulsating star of the δ Scuti type, with the remarkably short period of only 79 minutes, during which time the magnitude ranges between 7.1 and 7.5 – though the amplitude is not constant from one cycle to another. The spectrum, too, is variable, sometimes being of type A and at others more like type F. The distance is no more than 150 light-years, and the luminosity is roughly twice that of the Sun. Stars of this type are sometimes known as dwarf Cepheids. SX itself forms a triangle with Ankaa and ι (4.71), but the field is not very easy to identify without a telescope equipped with good setting circles.

Tucana, the Toucan. Though the dimmest of the Southern Birds, Tucana is graced by the presence of the Small Magellanic Cloud and two superb globular clusters. The brightest star is α , which is of type K and is decidedly orange; β is a wide double in a fine binocular field. The fainter component is a close binary.

The Small Cloud is very prominent with the naked eye; it is further away than the Large Cloud, but the two are connected by a 'bridge' of material, and are no more than 80,000 light-years apart. The Small Cloud contains objects of all kinds, including many short-period variables – in fact it was by studying these, in 1912, that Henrietta Leavitt was able to establish the period–luminosity relationship which has been so invaluable to astronomers. It has been suggested that the Small Cloud may be of complex form, and that we are seeing it almost 'end-on'.

Almost silhouetted against the Cloud is NGC104 (47 Tucanae), the brightest of all globular clusters apart from ω Centauri. It has even been claimed that 47 Tucanae is the more spectacular of the two, because it is small enough to be fitted into the same moderate-power telescopic field. It is surprisingly poor in variable stars, but there are several of the 'blue stragglers' referred to earlier; photographs taken with the Hubble Space Telescope resolve the cluster right through to its centre. It is about 15,000 light-years away. Telescopically, or even with binoculars, it is evident that its surface brightness is much greater than that of the Small Cloud.

NGC362 (C104) is another globular cluster in the same region. It is close to naked-eye visibility, and telescopically



The region of the 'Southern Birds' is apt to be somewhat confusing, because only Grus is distinctive, and the other Birds are comparatively ill formed – though in Tucana we find the Small Cloud of Magellan together with the splendid globular cluster 47 Tucanae. However, the fact that Achernar lies nearby is a help in identification. The other constellations in this map -Indus, Microscopium and Sculptor – are very obscure.

Microscopium, Sculptor

it is not greatly inferior to 47 Tucanae, though it is less than half the size.

Pavo, the Peacock, has one bright star, α , which can be found by using α Centauri and α Trianguli Australe as pointers; indeed, this is perhaps the best way of leading into the region of the Birds. α has no proper name, and is rather isolated from the rest of the constellation; it is of type B, 230 light-years away and 700 times as luminous as the Sun.

 κ Pavonis is a short-period variable with a range of from magnitude 3.9 to 4.7 and a period of just over 9 days; suitable comparison stars are ϵ (3.96), γ (4.22), ζ (4.01), ξ (4.36) and ν (4.64). (Avoid λ , which is itself a variable of uncertain type; the same comparison stars can be used.) κ Pavonis is of the W Virginis type and much the brightest member of the class. It was once known as a Type II Cepheid, but a W Virginis star is much less luminous than a classical Cepheid with the same period, and κ is no more than about four times as luminous as the Sun; its distance is 75 light-years.

The fine globular cluster NGC6752 (C93) lies not far from λ . It is easy to see with binoculars, and is moderately condensed; the distance is about 20,000 light-years. It seems to have been discovered by J. Dunlop in 1828.

Indus is a small constellation created by Bayer in 1603; its brightest star, α , forms a triangle with α Pavonis and Alnair in Grus. There is nothing here of immediate interest for the telescopic observer, but it is worth noting that ϵ Indi, of magnitude 5.69, is one of the nearest stars – just over 11 light-years away – and has only one-tenth the luminosity of the Sun, so that it is actually the feeblest star which can be seen with the naked eye.

If it could be observed from our standard distance of 10 parsecs (32.6 light-years), its apparent magnitude would be 7, and it would be invisible without optical aid. It is of type K, and orange in colour. Despite its low luminosity, it may be regarded as a fairly promising candidate for the centre of a planetary system.

Microscopium is a very dim constellation adjoining Grus and Piscis Australis. It was formerly included in the Southern Fish, so that γ was known as 1 Piscis Australis and ε as 4 Piscis Australis. It contains nothing of special note. α is an easy double (magnitudes 5.0 and 10.0, separation 20.5 seconds, position angle 166 degrees). There are also two Mira variables which can reach binocular visibility at maximum. U ranges from magnitude 7 to 14.4 in a period of 334 days, while S ranges between 7.8 and 14.3 in 209 days. Like most Mira stars they are of spectral type M, and are obviously orange-red.

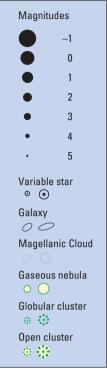
Microscopium was one of the numerous constellations introduced by Nicolas-Louis de Lacaille in his famous maps of the southern sky in 1752, but frankly it seems unworthy of a separate identity.

Sculptor is another one of Lacaille's groups; originally Apparatus Sculptoris, the Sculptor's Apparatus. It occupies the large triangle bounded by Fomalhaut, Ankaa in Phoenix, and Diphda in Cetus, but the only objects of interest are the various galaxies.

NGC253 (C65) lies almost edgewise on to us, and lies not far from α , close to the border between Sculptor and Cetus; it is a favourite photographic target. NGC55 (C72) lies near Ankaa on the border between Sculptor and Phoenix, and seems to be one of the nearest galaxies beyond the Local Group, lying at no more than 8 million light-years from us. Like NGC253 it is a spiral, seen almost edge-on; it is easy to identify and attractive to photograph. The south galactic pole lies in Sculptor, and the whole region is noticeably lacking in bright stars.

BRIGHTEST STARS Star R.A. Dec. Mag. Spectrum Proper name α 22 08 14 -46 57 40 1.74 B5 Alnair β 22 42 40 -46 53 05 2.11 M3 All Dhanab γ 21 53 56 -37 21 54 3.01 B8 Also above magnitude 4.3: (13.90), b' (3.97), b' (4.11), ((4.12), 0 (4.28) VARIABLES Spectrum Mag. Spectrum Mag. VARIABLES Star R.A. Dec. Range Type Period Spectrum π' 22 22.7 -45 57 5.4-6.7 Semi-reg. 150 S Star R.A. Dec. Mag. Spectrum Mag. Alot above π' 22 22.7 -44 26 07 3.31 G8 Alot above 0 0.26 17 -42 18 22 2.39
$\begin{array}{c ccccccccccccccccccccccccccccccccccc$
β 22 42 40 -46 53 05 2.11 M3 Al Dhanab γ 21 53 56 -37 21 54 3.01 B8 ε 22 48 33 -51 19 01 3.49 A2 Also above magnitude 4.3: (13.90), δ' (4.17), ξ (4.12), 0 (4.28) VARIABLES Samp Period Spectrum star R.A. Dec. Range Type Period Spectrum n' 22 22.7 -45 57 5.4-6.7 Semi-reg. 150 S star R.A. Dec. Mag. Spectrum Proper name n' 22 26.1 -48 26 6.0-15.0 Mira 401 M B CHTEST STARS Star R.A. Dec. Mag. Spectrum Ankaa Also above magnitude 4.3: ξ (3.6, max), ε (3.80), x (3.94), b (3.95). VARIABLES Star R.A. Dec. Mag. Algol
έ 22 48 33 -51 19 01 3.49 A2 Also above magnitude 4.3: (3.0), δ' (3.97), δ' (4.11), ζ (4.12), θ (4.28) VARIABLES Star R.A. Dec. Range (Mags) Type Period (4.28) Spectrum π' 22 22.7 -45 57 5.4-6.7 Semi-reg. 150 S s 22 26.1 -48 26 6.0-15.0 Mira 401 M PHOENIX BRIGHTEST STARS Star R.A. Dec. Mag. Spectrum Proper name a 00 26 17 -42 18 22 2.39 K0 Ankaa 3 01 06 3.41 K5 Also above magnitude 4.3: (3.6, max), ε (3.88), x (3.94), b (3.95). VARIABLES Star R.A. Dec. Range Type Period Spectrum b 01 08.4 -55 15 3.6-4.4 AlgoI 1.67 B+B Star R.A. Dec. Range Type Period Spectrum c 10 04.4 -55 15 3.6-4.4 AlgoI 1.67
VARIABLES Ra. Dec. Range (mags) Type Period (d) Spectrum (d) π' 22 22.7 -45 57 5.4-6.7 Semi-reg. 150 S s 22 26.1 -48 26 5.4-6.7 Semi-reg. 150 S s 22 26.1 -48 26 6.0-15.0 Mira 401 M PHOENIX BRIGHTEST STARS Star R.A. Dec. Mag. Spectrum Proper name α 00 26 17 -42 18 22 2.39 K0 Ankaa β 01 06 05 -46 43 07 3.31 G8 γ 01 08.4 Dec. Range Type Period G9 Spectrum Δlso above magnitude 4.3: (3.6, max), ε (3.80, x), ε (3.94), b (3.95). V Mag. Spectrum B+B SX 23 46.5
Star R.A. Dec. Range (mags) Type (mags) Period (d) Spectrum π' 22 22.7 -45 57 5.4-6.7 Semi-reg. Mira 150 S S 22 26.1 -48 26 6.0-15.0 Mira 401 M PHOENIX BRIGHTEST STARS Dec. Mag. Spectrum Proper name α 00 26 17 -42 18 22 2.39 K0 Ankaa β 01 06 05 -46 43 07 3.31 G8 γ 01 28 22 -43 19 06 3.41 K5 Also above magnitude 4.3: \$ (3.6, max), \$ (3.88), \$ (3.94), \$ (3.95). V ARIABLES Star R.A. Dec. Range Type Period Spectrum b m ° ' (mags) 1.67 B+B B Star R.A. Dec.
π' 22 22.7 -45 57 5.4-6.7 Semi-reg. 150 S S 22 26.1 -48 26 6.0-15.0 Mira 401 M PHOENIX BRIGHTEST STARS Star R.A. Dec. Mag. Spectrum Proper name α 00 26 17 -42 18 22 2.39 K0 Ankaa β 01 06 5 -46 43 07 3.31 G8 Ankaa Y OI 28 Q2 -42 Mag. Spectrum Proper name α 00 2.6 17 -42 18 22 2.39 K0 Ankaa β 01 08.4 -55 15 3.6-4.4 Algol 1.67 B+B SX 23 46.5 Mag. Spectrum h
BRIGHTEST STARS Dec. Mag. Spectrum Proper name α 00 26 17 -42 18 22 2.39 K0 Ankaa β 01 06 05 -46 43 07 3.31 G8 γ 01 28 22 -43 19 06 3.41 K5 Also above magnitude 4.3: (j (3.6, max), ε (3.88), × (3.94), δ (3.95). VARIABLES Spectrum (d) (d) ζ 01 08.4 -55 15 3.6-4.4 Algol 1.67 B+B SX 23 46.5 -41 35 6.8-7.5 δ Scuti 0.055 A-F UCCANA BrightTEST STARS Star R.A. Dec. Mag. Spectrum Proper name Δ 22 18 30 -60 15 35 2.86 K3 Also above magnitude 4.3: β (3.7, combined), γ (3.99), ξ (4.23). DOUBLES Mag. Spe
BRIGHTEST STARS Dec. Mag. Spectrum Proper name α 00 26 17 -42 18 22 2.39 K0 Ankaa γ 01 06 05 -46 43 07 3.31 G8 γ 01 28 22 -43 19 06 3.41 K5 Also above magnitude 4.3: ξ (3.6, max), ε (3.89), x (3.94), δ (3.95). V V R A K5 V ARIABLES Star R.A. Dec. Range Type Period Spectrum b m ° (mags) (d) 1.67 B+B SX 23 46.5 -41 35 6.8-7.5 ô Socuti 0.055 A-F BRIGHTEST STARS Star R.A. Dec. Mag. Spectrum Proper name a 22 18 30 -60 15 35 2.86 K3 Also above magnitude 4.3: β (3.7, combine
h m s ° ' ' ' ' ' ' ' ' ' ' ' ' ' ' ' ' ' ' ' ' ' ' ' ' ' ' ' ' ' ' ' ' ' ' ' ' ' ' ' ' ' ' ' ' ' ' ' ' ' ' ' ' ' ' ' ' ' ' ' ' ' ' ' ' ' ' ' ' ' ' ' ' ' ' ' ' ' ' ' ' ' ' ' ' ' ' ' ' ' ' ' ' ' ' ' ' ' ' ' ' ' ' ' ' ' ' ' ' ' ' ' ' <th'< th=""> <th'< th=""> <th'< th=""></th'<></th'<></th'<>
$\begin{array}{c ccccccccccccccccccccccccccccccccccc$
Also above magnitude 4.3: ξ (3.6, max), ε (3.88), x (3.94), δ (3.95). V A R I A B L E S Star R.A. Dec. Range Type Period Spectrum ζ 01 08.4 -55 15 3.6-4.4 Algol 1.67 B+B SX 23 46.5 -41 35 6.8-7.5 δ Scuti 0.055 A-F TUCANA BRIGHTEST STARS Star R.A. Dec. Mag. Spectrum Proper name h m s -60 15 35 2.86 K3 Also above magnitude 4.3: β (3.7, combined), γ (3.99), ξ (4.23). DOUBLES Star R.A. Dec. Mags m o '''''''''''''''''''''''''''''''''''
Star R.A. Dec. Range (mags) Type (d) Period (d) Spectrum (d) 5 01 08.4 -55 15 3.6-4.4 Algol 1.67 B+B 5X 23 46.5 -41 35 6.8-7.5 & Scuti 0.055 A-F T U C A N A T U C A N A BRIGHTEST STARS Star R.A. Dec. Mag. Spectrum Proper name h m s o '<''
$\begin{array}{c ccccccccccccccccccccccccccccccccccc$
SX 23 46.5 -41 35 6.8-7.5 δ Scuti 0.055 A-F TUCANA BRIGHTEST STARS Star R.A. Dec. Mag. Spectrum Proper name α 22 18 30 -60 15 35 2.86 K3 Also above magnitude 4.3: β (3.7, combined), γ (3.99), ξ (4.23). DO UBLES Mags Mags Mags b m ° ° ° ° ° Mags Mags β 00 31.5 -62 58 169 27.1 4.4, 4.8; B is a close binary (444y) x 01 15.8 -68 53 336 5.4 5.1, 7.3 CLUSTERS AND NEBULAE M C NGC R.A. Dec. Mag. Dimensions Type 00 53 -72 50 2.3 280 × 160 Galaxy; Small Cloud of
$\begin{array}{c c c c c c c c c c c c c c c c c c c $
Star R.A. Dec. Mag. Spectrum Proper name h m s o' " " Mag. Spectrum Proper name a 22 18 30 -60 15 35 2.86 K3 Also above magnitude 4.3: β (3.7, combined), γ (3.99), ξ (4.23). Mags Mags Mags Mags DOUBLES Star R.A. Dec. P.A. Sep. Mags β 00 31.5 -62 58 169 27.1 4.4, 4.8; B is a close binary (444y) x 01 15.8 -68 53 336 5.4 5.1, 7.3 CLUSTERS AND NEBULAE Mag. Dimensions Type ' ' ' h m ° ' O 2.3 280 × 160 Galaxy; Small Cloud of
$\begin{array}{c ccccccccccccccccccccccccccccccccccc$
$ \begin{array}{c c c c c c c c c c c c c c c c c c c $
$ \begin{array}{cccccccccccccccccccccccccccccccccccc$
x 01 15.8 -68 53 336 5.4 5.1, 7.3 CLUSTERS AND NEBULAE M C NGC R.A. Dec. Mag. Dimensions Type h m ° ' Galaxy; Small Cloud of
CLUSTERS AND NEBULAE Mag. Dimensions Type M C NGC R.A. Dec. Mag. Dimensions Type h m -72 50 2.3 280 × 160 Galaxy; Small Cloud of
M C NGC R.A. Dec. Mag. Dimensions Type h m ° ' ' ' ' Galaxy; Small 00 53 -72 50 2.3 280 × 160 Galaxy; Small Cloud of Cloud of Cloud of Cloud of Cloud of
00 53 −72 50 2.3 280 × 160 Galaxy; Small Cloud of
Magellan 106 104 00 24.1 –72 05 4.0 30.9 Globular cluster;
100 104 00 24.1 72 03 4.0 30.9 Globular dister, 47 Tucanæ 104 362 01 03.2 -70 51 6.6 12.9 Globular cluster
PAVO
BRIGHTEST STARS
Star R.A. Dec. Mag. Spectrum Proper name h m s ' '' ''
$ \begin{array}{cccccccccccccccccccccccccccccccccccc$
λ 18 52 13 -62 11 16 3.4 (max) B1 Also above magnitude 4.3: δ (3.56), η (3.62), \varkappa (3.9 max), ϵ (3.96), ζ (4.01), γ (4.22).
VARIABLES Star R.A. Dec. Range Type Period Spectrum
h m ° ′ (mags) (d) × 18 56.9 –67 14 3.9–4.7 W Virginis 9.09 F
λ 18 52.2 -62 11 3.4-4.3 Irregular - B SX 21 28.7 -69 30 5.4-6.0 Semi-reg. 50 M
CLUSTERS AND NEBULAE M C NGC R.A. Dec. Mag. Dimensions Type
h m ° ′ ′ ′ ′ ′ Globular cluster
INDUS
BRIGHTEST STARS
Star R.A. Dec. Mag. Spectrum Proper name h m s ' '' '' '' '' '' '' '' '' '' '' '' '' '' '' '' '' '' '' '' '' '' '' '' '' '' '' '' '' '' '' '' '' '' '' '' '' '' '' '' '' '' '' '' '' '' '' '' '' '' '' '' '' '' '' '' '' '' '' '' '' '' '' '' '' '' '' '' '' '' '' '' '' '' '' '' '' '' '' '' '' '' '' '' '' '' '' '' '' '' ''
α 20 37 34 -47 17 29 3.11 K0 Persian Also above magnitude 4.3: β (3.65).
MICROSCOPIUM
The brightest star is γ: R.A. 21h 01m 17s.3, dec. –32° 5′ 28″, mag. 4.67. It was formerly known as 1 Piscis Australis.
S C U L P T O R
The brightest star is α: R.A. 00h 58m 36s.3, dec. –29° 21' 27", mag. 4.31.
VARIABLES Star R.A. Dec. Range Type Period Spectrum
VARIABLES
VARIABLES Dec. Range Type Period Spectrum h m ° (mags) (d)
VARIABLES Dec. Range Type Period Spectrum h m ° (mags) (d)
VARIABLES Dec. Range Type Period Spectrum h m ' (mags) (d) (d) S 00 15.4 -32 03 5.5–13.6 Mira 365.3 M R 01 27.0 -32 33 5.8–7.7 Semi-reg. 370 N CLUSTERS AND NEBULAE Clusters Clusters Semi-reg. Semi-reg.

Eridanus (southern), Horologium, Caelum, Dorado, Reticulum,



COLUMBA

Fridanus, the River, stretches down into the far south, ending at Achernar, which is the ninth brightest star in the sky; it is 144 light-years away, and 1000 times as luminous as the Sun. It can be seen from anywhere south of Cairo; from New Zealand it is circumpolar.

There is a minor mystery attached to Acamar, or θ Eridani. Ptolemy ranked it as of the first magnitude, and seems to have referred to it as 'the last in the River', but it is now little brighter than magnitude 3. It is not likely to have faded, and it is just possible that Ptolemy had heard reports of Achernar, which is not visible from Alexandria - though Acamar can be seen, low over the horizon. Acamar, 55 light-years away, is a splendid double, with one component rather brighter than the other; both are white, of type A, and are respectively 50 and 17 times more luminous than the Sun.

Horologium is one of Lacaille's obscure constellations, bordering Eridanus. The only object of any note is the red Mira variable R Horologii, which can rise to magnitude 4.7 at maximum. It is rather isolated, but χ and φ Eridani, near Achernar, point more or less to it.

Caelum is another Lacaille addition: he seems to have had a fondness for sculpture, since Caelum was originally Caela Sculptoris, the Sculptor's Tools. There is nothing of interest here; the constellation borders Columba and Dorado.

Dorado, the Swordfish, once commonly known as Xiphias. It lies between Achernar and Canopus. The most notable CAELUM PHOENIX **ERIDANUS** α. HOROLOGIUM ΘR Achernar ۰ζ

star is β , which is a bright Cepheid variable; it has a period of over 9 days, and is therefore considerably more luminous than δ Cephei itself. If its distance is correctly given in the Cambridge catalogue, it is 7500 light-years away, with a peak luminosity 200,000 times that of the Sun.

Most of the Large Magellanic Cloud lies in Dorado, and here we have the superb nebula 30 Doradûs, probably the finest in the sky. The Large Cloud, 169,000 light-years away, was once classed as an irregular galaxy, but shows clear indications of barred spirality. It remains visible with the naked eye even in moonlight, and is of unique importance to astronomers - which is partly why so many of the latest large telescopes have been sited in latitudes from which the Cloud is accessible. There have been various novae in it, and the spectacular supernova of 1987. Reticulum was originally Reticulus Rhomboidalis, the Rhomboidal Net. It is a small but compact group bordering Eridanus and Hydrus, not far from Achernar and the Large Cloud. Of its leading stars, β (3.85), γ (4.51), δ (4.56) and ϵ (4.44) are all orange, with K- or M-type spectra, so that they are quite distinctive. The Mira variable R Reticuli, with a magnitude range of from 6.5 to 14, lies in the same wide field with α , and when near maximum is a binocular object. Close beside it is R Doradûs, just across the boundary of the Swordfish, which is a red semi-regular star always within binocular range.

Hydrus, the Little Snake, is easy enough to find, though it is far from striking. α and β are relatively nearby stars;

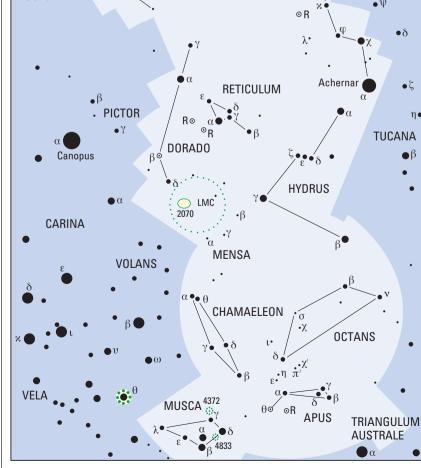
The region of the south celestial pole is decidedly barren; if there is any mist, for example, the whole area of the sky will appear completely blank, and even against a dark sky the south polar star, σ Octantis, is none too easy to identify. The nearest reasonably bright star to the pole is

n

 β Hydri, but the distance is almost 13°. The polar area is divided up into small constellations, few of which are easy to locate, but the Large Cloud of Magellan is present, mainly in Dorado but extending into Mensa. It is also worth noting that Achernar lies fairly close to α Hydri.



▲ Large Magellanic Cloud (left) and Small Magellanic Cloud (right) are the nearest notable galaxies: the LMC is 169,000 light-years away, the SMC slightly further.



Hydrus, Mensa, Chamaeleon, Musca, Apus, Octans

 α is at a distance of 36 light-years, and β , at less than 21 light-years, is even closer. Since β is a G-type star, only 2¹/₂ times as luminous as the Sun, it may well have a system of planets, though we have no proof. It is a mere 12 degrees away from the south celestial pole.

Mensa is yet another Lacaille creation, originally Mons Mensae, the Table Mountain. It has the unenviable distinction of being the only constellation with no star as bright as the fifth magnitude, but at least a small part of the Large Magellanic Cloud extends into it.

Chamaeleon. Another dim group. The best way to find it is to follow a line from t Carinae, in the false cross, through Miaplacidus (β Carinae) and extend it for some distance. The four leading stars of Chamaeleon, α (4.07), β (4.26), γ (4.11) and δ (4.45), are arranged in a diamond pattern; β lies roughly between Miaplacidus and α Trianguli Australe.

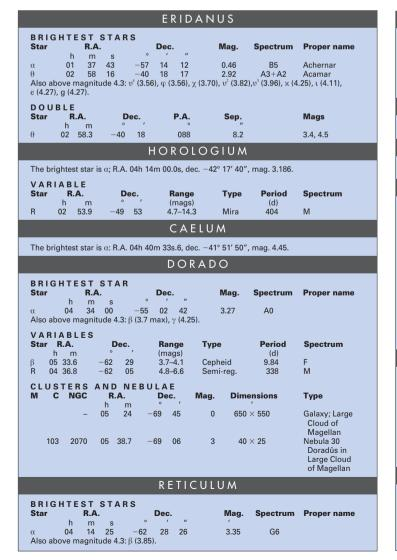
Musca Australis, the Southern Fly, generally known simply as Musca (there used to be a Musca Borealis, in the northern hemisphere, but this has now disappeared from our maps; no doubt somebody has swatted it). There are two bright globular clusters, NGC4833 (C105) near δ and NGC4372 (C108) near γ . They are not easy to locate with binoculars, but are well seen in a small telescope.

Apus was added to the sky by Bayer in 1603, originally under the name of Avis Indica, the Bird of Paradise. To find it, take a line from α Centauri through α Circini and continue until you come to α Apodis; the other main stars of the constellation – γ , δ and ϵ – make up a small triangle. δ is a red M-type star, and has a K-type companion at a separation of 103 seconds of arc. θ , in the same wide field with α , is a semi-regular variable which is generally within binocular range; also in the field is R Apodis, which is below magnitude five and suspected of variability.

Octans lies nearest to the pole. The brightest star in the southernmost constellation is v, which is a K-type orange giant 75 times as luminous as the Sun. The south polar star, σ Octantis, is only of magnitude 5.5, and is not too easy to locate at first glance. A good method, using 7-power binoculars, is as follows:

Identify α Apodis, as given above. In the same field as α Apodis are two faint stars, ε Apodis (5.2) and η Apodis (5.0). These point straight to the orange δ Octantis (4.3), which has two dim stars, π^1 and π^2 Octantis, close beside it. Now put δ Octantis at the edge of the field, and continue the line from Apus. χ Octantis (5.2) will be on the far side of the field; centre it, and you will see two more stars of about the same brightness, σ and ι . These three are in the same field, and make up a triangle. The south polar star, σ , is the second in order from δ . Using 12-power binoculars, the three are in the same field with υ (5.7).

 σ Octantis is of type F, and is less than seven times as luminous as the Sun, so that it pales in comparison with the northern Polaris. The pole is moving slowly away from it, and the separation will have grown to a full degree by the end of the century.



		ΗYD	RUS			
	TSTARS R.A. ms°	Dec. "	Mag.	Spectrum	Proper name	
α 01 5 γ 03 4	25 46 -77 68 46 -61 67 14 -74 nitude 4.3: δ (4.09)	15 15 34 12 14 20	2.80 2.86 3.24	G1 F0 M0		
Also above magi	mtude 4.3. 0 (4.09)	MEN	ISA			
	r is α: R.A. 6h 10m he Large Cloud of					
	(НАМА	ELEON			
	nr is α: R.A. 08h 18 nitude 4.3: γ (4.11)		-76° 55′ 10″	, mag. 4.07.		
		MUS	СA			
BRIGHTEST Star R	. A .	Dec.	Mag.	Spectrum	Proper name	
$\begin{array}{cccc} \alpha & 12 & 3 \\ \beta & 12 & 4 \\ \mbox{Also above magn} \end{array}$	11 5	08 07 06 29 , λ (3.64), γ (3	2.69 3.05 .87), ε (4.11).	B3 B3		
DOUBLE Star R.A.	Dec.	P.A.	Sep.	Mags		
h m β 12 46.3	-68 06	014	1.4	4.7, 5.1	Binary; period many centuries	
CLUSTERS M C NGC	AND NEBU R.A.	LAE Dec.	Mag. D	imensions	Туре	
105 4833 108 4372	h m 13 00 -7 12 25.8 -7		7.3 7.8	13.5 18.6	Globular cluster Globular cluster	
APUS						
	r is α: R.A. 14h 47 nitude 4.3: γ (3.89)		-79° 02′ 41″	, mag. 3.83.		
VARIABLES Star R.A. h m	Dec.	Range (mags)	Туре	Period (d)	Spectrum	
θ 14 05.3 DOUBLE	-76 48	6.4-8.6	Semi-reg.	119	М	
Star R.A. h m	Dec.	P.A.	Sep.	Mags		
δ 16 20.3	-78 41	012 O C T /		4.7, 5.1	_	
	ır is γ: R.A. 21h 41r star is σ: R.A. 20h	n 29s dec. –7	7° 23′ 24″, m			
VARIABLES Star R.A.	Dec.	Range	Туре	Period	Spectrum	
h m	-80 26	(mags) 4.9–5.4	Semi-reg.	(d) 55	M	

The Practical Astronomer

My 22-cm (8'/2-inch) telescope in its weatherproof housing at home in Selsey – a practical proposition for most amateur astronomers.

The Beginner's Guide to the Sky

Most people take at least a passing interest in astronomy; after all, the skies are all around us, and not even the most myopic observer can fail to appreciate the Sun, the Moon and the stars! But astronomy as a serious hobby is quite another matter.

Let it be said at the outset that astronomy as a hobby, and astronomy as a career are two very different things. The professional astronomer must have a science degree, and there is no short cut, but the amateur needs nothing but interest and enthusiasm, and astronomy is still the one science in which amateurs can, and do, carry out really valuable research.

One popular misconception is that a large, expensive telescope is necessary. This is quite wrong. Much can be done with very limited equipment, or even none at all. So let us begin at the very beginning.

The first step is to do some reading, and absorb the basic facts. Next, obtain an outline star map and learn your way around the night sky. If tackled systematically, it takes a surprisingly short time; because the stars do not move perceptibly in relation to each other, a constellation can always be found again after it has been initially identified. The best procedure is to select one of two constellations which are glaringly obvious, such as Orion, the Great Bear or (in the southern hemisphere) the Southern Cross, and use them as guides to the less prominent groups. Remember, too, that there are only a few thousand naked-eye stars, and the main patterns stand out clearly, while the planets can soon be tracked down; Venus and Jupiter are far brighter than any star, while Mars is distinguished by its strong red hue. Only Saturn can look confusingly stellar.

A converted camera

▼ Light pollution. This picture of Dublin taken at midnight from a hill overlooking the city shows the effect of unshielded light on the sky.

mount.

tripod will also serve quite

satisfactorily as a binocular

Cameras can be introduced at an early stage. Any camera capable of giving a time-exposure will do; pictures of star trails, for instance, can be really spectacular, particularly if taken against a dramatic background. You may also pick up a meteor, or an artificial satellite which crawls across the field of view while the exposure is being made.

The naked-eye observer can do some valuable work. Meteor studies are important, both visually and photographically, and so are observations of aurorae, though admittedly these are limited to people who live at fairly high latitudes. Some variable stars are well within nakedeye range; Betelgeux in Orion and γ Cassiopeiae, the middle star of the W Pattern, are two examples, and it is fascinating to watch the steady fading and subsequent brightening of eclipsing binaries such as Algol.

However, sooner or later the question of buying optical equipment will arise. The essential here is to avoid the temptation to go straight round to the nearest camera shop and spend a few tens of pounds or dollars (or even more than a hundred) on a very small telescope. It may look nice, but it is not likely to be of much use, and the obvious alternative is to invest in binoculars, which have most of the advantages of a small telescope apart from sheer magnification and few of the drawbacks. They can also, of course, be used for other more mundane activities such as bird-watching.

The main disadvantage of binoculars is that the magnification is generally fixed. Zoom pairs, with variable magnification, are obtainable, but on the whole, it is probably better to accept the fixed-power limitation. With increased aperture and magnification, the field of view

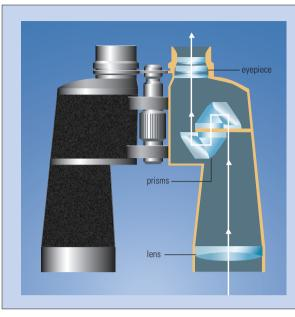


A 'neck' attachment

can be bought or made which will make it possible to hold the binoculars steady. James Savile demonstrates. becomes smaller and the binoculars become heavier. Beyond a magnification of about $\times 12$, some sort of a mounting or tripod is desirable. A word of warning, too: every time you pick up the binoculars, even for a moment, loop the safety-cord round your neck. Fail to do so, and it is only a question of time before the binoculars are dropped, with disastrous results.

The Moon is a constant source of enjoyment to the binocular-user; the mountains, craters, valleys and rays are beautifully brought out, and it takes very little time to learn the main features. The Sun is emphatically to be avoided (never use binoculars to look at it, even with the addition of a dark filter), but there is plenty to see among the stars. Binoculars bring out the diverse colours really well; there are clusters, groups, rich fields, and nebulae. And there is always the chance that we will be treated to the spectacle of a bright comet. This has not happened often in recent years, though of course the brilliant comets Hyakutake (1996) and Hale–Bopp (1997) were spectacular.

These, then, are the first steps in home astronomy. If your interest is maintained, it will then be time to consider obtaining a telescope.



◄ Orion, photographed over a saguaro cactus near Tucson, Arizona, USA. This photograph was taken by David Cortner using a simple hand-driven mounting which tracks the stars by turning a screw at the correct rate.

Binoculars

Binoculars are graded according to their magnification and their aperture, which is always given in millimetres. Thus a 7×50 pair yields a magnification of seven, with each object-glass 50 mm in diameter. If only one pair is to be obtained, this is probably a wise choice, because binoculars of this type have a wide field and are lightweight enough to be 'handy'.

▼ Star trails. Using an ordinary camera, a standard film and a long exposure, it is possible to make pictures of star trails, showing the apparent movement of the heavens. I took this picture at La Silla, in Chile, in 1990. The prominent trail to the far left is Jupiter. The trail above and to the right of the dome is Betelgeux.

Choosing a Telescope


stronomical telescopes are of two basic types. First A there is the refractor, which collects its light by means of a glass lens (or combination of lenses) known as an objective or object-glass. Secondly there is the reflector, in which light is collected by a curved mirror. The aperture of the telescope is determined by the diameter of the objectglass (for a refractor) or the main mirror (for a reflector). In each case the actual magnification is done by a smaller lens known as an eyepiece or ocular. Obviously, the larger the aperture of the telescope, the more light can be collected, and the higher the magnification which can be used.

Each type of instrument has its own advantages, and also its own drawbacks. Aperture for aperture, the refractor is the more effective, and it also needs comparatively little maintenance; but it is much more expensive than a reflector of equivalent light-grasp, and it is less portable.

There are various forms of reflectors, of which the most common is the Newtonian; here the main mirror is parabolic, and the secondary mirror is flat. The main problem is that the mirrors need periodical re-coating with some reflective substance, usually aluminium, and they are always liable to go out of adjustment. Compound telescopes such as Schmidt-Cassegrains are becoming very popular, and have the advantage of being more portable than Newtonians, but unfortunately they are very costly.

In choosing a telescope, much depends upon the main interests of the observer; for example, anyone who intends to concentrate on the Sun will be wise to select a refractor, while the deep-sky enthusiast will prefer a reflector. Moreover, there is always the temptation to begin with a very small telescope - say a 5-centimetre (2-inch) refractor, or a 7.5-centimetre (3-inch) Newtonian - which will cost a relatively small sum. This is emphatically not to be recommended. A telescope of this kind may look nice, but the mounting will probably be unsteady, and the field of view will be small. Moreover, there is the question of magnification. In general, it is true to say that the maximum useful power for a telescope of good optical quality is \times 20 per centimetre of aperture (\times 50 per inch) – so that, for example, a 7.5-centimetre (3-inch) reflector will bear no more than a power of 150. If you use too high a power, the image will be so faint that it will be completely useless. If you see a telescope which is advertised by its magnifying power only, avoid it; it is the aperture which matters, at least 7.5 centimetres (3 inches) for a refractor and 15 centimetres (6 inches) for a reflector for serious work.

Take care with the choice of eyepieces. At least three will be necessary: one giving low power (wide views), one moderate power (general views) and one high power (for more detailed views, particularly of the Moon).



mount is more than twice same aperture, but offers the ability to do detailed lunar and planetary work image which results from

Scale indicating declination, the telescope's 'east to west'

266



▲ Seen with naked eye, the Full Moon will be covered by the thickness of a pencil held at arm's length. The seas may be observed, but it is difficult to see more detailed features.

Through a small telescope or binoculars far more detail on the Moon's surface becomes visible.

▼ Dobsonian. Lacking all frills such as fine adjustments for declination and right ascension, it offers the maximum power for minimum outlay. For about the same price as an 11.5-cm (4½-inch) Newtonian reflector, significantly more power for deep sky observations is available with this 15-cm (6-inch) Dobsonian. It cannot be mechanically guided and is unsuitable for lunar and planetary observations.



▼ Newtonian reflector. Reflectors are readily available and relatively cheap. However, reflectors with objectives less than 15 cm (6 inches) should be avoided by those intending to undertake serious observing. ▼ Schmidt-Cassegrain. A 25-cm (10-inch) Schmidt-Cassegrain with automatic high-speed slewing and go-to facilities controlled by a handset. Modern instruments such as this offer a high degree of sophistication even to beginners who can programme the telescope to seek out many deep-sky objects in rapid succession.

Home Observatories

S mall telescopes are portable; larger ones are not. It may well be that the serious amateur observer will want to set up a telescope in a permanent position, and this means building an observatory, which is not nearly so difficult as might be imagined, and is well within the scope of most people.

The simplest form is the run-off shed. Here, the shed is run on rails, and is simply moved back when the telescope is to be used. It is wise to make the shed in two parts which meet in the middle; if the shed is a single construction, it has to have a door, which must be either hinged or removable. If hinged, it flaps; if it is removable, there are problems when trying to replace it in the dark with a wind blowing, as it tends to act as an effective sail! The main disadvantage is that the user is unprotected during observation, stray light can be a nuisance, and any strong breeze can shake the telescope.

For a refractor, a run-off roof arrangement is suitable. The slidable portion can either be the top half of the shed, or merely the actual roof, and an arrangement involving bicycle-chains and a hand crank is relatively simple to construct. This is excellent for a refractor, but less so for a Newtonian or Cassegrain reflector, because here we have to contend with a restricted view of the sky.

A 'dome' need not be a graceful construction; it can even be square (a contradiction in terms!) and mounted on a circular rail, so that the entire building revolves and there is a removable section of the roof. This is suitable for a relatively small instrument, though larger 'total rotators' become so heavy that they tend to stick.

> ◄ The author's run-off shed for his 32-cm (12.5-inch) reflector. The shed is in two parts which run back on rails in opposite directions.

▼ The author's 39-cm (15-inch) Newtonian reflector at Selsey. The mounting is of the fork type. One form of dome is what can be called the weddingcake pattern. The walls can be permanent, so that the upper part rotates on a rail; the viewing portion of the roof can be hinged, so that it is simply swung back (this is easier than completely removing it). A true dome looks much more decorative, though the hemispherical section is much more difficult to make.

Certainly there is a great deal to be said for observing from inside a dome rather than in the open air, but there are a few points to be borne in mind. First, take care about the siting; make sure that you remain as clear as possible from inconvenient trees and nearby lights. Secondly, make sure that you cannot be obstructed. An observatory which is not anchored down comes into the category of a portable building, and is not subject to planning permission, which is important to remember if you happen to have an awkward local council. Finally, ensure that everything is secure. Today, when law and order has broken down so completely, it is essential to take all possible precautions – something which was much less pressing 20 years ago, and which we hope will again be less pressing 20 years hence.

> ▲ Auckland Observatory, New Zealand. This contains a 51-cm (20-inch) reflector, and is a fine example

of an amateur-built and amateur-run observatory which produces work of full professional standard.

▼ Jerry Gunn's computercontrolled 20-cm (8-inch) Schmidt-Cassegrain telescope in a simple box enclosure. The observatory and telescope are operated remotely by the observer by phone line from 48 km (30 miles) away in Hanna City, Illinois, USA. The observatory lid opens by remote control, and a CCD camera attached to the telescope sends images back to Gunn in his basement in Peoria. He uses the system to monitor the brightness changes in variable stars.

The Mountain Skies

Observatory built by Curtis MacDonald, near Laramie, Wyoming, USA. It houses a 31-cm (12.5-inch) Newtonian reflector with a 12-cm (5-inch) refractor on the same mounting. The dome has a wooden framework covered with Masonite and painted with exterior latex. This photograph was taken by moonlight with Comet Hale-Bopp in the background.

Glossary

Α

Aberration of starlight: The apparent displacement of a star from its true position in the sky due to the fact that light has a definite velocity (299,792.5 kilometres per second). The Earth is moving around the Sun, and thus the starlight seems to reach it 'at an angle'. The apparent positions of stars may be affected by up to 20.5 seconds of arc.

Absolute magnitude: The apparent magnitude that a star would have if it were observed from a standard distance of 10 parsecs, or 32.6 light-years. The absolute magnitude of the Sun is +4.8.

Absolute zero: The lowest limit of temperature: -273.16 degrees C. This value is used as the starting point for the Kelvin scale of temperature, so that absolute zero = 0 Kelvin.

Absorption of light in space: Space is not completely empty, as used to be thought. There is appreciable material spread between the planets, and there is also material between the stars; the light from remote objects is therefore absorbed and reddened. This effect has to be taken into account in all investigations of very distant objects.

Absorption spectrum: A spectrum made up of dark lines against a bright continuous background. The Sun has an absorption spectrum; the bright background or continuous spectrum is due to the Sun's brilliant surface (**photosphere**), while the dark absorption lines are produced by the solar atmosphere. These dark lines occur because the atoms in the solar atmosphere absorb certain characteristic wavelengths from the continuous spectrum of the photosphere.

Acceleration: Rate of change of velocity. Conventionally, increase of velocity is termed acceleration; decrease of velocity is termed deceleration, or negative acceleration.

Aerolite: A meteorite whose composition is stony.

Aeropause: A term used to denote that region of the atmosphere where the air-density has become so slight as to be disregarded for all practical purposes. It has no sharp boundary, and is merely the transition zone between 'atmosphere' and 'space'.

Airglow: The faint natural luminosity of the night sky due to reactions in the Earth's upper atmosphere.

Air resistance: Resistance to a moving body caused by the presence of **atmosphere**. An artificial satellite will continue in orbit indefinitely only if its entire orbit is such that the satellite never enters regions where air resistance is appreciable.

Airy disk: The apparent size of a star's disk produced even by a perfect optical system. Since the star can never be focused perfectly, 84 per cent of the light will concentrate into a single disk, and 16 per cent into a system of surrounding rings.

Albedo: The reflecting power of a planet or other non-luminous body. A perfect reflector would have an albedo of 100 per cent. **Altazimuth mount:** A telescope mounting in which the instrument can move freely in both **altitude** and **azimuth**. Modern computers make it possible to drive telescopes of this sort effectively, and most new large telescopes are on altazimuth mountings.

Altitude: The angular distance of a celestial body above the horizon, ranging from 0 degrees at the horizon to 90 degrees at the **zenith**.

Ångström unit: The unit for measuring the wavelength of light and other electromagnetic vibrations. It is equal to 100 millionth part of a centimetre. Visible light ranges from about 7500 Å (red) down to about 3900 Å (violet).

Antenna: A conductor, or system of conductors, for radiating or receiving radio waves. Systems of antennae coupled together to increase sensitivity, or to obtain directional effects, are known as antenna arrays, or as radio telescopes when used in **radio** astronomy.

Apastron: The point in the orbit of a **binary** system where the stars are at their furthest from each other. The closest point is known as the **periastron**.

Aphelion: The orbital position of a planet or other body when it is furthest from the Sun. The closest point is known as the **perihelion**.

Apogee: The point in the orbit of the Moon or an artificial satellite at which the body is furthest from the Earth. The closest point is known as the **perigee**.

Arc, degree of: One 360th part of a full circle (360°).

Arc minute, arc second: One 60th part of a degree of arc. One minute of arc (1') is in turn divided into 60 seconds of arc (60").

Ashen light: The faint luminosity of the night side of the planet Venus, seen when Venus is in the crescent stage. It is probably a genuine phenomenon rather than a contrast effect, but its cause is not certainly known.

Asteroids: The minor planets, most of which move around the Sun between the orbits of Mars and Jupiter. Several thousands of asteroids are known; much the largest is Ceres, whose diameter is 1003 kilometres. Only one asteroid (Vesta) is ever visible with the naked eye.

Astrology: A pseudo-science which claims to link the positions of the planets with human destinies. It has no scientific foundation.

Astronomical unit: The distance between the Earth and the Sun. It is equal to 149,597,900 kilometres, usually rounded off to 150 million kilometres.

Astrophysics: The application of the laws and principles of physics to all branches of astronomy. It has often been defined as 'the physics and chemistry of the stars'.

Atmosphere: The gaseous mantle surrounding a planet or other body. It can have no definite boundary,

but merely thins out until the density is no greater than that of surrounding space.

Atom: The smallest unit of a chemical element which retains its own particular character. (Of the 92 elements known to occur naturally, hydrogen is the lightest and uranium is the heaviest.)

Aurorae (polar lights): Aurora Borealis in the northern hemisphere, Aurora Australis in the southern. They are glows in the upper atmosphere, due to charged particles emitted by the Sun. Because the particles are electrically charged, they tend to be attracted towards the magnetic poles, so that aurorae are seen best at high latitudes.

Azimuth: The horizontal direction or bearing of a celestial body, reckoned from the north point of the observer's horizon. Because of the Earth's rotation, the azimuth of a body is changing all the time.

В

Background radiation: Very weak microwave radiation coming from space, continuously from all directions and indicating a general temperature of 3 degrees above **absolute zero**. It is believed to be the last remnant of the Big Bang, in which the universe was created about 15,000 million years ago. The Cosmic Background Explorer satellite (COBE) has detected slight variations in it.

Baily's Beads: Brilliant points seen along the edge of the Moon's disk at a total solar eclipse, just before totality and again just after totality has ended. They are due to the Sun's light shining through valleys between mountainous regions on the limb of the Moon.

Barycentre: The centre of gravity of the Earth–Moon system. Because the Earth is 81 times more massive than the Moon, the barycentre lies within the terrestrial globe.

Binary star: A star made up of two components that are genuinely associated, and are moving around their common centre of gravity. They are very common. With some binaries the separations are so small that the components are almost touching each other, and cannot be seen separately, although they can be detected by means of spectroscopy (see **spectroscope**). See also **eclipsing binary**; **spectroscopic binary**.

Black hole: A region of space surrounding a very massive collapsed star, or 'collapsar', from which not even light can escape.

Bode's Law: An empirical relationship between the distances of the planets from the Sun, discovered by J. D. Titius in 1772 and made famous by J. E. Bode. The law seems to be fortuitous, and without any real scientific basis.

Bolide: A brilliant meteor, which may explode during its descent through the Earth's atmosphere.

Bolometer: A very sensitive radiation detector, used to measure slight quantities of radiation over a very wide range of wavelengths.

С

Caldwell catalogue: A list of 109 bright nebular objects, none of which are included in the Messier catalogue.

Carbon-nitrogen cycle: The stars are not 'burning' in the usual sense of the word; they are producing their energy by converting hydrogen into helium, with release of radiation and loss of mass. One way in which this conversion takes place is by a whole series of reactions, involving carbon and nitrogen as catalysts. It used to be thought that the Sun shone because of this process, but modern work has shown that another cycle, the so-called proton-proton reaction, is more important in stars of solar type. The only stars which do not shine because of the hydrogen-into-helium process are those at a very early or relatively late stage in their evolution.

Cassegrain reflector: A type of reflecting telescope (see **reflector**) in which the light from the object under study is reflected from the main mirror to a convex secondary, and thence back to the eyepiece through a hole in the main mirror.

Celestial sphere: An imaginary sphere surrounding the Earth, concentric with the Earth's centre. The Earth's axis indicates the positions of the celestial poles; the projection of the Earth's equator on to the celestial sphere marks the celestial equator.

Centrifuge: A motor-driven apparatus with long arm, at the end of which is a cage. When people (or animals) are put into the cage, and revolved and rotated at high speeds, it is possible to study effects comparable with the accelerations experienced in spacecraft. Astronauts are given tests in a centrifuge during training.

Cepheid: An important type of variable star, Cepheids have short periods of from a few days to a few weeks, and are regular in their behaviour. It has been found that the period of a Cepheid is linked with its real luminosity: the longer the period, the more luminous the star. From this it follows that once a Cepheid's period has been measured, its distance can be worked out. Cepheids are luminous stars, and may be seen over great distances; they are found not only in our Galaxy, but also in external galaxies. The name comes from Delta Cephei, the brightest and most famous member of the class.

Charge-Coupled Device (CCD): An electronic imaging device which is far more sensitive than a photographic plate, and is now replacing photography for most branches of astronomical research.

Chromatic aberration: A defect found in all lenses, resulting in the production of 'false colour'. It is due to the fact that light of all wavelengths is not bent or refracted equally; for example, blue light is refracted more strongly than red, and so is brought to focus nearer the lens. With an astronomical telescope, the object-glass is made up of several lenses composed of different kinds of glass. In this way chromatic aberration may be reduced, although it can never be entirely cured.

Chromosphere: The part of the Sun's atmosphere lying above the bright surface or **photosphere**, and below the outer **corona**. It is visible with the naked eye only during total solar **eclipses**, when the Moon hides the photosphere; but by means of special instruments it may be studied at any time.

Circular velocity: The velocity with which an object must move, in the absence of air resistance, in order to describe a circular orbit around its primary.

Circumpolar star: A star which never sets, but merely circles the celestial pole and remains above the horizon.

Clusters, stellar: A collection of stars which are genuinely associated. An *open cluster* may contain several hundred stars, usually together with gas and dust; there is no particular shape to the cluster. *Globular clusters* contain thousands of stars, and are regular in shape; they are very remote, and lie near the edge of the Galaxy. Both open and globular clusters are also known in external galaxies. *Moving clusters* are made up of widely separated stars moving through space in the same direction and at the same velocity. (For example, five of the seven bright stars in the Great Bear are members of the same moving cluster.)

Collimator: An optical arrangement for collecting light from a source into a parallel beam.

Colour index: A measure of a star's colour and hence of its surface temperature. The ordinary or visual **magnitude** of a star is a measure of the apparent brightness as seen with the naked eye; the photographic magnitude is obtained by measuring the apparent size of a star's image on a photographic plate. The two magnitudes will not generally be the same, because in the old standard plates red stars will seem less prominent than they appear to the eye. The difference between visual and photographic magnitude is known as the colour index. The scale is adjusted so that for a white star, such as Sirius, colour index = 0. A blue star will have negative colour index; a yellow or red star will have positive colour index.

Colures: Great circles on the celestial sphere. The equinoctial colure, for example, is the great circle which passes through both celestial poles and also the **First Point of Aries** (vernal equinox), i.e. the point where the ecliptic intersects the celestial equator.

Coma: (1) The hazy-looking patch surrounding the nucleus of a **comet**. (2) The blurred haze surrounding the images of stars on a photographic plate, due to optical defects in the equipment.

Comet: A member of the Solar System, moving around the Sun in an orbit which is generally highly eccentric. It is made up of relatively small particles (mainly ices) together with tenuous gas: the most substantial part of the comet is the nucleus, which may be several kilometres in diameter. A comet's tail always points more or less away from the Sun, due to the effects of **solar wind**. There are many comets with short periods, all of which are relatively faint; the only bright comet with a period of less than a century is Halley's. The most brilliant comets have periods so long that their return cannot be predicted. See also **sun-grazers**.

Conjunction: The apparent close approach of a planet to a star or to another planet; it is purely a line-of-sight

effect, since the planet is very much closer to us than the star. An *inferior conjunction*, for Mercury and Venus, is the position when the planet has the same **right ascension** as the Sun (see **inferior planets**.) A *superior conjunction* is the position of a planet when it is on the far side of the Sun with respect to the Earth.

Constellation: A group of stars named after a living or a mythological character, or an inanimate object. The names are highly imaginative, and have no real significance. Neither is a constellation made up of stars that are genuinely associated with one another; the individual stars lie at very different distances from the Earth, and merely happen to be in roughly the same direction in space. The International Astronomical Union currently recognizes 88 separate constellations.

Corona: The outermost part of the Sun's atmosphere; it is made up of very tenuous gas at a very high temperature, and is of great extent. It is visible to the naked eye only during total solar **eclipses**.

Coronagraph: A type of **telescope** designed to view the solar **corona** in ordinary daylight; ordinary telescopes are unable to do this, partly because of the sunlight scattered across the sky by the Earth's atmosphere, and partly because of light which is scattered inside the telescope – mainly by particles of dust. The coronagraph was invented by the French astronomer B. Lyot.

Cosmic rays: High-velocity particles reaching the Earth from outer space. The heavy cosmic-ray primaries are broken up when they enter the top part of the Earth's atmosphere, and only the secondary particles reach ground-level. There is still much doubt whether cosmic radiation will prove to be a major hazard in long-term spaceflights.

Cosmology: The study of the universe as a whole; its nature, origin, evolution, and the relations between its various parts.

Counterglow: See Gegenschein.

Crab Nebula: The remnant of a **supernova** observed in 1054; an expanding cloud of gas, approximately 6000 **light-years** away, according to recent measurements. It is important because it emits not only visible light but also radio waves and **X-rays**. Much of the radio emission is due to **synchrotron radiation** (that is, the acceleration of charged particles in a strong magnetic field). The Crab Nebula contains a **pulsar**, the first to be identified with an optical object.

Culmination: The time when a star or other celestial body reaches the observer's **meridian**, so that it is at its highest point (*upper culmination*). If the body is circumpolar, it may be observed to cross the meridian again 12 hours later (*lower culmination*). With a non-circumpolar object, lower culmination cannot be observed as, at that point, the object is then below the horizon.

Cybernetics: The study of methods of communication and control that are common both to machines and also to living organisms.

Glossary

D

Day: In everyday language, a day is the amount of time it takes for the Earth to spin once on its axis. A *sidereal day* (see **sidereal time**) is the rotation period measured with reference to the stars (23 hours 56 minutes 4.091 seconds). A *solar day* is the time interval between two successive noons; the length of the mean solar day is 24 hours 3 minutes 56.555 seconds – rather longer than the sidereal day, since the Sun is moving eastwards along the **ecliptic**. The *civil day* is, of course, taken to be 24 hours.

Declination: The angular distance of a celestial body north or south of the celestial equator. It may be said to correspond to latitude on the surface of the Earth.

Density: The mass of a substance per unit volume. Taking water as one, the density of the Earth is 5.5.

Dichotomy: The exact half-phase of Mercury, Venus or the Moon.

Diffraction rings: Concentric rings surrounding the image of a star as seen in a **telescope**. They cannot be eliminated, since they are due to the wave-motion of light. They are most evident in small instruments.

Direct motion: Bodies which move around the Sun in the same sense as the Earth are said to have *direct motion*. Those which move in the opposite sense have *retrograde motion*. The term may also be applied to satellites of the planets. No planet or asteroid with retrograde motion is known, but there are various retrograde satellites and comets. The terms are also used with regard to the apparent movements of the planets in the sky. When moving eastwards against the stars, the planet has direct motion; when moving westwards, it is retrograding.

Diurnal motion: The apparent daily rotation of the sky from east to west. It is due to the real rotation of the Earth from west to east.

Doppler effect: The apparent change in the wavelength of light caused by the motion of the observer. When a light-emitting body is approaching the Earth, more light-waves per second enter the observer's eye than would be the case if the object were stationary; therefore, the apparent wavelength is shortened, and the light seems 'too blue'. If the object is receding, the wavelength is apparently lengthened, and the light is 'too red'. For ordinary velocities the actual colour changes are very slight, but the effect shows up in the spectrum of the object concerned. If the dark lines are shifted towards the red or long-wave, the object must be receding; and the amount of the shift is a key to the velocity of recession. Apart from the galaxies in our Local Group, all external systems show red shifts, and this is the observational proof that the universe is expanding. The Doppler principle also applies to radiations at radio wavelengths.

Double star: A star which is made up of two components. Some doubles are *optical*; that is to say, the components are not truly associated, and simply happen to lie in much the same direction as seen from Earth. Most double stars, however, are physically associated or **binary** systems.

E

Earthshine: The faint luminosity of the night hemisphere of the Moon, due to light reflected on to the Moon from the Earth.

Eclipses: These are of two kinds: solar and lunar. (1) A solar eclipse is caused by the Moon passing in front of the Sun, By coincidence, the two bodies appear almost equal in size. When the alignment is exact, the Moon covers up the Sun's bright disk for a brief period, either totally or partially (never more than about eight minutes; usually much less). When the eclipse is total the Sun's surroundings - the chromosphere, corona and **prominences** – may be seen with the naked eve (though you should never look directly at the Sun). If the Sun is not fully covered, the eclipse is partial, and the spectacular phenomena of totality are not seen. If the Moon is near its greatest distance from the Earth (see **apogee**) it appears slightly smaller than the Sun, and at central alignment a ring of the Sun's disk is left showing around the body of the Moon; this is an annular eclipse, and again the phenomena of totality are not seen. (2) A lunar eclipse is caused when the Moon passes into the shadow cast by the Earth; it may be either total or partial. Generally, the Moon does not vanish, as some sunlight is refracted on to it by way of the ring of atmosphere surrounding the Earth.

Eclipsing binary (or Eclipsing variable): A binary star made up of two components moving around their common centre of gravity at an angle such that, as seen from the Earth, the components mutually eclipse each other. In the case of the eclipsing binary Algol, one component is much brighter than the other; every 2¹/₂ days the fainter star covers up the brighter, and the star seems to fade by more than a magnitude.

Ecliptic: The projection of the Earth's orbit on to the celestial sphere. It may also be defined as 'the apparent yearly path of the Sun against the stars', passing through the constellations of the **Zodiac.** Since the plane of the Earth's orbit is inclined to the equator by 23.5 degrees, the angle between the ecliptic and the celestial equator must also be 23.5 degrees.

Ecosphere: The region around the Sun in which the temperatures are neither too hot nor too cold for life to exist under suitable conditions. Venus lies near the inner edge of the ecosphere; while Mars is near the outer edge. The ecospheres of other stars will depend upon the luminosities of the stars concerned.

Electromagnetic spectrum: The full range of what is termed electromagnetic radiation: gamma-rays, X-rays, ultra-violet radiation, visible light, infra-red radiation and radio waves. Visible light makes up only a very small part of the whole electromagnetic spectrum. Of all the radiations, only visible light and some of the radio waves can pass through the Earth's atmosphere and reach ground-level.

Electron: A fundamental particle carrying unit negative charge of electricity; the orbital components of the **atom**.

Electron density: The number of free electrons in unit volume of space. A free electron is not attached to any particular atom, but is moving independently.

Element: A substance which cannot be chemically split up into simpler substances; 92 elements are known to exist naturally on the Earth and all other substances are made up from these fundamental 92. Various extra elements have been made artificially, all of which are heavier than uranium (number 92 in the natural sequence) and most of which are very unstable.

Elongation: The apparent angular distance of a planet from the Sun, or of a satellite from its primary planet.

Emission spectrum: A spectrum consisting of bright lines or bands. Incandescent gases at low density yield emission spectra.

Ephemeris: A table giving the predicted positions of a moving celestial body, such as a planet or a comet.

Epoch: A date chosen for reference purposes in quoting astronomical data. For instance, some star catalogues are given for 'epoch 1950'; by the year 2000 the given positions will have changed slightly because of the effects of **precession**.

Equation of time: The Sun does not move among the stars at a constant rate, because the Earth's orbit is not circular. Astronomers therefore make use of a *mean* sun, which travels among the stars at a speed equal to the average speed of the real Sun. The interval by which the real Sun is ahead of or behind the mean sun is termed the *equation of time*. It can never exceed 17 minutes; four times every year it becomes zero.

Equator, celestial: The projection of the Earth's equator on to the **celestial sphere** divides the sky into two equal hemispheres.

Equatorial mount: A telescope mounting in which the instrument is set upon an axis which is parallel to the axis of the Earth; the angle of the axis must be equal to the observer's latitude. This means that to keep an object in view the telescopes were equatorially mounted, but with the aid of modern computers it has become possible to make effective drives for altazimuth telescopes; altazimuth is now the favoured mounting.

Equinox: Twice a year the Sun crosses the celestial equator, once when moving from south to north (about 21 March) and once when moving from north to south (about 22 September). These points are known respectively as the vernal equinox, or **First** Point of Aries, and the autumnal equinox, or **First Point of Libra**. (The equinoxes are the two points at which the ecliptic cuts the celestial equator.)

Escape velocity: The minimum velocity at which an object must move in order to escape from the surface of a planet, or other body, without being given extra propulsion and neglecting any air resistance. The escape velocity of the Earth is 11 kilometres per second, or about 40,200 kilometres per hour; for the Moon it is only 2.4 kilometres per second; for Jupiter, as much as 60 kilometres per second.

Exosphere: The outermost part of the Earth's atmosphere. It is very rarefied, and has no definite upper boundary, since it simply 'thins out' into surrounding space.

F

Faculae: Bright temporary patches on the surface of the Sun, usually (although not always) associated with **sunspots**. Faculae frequently appear in a position near which a spot group is about to appear, and may persist for some time in the region of a group which has disappeared.

First Point of Aries: The vernal equinox. The right ascension of the vernal equinox is taken as zero, and the right ascensions of all celestial bodies are referred to it. See equinox.

First Point of Libra: The autumnal equinox. See equinox.

Flares, solar: Brilliant outbreaks in the outer part of the Sun's atmosphere, usually associated with active sunspot groups. They send out electrified particles which may later reach the Earth, causing magnetic storms and aurorae (see **aurora**); they are also associated with strong outbursts of solar radio emission. It has been suggested that the particles emitted by flares may present a hazard to astronauts who are in space or on the unprotected surface of the Moon.

Flare stars: Faint red dwarf stars which may brighten up by several magnitudes over a period of a few minutes, fading back to their usual brightness within an hour or so. It is thought that this must be due to intense flare activity in the star's atmosphere. Although the energies involved are much higher than for solar flares, it is not yet known whether the entire stellar atmosphere is involved, or only a small area, as in the case of flares on the Sun. Typical flare stars are UV Ceti and AD Leonis.

Flash spectrum: Just before the Moon completely covers the Sun at a total solar eclipse, the Sun's atmosphere is seen shining by itself, without the usual brilliant background of the **photosphere**. The dark lines in the spectrum then become bright, producing what is termed the flash spectrum. The same effect is seen just after the end of totality.

Flocculi: Patches on the Sun's surface, observed by instruments based on the principle of the **spectroscope**. Bright flocculi are composed of calcium; dark flocculi are made up of hydrogen.

Focal length: The distance between a lens (or mirror) and the point at which the image of an object at infinity is brought to focus. The focal length divided by the aperture of the mirror or lens is termed the *focal ratio*.

Fraunhofer lines: The dark absorption lines in the Sun's spectrum. named in honour of the German optician J. von Fraunhofer, who first studied and mapped them in 1814.

Free fall: The normal state of motion of an object in space under the influence of the gravitational pull of a central body; thus the Earth is in free fall around the Sun, while an artificial satellite moving beyond the atmosphere is in free fall around the Earth. While no thrust is being applied, a lunar probe travelling between the Earth and the Moon is in free fall; the same applies

for a probe in a transfer orbit between the Earth and another planet. While a vehicle is in free fall, an astronaut will have no apparent 'weight', and will be experiencing zero gravity or weightlessness.

Fringe region: The upper part of the **exosphere**. Atomic particles in the fringe region have little chance of collision with one another, and to all intents and purposes they travel in free orbits, subject to the Earth's gravitation.

G

g: Symbol for the force of gravity at the Earth's surface. The acceleration due to gravity is 9.75 metres per second per second at sea level.

Galaxies: Systems of stars; our Galaxy contains about 100,000 million stars, but is not exceptional in size. Galaxies are of various shapes; some are spiral, some elliptical, some irregular. The most remote galaxies known are at least 18,000 million light-years away; all, apart from those of our Local Group, are receding from us, so that the entire universe is expanding.

Galaxy, the: The Galaxy of which our Sun is a member.

Gamma-rays: Extremely short-wavelength electromagnetic radiations. Cosmic gamma-ray sources have to be studied by space research methods.

Gegenschein (or counterglow): A very faint glow in the sky, exactly opposite to the Sun; it is very difficult to observe, and has never been satisfactorily photographed. It is due to tenuous matter spread along the main plane of the Solar System, so that it is associated with the Zodiacal Light.

Geocentric: Relative to the Earth as a centre – or as measured with respect to the centre of the Earth.

Geocorona: A layer of very tenuous hydrogen surrounding the Earth near the uppermost limit of the atmosphere.

Geodesy: The science which deals with the Earth's form, dimensions, elasticity, mass, gravitation and allied topics.

Geophysics: The science dealing with the physics of the Earth and its environment. Its range extends from the interior of the Earth out to the limits of the magnetosphere. In 1957–8 an ambitious international programme, the International Geophysical Year (IGY), was organized to undertake intensive studies of geophysical phenomena at the time of a sunspot maximum. It was extended to 18 months, and was so successful that at the next sunspot minimum a more limited but still extensive programme was organized, the International Year of the Quiet Sun (IQSY).

Gibbous: A phase of the Moon or a planet which is more than half, but less than full.

Gravitation: The force of attraction which exists between all particles of matter in the universe. Particles attract one another with a force which is directly proportional to the product of their masses and inversely proportional to the square of the distance between them.

Great circle: A circle on the surface of a sphere (such as the Earth, or the celestial sphere) whose plane passes through the centre of the sphere. Thus a great circle will divide the sphere into two equal parts.

Green flash (or green ray): When the Sun is setting, the last visible portion of the disk may flash brilliant green for a very brief period. This is due to effects of the Earth's atmosphere, and is best observed over a sea horizon. Venus has also been known to show a green flash when setting.

Greenwich Mean Time (GMT): The time reckoned from the Greenwich Observatory in London, England. It is used as the standard throughout the world. Also known as Universal Time (UT).

Greenwich Meridian: The line of longitude which passes through the Airy Transit Circle at Greenwich Observatory. It is taken as longitude zero degrees, and is used as the standard throughout the world.

Gregorian reflector: A type of reflecting telescope (see **reflector**) in which the incoming light is reflected from the main mirror on to a small concave mirror placed outside the focus of the main mirror; the light then comes back through a hole in the main mirror and is brought to focus. Gregorian reflectors are not now common.

Н

HI and HII regions: Clouds of hydrogen in the Galaxy. In *HI regions* the hydrogen is neutral, and the clouds cannot be seen, but they may be studied by radio telescopes by virtue of their characteristic emission at a wavelength of 21 centimetres. In *HII regions* the hydrogen is ionized (see ion), generally in the presence of hot stars. The recombination of the ions and free electrons to form neutral atoms gives rise to the emission of light, by which the HII regions can be seen.

Halation ring: A ring sometimes seen around a star image on a photograph. It is purely a photographic effect.

Halo: (1) A luminous ring around the Sun or Moon, due to ice crystals in the Earth's upper atmosphere.(2) The *galactic halo*: The spherical-shaped star cloud around the main part of the **Galaxy**.

Hertzsprung-Russell Diagram (H/R Diagram):

A diagram in which stars are plotted according to spectral type and luminosity. It is found that there is a well-defined band known as the **Main Sequence** which runs from the upper left of the Diagram (very luminous bluish stars) down to the lower right (faint red stars); there is also a giant branch to the upper right, while the dim, hot **white dwarfs** lie to the lower left. H/R Diagrams have been of the utmost importance in studies of stellar evolution. If colour index is used instead of spectrum, the diagram is known as a colour-magnitude diagram.

Hohmann orbit: See transfer orbit.

Glossary

Hour angle: The time which has elapsed since a celestial body crossed the meridian of the observer.

Hour circle: A great circle on the celestial sphere which passes through both poles of the sky. The zero hour circle corresponds to the observer's meridian.

Hubble Constant: The relationship between the distance of a galaxy and its recessional velocity. Its value is of the order of 70 kilometres per second per megaparsec.

L

Inferior planets: Mercury and Venus, whose orbits lie closer to the Sun than does that of the Earth. When their **right ascensions** are the same as that of the Sun, so that they are approximately between the Sun and the Earth, they reach *inferior conjunction*. If the **declination** is also the same as that of the Sun, the result will be a transit of the planet.

Infra-red radiation: Radiation with wavelengths longer than that of red light, but shorter than microwaves. Infra-red sources in the sky are studied either from high-altitude observatories (as at Mauna Kea) or with space techniques. In 1983 the Infra-Red Astronomical Satellite (IRAS) carried out a full survey of the sky in infra-red.

Ion: An atom which has lost or gained one or more electrons; it has a corresponding positive or negative electrical charge, since in a complete atom the positive charge of the nucleus is balanced out by the combined negative charge of the electrons. The process of producing an ion is termed *ionization*.

lonosphere: The region above the **stratosphere**, from about 65 up to about 800 kilometres. Ionization of the atoms in this region (see **ion**) produces layers which reflect radio waves, making long-range communication over the Earth possible. Solar events have effects upon the ionosphere, and produce ionospheric storms; on occasion, radio communication is interrupted.

Irradiation: The effect which makes brightly lit or self-luminous bodies appear larger than they really are. For example, the Moon's bright crescent appears larger in diameter than the Earth-lit part of the disk.

J

Julian day: A count of the days, starting from 12 noon on 1 January 4713 BC. The system was introduced by Scaliger in 1582. The 'Julian' is in honour of Scaliger's father, and has nothing to do with Julius Caesar or the Julian Calendar. Julian days are used by **variable star** observers, and for reckonings of phenomena which extend over very long periods of time.

Κ

Kepler's Laws of Planetary Motion: The three important laws announced by J. Kepler between 1609 and 1618. They are:

(1) The planets move in elliptical orbits, the Sun being located at one focus of the ellipse, while the other focus is empty.

(2) The radius vector, or imaginary line joining the centre of the planet to the centre of the Sun, sweeps out equal areas in equal times.

(3) The squares of the sidereal periods of the planets are proportional to the cubes of their mean distances from the Sun (Harmonic Law).

Kiloparsec: 1000 parsecs, or 3260 light-years.

Kirkwood gaps: Regions in the belt of **asteroids** between Mars and Jupiter in which almost no asteroids move. The gravitational influence of Jupiter keeps these zones 'swept clear'; an asteroid which enters a Kirkwood region will be regularly perturbed by Jupiter until its orbit has been changed. They were first noted by the American mathematician Daniel Kirkwood.

L

Laser (Light Amplification by the Simulated Emission of Radiation): A device which emits a beam of light made up of rays of the same wavelength (coherent light) and in phase with one another. It can be extremely intense. Laser beams have already been reflected off the Moon.

Latitude, celestial: The angular distance of a celestial body from the nearest point on the **ecliptic**.

Librations, lunar: Although the Moon's rotation is captured with respect to the Earth, there are various effects, known as librations, which enable us to examine 59 per cent of the total surface instead of only 50 per cent, although no more than 50 per cent can be seen at any one time. There are three librations: in longitude (because the Moon's orbital velocity is not constant), in latitude (because the Moon's equator is inclined by 6 degrees to its orbital plane), and diurnal (due to the rotation of the Earth).

Light-year: The distance travelled by light in one year. It is equal to 9.46 million million million kilometres.

Limb: The edge of the visible disk of the Sun. Moon, a planet, or the Earth (as seen from space).

Local Group of galaxies: The group of which our Galaxy is a member. There are more than two dozen systems, of which the most important are the Andromeda Spiral, our Galaxy, the Triangulum Spiral and the two Clouds of Magellan.

Longitude, celestial: The angular distance from the vernal equinox to the foot of a perpendicular drawn from a celestial body to meet the **ecliptic**. It is measured eastwards along the ecliptic from zero degrees to 360 degrees.

Lunation (synodical month): The interval between successive new moons: 29 days 12 hours 44 minutes. See also synodic period.

Lyot filter (monochromatic filter): A device used for observing the Sun's prominences and other features of the solar atmosphere, without the necessity of waiting for a total **eclipse**. It was invented by the French astronomer B. Lyot.

Μ

Mach number: The velocity of a vehicle moving in an atmosphere divided by the velocity of sound in the same region. Near the surface of the Earth, sound travels at about 1200 kilometres per hour; so Mach 2 would be 2 \times 1200 = 2400 kilometres per hour.

Magnetic storm: A sudden disturbance of the Earth's magnetic field, shown by interference with radio communication as well as by variations in the compass needle. It is due to charged particles sent out from the Sun, often associated with solar **flares**. A *magnetic crochet* is a sudden change in the Earth's magnetic field due to changing conditions in the lower **ionosphere**. The crochet is associated with the flash phase of the flare, and commences with it; the storm is associated with the particles, which reach the Earth about 24 hours later.

Magnetohydrodynamics: The study of the interactions between a magnetic field and an electrically conducting fluid. The Swedish scientist H. Alfven is regarded as the founder of magnetohydrodynamics.

Magnetosphere: The region round a body in which that body's magnetic field is dominant. In the **Solar System**, Jupiter has the largest magnetosphere; the other giants, as well as the Earth and Mercury, have pronounced magnetic fields, but the Moon, Venus and Mars do not.

Magnitude: This is really a term for 'brightness', but there are several different types. (1) Apparent or visual magnitude: the apparent brightness of a celestial body as seen with the eye. The brighter the object, the lower the magnitude. The planet Venus is of about magnitude $-4^{1/2}$: Sirius, the brightest star, -1.4: the Pole Star, +2: stars just visible with the naked eye, +6; the faintest stars that can be recorded with the world's largest telescopes, below +30. A star's apparent magnitude is no reliable key to its luminosity. (2) Absolute *magnitude*: the apparent magnitude that a star would have if seen from a standard distance of 10 parsecs (32.6 light-years). (3) Photographic magnitude: the magnitude derived from the size of a star's image on a photographic plate. (4) Bolometric magnitude: this refers to the total radiation sent out by a star, not merely to visible light.

Main Sequence: The well-defined band from the upper left to lower right of a Hertzsprung-Russell Diagram. The Sun is typical Main Sequence star.

Maser (Microwave Amplification by Simulated Emission of Radiation): The same basic principle as that of the laser, but applied to radio wavelengths rather than to visible light.

Mass: The quantity of matter that a body contains. It is not the same as weight, which depends upon local gravity; thus on the Moon an Earthman has only one-sixth of his normal weight, but his mass remains unaltered.

Meridian, celestial: The **great circle** on the celestial sphere which passes through the **zenith** and both celestial poles. The meridian cuts the observer's horizon at the exact north and south points.

Messier numbers: Numbers given by the 18th-century French astronomer Charles Messier to various nebulous objects including open and globular clusters, gaseous nebulae and galaxies. Messier's catalogue contained slightly over a hundred objects. His numbers are still used; thus the Andromeda Spiral is M31, the Orion Nebula M42, the Crab Nebula M1, and so on.

Meteor: Cometary debris; a small particle which enters the Earth's upper atmosphere and burns away, producing the effect known as a shooting star.

Meteorite: A larger body, which is able to reach ground-level without being destroyed. There is a fundamental difference between meteorites and **meteors**; a meteorite seems to be more nearly related to an **asteroid** or minor planet. Meteorites may be stony (*aerolites*), iron (*siderites*) or of intermediate type. In a few cases meteorites have produced craters; the most famous example is the large crater in Arizona, which is almost 1.5 kilometres in diameter and was formed in prehistoric times.

Meteoroids: The collective term for meteoritic bodies. It was once thought that they would present a serious hazard to spacecraft travelling outside the Earth's atmosphere, but it now seems that the danger is very much less than was feared, even though it cannot be regarded as entirely negligible.

Micrometeorite: An extremely small particle, less than 0.01016 centimetres in diameter, moving around the Sun. When a micrometeorite enters the Earth's atmosphere, it cannot produce a shooting-star effect, as its mass is too slight. Since 1957, micrometeorites have been closely studied from space probes and artificial satellites.

Micron: A unit of length equal to one thousandth of a millimetre. There are 10,000 **Ångströms** to one micron. The usual symbol is μ .

Midnight Sun: The Sun seen above the horizon at midnight. This can occur for some part of the year anywhere inside the Arctic and Antarctic Circles.

Milky Way: The luminous band stretching across the night sky. It is due to a line-of-sight effect; when we look along the main plane of the **Galaxy** (that is, directly towards or away from the galactic centre) we see many stars in roughly the same direction. Despite appearances, the stars in the Milky Way are not closely crowded together. The term used to be applied to the Galaxy itself, but is now restricted to the appearance as seen in the night sky.

Millibar: The unit which is used as a measure of atmospheric pressure. It is equal to 1000 dynes per square centimetre. The standard atmospheric pressure is 1013.25 millibars (75.97 centimetres of mercury).

Minor planets: See asteroids.

Molecule: A stable association of atoms; a group of atoms linked together. For example, a water molecule (H₂0) is made up of two hydrogen atoms and one atom of oxygen.

Month: (1) *Calendar month*: the month in everyday use. (2) *Anomalistic month*: the time taken for the Moon

to travel from one **perigee** to the next. (3) *Sidereal month*: the time taken for the Moon to complete one journey around the **barycentre**, with reference to the stars.

Multiple star: A star made up of more than two components physically associated, which orbit their mutual centre of gravity.

Ν

Nadir: The point on the celestial sphere immediately below the observer. It is directly opposite to the overhead point or **zenith**.

Nebula: A mass of tenuous gas in space together with what is loosely termed 'dust'. If there are stars in or very near the nebula, the gas and dust will become visible, either because of straightforward reflection or because the stellar radiation excites the material to self-luminosity. If there are no suitable stars, the nebula will remain dark, and will betray its presence only because it will blot out the light of stars lying beyond it. Nebulae are regarded as regions in which fresh stars are being formed out of the interstellar material.

Neutrino: A fundamental particle which has no mass and no electric charge – which makes them extremely difficult to detect.

Neutron: A fundamental particle whose mass is equal to that of a **proton**, but which has no electric charge. Neutrons exist in the nuclei of all atoms apart from that of hydrogen.

Neutron star: A star made up principally or completely of **neutrons**, so that it will be of low luminosity but almost incredibly high density. Theoretically, a neutron star should represent the final stage in a star's career. It is now thought probable that the remarkable radio sources known as **pulsars** are in fact neutron stars.

Newtonian reflector: The common form of astronomical **reflector**. Incoming light is collected by a mirror, and directed on to a smaller flat mirror placed at 45 degrees. The light is then sent to the side of the tube, where it is brought to a focus and the eyepiece is placed. Most small and many large reflectors are of Newtonian type.

Noctilucent clouds: Rare, strange clouds in the **ionosphere**, best seen at night when they continue to catch the rays of the Sun, after it has set. They lie at altitudes of greater than 80 kilometres, and are noticeably different from normal clouds. It is possible that they are produced by meteoritic dust in the upper atmosphere.

Nodes: The points at which the orbit of a planet, a comet or the Moon cuts the plane of the **ecliptic**, either as the body is moving from south to north (*ascending node*) or from north to south (*descending node*). The line joining these two points is known as the *line of nodes*.

Nova: A star which undergoes a sudden outburst, flaring up to many times its normal brilliancy for a while before fading back to obscurity. A nova is a

binary system in which one component is a white dwarf; it is the white dwarf which is responsible for the outbursts.

Nutation: A slight, slow 'nodding' of the Earth's axis, due to the fact that the Moon is sometimes above and sometimes below the ecliptic, and therefore does not always pull on the Earth's equatorial bulge in the same direction as the Sun. The result is that the position of the celestial pole seems to 'nod' by about 9 seconds of arc to either side of its mean position with a period of 18 years 220 days. Nutation is superimposed on the more regular shift of the celestial pole caused by precession.

0

Object-glass (objective): The main lens of a refracting telescope (see **refractor**).

Obliquity of the ecliptic: The angle between the ecliptic and the celestial equator. Its value is 23 degrees 26 minutes 54 seconds. It may also be defined as the angle by which the Earth's axis is tilted from the perpendicular to the orbital plane.

Occultation: The covering up of one celestial body by another. Thus the Moon may pass in front of a star or (occasionally) a planet; a planet may occult a star; and there have been cases when one planet has occulted another – for instance, Venus occulted Mars in 1590. Strictly speaking, solar **eclipses** are occultations of the Sun by the Moon.

Opposition: The position of a planet when it is exactly opposite the Sun in the sky, and so lies due south at midnight. At opposition, the Sun, the Earth and the planet are approximately aligned, with the Earth in the mid position. Obviously, the **inferior planets** (Mercury and Venus) can never come to opposition.

Orbit: The path of an artificial or natural celestial body. See also **transfer orbit**.

Ozone: Triatomic oxygen (0₃). The ozone layer in the Earth's upper atmosphere absorbs many of the lethal short-wavelength radiations coming from space. Were there no ozone layer, it is unlikely that life on Earth could ever have developed.

Ρ

Parallax, trigonometrical: The apparent shift of a body when observed from two different directions. The separation of the two observing sites is called the baseline. The Earth's orbit provides a baseline 300 million kilometres long (since the radius of the orbit is 150 million kilometres); therefore, a nearby star observed at a six-monthly interval will show a definite parallax shift relative to the more distant stars. It was in this way that Bessel, in 1838, made the first measurement of the distance of a star (61 Cygni). The method is useful out to about 300 **light-years**, beyond which the parallax shifts become too small to detect.

Parsec: The distance at which a star would show a parallax of one second of arc. It is equal to 3.26 **light-years**, 206,265 astronomical units, or 30.8 million million million kilometres. (Apart from the Sun, no star lies within one parsec of us.)

Glossary

Penumbra: (1) The comparatively light surrounding parts of a **sunspot**. (2) The area of partial shadow lying to either side of the main cone of shadow cast by the Earth. During lunar **eclipses**, the Moon must move through the penumbra before reaching the main shadow (or **umbra**). Some lunar eclipses are penumbral only.

Periastron: The point of the orbit of a member of a **binary** system in which the stars are at their closest to each other. The most distant point is termed **apastron**.

Perigee: The point in the orbit of the Moon or an artificial satellite at which the body is closest to the Earth. The most distant point is the **apogee**.

Perihelion: The point in the orbit of a member of the **Solar System** in which the body is at its closest to the Sun. The most distant point is the **aphelion**. The Earth reaches perihelion in early January.

Periodic times: See sidereal period.

Perturbations: The disturbances in the orbit of a celestial body produced by the gravitational pulls of others.

Phases: The apparent changes in shape of the Moon and some planets depending upon the amount of the sunlit hemisphere turned towards us. The Moon, Mercury and Venus show complete phases, from new (invisible) to full. Mars can show an appreciable phase, since at times less than 90 per cent of its sunlit face is turned in our direction. The phases of the outer planets are insignificant.

Photometry: The measurement of the intensity of light. The device now used for accurate determinations of star magnitudes is the *photoelectric photometer*, which consists of a photoelectric cell used together with a **telescope**. (A photoelectric cell is an electronic device. Light falls upon the cell and produces an electric current; the strength of the current depends on the intensity of the light.)

Photosphere: The bright surface of the Sun.

Planet: A non-luminous body moving round a star. It is likely that other stars have planetary systems similar to that of the Sun, but as yet there is no definite proof.

Planetarium: An instrument used to show an artificial sky on the inner surface of a large dome, and to reproduce celestial phenomena of all kinds. A planetarium projector is extremely complicated, and is very accurate. The planetarium is an educational device, and has become very popular in recent years. Planetaria have been set up in many large cities all over the world, and are also used in schools and colleges.

Planetary nebula: A faint star surrounded by an immense 'shell' of tenuous gas. More than 300 are known in our Galaxy. They are so called because their telescopic appearance under low magnification is similar to that of a planet.

Plasma: A gas consisting of ionized atoms (see **ion**) and free electrons, together with some neutral particles.

Taken as a whole, it is electrically neutral, and is a good conductor of electricity.

Poles, celestial: The north and south points of the celestial sphere.

Populations, stellar: There are two main types of star regions. *Population I* areas contain a great deal of interstellar material, and the brightest stars are hot and white; it is assumed that star formation is still in progress. The brightest stars in *Population II* areas are red giants, well advanced in their evolutionary cycle; there are almost no hot, white giant stars, and there is little interstellar material, so that star formation has apparently ceased. Although no rigid boundaries can be laid down, it may be said that the arms of spiral galaxies are mainly of Population I; the central parts of spirals, as well as elliptical galaxies and globular clusters, are mainly of Population II.

Position angle: The apparent direction of one object with reference to another measured from the north point of the main object through east (90 degrees), south (180 degrees) and west (270 degrees).

Precession: The apparent slow movement of the celestial poles. It is caused by the pull of the Moon and the Sun upon the Earth's equatorial bulge. The Earth behaves rather in the manner of a top which is running down and starting to topple, but the movement is very gradual: the pole describes a circle on the celestial sphere, centred on the pole of the ecliptic, which is 47 degrees in diameter and takes 25,800 years to complete. Because of precession, the celestial equator also moves, and this in turn affects the position of the First Point of Aries (vernal equinox), which shifts westwards along the **ecliptic** by 50 seconds of arc each year. Since ancient times, this motion has taken the vernal equinox out of Aries into the adjacent constellation of Pisces (the Fishes). Our present Pole Star will not retain its title indefinitely. In AD 12,000, the north polar star will be the brilliant Vega, in Lyra.

Prism: A glass block having flat surfaces inclined to one another. Light passing through a prism will be split up, since different colours are refracted by different amounts.

Prominences: Masses of glowing gas, chiefly hydrogen, above the Sun's bright surface. They are visible with the naked eye only during total solar **eclipses**, but modern equipment allows them to be studied at any time. They are of two main types, eruptive and quiescent.

Proper motion: The individual motion of a star on the **celestial sphere**. Because the stars are so remote, their proper motions are slight. The greatest known is that of Barnard's Star (a red dwarf at a distance of 6 **light-years**); this amounts to one minute of arc every six years, so that it will take 180 years to move by an amount equal to the apparent diameter of the Moon. The proper motions of remote stars are too slight to be measured at all.

Proton: A fundamental particle with unit positive electrical charge. The nucleus of a hydrogen atom consists of one proton. See also **neutron**.

Pulsar: A **neutron star** radio source which does not emit continuously, but in rapid, very regular pulses. Their periods are short (often much less than one second).

Purkinje effect: An effect inherent in the human eye, which makes it less sensitive to light of longer wavelength when the general level of intensity is low. Consider two lights, one red and one blue, which are of equal intensity. If the intensity of both are reduced by equal amounts, the blue light will appear to be the brighter of the two.

Q

Quadrature: The position of the Moon or a planet when at right angles to the Sun as seen from Earth. Thus the Moon is in quadrature when it is seen at half-phase.

Quantum: The smallest amount of light-energy which can be transmitted at any given wavelength.

Quasar: A very remote immensely luminous object, now known to be the core of a very active galaxy – possibly powered by a massive black hole inside it. Quasars are also known as QSOs (Quasi-Stellar Objects). *BL Lacertae objects* are of the same type, though less important.

R

Radar astronomy: The technique of using radar pulses to study astronomical objects. Most planets and some asteroids have been contacted by radar, and the radar equipment carried in space probes such as Magellan has provided us with detailed maps of the surface of Venus.

Radial velocity: The towards-or-away movement of a celestial body, measured by the **Doppler effect** in its spectrum. If the spectral lines are red-shifted, the object is receding; if the shift is to the blue, the object is approaching. Conventionally, radial velocity is said to be positive with a receding body, negative with an approaching body.

Radiant: The point in the sky from which the **meteors** of any particular shower appear to radiate (for example, the August shower has its radiant in Perseus, so that the meteors are known as the Perseids). The meteors in a shower are really moving through space in parallel paths, so that the radiant effect is due merely to perspective.

Radio astronomy: Astronomical studies carried out in the long-wavelength region of the **electromagnetic spectrum**. The main instruments used are known as *radio telescopes*; they are of many kinds, ranging from 'dishes', such as the 76-metre (250-foot) paraboloid at Jodrell Bank (Cheshire), to long lines of aerials.

Radio galaxies: Galaxies which are extremely powerful emitters of radio radiation.

Red shift: The **Doppler** displacement of spectral lines towards the red or long-wave end of the spectrum, indicating a velocity of recession. Apart from the members of the **Local Group**, all galaxies show red shifts in their spectra.

Reflector: A telescope in which the light is collected by means of a mirror.

Refraction: The change in direction of a ray of light when passing from one transparent substance into another.

Refractor: A telescope which collects its light by means of a lens. The light passes through this lens (**object-glass**) and is brought to focus; the image is then magnified by an eyepiece.

Resolving power: The ability of a **telescope** to separate objects which are close together; the larger the telescope the greater its resolving power. Radio telescopes (see **radio astronomy**) have poor resolving power compared with optical telescopes.

Retardation: The difference in the time of moonrise between one night and the next. It may exceed one hour, or it may be as little as a quarter of an hour.

Retrograde motion: In the Solar System, movement in a sense opposite to that of the Earth in its orbit; some comets, notably Halley's, have retrograde motion. The term is also used with regard to the apparent movements of planets in the sky; when the apparent motion is from east to west, relative to the fixed stars, the direction is retrograde. The term may be applied to the rotations of planets. Since Uranus has an axial inclination of more than a right angle, its rotation is technically retrograde; Venus also has retrograde axial rotation.

Reversing layer: The gaseous layer above the bright surface or **photosphere** of the Sun. Shining on its own, the gases would yield bright spectral lines; but as the photosphere makes up the background, the lines are reversed, and appear as dark absorption or **Fraunhofer lines**. Strictly speaking, the whole of the Sun's **chromosphere** is a reversing layer.

Right ascension: The right ascension of a celestial body is the time which elapses between the culmination of the **First Point of Aries** and the culmination of the body concerned. For example, Aldebaran in Taurus culminates 4h 33m after the First Point of Aries has done so; therefore the right ascension of Aldebaran is 4h 33m. The right ascensions of bodies in the **Solar System** change quickly. However, the right ascensions of stars do not change, apart from the slow cumulative effect of **precession**.

Roche limit: The distance from the centre of a planet, or other body, within which a second body would be broken up by gravitational distortion. This applies only to an orbiting body which has no appreciable structural cohesion, so that strong, solid objects, such as artificial satellites, may move safely well within the Roche limit for the Earth. The Roche limit lies at 2.44 times the radius of the planet from the centre of the globe, so that for the Earth it is about 9170 kilometres above ground-level. Saturn's ring system lies within the Roche limit for Saturn.

RR Lyrae variables: Regular **variable stars** whose periods are very short (between about 1¹/₄ hours and about 30 hours). They seem to be fairly uniform in

luminosity; each is around 100 times as luminous as the Sun. They can therefore be used for distance measures, in the same way as **Cepheids**. Many of them are found in star clusters, and they were formerly known as cluster-Cepheids. No RR Lyrae variable appears bright enough to be seen with the naked eye.

S

Saros: A period of 18 years 11.3 days, after which the Earth, Moon and Sun return to almost the same relative positions. Therefore, an **eclipse** of the Sun or Moon is liable to be followed by a similar eclipse 18 years 11.3 days later. The period is not exact, but is good enough for predictions to be made – as was done in ancient times by Greek philosophers.

Satellite: A secondary body orbiting a primary. The Earth has one satellite (the Moon); Jupiter has 53, Saturn 30, Uranus 23, Neptune 11 and Pluto one, while Mercury and Venus are unattended.

Schmidt telescope (or Schmidt camera): A type of telescope which uses a spherical mirror and a special glass correcting plate. With it, relatively wide areas of the sky may be photographed with a single exposure; definition is good all over the plate. In its original form, the Schmidt telescope can be used only photographically. The largest Schmidt in use is the 122-centimetre instrument at Palomar.

Scintillation: Twinkling of stars. It is due entirely to the effects of the Earth's atmosphere; a star will scintillate most violently when it is low over the horizon, so that its light is passing through a thick layer of atmosphere. A planet, which shows up as a small disk rather than a point, will generally twinkle much less than a star.

Seasons: Effects on the climate due to the inclination of the Earth's axis. The fact that the Earth's distance from the Sun is not constant has only a minor effect upon our seasons.

Second of arc: One 360th of a degree. See arc minute, arc second.

Secular acceleration: Because of friction produced by the tides, the Earth's rotation is gradually slowing down; the 'day' is becoming longer. The average daily lengthening is only 0.00000002 seconds, but over a sufficiently long period the effect becomes detectable. The lengthening of terrestrial time periods gives rise to an apparent speeding-up of the periods of the Sun, Moon and planets. Another result of these tidal phenomena is that the Moon is receding from the Earth slowly.

Seeing: The quality of the steadiness and clarity of a star's image. It depends upon conditions in the Earth's atmosphere. From the Moon, or from space, the 'seeing' is always perfect.

Seismometer: An earthquake recorder. Very sensitive seismometers were taken to the Moon by the Apollo astronauts, and provided interesting information about seismic conditions there.

Selenography: The study of the Moon's surface.

Sextant: An instrument used for measuring the altitude of a celestial body above the horizon.

Seyfert galaxies: Galaxies with small, bright nuclei. Many of them are radio sources, and show evidence of violent disturbances in their nuclei.

Shooting-star: The luminous appearance caused by a meteor falling through the Earth's atmosphere.

Sidereal period: The time taken for a planet or other body to make one journey around the Sun (365.2 days in the case of the Earth). The term is also used for a satellite in orbit around a planet. Also known as periodic time.

Sidereal time: The local time reckoned according to the apparent rotation of the celestial sphere. It is zero hours when the **First Point of Aries** crosses the observer's meridian. The sidereal time for any observer is equal to the right ascension of an object which lies on the meridian at that time. Greenwich sidereal time is used as the world standard (this is, of course, merely the local sidereal time at Greenwich Observatory).

Solar apex: The point on the celestial sphere towards which the Sun is apparently travelling. It lies in the constellation Hercules; the Sun's velocity towards the apex is 19 kilometres per second. The point directly opposite in the sky to the solar apex is termed the solar *antapex*. This motion is distinct from the Sun's rotation around the centre of the Galaxy, which amounts to about 320 kilometres per second.

Solar constant: The unit for measuring the amount of energy received on the Earth's surface by solar radiation. It is equal to 1.94 calories per minute per square centimetre. (A calorie is the amount of heat needed to raise the temperature of 1 gram of water by 1 degree C.)

Solar flares: See flares, solar.

Solar parallax: The trigonometrical parallax of the Sun. It is equal to 8.79 seconds of arc.

Solar System: The system made up of the Sun, the planets, satellites, comets, asteroids, meteoroids and interplanetary dust and gas.

Solar time, apparent: The local time reckoned according to the Sun. Noon occurs when the Sun crosses the observer's meridian, and is therefore at its highest in the sky.

Solar wind: A steady flow of atomic particles streaming out from the Sun in all directions. It was detected by means of space probes, many of which carry instruments to study it. Its velocity in the neighbourhood of the Earth exceeds 965 kilometres per second. The intensity of solar wind is enhanced during solar storms.

Solstices: Times when the Sun is at its northernmost point in the sky (declination 23 $\frac{1}{2}$ °N, around 22 June), or at its southernmost point (23 $\frac{1}{2}$ °S, around 22 December). The dates of the solstices vary somewhat, because of the calendar irregularities due to leap years.

Glossary

Spacesuit: Equipment designed to allow an astronaut to operate outside the atmosphere.

Specific gravity: The density of any substance compared with that of an equal volume of water.

Spectroheliograph: An instrument used for photographing the Sun in the light of one particular wavelength only. If adapted for visual use, it is known as a *spectrohelioscope*.

Spectroscope: An instrument used to analyse the light on a star or other luminous object. Astronomical spectroscopes are used in conjunction with telescopes. Without them our knowledge of the nature of the universe would still be very rudimentary.

Spectroscopic binary: A binary star whose components are too close together to be seen separately, but whose relative motions cause opposite Doppler shifts which are detectable spectroscopically.

Speculum: The main mirror of reflecting telescope (see **reflector**). Older mirrors were made of speculum metal; modern ones are generally of glass.

Spherical aberration: The blurred appearance of an image as seen in a telescope, due to the fact that the lens or mirror does not bring the rays falling on its edge and on its centre to exactly the same focus. If the spherical aberration is noticeable, the lens or mirror is of poor quality, and should be corrected.

Spicules: Jets up to 16,000 kilometres in diameter, in the solar chromosphere. Each lasts for 4–5 minutes.

Spiral nebula: A now obsolete term for a spiral galaxy.

Star: A self-luminous gaseous body. The Sun is a typical star.

Steady-state theory: A theory according to which the universe has always existed, and will exist for ever. The theory has now been abandoned by almost all astronomers.

Stratosphere: The layer in the Earth's atmosphere lying above the **troposphere**. It extends from about 11 to about 64 kilometres above sea-level.

Sublimation: The change of a solid body to the gaseous state without passing through a liquid condition. (This may well apply to the polar caps on Mars.)

Sundial: An instrument used to show the time, by using an inclined style, or gnomon, to cast a shadow on to a graduated dial. The gnomon points to the celestial pole. A sundial gives apparent time; to obtain mean time, the value shown on the dial must be corrected by applying the **equation of time**.

Sun-grazers: Comets which at **perihelion** make very close approaches to the Sun. All the sun-grazers are brilliant comets with extremely long periods.

Sunspots: Darker patches on the solar photosphere; their temperature is about 4000 degrees C (as against

about 6000 degrees C for the general photosphere), so that they are dark only by contrast; if they could be seen shining on their own, their surface brilliance would be greater than that of an arc-light. A large sunspot consists of a central darkish area or umbra, surrounded by a lighter area or penumbra, which may be very extensive and irregular. Sunspots tend to appear in groups, and are associated with strong magnetic fields; they are also associated with **faculae** and with solar **flares**. They are most common at the time of solar maximum (approximately every 11 years). No sunspot lasts for more than a few months at most.

Supergiant stars: Stars of exceptionally low density and great luminosity. Betelgeux in Orion is a typical supergiant.

Superior conjunction: The position of a planet when it is on the far side of the Sun as seen from Earth.

Superior planets: The planets beyond the orbit of the Earth in the Solar System: that is to say, all the principal planets apart from Mercury and Venus.

Supernova: A colossal stellar outburst. A Type I supernova involves the total destruction of the white dwarf component of a **binary** system; a Type II supernova is produced by the collapse of a very massive star. At its peak, a supernova may exceed the combined luminosity of all the other stars of an average galaxy.

Synchronous satellite: An artificial satellite moving in a west-to-east equatorial orbit in a period equal to that of the Earth's axial rotation (approximately 24 hours): as seen from Earth the satellite appears to remain stationary, and is of great value as a communications relay. Many synchronous satellites are now in orbit.

Synchrotron radiation: Radiation emitted by charged particles moving at relativistic velocities in a strong magnetic field. Much of the radio radiation coming from the **Crab Nebula** is of this type.

Synodic period: The interval between successive oppositions of a **superior planet**. For an **inferior planet**, the term is taken to mean the interval between successive conjunctions with the Sun.

Syzygy: The position of the Moon in its orbit when at new or full phase.

Т

Tektites: Small, glassy objects which are aerodynamically shaped, and seem to have been heated twice. It has been suggested that they are meteorite, but it is now generally believed that they are of terrestrial origin.

Telemetry: The technique of transmitting the results of measurements and observations made on instruments in inaccessible positions (such as unmanned probes in orbit) to a point where they can be used and analysed.

Telescope: The main instrument used to collect the light from celestial bodies, thereby producing an image which can be magnified. There are two main types: the

reflector and the refractor. All the world's largest telescopes are reflectors, because a mirror can be supported by its back, whereas a lens has to be supported around its edge – and if it is extremely large, it will inevitably sag and distort under its own weight, thereby rendering itself useless.

Terminator: The boundary between the day and night hemispheres of the Moon or a planet. Since the lunar surface is mountainous, the terminator is rough and jagged, and isolated peaks may even appear to be detached from the main body of the Moon. Mercury and Venus, which also show lunar-type phases, seem to have almost smooth terminators, but this is probably because we cannot see them in such detail (at least in the case of Mercury, whose surface is likely to be as mountainous as that of the Moon). Mars also shows a smooth terminator, although it is now known that the surface of the planet is far from being smooth and level. Photographs of the Earth taken from space or from the Moon show a smooth terminator which appears much 'softer' than that of the Moon, because of the presence of atmosphere.

Thermocouple: An instrument used for measuring very small quantities of heat. When used in conjunction with a large telescope, it is capable of detecting remarkably feeble heat-sources.

Tides: The regular rise and fall of the ocean waters, due to the gravitational pulls of the Moon and (to a lesser extent) the Sun.

Time dilation effect: According to relatively theory, the 'time' experienced by two observers in motion compared with each other will not be the same. To an observer moving at near the velocity of light, time will slow down; also, the observer's mass will increase until at the actual velocity-of-light time will stand still and mass will become infinite! The time and mass effects are entirely negligible except for very high velocities, and at the speeds of modern rockets they may be ignored completely.

Transfer orbit (or Hohmann orbit): The most economical orbit for a spacecraft which is sent to another planet. To carry out the journey by the shortest possible route would mean continuous expenditure of fuel, which is a practical impossibility. What has to be done is to put the probe into an orbit which will swing it inwards or outwards to the orbit of the target planet. To reach Mars, the probe is speeded up relative to the Earth, so that it moves outwards in an elliptical orbit; calculations are made so that the probe will reach the orbit of Mars and rendezvous with the planet. To reach Venus, the probe must initially be slowed down relative to the Earth, so that it will swing inwards towards the orbit of Venus. With a probe moving in a transfer orbit, almost all the journey is carried out in free fall, so that no propellant is being used. On the other hand, it means that the distances covered are increased, so that the time taken for the journey is also increased.

Transit: (1) The passage of a celestial body, or a point on the celestial sphere, across the observer's meridian; thus the **First Point of Aries** must transit at 0 hours **sidereal time**. (2) Mercury and Venus are said to be in transit when they are seen against the disk of the Sun at inferior conjunction. Transits of Mercury are quite frequent (e.g. one in 1973 and the next in 1986), but the next transit of Venus will not occur until 2004; the last took place in 1882. Similarly, a satellite of a planet is said to be in transit when it is seen against the planet's disk. Transits of the four large satellites of Jupiter may be seen with small telescopes; also visible are shadow transits of these satellites, when the shadows cast by the satellites are seen as black spots on the face of Jupiter.

Transit instrument: A **telescope** which is specially mounted; it can move only in elevation, and always points to the meridian. Its sole use is to time the moments when stars cross the meridian, so providing a means of checking the time. The transit instrument set up at Greenwich Observatory by Sir George Airy, in the 19th century, is taken to mark the Earth's prime meridian (longitude zero degrees). Although still in common use it is likely that they will become obsolete before long.

Trojans: Asteroids which move around the Sun at a mean distance equal to that of Jupiter. One group of Trojans keeps well ahead of Jupiter and the other group well behind, so that there is no danger of collision. Hundreds of Trojans are now known.

Troposphere: The lowest part of the Earth's atmosphere, reaching to an average height of about 11 kilometres above sea-level. It includes most of the mass of the atmosphere, and all the normal clouds lie within it. Above, separating the troposphere from the **stratosphere**, is the *tropopause*.

Twilight, astronomical: The state of illumination of the sky when the Sun is below the horizon, but by less than 18 degrees.

Twinkling: Common term for scintillation.

U

Ultra-violet radiation: Electromagnetic radiation which has a wavelength shorter than that of violet light, and so cannot be seen with the naked eye. The ultra-violet region of the **electromagnetic spectrum** lies between visible light and X-radiation. The Sun is a very powerful source of ultra-violet, but most of this radiation is blocked out by layers in the Earth's upper atmosphere – which is fortunate for us, since in large quantities ultra-violet radiation is lethal. Studies of the ultra-violet radiations emitted by the stars have to be carried out by means of instruments sent up in rockets or artificial satellites.

Umbra: (1) The dark inner portion of a sunspot. (2) The main cone of shadow cast by a planet or the Moon.

Universal time: The same as Greenwich Mean Time.

V

Van Allen Zones (or Van Allen Belts): Zones around the Earth in which electrically charged particles are trapped and accelerated by the Earth's magnetic field. They were detected by J. Van Allen and his colleagues in 1958, from results obtained with the first successful US artificial satellite, Explorer 1. Apparently there are two main belts. The outer, made up mainly of electrons, is very variable, since it is strongly affected by events taking place in the Sun; the inner zone, composed chiefly of protons, is more stable. On the other hand, it may be misleading to talk of two separate zones; it may be that there is one general belt whose characteristics vary according to distance from the Earth. The Van Allen radiation is of great importance in all geophysical research, and probably represents the major discovery of the first years of practical astronautics.

Variable stars: Stars which fluctuate in brightness over short periods of time.

Variation: (1) An inequality in the motion of the Moon, due to the fact that the Sun's pull on it throughout its orbit is not constant in strength. (2) Magnetic variation: the difference, in degrees, between magnetic north and true north. It is not the same for all places on the Earth's surface, and it changes slightly from year to year because of the wandering of the magnetic pole.

Vernal Equinox: See First Point of Aries.

Vulcan: The name given to a hypothetical planet once believed to move around the Sun at a distance less than that of Mercury. It is now certain that Vulcan does not exist.

W

White dwarf: A very small, extremely dense star. The atoms in it have been broken up and the various parts packed tightly together with almost no waste space, so that the density rises to millions of times that of water; a spoonful of white dwarf material would weigh many tonnes. Evidently a white dwarf has used up all its nuclear 'fuel'; it is in the last stages of its active career, and has been aptly described as a bankrupt star. **Neutron stars** are even smaller and denser than white dwarfs.

Widmanstätten patterns: If an iron meteorite is cut, polished and then etched with acid, characteristic figures of the iron crystals appear. These are known as Widmanstätten patterns. They are never found except in meteorites.

Wolf-Rayet stars: Exceptionally hot, greenish-white stars whose spectra contain bright emission lines as well as the usual dark absorption lines. Their surface temperature may approach 100,000 degrees C, and they seem to be surrounded by rapidly expanding envelopes of gas. Attention was first drawn to them in 1867 by the astronomers Wolf and Rayet, after whom the class is named. Recently, it has been found that many of the Wolf-Rayet stars are **spectroscopic binaries**.

Х

X-rays: Electromagnetic radiations of very short wavelength. There are many X-ray sources in the sky; studies of them must be undertaken by space research methods.

X-ray astronomy: X-rays are very short electromagnetic radiations, with wavelengths of from 0.1 to 100 Ångströms. Since X-rays from space are blocked by the Earth's atmosphere, astronomical researches have to be carried out by means of instruments taken up in rockets. The Sun is a source of X-rays; the intensity of the X-radiation is greatly enhanced by solar **flares**. Sources of X-rays outside the **Solar System** were first found in 1962 by American astronomers, who located two sources, one in Scorpius and the other in Taurus; the latter has now been identified with the Crab Nebula. Since then, various other X-ray sources have been discovered, some of which are variable.

Υ

Year: The time taken for the Earth to go once around the Sun; in everyday life it is taken to be 365 days (366 days in Leap Year). (1) Sidereal year. The true revolution period of the Earth: 365.26 days, or 365 days 6 hours 9 minutes 10 seconds. (2) Tropical year. The interval between successive passages of the Sun across the First Point of Aries. It is equal to 365.24 days, or 365 days 5 hours 48 minutes 45 seconds. The tropical year is about 20 minutes shorter than the sidereal year because of the effects of precession, which cause a shift in the position of the First Point of Aries. (3) Anomalistic year. The interval between successive perihelion passages of the Earth. It is equal to 365.26 days, or 365 days 6 hours 13 minutes 53 seconds. It is slightly longer than the sidereal year because the position of the perihelion point moves by about 11 seconds of arc annually. (4) Calendar year. The mean length of the year according to the Gregorian calendar. It is equal to 365.24 days, or 365 days 5 hours 49 minutes 12 seconds.

Ζ

Zenith: The observer's overhead point (altitude 90 degrees).

Zenith distance: The angular distance of celestial body from the observer's zenith.

Zodiac: A belt stretching right round the sky, 8 degrees to either side of the **ecliptic**, in which the Sun, Moon and bright planets are always to be found. It passes through 13 constellations, the 12 commonly known as the Zodiacal groups plus a small part of Ophiuchus (the Serpent-bearer).

Zodiacal constellations: The 12 constellations used in **astrology**. They are Aquarius, Aries, Cancer, Capricornus, Gemini, Leo, Libra, Pisces, Sagittarius, Scorpius, Taurus and Virgo.

Zodiacal light: A cone of light rising from the horizon and stretching along the ecliptic. It is visible only when the Sun is a little way below the horizon, and is best seen on clear, moonless evenings or mornings. It is thought to be due to small particles scattered near the main plane of the **Solar System**. A fainter extension along the ecliptic is known as the *Zodiacal band*.

Index

Α

Aberration of light 220 Absolute magnitude 170 Acamar (star) 260 Achernar (star) 260 Acrux (star) 169 Adams, J. C. 130 Adhara (star) 248 AE Aurigae ('runaway star') 252.253 Agena (B-type star) 256 Airy Transit Circle 168 Al Dhanab (star) 258 Al Ma'mun 12 Al-Sûfi 240 Albireo (Beta Cygni) (star) 177 Alcock, George 181, 234 Alcor (star) 176, 218 Alcyone (star) 250 Aldebaran (type K. A giant star) 173,250 Aldrin, Buzz 50, 51 Algenib (star) 242 Algol (Beta Persei; Demon Star) (eclipsing binary star) 178, 241 Alkaid 200, 218 Allen, D. A. 122 Almaak (Gamma Andromedae) (double star) 176, 240 Almagest (Ptolemy of Alexandria) 12, 212 Alnair (star) 258 Alnilam (star) 248 Alnitak (Zeta Orionis) (star) 189.248 Alpha Capricorni (star) 176 Alpha Centauri group 171 Alpha Centauri (Rigel Kent[aurus]; Toliman) (binary star) 167, 177, 216, 217.256 Alphard (Solitary One) (star) 230 Alpheratz (star) 240, 242 ALSEP see (Apollo Lunar Surface Experimental Package) Altair (star) 217, 232 Aludra (star) 248 Amalthea (satellite of Jupiter) 102.103 Amateur astronomy 126, 166, 224, 255, 264-5 choosing a telescope 266-7 discoveries 234-5, 256 comets 138 nova 181 equipment needed 264-7 extinction table 243 Galileans 103 and Halley's Comet 140 home observatories 268-9 Palitzsch 140 photography 219 supernovae 201 using small telescopes 96 value of 96-7, 179, 181, 201, 264 variable star work 179, 226 Andromeda (constellation) 240 Andromeda Spiral (galaxy) see M31 Ångström, Anders 20, 159 Ankaa (star) 258 Antares (red supergiant) 177, 217.238 Antlia (constellation) 254 Antoniadi, E. M. 64, 68, 112 maps of Mars 77 Apollo Lunar Surface Experimental Package (ALSEP) 50-1

Apollo space missions 50-1 Apollo 8 50 Apollo 9 50 Apollo 10 50 Apollo 11 27, 50, 54 Apollo 12 50 Apollo 13 50 Apollo 14 26, 50-1 Apollo 15 50 Apollo 16 50 Apollo 17 43, 50-1, 54 Apus (constellation) 261 Aquarius (constellation) 244-5 Aquila (constellation) 234 Ara (constellation) 256-7 Arbour, R. W. 269 Arcturus (star) 169, 217, 224 Arich (Porrima; Postvarta) (binary star) 228 Ariel (satellite of Uranus) 126, 127, 128 Aries (constellation) 168, 240-1 Aristarchus of Samos 12 Aristotle 12 Armstrong, Neil 26, 50 Arneb (supergiant star) 249 Arp, Halton 202 Artificial satellites 24-5 communication 24 military 24 orbits 24 photography 264 Explorer 1 23 International Ultra-violet Explorer (IUE) 24-5 ROSAT 24 Sputnik 1 23, 24 Telstar 24 Asteroid belt 34, 90, 139 Asteroids 34, 90–93, 148 Amor type 92 Apollo type 92 Aten type 92 captured 103, 116 Centaurs 137 collision with Earth 92 colour 137 and comets 92 contact binary 92, 93 Cubewanos 137 Damocloid 92, 137 and dinosaur extinction 36 discovery 90 Earth's climate 36 from Kuiper Belt 137 as Martian satellites 81 and meteroids 92 number discovered 90 orbits 92-93 organic compounds on 90 planetary satellites 132 Plutinos 137 Pluto as possible 135 positions illustrated 93 retrograde motion 132 shape and size 90 spectroscopic study 90 surveyed from close range 81 Trojans 92–3, 117 Asbolus 137 Astraea 90 Ceres 90, 137 Chiron 119, 137 Eros 90, 92, 93 Geographos 52 Icarus 92 Ida 81 Jovian satellites 103 Juno 90 Mathilde 90 Nessus 137 Pallas 90, 137

588 Achilles 92 446 Aeternitas 90 95 Arethusa 90 246 Asporina 90 5335 Damocles 92 7968 Elst-Pizarro 92 5261 Eureka 92 951 Gaspra 81,90 2340 Hathor 92 624 Hektor 92 944 Hidalgo 92 243 Ida 81,91 878 Mildred 90 3200 Phaethon 90, 92, 139 5145 Pholus 137 16 Psyche 90 1992 QB₁ 137 1996 TL₆₆ 137 279 Thule 90 4179 Toutatis 92,93 3 Vesta 90,91 No. 4015 (previously comet) 92, 93, 139 Astraea (asteroid) 90 Astrology 12 Astronomer Royal 140, 219, 220 Astronomical instruments orrery 12 Sydney University Stellar Interferometer (SUSI) 172 Astronomy 264-5 X-ray 21 amateur see Amateur astronomy ancient 168, 199 Arab 166, 218, 240 Baghdad school 12 Chinese 102, 140, 166, 188, 212,227 distances observable 202 Egyptian 166, 168, 169, 212 extinction table 242 gamma-ray 21 Greek 12, 166, 169, 212, 220, 227,250 history of 12-13 infra-red 21,238 International Astronomical Union 208 interstellar code 209 invisible 20-1 'missing mass' problem 196, 207 as profession 264 radio 21, 196, 202, 229 Virgo A (3C-274) 229 SETI (Search for Extra-Terrestrial Intelligence) 208 Atlas (satellite of Saturn) 112 Auriga (constellation) 252-3 Auriga (star) 252 Aurorae 40-1, 162, 163 auroral ovals 41 cause 41 colour 41 forms 40 Jupiter 98 Neptune 131 observation of 264 Uranus 124 Autumnal Equinox (First Point of Libra) 168

Pholus 137

В

B Lyrae (Sheliak) eclipsing binary star 232 Baade, Walter 194 Babcock, H. 157 Barnard, Edward Emerson 103, 236

Barnard 68 190 Barnard's Star (Munich 15040) 170, 171, 236 Baxendell, Joseph 224 Bayer, Johann 166, 218, 221, 226, 259, 261 Bean, Alan (astronaut) 50 Becklin-Neugebauer Object (BN) 189 Beer, Wilhelm 76 Bellatrix (star) 248 Bellissima (star) 228 Bessel, Friedrich 170, 171 Beta Centauri (star) 167, 216, 217 Beta Lyrae (eclipsing binary star) 178 Beta Pictoris (star) 208 Betelgeux (type M. A red supergiant) 166, 167, 168, 172, 173, 179, 216, 238, 248, 250 HR Diagram 173 right ascension 168 Bevis, John 182 Biela, Wilhelm von 139 'Big Bang' 206–7 'Big Crunch' 207 Binocular observation 252, 265 comet discovery 181 globular clusters 187, 237, 256 Hyades cluster 250 M33 Triangulum Spiral 240 Milky Way 197 Neptune 130 nova discovery 181 R Scuti variable star 234 stellar clusters 186 stellar colour contrasts 250, 258 supergiant star 222 Titan 117 Triangulum Spiral 198–9 variable stars 225 Binoculars choosing 264-5 BL Lacertae 223 BL Lacertae objects (BL Lacs) 202,223 Black dwarf 155, 175 Black holes 175, 184-5, 202 at galactic centre 184-5, 196 detection 184 formation 184 Hubble Space Telescope image 185 interior 185 in M87 185, 229 powering galaxies 200-1 Schwarzschild radius 184 Blaze Star see T Coronae Blue stragglers 187, 258 Bode, Johann 224 Bok, Bart J. 174, 190 Bok globules 174, 190 Boötes (constellation) 224 Bopp, Thomas 145 Bradley, James 220 Brahe, Tycho see Tycho Brahe Braun, Wernher von 22, 23, 28 British Aerospace 30 brown dwarf 172 Bubble Nebula 31 Bunker, Anne 114 Bunsen, Robert 158 Burbridge, Dr Geoffrey 202 Butterfly Nebula 190 Bykovsky, Valery 26

C

Caelum (constellation) 260 Caesar, Julius 208

Caldwell Catalogue (C) 186 Calendars 12 Caliban (satellite of Uranus) 126 127 Callirrhoe (satellite of Jupiter) 103 Callisto (satellite of Jupiter) 99, 103.104 composition 102 craters 107 illustrated 99, 102, 107 orbit 103 structure 102 transits 102 Calypso (satellite of Saturn) 117 Camelopardalis (constellation) 223 Cameras see Photography Cancer (constellation) 227 Canes Venatici (constellation) 218 Canis Major (constellation) 167, 248 Canis Minor (constellation) 248-9 Canopus (star) 166, 169, 215, 216, 217, 254 brightness 108, 167 Capella (type G8 star) 172, 214-5, 252 HR Diagram 173 Capricornus (constellation) 244 Carbon in stars 175 Carina (constellation) 254 Cartwheel Galaxy A0035 31, 201 Cassini, G. D. 110 Cassini Division see Saturn (ring system) Cassini probe 32-3, 95, 97, 113, 114-5, 120-1 Cassiopeia (constellation) 199, 217,222 Castor (binary star) 177, 251 Celestial equator 168 'Celestial Police' 90 Celestial sphere 168-9 Centaurus A (NGC5128) (galaxy) 201,256 Centaurus (constellation) 256 Cepheids 194, 199, 223 Delta Cephei 178 dwarf 258 types 194 variable 173, 178, 179, 234 ZZ Carinae 254 Cepheus (constellation) 222-3 Ceres (asteroid) 90 Cernan, Eugene 51 Cetus (constellation) 217, 246 Chaldene (satellite of Jupiter) 103 Chamaeleon (constellation) 261 Chandra 25 Chandrasekhar limit 182 Charge-coupled device (CCD) 18 Chi Cygni 179 Mira type star 179 Chiron (asteroid) 119 Circinus (constellation) 256 Clementine lunar probe 52-3 Clusters see Stellar clusters Coal Sack (dark nebula) 167, 189,257 Collins, Michael 50 Colour asteroids 137 aurorae 41 colour-coded images 72,74 false 14 Halley Multi-colour Camera 141

Jupiter 114 Mars 63,84 Neptune 130 photography 79, 98, 113 reconstruction of images 109 Saturn 114 stellar spectra 173, 177, 218, 258 Triton 132 Uranus 122, 124 Venus 70 see also Spectroscopy Columba (constellation) 249 Columbus, Christopher 12 Coma cluster 195 Coma Berenices (constellation) 225 Comets 34, 138, 139, 140, 142, 144-5, 162, 250 annual shower 138 and asteroids 92, 139 collisions 137, 142 companion 139 'dead' 92 discoveries 138, 139, 181 epidemics caused by 142 first photograph 142 Jupiter's effect 137, 139 life span 138 listed 139, 143 magnitude, estimation 139 and meteor showers 138 'mislaid' 139 near-circular paths, with 139 nomenclature 138 Oort Cloud 137, 139 orbits 34 138 calculation 143 changed by Jupiter 139 periodical listed 139 and planetesimals 137 predicting 34 short-period 139 splitting 139 Sun, drawn into 137 tails 138, 142 variable brightness 139 Biela's 139 Borrelly 25, 145 Brooks 2 139 Comet P/Grigg-Skjellerup 140 Comet P/Swift-Tuttle 138 de Chéseaux, Comet of 1744 142 Encke's see Encke's Comet Giacobini-Zinner 146 Great 142-3 Comet Arend-Roland 142 Daylight Comet of 1910 142, 145 Donati's Comet 142, 143 Great Comet of 1811 138 Great Comet of 1843 142, 143 Great Southern Comet of 1882 142 Hale-Bopp 34, 143, 144-5, 145,265 Hyakutake 143, 144, 265 Ikeya-Seki 143 Kohoutek's 143 listed 143 Skjellerup-Maristany of 1927 143 Tebbutt's Comet 142 Halley's see Halley's Comet Holmes' 139 Lexell's 138 Neat's 138 P/Grigg-Skjellerup 141 Schwassmann-Wachmann 1

139

Shoemaker-Levy 9 139 Swift-Tuttle 138, 146, 147 Tempel-Tuttle 146 Thatcher's 146 West's 138 Wild 2 145 Wilson-Harrington 92, 139 Cone Nebula 31,249 Conjunctions 62,94 Conrad, Charles 'Pete' 50 Constellations 12 changing patterns 167, 171 Chinese 166 classes of magnitude 166-7 depicted by de Vecchi and da Reggio 211 Egyptian 166 finding 264 Greek 166 Herschel's opinion 166 identification systems 166 map of northern 212 map of southern 213 new groups 166 nomenclature 166, 212, 213 rejected 146, 166, 213, 219, 224, 231, 236-7 seasonal maps north 214-5 seasonal maps south 216-7 sizes compared 230 Andromeda 240 Antlia 254 Apus 261 Aquarius 244-5 Aquila 234 Ara 256–7 Aries 168, 240-1 Auriga 252–3 Boötes 224 Caelum 260 Camelopardalis 223 Cancer 227 Canis Major 167, 248 Canis Minor 248-9 Capricornus 244 Carina 254 Cassiopeia 199, 217, 222 Centaurus 256 Cepheus 222-3 Cetus 217, 246 Chamaeleon 261 Circinus 256 Columba 249 Coma Berenices 225 Corona Australis 239 Corona Borealis 224-5 Corvus 231 Crater 231 Crux Australis (Southern Cross) 164-5, 166, 167, 169, 177, 186, 216, 254, 256 Cygnus 166, 170, 232 Delphinus 234 Dorado 260 Draco 36, 168, 220-1 Equuleus 234 Eridanus (northern) 246-7 Eridanus (southern) 217, 260 Fornax 247 Gemini 177, 251 Grus 258 Hercules 234-5 Horologium 260 Hydra 230–1 Hydrus 260-1 Indus 259 Lacerta 223 Leo 167, 215, 226-7 Leo Minor 219 Lepus 249 Libra 229

Lyra 36, 168, 232 Mensa 261 Microscopium 259 Monoceros 172, 249 Musca 261 Norma 256-7 Octans 261 Ophiuchus 62, 168, 236-7 Orion 166, 170, 215, 248, 264, 265 Pavo 259 Pegasus 215, 217, 242-3 Perseus 166, 241 Phoenix 258 Pictor 254-5 Pisces 168, 242-3 Piscis Australis 245 Puppis 215, 255 Pyxis 254 Reticulum 260 Sagitta 234 Sagittarius 166, 196, 238-9 Scorpius 217, 238 Sculptor 31, 259 Scutum 234 Serpens 174, 237 Sextans 227 Southern Cross 166, 167 Taurus 250-1 Telescopium 166, 256-7 Triangulum 166, 240 Triangulum Australe 256 Tucana 258-9 Ursa Major 166, 169, 171, 215.217.218-9 Ursa Minor 36, 168, 220-1 Vela 254 Virgo 228, 231 Volans 255 Vulpecula 234 Copernicus (Mikolaj Kopernik) 12 14 Corona Australis (constellation) 239 Corona Borealis (constellation) 224 - 5'Coronae' on Miranda 127 Corvus (constellation) 231 Cosmic cannibalism 201 Cosmic rays 20 cosmological constant 207 Crab Nebula 182, 183, 188, 191, 250 Crater (constellation) 231 Craters on asteroids 93 Callisto 104, 107 Ganymede 104, 107 Halley's Comet 141 impact 78 Mars 72, 78–9 Mercury 65, 66-7, 72 morphology 66-7 ray-centres 107 Saturn, satellites of 118-9 Uranus, satellites of 127 Venus 72 see also Meteorite craters Crux Australis (Southern Cross) (constellation) 164-5, 166, 167, 169, 177, 186, 216, 254, 256 Culmination 168 Cygnus X-1 184, 189 Cygnus (constellation) 166, 170, 232

Lynx 252-3

D

Lupus 256-7

Damoiseau, Charles 139 Danielson, E. 141 dark energy 207 D'Arrest, Heinrich 80, 130 Davis, John 172 Davis, Ray 155 De Chéseaux 142, 251 De Revolutionibus Orbium Coelestium (Copernicus) 12 Declination 168, 214-5 Deimos (satellite of Mars) 80-1 origin 81 size 81 surface 81 transits 81 Delphinus (constellation) 234 Delta Cephei (pulsating variable star) 178 Delta Librae (eclipsing binary star) 178 Deneb (supergiant star) 189, 217.232 Digges, Leonard 14 Dione (satellite of Saturn) 116, 117, 118, 119 Diphda (K-type star) 246 Dollfus, A. 60 Doppler shifts 171, 195, 202 Dorado (constellation) 260 Draco (constellation) 36, 168, 220 - 1Draconis (Thuban) (star) 220-1 Drever, J. L. E. 186 Dubhe (star) 166, 218 Duke, Charles (astronaut) 50 Dumbbell Nebula see M27 Dunlop, J. 259

Ε

Eagle lunar module 50 Eagle Nebula 174 Earth 34, 35 asteroids 92 atmosphere 36 composition 40 lavers 40, 41 noctilucent clouds 40, 41 ozone 40 temperature 40 aurorae 40-1 axis 168 comet, collision with 142 core 38 crust 38 dinosaurs, extinction of 36 early theories 12 earthquakes 38-9 end of 36 equator 168 geocorona 40 geological record 36 history 36, 37 Ice Ages 36 life on conditions for 36 extinction 36 oldest examples 37 origins 36, 208 magnetosphere 41,98 man's treatment of 208 Mars compared 76 distance from 76 Moon lunar eclipse 43 relationship to 42-3 view from 40 viewed from Earth 48, 51 orbit 12 36 star distance, calculation of 170 planetary data listed 35

plate tectonics 38

precession 36, 168 relation to universe 195 seasons 37 seismic-wave types 38, 39 shape 169, 255 size measured 12 speed of movement 196 tectonic plates 38 temperature 38 tides 42-3 vulcanism 38, 39 Eclipses 160 lunar 43 photography 161 solar 160-1 dates of future 160 stars 178 Ecliptic 168 Edgeworth, K 137 Einstein, Albert 202 Einstein Cross 202, 203 Electrical flux tube 102 Electroglow 124 Electromagnetic spectrum 20, 21 telescopes 20 Elements most common 159 spectra of 159 Emission spectrum 159 Enceladus (satellite of Saturn) 111, 113, 116, 118 Encke, J. F. 139 Encke Division see Saturn (ring system) Encke's Comet 139, 146 discovery 139 future of 139 orbit 139 Epimetheus (satellite of Saturn) 116 Epsilon Eridani 208 Equinoxes 37, 168 Equuleus (constellation) 234 Eratosthenes of Cyrene 12 Eridanus, northern (constellation) 246-7 Eridanus, southern (constellation) 217, 260 Erinome (satellite of Jupiter) 103 Eros (asteroid) 90, 92, 93 Eskimo Nebula 251 Eta Carinae (star) 172, 179, 193 Eta Carinae Nebula 192-3 Eta Cygni (star) 184 Europa (satellite of Jupiter) 99, 104, 105 amateur observation 103 composition 102 illustrated 99, 105 orbit 103 structure 102, 104, 105 surface features 104, 105, 106 European Space Agency 30, 136 Evans, Rev. Robert 256 Exhalation of Piled-up Corpses see M44 Extinction 248 Extinction table 243 Extra-Terrestrial Intelligence (ETI) 208-9 extra-solar planets 208

F .

51 Pegasi 208, 242 False Cross 254 First Point of Aries (Vernal Equinox) 168 First Point of Libra (Autumnal Equinox) 168 Flame Nebula 189

Index

Flaming Star Nebula 252, 253 Flammarion, Camille 227 Flausteed, John 122 Flaugergues, Honoré 142 Fomalhaut (star) 208, 215, 245 Fornax (constellation) 247 Fournier, G. 111 Fraunhofer, Josef 15, 158 Fraunhofer lines 158–9, 171 Fundamental particles 206

G Gagarin, Major Yuri 26

Galactic cluster 174, 195 Galactic halo 196 Galactic supernova 236 Galaxies binary 198 black holes 184, 185, 196, 200 - 1'bridges' between 202 classification 200 clusters 195, 205, 229 collisions between 201 discovery 15 distance from Earth 202 distribution 195, 204 elliptical 200, 204 giant 199, 201, 204, 229 evolution 201 Hubble's Tuning Fork diagram 200 irregular 200 Local Group 195, 198-9, 204, 229 composition 198-9 data listed 198 members 198-9 structure 198 movement, direction 195 quasars, connected to 202 spectral analysis 195 speed of recession 204 spiral 200, 219, 240, 246 Andromeda see M31 barred 200 cause 200 Great see M31 NGC55 259 NGC253 259 Whirlpool see M51 types listed 200-1 velocity as distance guide 202 Black-Eye Galaxy see M64 M74 243 Maffei 1 and 2 198, 199, 222 NGC5128 (Centaurus A) 201, 256 Seyfert 185, 200, 201, 204, 229,246 Sombrero Hat Galaxy see M104 Galaxy, the 194, 195, 198 appearance 194 centre 196 composition 196 early observations 194 galactic halo 196 globular clusters 187, 196, 199,219 infra-red image of centre 197 missing mass problem 196 Populations I and II 196, 224 rotation 196 size 196 structure 196 Sun, position of 196 Galileans 102-5 Galileo Galilei 12, 14, 102, 194 Galileo probe 51, 90, 98, 99, 100, 101, 102, 104-5 Galle, Johann 130

Gamma-rays 20, 21 Gan De (astronomer) 102 Ganymede (satellite of Jupiter) 104 amateur observation of 103 composition 102 orbit 103 magnetic field 104 structure 102 surface features 107 Gaspra (asteroid) 81 Gegenschein (counterglow) 34 Gemini (constellation) 177, 251 Gemini spacecraft 27 Geminid meteor stream 92 Geographos (asteroid) 52 Gernhardt, Michael 11 Ghost of Jupiter Nebula (NGC3242) 231 Gill, Sir David 142 Giotto di Bondone 141 Giotto probe 25, 140, 141 Gladman, B. J. 116 Glenn, Colonel John 26 Globular clusters see Stellar clusters Goddard, Robert Hutchings 22-3 Goodricke, John 223 Gravitational contraction 94 Gravitational lensing effect 202, 203 Gravity and star formation 174 Gravity-assist technique 25, 64, 162 Great Nebula see M42 Great Pyramid of Cheops 37 Great Spiral (galaxy) see M31 Great Wall (galaxies) 204 Great Wall of China 32 Greek alphabet listed 166 Gruithuisen, Franz von Paula 70 Grus (constellation) 258 Gulliver's Travels (Swift) 80 Gum, Colin 188 Gum Nebula 188

Gamma Crucis (star) 167

Н

Guzman Prize 76

Hadar (B-type star) 256 Hale, Alan 145 Hale, George Ellery 15, 18 Hall, Asaph 80 Halley, Edmond 140, 219, 224, 235 Halley's Comet 72, 138, 140-1, 146 age and future 141 Battle of Hastings 141 condemned by Pope 141 constituents 141 craters 141 earliest record 140 first photograph 141 Halley Multi-colour Camera 141 jet activity 141 nucleus 141 orbit 140 probes to 25, 141 returns 141 brightest recorded 140 first predicted 140 future 141 tail 140, 141 Hansen, Andreas 48 Harpalke (satellite of Jupiter) 103 Harriot, Thomas 14 Hawking, Stephen 185 Hawkins, M. H. 172 Hav. W. T. 114

Helin, Eleanor 93 Helium, stellar evolution 175 Helix Nebula 245 Hen Nebula 188 Henize, Karl 188 Hercules (constellation) 234-5 Herschel, Caroline 139 Herschel, Sir John 127, 139, 213, 230, 243 Herschel, William 14-15, 80, 90, 122, 126, 139, 162, 188, 189, 194, 196, 220, 221, 223, 234, 235, 249 Hertzsprung, Ejner 172 Hertzsprung-Russell (HR) Diagrams 172, 173 Hesiod 250 Hevelius, Johannes 219, 223, 227,252 Himalia (satellite of Jupiter) 103 Himeros (on Eros) 92 Hipparchus 227 Hipparcos (astrometric satellite) 170,204 Hipparcos catalogue 204 Hiten probe 51 Holman, M. 132 Homer 250 Horologium (constellation) 260 Horse's Head Nebula 189 Hoyle, Sir Fred 142, 202 Hubble, Edwin 30-1, 194, 195, 200, 202 Andromeda Galaxy distance estimated 228 Tuning Fork diagram 200 Hubble Constant 204 Hubble Space Telescope (HST) 11, 25, 30-1, 31, 84, 90, 91, 100, 101, 102, 114, 121, 123, 125, 131, 136, 185, 195, 204-5, 208, 258 instruments carried 30 observations black hole 185 Comet Shoemaker-Levy 9 100, 101 deep field 204-5 galaxies 185, 195, 200 Hen Nebula 1357 188 Jupiter's satellites 106 M87 185 nova 181 Pluto 135, 136 Wide Field and Planetary Camera 30, 109, 179 Wide Field Planetary Camera 2 (WFPC-2) 31, 125, 131, 185.205

Huggins, Sir William 188, 221 Hulst, H. C. van de 196 Huygens, Christiaan 76, 110, 120 Huygens probe 120-1 Hyades (open cluster) 186, 187, 250 Hyakutake, Yuji 144 Hydra (constellation) 230-1 Hydrogen Earth's geocorona 40 Magellanic Stream 198 and origin of universe 206 stars 175 Sun 159 Hydrus (constellation) 260-1 hypergiant 222 Hyperion (satellite of Saturn) 116, 117, 119

Iapetus (satellite of Saturn) 116, 117, 119

IC2602 (stellar cluster) 254 Ida (asteroid) 81,91 Ihle, Abraham 239 Indus (constellation) 259 Infra-red 20, 201, 238 astronomy 21 observations and images 106 centre of the Galaxy 197 rings of Uranus 122 Saturn 108 planet-forming material 208 telescopes 18 United Kingdom Infra-Red Telescope (UKIRT) 18,21 Infra-Red Astronomical Satellite (IRAS) 196, 197, 208, 232, 245,246 Intergalactic tramp 199, 253 International Astronomical Union 122, 123, 127, 146, 208,213 International Space Station (ISS) 28 - 9Interstellar code 209 Io (satellite of Jupiter) 99, 102-3, 104-5, 106 amateur observation 103 composition 102 effect on Jupiter 94 electrical flux tube 102 orbit 103 other Galileans compared 103, 104 structure 102 surface features 104, 105, 106 vulcanism 94, 102-3, 104, 105 106 Iocaste (satellite of Jupiter) 103 Isidorus, Bishop of Seville 12 Isonoe (satellite of Jupiter) 103

J

James Webb Space Telescope 30 Jansky, Karl 20 Janus (satellite of Saturn) 116 Jewel Box (open stellar cluster) 167, 186, 242, 257 Jewitt, David 137, 141 Julius Caesar 167 Juno (asteroid) 90 Jupiter 34, 94-101 age 94 asteroid belt, effect on 90 atmosphere 94 belts and zones 94,96 brightness 63 colour 94, 96, 114 Comet Shoemaker-Levy 9, collision with 100-1, 137 comets, effect on 139 core 94 decametric radiation 94 electrical flux tube 102 first telescopic observation 96 Galileans 102-5 gravitation 90,94 Great Red Spot 95, 96, 114 layers 94 lightning 98 magnetosphere 98,99 meteors effect on 146 observed from Earth 94,96 planetary data listed 35,95 probes to 98-9 radiation zones 103 radio emissions 94, 103 ring system 98, 99, 110 satellites 99, 102-5, 116 listed 103 motion of 103 see also individual satellites

Saturn compared 108, 114 South Tropical Disturbance 96 spectroscopic analysis 94 Sun compared 94 surface composition 94 synodic period 63 Systems 1 and 2 96 temperature 94 Trojan asteroids 92, 93, 117 visual identification 264 Voyager mission 25

K

Kalyke (satellite of Jupiter) 103 Kappa Crucis 242 Kappa Pavonis (W Virginis type star) 178, 259 Kavelaars, J. J. 132 Kepler, Johannes 13, 22, 183 Kepler's Laws of Planetary Motion 13, 112, 196 Kepler's Star (galactic supernova) 236 Kirch, Gotfried 237 Kirchhoff, Gustav 158 Kitt Peak Solar Telescope, Arizona 159 Kohoutek, Lubos 143 Kowal, C. 137 Kuiper, G. 34, 120, 137 Kuiper Belt 34, 135, 137, 139 Halley's Comet 140 Kursa (star) 246 KW Saggitarii 172 KY Cygni 172

L

La Paz, Lincoln 149 Lacaille, Nicolas-Louis de 247, 254, 256, 260, 261 Lacerta (constellation) 223 Lagrange, Joseph 92 Lagrangian points 92, 116, 117 Lambda Tauri (eclipsing binary star) 178 Lassell, William 126, 132 Latitude 168 Le Verrier, U. J. J. 130 Leavitt, Henrietta 258 Leda (satellite of Jupiter) 103 Legentil, Guillaume 252 Leo (constellation) 167, 215, 226-7 Leo Minor (constellation) 219 Leonid Meteor Storm 146, 147 Lepus (constellation) 249 Lesath (star) 238 Levy, David 100 Libra (constellation) 229 Librations, lunar 48 Life beyond Solar System 25 on Earth 36 man 36 origins 36 extinction on Earth 36 ingredients needed for 120 oldest examples 37 on other worlds 208–9, 246 on Titan 120–1 Light aberration 220 pollution 16,264 wavelengths of visible 20 Light-years 167 'Linea' 106 Local Group see Galaxies Lockyer, Sir N. 159 Longitude 168 Lovell, Sir Bernard 20

Aristarchus 53

Lowell, Percival 76, 77, 134 Lucian of Samosata 22 Ludwig V, Emperor 218 Ludwig's Star 218 Lunar Roving Vehicle (LRV) 50 Lunik (Lunar) probes 24, 43, 48, 50 Lunokhod 1 57 Lupus (constellation) 256–7 Luu, Jane 137 Lynx (constellation) 252–3 Lyra (constellation) 36, 168, 232 199,222

Μ

M1 Crab Nebula 182, 183, 188, 191,250 M2 244, 245 M4 191,238 M6 Butterfly (open stellar cluster) 238 M7 (open stellar cluster) 238 M8 Lagoon Nebula (NGC6253) 239 M13 (NGC6205, in Hercules) 187, 235, 237 M15 (globular cluster) 243 M17 Omega Nebula (Swan; Horseshoe) (NGC6618) 188, 239 M18 239 M20 Trifid Nebula (NGC6514) 239 M21 239 M22 (globular cluster) 239 M27 Dumbbell Nebula 174, 188.234 M30 (globular cluster) 244 M31 Andromeda Spiral (Great Spiral; NGC224) (galaxy) 188, 194, 198, 199, 200, 228, 240 M32 (in Andromeda) 198 M33 Triangulum Spiral (Pinwheel; NGC5981) 199, 201 240 M35 (open stellar cluster) 251 M37 (open stellar cluster) 252 M38 (open stellar cluster) 252 M41 (in Canis Major, open stellar cluster) 248 M42 Great Nebula (Orion Nebula) 188, 189, 194, 199, 248 M44 Praesepe (Manger; Beehive; Exhalation of Piled-up Corpses) 186, 227 M45 Pleiades (Seven Sisters) 186-7, 215, 250, 251 M51 Whirlpool Galaxy (spiral galaxy) 200, 219 M57 Ring Nebula 188, 232 M64 Black-Eye Galaxy 225 M67 (in Cancer) 187, 227 M68 (globular cluster) 230 M72 244 M74 (galaxy) 243 M77 (Seyfert spiral galaxy) 246, 247 M79 (globular cluster) 249 M81 (NGC3031) (barred spiral galaxy) 201 M87 (Virgo A) (Seyfert galaxy, in Virgo) 185, 200, 201, 204, 229 M92 (globular cluster, in Hercules) 234-5 M97 Owl Nebula 188 M100 (spiral galaxy) 195 M104 Sombrero Hat Galaxy 229 Maanen, Adriaan van 243 'Maculae' 106 Maffei 1 and 2 (galaxies) 198,

Maffei, Paolo 199 Magellan probe 72-5 Magellanic Clouds 198-9, 200, 203.216 Large 183, 203, 258, 260 Small 258, 260 Magellanic Stream 198 Magnetic phenomena aurorae 162 electromagnetism 20, 21 Jupiter 98, 99 lunar magnetism 48 Mars 78 Mercury 64 Neptune 131 Saturn ring system 112 solar 162 Sun 157 Van Allen zones 98 Magnetopause 40 'Magnetosheath' 99 Magnetosphere Earth 41 Jupiter 98,99 Mars 41 Mercury 41 Saturn 108 'South Atlantic Anomaly' 41 Uranus 124 Van Allen zones 41 'Magnetotail' 98 Main Sequence 172, 174, 175, 178, 179, 189, 216 Manger see M44 Maraldi (astronomer) 242, 244 Mariner probes Mariner 2 24, 70 Mariner 4 24, 76, 78 Mariner 9 78, 86 Mariner 10 24-5, 64, 65, 66, 71 Marius, Simon 102 Mars 76-89, 229 Amor asteroids 92 atmosphere 76,78 axial tilt 76 basins 82 'canals' 76-7 climate 76, 78, 86, 88 colour 63, 76, 84, 86 craters 72, 78, 79 dust storms 76,84 Earth brightness from 63 compared 76 distance from 76 observation from 85 future exploration 87 life on, possible 76, 86-7, 88 magnetic field 41,78 main features listed 83 maps of 76, 77, 82-3 measured by Tycho Brahe 14 missions to 78–9, 81, 84, 85, 86-9 Beagle 2 89 manned 27 Mariner probes 24-5, 76, 78 Mars Express 89 Mars Global Surveyor orbiter 85.88 Mars Observer probe 81 Mars Odyssey probe 87 Mars Pathfinder probe 84, 88 Phobos probes 81 Sojourner rover 88 Spirit and Opportunity rovers 89 Viking 1 79 Viking 2 79

Viking Lander 2 78, 79

Moon compared 76 movement 62-3 nomenclature 76,82 oceans 76 oppositions 63 organic compounds on 86 phase 62 photographs of 76-9, 84-9 planetary data listed 35,77 polar ice-caps 76, 77, 78, 79, 84,85 satellites (Phobos and Deimos) 80 - 1seasons 76,78 soil analyses 86,88 speed of movement 196 structure layers 78 surface 78, 88-9 synodic period 63 telescope observation 76 topography 82, 88-9 Trojan asteroids 92,93 vegetation 76 visual identification 264 volcanoes 78, 79, 84, 85 vulcanism 78 water, evidence of 86, 87 wind-speeds 76 Mars Express 89 Mars Global Surveyor orbiter 85.88 Mars Observer probe 81 Mars Odyssey probe 87 Mars Pathfinder probe 84, 88 Mass 'missing' 196, 207 neutron star 183 Mass transfer 178, 241 Mathilde (asteroid) 90 Maunder, E. W. 157 Maunder Minimum 156, 157 Maxwell, James Clerk 72 Mayor, Michel 208 Measurement of distance 170, 202 units 159 Méchain, Pierre 139, 218, 230, 243, 244, 249 Megaclite (satellite of Jupiter) 103 Mensa (constellation) 261 Mercury 34, 64-9 age 66 asteroids 92 atmosphere 64 bow-shock 65 brightness 63 climate 64 composition 64 core 64 craters 65, 66-7, 72 ejecta deposits 66 magnetosphere 41, 64, 65 main features listed 69 maps 64, 68-9 by Antoniadi 64,68 by Mariner 10 64 by Schiaparelli 68 Mariner 10 probe 64, 65, 66 Messenger 64, 66 movement, speed 196 observation from Earth 62 phases of 62 planetary data listed 35, 64 poles 64, 66, 68 radar observations 66 ray-centres 65,68 solar wind 64 structure 64 surface 65, 66-8 Moon's surface compared 68 temperature 64

transits 62 vulcanism 66 Mercury programme 26 Messier, Charles 182, 186, 194, 199, 219, 222, 229, 244, 250, 252 Messier Catalogue of Clusters and Nebulae 186, 188, 194. 225 238 243 250 see also M numbers Messier objects 218, 229, 230 Messier open clusters 222 Meteorite craters 150-1 Gosse's Bluff, Northern Territory, Australia 150, 151 Meteor Crater, Arizona, USA 150 151 'Saltpan', Pretoria, South Africa 150 Wolf Creek Crater (Kandimalal), Western Australia 150 Meteorites 34, 148-9 age 149 British Isles 148 classes 148 composition 148 Earth, effects of impact on 151 listed 149 Moon, bombardment of 45 size 148, 149 'Widmanstätten patterns' 148 ALH 84001 149 Ahnighito ('Tent') 148 Barwell Meteorite 149 Glatton 148 Hoba West, Grootfontein 148, 149.151 Norton-Furnas Aerolite 149 Orgueil Meteorite 148 Sacred Stone at Mecca 148 Siberian 148, 150 SNC group 148-9 Meteoritic particles, noctilucent clouds 40 Meteorology 40 Meteors 146-7 frequency 146 photography of 264 showers 138, 139 annual showers listed 147 size 146 Zenithal Hourly Rate (ZHR) 146 Great Meteor of 1868 146 Leonid Meteor Storm 146, 147 **Quadrantids** 224 Meteroids 92 Miaplacidus (star) 254 Microscopium (constellation) 259 Microwaves 20 Milky Way 194, 252, 253 novae 181 Mimas (satellite of Saturn) 110, 111, 116, 118 Mintaka (eclipsing binary star) 248 Mir space station 23, 28 Mira Ceti (long-period variable star) 246, 247 Mirach (star) 240 Miranda (satellite of Uranus) 126, 127, 128 Mitchell (astronaut) 50 Mizar (star) 218 Molecular clouds 196 Monoceros (constellation) 172, 249 Montaigne 139 Moon 34, 42-61 age 42

binocular observation 265 craters 44, 45, 72 cause 45 Furnerius 51 listed 54, 56, 59, 60 Mercurian compared 67 nomenclature 44 data listed 43 and discovery of quasars 202 earliest telescopic map 14 Earth axis, Moon's effect on 168 distance from 42 viewed from the Moon 40 eclipse 43 far side 43, 48-9 features listed 49 first pictures of 48-9 First Quadrant (North-east) 54-5 Fourth Quadrant (South-east) 60 - 1layers 43 librations 48 magnetism 48 maria (seas) 44 Crisium 44 distribution 48 Imbrium 44,57 listed 46 Mare Orientale 48, 52 Mare Tranquillitatis 50, 54 Nubium 45, 59 Oceanus Procellarum 44, 50 Sinus Iridum 44 Mars compared 76 Mendel-Rydberg Basin 52 Mercury compared 65 missions to 24, 50-1, 54 Apollo 26, 27, 40-1, 54 Apollo landing sites 54 Clementine 52–3 lunar astronauts 50-1 Lunar Roving Vehicle (LRV) 50 Lunik (Lunar) 24, 43, 48, 50 Lunokhod 1 57 manned 26, 50-1 Orbiter 24, 50 Prospector 52-3 Ranger 50 Surveyor 50 mountain ranges listed 47 origin 42 phases 42 polar areas 51 ray-centres 44, 45, 54 rill (cleft; rille) systems 46, 54, 57 Second Quadrant (North-west) 56 - 7South Pole–Aitken Basin 52 Straight Wall 45, 47, 59 surface 44-5, 51 telescopic observation 266-7 Third Quadrant (South-west) 58-9 Transient Lunar Phenomena (TLP) 45 60 Tsiolkovskii 48-9 valleys 48 Moore, Patrick observatory 265-3, 268 Mount Wilson Observatory, California 16, 18, 141, 194, 202 Mu Cephei 172 Musca (Southern Fly) (constellation) 261

Index

Ν

NASA 30, 52, 84 Nebulae 167, 174, 188-9, 221 composition 188 dark 167, 188, 189, 234, 257 HII regions 188 listed 189 Messier's types 194 nomenclature 186 planetary 175, 188, 190, 245 size 189 star formation 174 Bubble 31 Butterfly 190 Coal Sack 167, 189, 257 Cone 31, 249 Crab (M1) 182, 183, 188, 191, 250 Dumbbell (M27) 188, 234 Eagle 174 Eskimo (NGC2392) 251 Flame 189 Flaming Star 252, 253 Ghost of Jupiter (NGC3242) 231 Great see M42 Gum 188 Helix (NGC7293) 245 Hen 1357 188 Horse's Head 189 Horseshoe see M17 Lagoon (M8) 239 North America (NGC7000) 232 Omega see M17 Orion see M42 Owl (M97) 188 Ring (M57) 188, 232 Rosette (NGC2237) 249 Saturn (NGC7009) 245 Swan see M17 Tarantula 193, 199, 260 Trifid (M20) 239 Neptune 124, 130-33 atmosphere 131 aurorae 131 brightness 63 clouds 130, 131 colour 130, 131 Dark Spot 2 130 discovery 122 future probes 133 Great Dark Spot 130, 131 laver structure 131 magnetic field 131 nomenclature 130, 131 planetary data listed 130 probes to 131 ring system 110, 131 satellites 132–3 the 'Scooter' 130, 131 synodic period 63 Trojan asteroid 93 and Uranus 122, 130, 131 Voyager probes 25, 104,112, 114, 132 wind velocity 131 Nereid (satellite of Neptune) 132 - 3Neutrinos, from Sun 155 Neutron stars see Pulsars New General Catalogue see NGC numbers Newton, Isaac 12, 13, 142 first reflector telescope 14-15 Principia 13 principle of reaction 22 spectroscope 158 Next Generation Space Telescope see James Webb Space Telescope NGC55 (spiral galaxy) 259

cluster) 258 NGC147 (dwarf galaxy) 200 NGC205 (eliptical galaxy) 198, 200 NGC224 see M31 NGC253 (spiral galaxy) 259 NGC362 (globular cluster) 258_{-9} NGC4755 242 NGC869 and 885 Sword-Handle 241 NGC2237 Rosette Nebula 249 NGC2244 (open stellar cluster) 249 NGC2391 (open stellar cluster) 254 NGC2392 Eskimo Nebula 251 NGC2419 (globular cluster) 253 NGC2516 (stellar cluster) 254 NGC3031 (barred spiral galaxy) 201 NGC3242 Ghost of Jupiter 231 NGC3504 (barred spiral galaxy) 201 NGC4881 195 NGC5128 Centaurus A (galaxy) 201,256 NGC5694 199 NGC5981 see M33 NGC6025 (globular cluster) 256 NGC6067 (open stellar cluster) 256 NGC6087 (open stellar cluster) 256 NGC6205 see M13 NGC6253 see M8 NGC6352 (globular cluster) 256 NGC6397 (globular cluster) 256 NGC6514 see M20 NGC6611 see M16 NGC6752 (globular cluster) 259 NGC7000 North America Nebula 232 NGC7009 Saturn Nebula 245 NGC7217 (spiral galaxy) 201 NGC7293 Helix Nebula 245 NGC7479 (barred spiral galaxy) 201 Nitrogen geysers 132-3 Nomenclature comets 138 constellations 166 Messier Catalogue 186 nebulae 186 NGC (New General Catalogue) 186 novae 181 stars 166, 259 stellar clusters 186 Norma (constellation) 256-7 North America Nebula 232 Northern Cross 232 Novae 180-1,239 and cataclysmic variables 181 bright listed 181 dwarf 180, 251 light curve 181 nuclear reactions 180 origin 180 recurrent 181 spectroscopy 180 supernovae see Supernovae Blaze Star (T Coronae Borealis) 181, 225, 236 BQ Herculis 180 GK Persei 180, 181 HR Delphini 180, 181 Nova Aquilae 180, 235 RR Pictoris 255 U Geminorum 251

Nuclear reactions novae 180 stellar 94, 175

0

NGC104 47 Tucanae (globular

Oberon (satellite of Uranus) 126, 127, 128-9 Observatories distance, operation from 17 facilities in modern 17 high altitude 16 light pollution 16 sites 16 Anglo-Australian (AAT), Siding Spring, Australia 16, 122 Antarctic Submillimetre Telescope and Remote Observatory (AST/RO) 17 Auckland, New Zealand 269 Berlin 130 Birr Castle, Ireland 194 Cerro Tololo, Chile 17 European Southern 18 Flagstaff, Arizona 76-7 Geneva 208 Greenwich 168 Hamburg 143 home 268-9 domes 268-9 planning permission 269 run-off shed 268 siting 269 Jodrell Bank 20 Kitt Peak, Arizona 17, 137 Kuiper Airborne 123 La Palma 16, 17, 201 La Silla, Chile 17, 18, 141 Las Campanas, Chile 17 Lilienthal 90 Lowell, Arizona 77, 94, 134, 135, 142, 195 Mauna Kea, Hawaii 16, 17, 38,137 Mount Pastukhov 16-17 Mount Wilson, California 16, 18, 141, 194, 202 Palermo 90 Palomar 17, 123, 141, 202 Parkes radio astronomy, New South Wales 202 Polar 17 Royal, Edinburgh 172 Samarkand 12 Steward, Arizona 182 Washington 80 Occultation 63, 122, 226, 228 discoveries resulting from 122 Pluto 134 Octans (constellation) 261 Octantis (South Polar Star) 261 Olbers, Heinrich 204 Olbers' Paradox 204 Omega Centauri (globular cluster) 187 Oort Cloud 137, 139 Halley's Comet 141 Open clusters see Stellar clusters Ophiuchus (constellation) 62, 168, 236-7 Oppositions 62-3 Orbiter probe 24, 50 Orion (constellation) 166, 170, 215, 248, 264, 265 Orion Nebula see M42 Orrery 12

Ρ

V1500 Cygni 1975 180, 181

P Cygni 181 Palitzsch (amateur astronomer)

140 Palla

Pallas (asteroid) 90 Pan (satellite of Saturn) 112, 116 Pandora (satellite of Saturn) 112, 113, 116 Parsec 170, 204 Pavo (constellation) 259 Peary, Robert 148 Pegasi (Markab) (star) 242 Pegasus (constellation) 215, 217, 242-3 Penzias, Arno 206 Period-luminosity relationship 258 Perseus (constellation) 166, 241 Phaethon (asteroid) 92, 139 Pharos 132 Phobos probes 80-1 Phobos (satellite of Mars) composition 81 orbit 81 origin 81 probes to 81 size 80 Stickney crater 80 surface 80 transits 80 Phoebe (satellite of Saturn) 116, 117, 119 Phoenix (constellation) 258 Pholus (asteroid) 137 Photography 18, 142, 250, 252 amateur 264 colour enhanced 79, 98, 115 colour images, reconstruction 109 Faint Object Camera (FOC) 30, 136 false colour 113 film 170,265 from space probes 24, 78 Halley Multi-colour Camera 141 infra-red 122 proper motion of stars 170 stellar sky mapped 142 subjects 219, 229, 230, 236, 259 artificial satellites 170, 264 asteroid tracks 90 globular clusters 235 Local Group 199 Mars 79 meteors 146, 264 Moon 46 solar eclipses 161 stars 170, 264-5 Sun 153 Venus 71 Wide Field and Planetary Camera 30, 109, 179 Wide Field Planetary Camera 2 (WFPC-2) 31, 125, 131, 185,205 Photosynthesis 36 Piazzi, G. 90 Pickering, E. C. 177 Pickering, W. H. 117, 126 Pictor (constellation) 254-5 Pinwheel see M33 Pioneer probes Pioneer 2 72 Pioneer 10 98, 162 Pioneer 11 98, 99, 108, 111, 112, 114, 162 Pisces (constellation) 168 242-3 Piscis Australis (constellation) 245 Planetary nebulae see Nebulae (planetary) Planetesimal 137 Planetoids 34

Planets 34 conjunctions 62 data listed 35 distances from Sun 90 earliest observed conjunction 'inferior' 62 magnetospheres 41, 98-9, 108, 124 movements of 62 oppositions 62-3 planet forming material 246-7, 254-5 possible stars as centres for 167,259 satellites 34 speeds compared 196 superior 62 systems beyond Sun 208, 246-7,261 undiscovered 34, 137, 246-7 visibility of 63 see also individual planets Plaskett's Star (star) 172 Plate tectonics 38 Pleiades see M45 Plough see Ursa Major Pluto 34, 134-5 atmosphere 134 brightness 63 Charon 134, 135 discovery 134 movements 62 next aphelion 134 nomenclature 134 origin 135 planetary data listed 35, 135 possible planetesimal 137 size 134 spectroscopic study 134-5 surface 136 Poczobut (astronomer) 236 Pointers to the Southern Cross 256 Polaris (star) 36, 63, 168, 220 Pole star see Polaris Pollux (binary star) 177, 251 Pons, Jean Louis 139 Populations I and II 196, 224 Praesepe (cluster) 186 Praxidike (satellite of Jupiter) 103 Precession 168, 169 Prentice, J. P. M. 180, 234 Principia (Newton) 13 probes see Space probes Proctor, R. A. 109, 114 Procyon (star) 248 Project Ozma (Project Little Green Man) 208 Prometheus (satellite of Saturn) 112, 113, 116 Proper motion 170, 236 Prospector lunar probe 52-3 Prospero (satellite of Uranus) 126, 127 Proteus (satellite of Neptune) 132 Protostar 174 Proxima Centauri (red dwarf star) 170, 177, 256 Ptolemy of Alexandria 12, 212, 229, 234, 238, 239, 256, 260 catalogues 166, 223, 231 Pulsars 175, 182, 184 gravity 183 mass 183 optical identification 250 origin 175 quickest spinning 182 Puppis (constellation) 215, 255 Pyramids 12, 37, 167, 168

Q

QSOs (Quasi-Stellar Radio Sources) 202 Quaoar 34, 137 Quasars 185, 202-3 age 202 and BL Lacs 202, 223 and companion galaxies 203 'bridges' between 202 discovery 202 distance 202 galaxies, connected to 202 host galaxies 203 0316-346 203 3C-272 202 HE 1013-2136 202 PKS 2349 (quasar) 203 Queloz, Didier 208

R

R Aquarii (symbiotic or Z Andromedae type star) 244 R Arae (Algol-type eclipsing binary) 256 R Carinae (Mira star) 254 R Cassiopeia (Mira star) 222 R Centauri (Mira variable star) 256 R Coronae Australis (erratic variable star) 239 R Coronae Borealis (eruptive variable star) 179, 225, 239 R Dôradus 172 R Horologii (Mira variable star) 260 R Hydrae (variable star) 230 R Leporus (Crimson Star) 249 R Scuti (variable star) 234 Rabinowitz, D. L. 137 Radar asteroids, discovery 92 observations of Mercury 66 Venus mapped 72, 74-5 Radiation 40 after Big Bang 206 background 20, 206 from pulsars 183 Radio astronomy 22-3, 196, 202

Cambridge catalogue 202 interstellar communication 208 mass transfer 178 Project Ozma 208 quasars, discovery 202 Very Large Array telescope 196 Radio emissions Algol 241 Antares supergiant 238 Cassiopeia A 183 Centaurus A 256 galaxies 196, 201, 229, 246 M77 (Seyfert spiral galaxy) 246, 247 neutral hydrogen 196 Quasars 202 Quasi-Stellar Radio Sources (QSOs) 202 Saturn 108-9 supernovae 179, 182-3, 222 Virgo A (3C-274; M87) 229 waves 20,40 Ranger space probe 50 Rasalgethi (supergiant star) 234, 236 Ray-centres 44, 45, 54, 65 Red dwarf star 173, 177 Red giant star 175, 177 Red supergiant star 177, 238 Regor (Wolf-Rayet double star) 254 Regulus (white star) 155, 226

Reticulum (constellation) 260 Retrograde motion asteroids 132 Neptune satellites 132 Venus 70 Rhea (satellite of Saturn) 113, 116, 117, 119 Riccioli (astronomer) 44 Rigel Kent (Rigel Kentaurus) see Alpha Centauri Rigel (type B8 star) 166, 170, 248 HR Diagram 173 Right ascension 168 Ring Nebula see M57 Ritchey, G. W. 141 Roche limit 110 Rockets 22-3 M-3SII-6 162 compound launchers 22 liquid fuel 22 principle of reaction 22, 23 progress 23 V2 22, 23 Röntgen satellite (ROSAT) 24 Rosette Nebula 249 Rosse, Earl of 15, 188, 194, 200, 219 Rowan-Robinson, Michael 201 Royal Society of London 14 Royer (astronomer) 213 RR Lyrae type stars 173, 178, 179,219 RR Pictoris (nova) 255 RR Telescopii (variable star) 256 Russell, Henry Norris 172 S/2002 N1, N2 and N3 (satellites

S

of Neptune) 132 S Andromedae (supernova of 1885) 183, 199, 240 S Monocerotis (star group) 249 Sagan, Carl 88 Sagitta (constellation) 234 Sagittarius (constellation) 166, 196,238-9 Sagittarius A* 196, 197 Saiph (star) 248 Saltation 76 Satellites see under individual planets Satellites, artificial South Atlantic Anomaly 41 orbits 24 photographing 170 Chandra 25 Explorer 1 41 IRAS (Infra-Red Astronomical Satellite) 197, 208, 232, 245, 246 ROSAT (Röntgen satellite) 24 Sputnik 1 20 TRACE 163 Yohkoh X-ray 162 Saturn 33, 34, 108-15, 229 belts 108 colour 108, 114 comets, Saturn's effect on 108 density 108 from Earth 108 gravitational pull 108 jet-streams 114 Jupiter compared 108, 114 and Jupiter's magnetosphere 98 magnetosphere 108 meteors, Saturn's effect on 146 missions to 25, 108, 112, 114-5 nomenclature 108 occulation of the Moon 63 orbit 108 110

planetary data listed 35, 109 polar regions 114, 115 radiation 108, 109 radio pulse 108-9 ring system 110, 113 aspects from Earth 110 Cassini Division 109, 110, 111.112 composition 110, 112 data listed 111 distances listed 111 edgewise presentation intervals 110 Encke Division 109, 111, 112.116 magnetic effects 112 orbital speeds 112 origin of 113 particle size 112 periods listed 111 spokes' 112 temperature 112 A 108, 109, 112 B 108, 109, 112, 113 C (Crêpe or Dusky Ring) 110, 111, 112 D 111, 112 E 111, 113 F 'Braided' 111, 112, 113 G 113 satellites 116-21 data listed 111, 116 features listed 118-9 gravitational effects 112 maps 118-9 orbits shown 116 rotation 119 telescopic observation 117 Atlas 112 Calypso 117 Dione 116, 117, 118, 119 Enceladus 111, 113, 116, 118 Epimetheus 116 Hyperion 116, 117, 119 Iapetus 116, 117, 119 Janus 116 Mimas 110, 111, 116, 118 Pan 112, 116 Pandora 112, 113, 116 Phoebe 116, 117, 119 Prometheus 112, 113, 116 Rhea 113, 116, 117, 119 Telesto 117 Tethys 111, 116, 117, 118 Themis 117 Titan 42, 108, 114, 116, 120-1 spots 114, 115 Anne's Spot 114 time interval between 114 structure 108 surface 108, 114 temperature 114 visual identification 264 Saturn Nebula 245 Scattered Disk objects 137 Schiaparelli, G. V. 68, 76 Schmidt, Maarten 202 Schmitt, Dr Harrison 50 Schröter, Johann Hieronymus 90 Schwarzschild radius 184 Scorpius (constellation) 217, 238 Sculptor (constellation) 31, 259 Scutum (constellation) 234 Secchi, Angelo 228 Sedna 34 Seismic waves 38, 39 Serpens (constellation) 174,237 Setebos (satellite of Uranus) 126, 127 Seven Sisters see M45

periods of rotation 108, 114

Sextans (constellation) 227 Seyfert, Carl 201 Shapley, Harlow 187, 194 Shaula (star) 238 Shepard, Commander Alan 26, 50 Shoemaker, Eugene 92, 100 Shoemaker, Carolyn 100 Shooting stars 34, 146-7 Sigma Octantis (star) 168 Sirius (star) 12, 108, 166, 167, 168, 170, 172, 175, 215, 216, 217,248 brightness 167 HR Diagram 173 magnitude 167 nomenclature 166 Sky maps 166 Skylab space station 28, 162 Slayton, Deke 26 Smette, Alain 137 Smyth, Admiral 255 Sojourner rover 88 Solar and Heliospheric Observatory 162 Solar Maximum Mission (SMM) 162 Solar spectrum 158-9 Solar System 34-7, 195 age 34 boundaries 137 divisions 34 extent 34 relative speed of planets 196 Solar wind 162 effect on comets 138 and Jupiter 99 and Mercury 64 'Sols' 76 Solstice 37 Southern Cross see Crux Australis Space exploration 17, 23 Apollo see Apollo space missions benefits from 40 early ideas for 22 failures 26,81 future 25 manned missions 26-7 deaths 26 first 26 Moon landing 27 most dangerous mission 30 Mercury see Mercury programme search for life 86-7 Soviet Union 26, 78, 81 Space Shuttle see Space Shuttle space stations 28-29 on Martian satellite 81 Mir 23, 28-9 Skylab 28, 162 space walks 27 Vostok see Vostok programme see also Space probes Space probes escape velocity 24 future 25 gravity-assist technique 25, 64,164 interplanetary 24 missions to Saturn 108, 114-5 to asteroid Eros 90 to Moon 24, 43, 48, 50, 57 Cassini 32-3, 95, 97, 113, 114-5, 120-1 Deep Space 1 25, 145 Friendship 7 26–27 Galileo 51, 90, 98, 99, 100, 101.102.104-5 Giotto 25, 140, 141 Huygens 120-1

Lunik (Lunar) 24, 43, 48, 50 Lunokhod 1 57 Magellan 72-5 Mariner see Mariner probes Mars Express 89 Mars Global Surveyor 85,88 Mars Observer 81 Mars Odyssev 87 Mars Pathfinder 84, 88 Microwave Anisotropic Probe 207 NEAR 90, 92, 93 Orbiter 24, 50 Phobos probes 80-1 Pioneer see Pioneer probes Ranger 50 Solar and Heliospheric Observatory 162 Solar Maximum Mission (SMM) 162 Stardust 145 Surveyor 50 to Halley's Comet 25 to Mars 81, 86-9 to outer planets 25 to Sun 162 to Venus 70, 71, 72-5 Ulysses 23, 98, 103 Venera 70,71 Viking see Viking probes Voyager see Voyager probes see also Satellites, artificial Space Shuttle 26, 28 Atlantis 74 Challenger 26 Columbia 26 Discovery 25, 26, 30 Endeavour 11, 30 Spectroheliograph 159 Spectroscope 158, 172 Spectroscopic binary stars 177, 238 Spectroscopy 20, 158, 172, 177, 188 Ångström 20 asteroids 90 Fraunhofer lines 158-9, 171 Hertzsprung-Russell (HR) Diagrams 172, 173 Jupiter 94 Main Sequence 172, 174, 175, 178, 179, 189 nebulae 188, 221 Newton 158 novae 181 Pluto 134 Secchi 228 stars 172, 173, 177, 225, 228 T Coronae 225 Titan 120 to find age of universe 204 to find galactic velocity 202, 204 to find star distance 170, 202 Spectrum electromagnetic 162 emission 159 Fraunhofer lines 158-9, 171 solar 158-9 stellar 172, 173 Spica (star) 217, 228 Spirit and Opportunity rovers 89 Spörer, F. W. 157 Spry, Reg 269 Sputnik 1 20 SS Cygni (cataclysmic variable star) 179 'Standard candles' 178 Star of Bethlehem 141 Star catalogues 17th century 166 Baghdad school 12

Index

Bayer 166, 218 Caldwell 186 Cambridge 170, 244, 254, 260 Chinese 12 distance and luminosity values 170 Dreyer 186 Henize 188 Messier 194, 225, 243, 250 New General Catalogue (NGC) 186 Poczobut 236 Ptolemy 166, 223 radial velocities 170 of radio sources 202 Tycho Brahe 13 Star classification distance and luminosity 172 Harvard system 172 magnitude, classes of 166-7 spectral types 172 types 172 Star maps 210-261 Hevelius 219 Lacaille 260, 261 Stars A-type 176 accretion disk 180 approaching Earth 171 B-type 256 Bible, mentioned in 250 binary 171, 180, 234, 236 Alpha Centauri 167, 177, 182, 216, 217, 256 Arich (Porrima; Postvarta) 228 Capella 172, 173, 214-5, 252 Castor and Pollux (Heavenly Twins) 177, 251 eclipsing see below eclipsing binary Plaskett's Star 172 black dwarf 175 blue stragglers 187, 258 brightness 167 cepheids see Cepheids circumpolar 169 clusters see Stellar clusters colour 167, 218 declination 214-5 density 175 diameter, measurement 172 dissolving 207 distance from Earth 170, 178 measurement 170 double 167, 176-7, 218, 254 changing appearance 177 data listed 177 distance apart 176-7 formation 177 frequency 176 movement 176 position angle (PA) 177 spectral lines 177 see also binary above: eclipsing binary below eclipsing binary 180, 223, 228, 258 Algol 178, 241 Auriga 252 B Lyrae 232 Delta Librae 178 Mintaka 248 R Arae 256 UW Canis Majoris 248 Zeta Aurigae 178 Zeta Phoenicis 258 egg-shaped 178, 234 exploding 181 extinction 248

faintest visible 166-7 Gamma Cassiopeia variables 222 giant 172, 173 Hertzsprung–Russell (HR) Diagrams 172 images from the past 167 interstellar travel 208 K-type 176 Diphda 246 'late' and 'early' 172 L-type (brown dwarf) 172 M-type see red dwarf below M-type giant 258 magnitude 167, 242 mass and size 167, 172, 223 mass transfer 178 most powerful 172, 179 movement 167 and navigation 220 nearest 34, 167 neutron stars see Pulsars nomenclature 166, 259 non-circumpolar 169 novae see Novae nuclear reactions 180 number 166, 208 occulted by Moon 226. See also Occultation optical pair 244 period-luminosity relationship 258 planet-forming matter 245, 254 - 5planetary systems 259, 261 proper motions 170-1 pulsars see Pulsars red dwarf 173, 177 red giant 175, 177 'runaway' 252 seasonal maps north 214-5 seasonal maps south 216-75 spectra 173, 177, 218, 258 spectroscopic binary 177, 238 spectroscopy 172-3, 177, 225.228 SS Cygni type 251 stellar evolution 230, 241 death 182-3 origin 189, 207, 250 theories 173, 174 subdwarf 173 subgiant 173 supergiant 172, 173, 177, 184, 222,238 Antares 177, 217, 238 Arneb 249 Betelgeux see Betelgeux Deneb 189, 217, 232 Jewel Box 167, 186, 257 Rasalgethi 234, 236 supernovae see Supernovae surface details detected 172, 248 symbiotic 244 T Tauri stage 175 targets for SETI listed 209 temperature 167, 172 trails 169, 265 twinkling 248 variable see Variable stars W and O type 173 W Virginis type 228, 259 white dwarf 155, 172, 173, 175, 179, 180, 243 Wolf-Rayet type 172 Acamar 260 Achernae 260 Acrux 169 Adhara 248 Agena 256

table 242

Albireo (Beta Cygni) 177 Alcor 176, 218 Alcyone 250 Almaak (Gamma Andromedae) 176.240 Alnair 258 Alpha Capricorni 176 Alpha Centauri 167, 177 Alphard (Solitary One) 230 Alpheratz 240, 242 Altair 217, 234 Aludra 248 Ankaa 258 Arcturus 169, 217, 224 Barnard's Star 170, 171, 236 Becklin-Neugebauer Object (BN) 189 Bellatrix 248 Bellissima 228 Beta Centauri 167, 216, 217 Beta Lyrae 178 Beta Pictoris 208 Betelgeux see Betelgeux Blaze Star (T Coronae) 181, 225,236 Canopus 108, 166, 167, 169, 215, 216, 217, 254 Dubhe 166, 218 Fomalhaut 208, 215, 245 Gamma Crucis 167 Hadar 256 Kappa Crucis 242 Kappa Pavonis 259 Kursa 246 Lambda Tauri 178 Lesath 238 Ludwig's 218 Main Sequence 172, 173, 174, 175, 178, 179, 189, 216 Miaplacidus 254 Mirach 240 Mizar 176, 218 Octantis (South Polar Star) 261 Plaskett's Star 172 Polaris 36, 63, 168, 220 Procyon 248 Proxima Centauri 170, 177, 256 R Leporus (Crimson Star) 249 Regor 254 Regulus 167, 226 Rigel 166, 170, 248 Saiph 248 Shaula 238 Sigma Octantis 168 Sirius see Sirius 61 Cygni 170, 178 Spica 217, 228 T Coronae 181, 225, 236 T-type (brown dwarf) 172 Van Maanen's Star (Wolf 28) 243 Vega 168, 208, 215, 232 Wezea 248 Zaurak 246 Zeta Herculis 177 Zubenelchemale (Northern Claw) 229 Zubenelgenubi (Southern Claw) 229 'Steady-state' theory 206 Stellar clusters 167, 175, 186-7 globular 196, 199, 219, 230, 234, 235, 237, 239, 244, 249 discovery 239 M13 235, 237 M22 239 M68 230 M79 249 M92 235 NGC104 (47 Tucanae) 258 NGC362 258-9

NGC2419 253 NGC6025 256 NGC6352 256 NGC6397 256 NGC6752 259 ω Centauri 256 IC2602 254 Jewel Box 167, 186, 257 listed 186 NGC2516 254 nomenclature 186 open 238, 248, 251, 252 Hyades 186, 187, 250 M35 251, 252 M41 248 NGC2244 249 NGC2391 254 NGC6067 256 NGC6087 256 Pleiades (Seven Sisters) 186-7, 215, 250 Praesepe 186 types 186 Stellar parallax 220 Stephano (satellite of Uranus) 126, 127 Stonehenge 13 Stromatolites 37 'Sulci' 107 Sun 152-63 X-Ray image 162 absolute magnitude 170 apparent movement 168 auroral ovals on Earth 41 and comets 34, 137 composition 154 corona 161, 162 coronal mass ejection 162 data listed 154 and Earth's axis 168 and Earth's tides 43 eclipses 160-1 diamond-ring effect 161 ecliptic 168 energy source 154, 155 evolution 155, 175, 185 faculae 154 final state 185 flares 162 flocculi 161 granules 157 gravitation 160 HR Diagram 173 Jupiter compared 94 Kitt Peak Solar Telescope 159 magnetic field 157 magnetic phenomena 162 magnitude 167 Maunder Minimum 156, 157 movement through galaxy 196 nearest star 34, 137 neutrino emissions 155 observing 154, 155, 159 origins 155 photographing 161 photosphere structure 157 position in galaxy 154-5, 196 prominences 160-1, 162-3 ratio of elements 158-9 similar star 246 size 167 solar cycle 156-7 Solar and Heliospheric Observatory 162 Solar Maximum Mission (SMM) 162 solar probes 162 solar spectrum 158-9 solar wind 162 spectral classification 172, 173 spicules 162 surface 156-7

T Tauri stage 175 zone layers 154 Sunspots 36, 153, 156-7 and Aurora Borealis 162-3 cause 157 cycle 156-7 faculae 157 maxima 156 minima 157 penumbra 153, 156 size 156 temperature 156 umbra 153, 156 Wilson Effect 157 Supergiants see Stars Super-kamiokande 155 Supernovae 179, 182-3, 199 of 1006 183, 257 of 1054 182, 183, 250 of 1562 (Tycho's Star) 183 of 1604 183 of 1885 (S Andromedae) 183, 199,240 of 1987 183, 260 amateur discovery 256 brightest seen 183 Chandrasekhar limit 182 classes 182 evolution 182 formation 175 frequency 183 future 254 galactic 236 gravity 183 layers 182 luminosity 182 mass 183 observation 201 outburst 175 radio radiation 182, 183 Vela remnant 184 Surveyor probe 50 Swift Jonathan 80 SX Phoenicis (variable star) 258 Sycorax (satellite of Uranus) 126, 127

Synodic period 63

Т T Coronae (Blaze Star) 181, 225,236 Tadpole Galaxy 9 Tarantula (nebula) 193, 199 Taurus (constellation) 250-1 Taygete (satellite of Jupiter) 103 Tektites 148, 149 Telescopes 14-15 X-ray 24 'active optics' 18 altazimuth mounting 14, 18 Charge-Coupled Device (CCD) 18 choosing 264, 266-7 compound Schmidt-Cassegrain 266-7 Dobsonian 267 earliest 13, 14 electromagnetic spectrum 20 equatorial mounting 14, 15, 19 evepieces 266 faintest object ever seen 184 first astronomical 102 first observation of Jupiter 96 home observatories 268-9 infra-red 18 IRAS (Infra-red Astronomical Satellite) 197, 208, 232, 245, 246 United Kingdom Infra-Red Telescope (UKIRT) 18, 21 James Clerk Maxwell

Telescope (JCMT) 21 Kitt Peak Solar 159 largest British 17 largest listed 19 made by Galileo 14 made by Herschel 15,90 made by Newton 14-15 Mars from moderate-sized 76 mechanically driven 15 mounting for 268 nebulae observed through 221 New Technology Telescope (NTT) 18, 137 photography 15 Pluto from moderate-sized 135 radio 20, 21, 202, 206 Arecibo 20 Green Bank, West Virginia 208 Lovell 20, 21 MERLIN (Multi-Element Radio Link Interferometer Network) 21 VLA (Very Large Array) 21,196 reflector 30-centimetre (12-inch) 82, 117 Anglo-Australian (AAT) 16 Antarctic Submillimetre Telescope 17,20 Antu 17, 19, 190-1 Cassegrain 268 Danish 154-cm (60-inch) 141 first 14 Fraunhofer 15 Gemini North 16 Hale (Palomar) 17, 18, 174, 194 202 Herschel 15 Hooker 16 Hubble Space Telescope see Hubble Space Telescope Isaac Newton, La Palma 16 James Webb Space Telescope 30 Keck Telescope 18, 19 Kueyen 17, 19, 190-1 McMath-Pierce Solar Facility 17 Melipal 17, 19, 190-1 mirror size 15, 16 Mount Wilson 15, 141, 194, 195 Newtonian 266-9 Newton's first 14-15 Palomar 60-inch (152-cm) 123 principle explained 14-15 Rosse 15, 188, 194, 200 Swedish Solar Telescope, La Palma 153, 158 United Kingdom Infra-Red Telescope (UKIRT) 18,21 Very Large Telescope (VLT) 17, 19, 122, 190–1, 193, 196, 197 William Herschel 16, 17 Yepun 17, 19, 190–1 refractor 157, 266 7.5-centimetre (3-inch) 117 false colour 14 Lick 103 Lowell 76, 109 Meudon 77 principle explained 14

Transits 62 240 U resolution of 7.6 centimetres 187 (3 inches) 218 Washington 80 Yerkes Observatory 15, 18 resolution 19, 21, 30, 172, 187, 195, 218, 258

Schmidt 18, 184 siting 198, 260 small 110, 176 spectroscope see Spectroscope; Spectroscopy star magnitudes visible 167 Sydney University Stellar Interferometer (SUSI) 172 test objects 236, 239, 244 types 266-7 United Kingdom Schmidt (UKS) 18, 19 wide-field 24,237 Wide Field and Planetary Camera 30, 109, 179 Wide Field Planetary Camera 2 (WFPC-2) 31, 125, 131, 185.205 Telescopium (constellation) 166.256-7 Telesto (satellite of Saturn) 117 Television 48 Tereshkova, Valentina 26 Tesserae ('parquet terrain') 72, 74 Tethys (satellite of Saturn) 111, 116, 117, 118 Thales of Miletus 12, 160 Themis (satellite of Saturn) 117 Themisto (satellite of Jupiter) 103 Thuban (star) 36, 168, 169 Thulis 139 Titan (satellite of Saturn) 42, 108, 114, 116, 120-1 atmosphere 120-1 Cassini mission 120-1 discovery 120 possibility of life on 120 spectroscopic study 120 structure 120 surface 120-1 Titania (satellite of Uranus) 126, 127, 128-9 Toliman see Alpha Centauri Tomasko, Martin 120 Tombaugh, Clyde 134 Toutatis (asteroid) 92,93 Transient Lunar Phenomena (TLP) 45 Trans-Neptunian object 137 28978 Ixion 137 50000 Quaoar 34, 137 20000 Varuna 137 Triangulum (constellation) 166, Triangulum Australe (constellation) 256 Triangulum Spiral see M33 Trifid Nebula 239 Triton (satellite of Neptune) 132-3, 134 Trojans (asteroids) 92-3, 117 Tsiolkovskii, Konstantin Eduardovich 22,23 Tucana (constellation) 258-9 Tycho Brahe 13, 183, 221, 225 Tychonic theory 13

U Geminorum (prototype dwarf nova) 251 Ultraviolet 188 Faint Object Camera (FOC) from globular clusters 187 Röntgen satellite (ROSAT) 24 Ulugh Beigh 12 Ulysses probe 23, 98, 103, 162 Umbriel (satellite of Uranus)

126, 127, 128-9 United Kingdom Infra-Red Telescope (UKIRT) 18,21 Universe acceleration 207 age 175,204 'Big Bang' 206–7 'Big Crunch' 207 earliest moments 206 Earth's relation to 195 formation of matter 206 future 207 history 204 life in 208–9 missing mass 207 origin 206-7 size 204 'steady-state' theory 206 time scales 195 Upsilon Andromedae 208, 238 Uranus 34, 122-9 air currents 124 atmosphere 122 aurorae 124 axial inclination 122 brightness 63 colour 122, 124 core 122 discovery 122 magnetic field and axis 124 missions to 25, 112, 114, 124-5 and Neptune 122, 131 orbit 122 planetary data listed 35, 123 possible massive impact on 122 radio waves 124 ring system 110, 122-3, 124, 125 colour 124 data listed 125 discovery 122 Epsilon 124 Saturn's compared 124 satellites 124, 126-9 collisions 127 coronae 127, 128 data listed 126 discovery 124, 126 maps 128-9 named 122 nomenclature 127 Ariel 126, 127, 128 Miranda 126, 127, 128 Oberon 126, 127, 128-9 shepherd 124 Titania 126, 127, 128–9 Umbriel 126, 127, 128-9 Ursa Major (constellation) 166, 169, 171, 204, 215, 217, 218-9 effect of proper motion 171 nomenclature 166 star distances from Earth 171 Ursa Major (star) 169 Ursa Minor (constellation) 36, 168.220 - 1UW Canis Majoris (eclipsing binary) 248

V354 Cephei 172 Van Allen zones 98 Van Maanen's Star (Wolf 28) 243 Vandenburg Air Force Base, California 137 Vanderriest, Christian 137 Variable stars 178-9, 225, 232 basic classification listed 179 cataclysmic 179 Cepheids see Cepheids

discovery 234 eclipsing binaries 178, 180, 223 228 eruptive 179 Gamma Cassiopeia variables 222 Mira Ceti long-period variable type 178, 179 Mira Ceti 246, 247 R Carinae 254 R Centauri 256 R Horologii 260 and novae 180 pulsating 178, 179 RR Lyrae type 173, 178, 179, 219 RV Tauri type 178, 179 semi-regular 179 SS Cygni 179 SX Phoenicis 258 T Tauri type 179, 189 U Geminorum type 251 variable spectrum 258 W Virginis type 178, 228 Epsilon Aurigae 178 Eta Carinae 172, 179 R Coronae Australis 239 R Coronae Borealis 179, 225, 239 R Hydrae 230 R Scuti 234 RR Telescopii 256 Vega (star) 168, 208, 215, 232 Vela (constellation) 254 Venator, Nicolaus 234 Venera probes 70, 71 Venus 34, 70–75 Ashen Light 70 atmosphere 70, 226 brightness 63 clouds 70 exploration 70, 72, 74-5 features listed 73 Halley's Comet 140 Magellan probe 72-5 Mariner 10 probe 64 movements 62 retrograde rotation 70 observation 62, 264 occulation of Regulus 226 planetary data 35,70 possible life on 155 radar mapping 72, 74–5 sulphuric acid 'rain' 70 Sun's effect on 155 surface colour 70 transit dates 62 Venera probes 70, 71 vulcanism 72,74 Vernal Equinox (First Point of Aries) 168 Verne, Jules 22 Very Large Telescope (VLT) 17, 19, 122, 190-1, 193, 196, 197 Vesta (asteroid) 90,91 Viking probes Viking 1 79 Viking 2 78, 79, 86–7 Virgo A (3C-274) 229 Virgo cluster 195, 199, 204, 205 Virgo (constellation) 185, 228, 231 Volans (constellation) 255 Volcanoes see Vulcanism Von Braun Wheel 28 Vostok programme Vostok 1 26 Vostok 6 27

Voyager probes 104, 118, 119, 162 Voyager 1 98, 102, 103, 104, 108.162

Voyager 2 25, 98, 99, 102, 108, 111, 112, 113, 114-5, 117, 120, 122, 123, 124, 125, 126, 127, 128, 130, 131, 132, 162 Vulcanism Earth 38, 39 Io 38, 94, 102–5, 106 Mars 38,78 Mercury 66 Moon 44-5 Venus 38, 72, 74 Vulpecula (constellation) 234 VZ Ceti 246

W

W Centauri (globular cluster) 256 W. M. Keck Foundation 18 Webb, T. W. 229 Wegener, Alfred 38 Wezea (star) 248 Whirlpool Galaxy see M51 Whiston, Rev. William 142 White, Major Edward 27 White dwarf 155, 172, 173, 175, 179, 180, 243 White hole 185 Wickramsinghe, Chandra 142 Wide Field and Planetary Camera 30, 109, 179 Wide Field Planetary Camera 2 (WFPC-2) 31, 125, 131, 185, 205 Wilson, A. 157 Wilson, Robert 206 Wilson Effect 157 Wolf 339 (type M star) 173 Wolf-Rayet star type 172 Wollaston, W. H. 158 Wright, Orville 26-27

X

X-ray astronomy 23 black holes 184 image of Sun 162 pulsar 182 Röntgen satellite (ROSAT) 24 telescopes 24 Virgo (3C-274) 229 Yohkoh satellite 162

Yohkoh X-ray satellite 162 Young, John (astronaut) 50

Ζ

Zaurak (star) 246 Zenithal Hourly Rate (ZHR) 146 Zero gravity 26 Zeta Aurigae (eclipsing binary star) 178 Zeta Herculis 177 Zeta Orionis see Alnitak Zeta Phoenicis (Algol eclipsing binary star) 258 Zodiac 62 Zodiacal light 34, 35, 162 Zubenelchemale (Northern Claw) star 229 Zubenelgenubi (Southern Claw) star 229 ZZ Carinae (Cepheid star) 254

Acknowledgements

Many people have helped in the preparation of this book. My special thanks go to Professor Sir Arnold Wolfendale for providing a Foreword, and to Paul Doherty for his excellent artwork. Among those who have provided photographs are Commander Henry Hatfield, Don Trombino, H.J.P. Arnold, Bernard Abrams, John Fletcher, and the Honourable Adrian Berry. Finally, I am most grateful to Robin Rees, of Messrs Philip's, for all his help and encouragement.

Photographic Credits

Where one of a number of photographs appears over two pages, it is credited on the first page only.

Abbreviati	ions used are:						
t top; c centre; b bottom; l left; r right							
AU	Associated Universities, Inc.						
AURA	Association of Universities for Research						
	in Astronomy, Inc.						
Caltech	California Institute of Technology						
DLR	Deutschen Zentrum für Luft- und						
	Raumfahrt						
ESA	European Space Agency						
ESO	European Southern Observatory						
GSFC	Goddard Space Flight Center						
JHU	Johns Hopkins University						
JPL	Jet Propulsion Laboratory						
JSC	Johnson Space Center						
MIT	Massachusetts Institute of Technology						
NASA	National Aeronautics and Space						
	Administration						
NSO	National Solar Observatory						
NOAO	National Optical Astronomy Observatory						
NRAO	National Radio Astronomy Observatory						
NSF	National Science Foundation						
PM	Patrick Moore Collection						
SOHO	Solar and Heliospheric Observatory.						
	SOHO is a project of international						
	cooperation between ESA and NASA						
SSI	Space Science Institute						
STScl	Space Telescope Science Institute						
SwRI	Southwest Research Institute, Boulder,						
	Colorado						
TRACE	Transition Region and Coronal Explorer,						
	Lockheed Martin Solar and Astrophysics						
	Laboratories						
USGS	US Geological Survey						

Front endpaper V838 Monocerotis NASA and The Hubble Heritage Team (AURA/STScI); 1 Gemini Observatory/Travis Rector, University of Alaska Anchorage; **2** NASA, N. Benitez (JHU), T. Broadhurst (The Hebrew University), H. Ford (JHU), M. Clampin (STScl), G. Hartig (STScl), G. Illingworth (UCO/Lick Observatory), the ACS Science Team and ESA; 6 Todd Boroson/NOAO/AURA/NSF; 8 ESO; 10-11 NASA; 12t Detlev Van Ravenswaay/Science Photo Library, 12c Science Photo Library, 12bl Dr Jeremy Burgess/Science Photo Library, **12**bc PM; **13** PM; **15** PM; **16**t Richard Wainscoat/Gemini Observatory/AURA/NSF, **16**b Nik Szymanek, **16**r NOAO/AURA/NSF; 17 Center for Astrophysical Research in Antarctica, 17b PM; 18l PM, 18r ESO; 19 ESO; 20tl Center for Astrophysical Research in Antarctica, **20**tr Image courtesy of the U.K. Infrared Telescope, Mauna Kea Observatory, Hawaii, **20**bl Ian Morison, Jodrell Bank Observatory, 20br courtesy of the NAIC – Arecibo Observatory, 26br collect the NSF; 21t NRAO/AU/NSF; 22tl PM, 22cl NASA, 22bl PM, 22r PM; 23tr NASA, 23b PM; 24tl Novosti, 24cl NASA, 24bl NASA, 24r NASA; 25cr PM; 25br NASA; 26tl NASA, 26bl Novosti, 26c NASA; 27 (from top to bottom) PM, NASA/Woodmansterne, PHOTRI/ZEFA, NASA/PM; 28tl NASA, 28tr STS-89 crew/NASA, 28b NASA; 29t NASA, 29b NASA; 30t NASA, 30bl Hubble Heritage Team (AURA/STScI/NASA), 30br NASA, Holland Ford (JHU), the ACS Science Team and

ESA; **31**tl Hubble Heritage Team (AURA/STScI/NASA), **31**tr C. Struck, P. Appleton (Iowa State University), K. Borne (Hughes STX Corp.), R. Lucas (STScI)/NASA, **31**br NASA; **32** NASA/JPL/SSI; **34–5** MERCURY NASA/JPL, VENUS NASA/JPL/USGS, JUPITER NASA/JPL/University of Arizona, SATURN NASA/Hubble Heritage Team (STScI/AURA)/R.G. French (Wellesley College)/J. Cuzzi and J. Lissauer (NASA/Ames Research Center)/L. Dones (SwRI), URANUS JPL/Caltech,

NEPTUNE NASA/JPL, PLUTO SwRI/Lowell Observatory/STScI/NASA; **36** NASA; **37**t F. Damm/ZEFA, **37**b PM; **40** Dominic Cantin; **41** A. Watson/PM; **42** Eckhard Slawik/Science Photo Library; **43** Akira Fujii/David Malin Images; **44** H.R. Hatfield; 45 PM; 46-7 PM; 48 NASA; 49 NASA/NSSDC; 50 NASA/JSC; 51 NASA/JSC; 52t PM, **52**b US Naval Research Laboratory; **53**t NASA/JPL/USGS, **53**bl NASA/JPL/USGS, **53**r NASA/GSFC, 53br NASA/GSFC; 63 PM; 64 NASA; 65 NASA/JPL; 66 NASA/GSFC; 67 NASA/JPL; 70b Damian Peach/Galaxy; 71t NASA/JPL, 71b Novosti; 72–3 NASA/JPL/USGS; 74I NASA, 74r NASA/JPL; 75 NASA/JPL; 76 Charles Capen (Lowell Observatory, Arizona); 77 PM; 78 NASA/JPL; 79 NASA/JPL; 80-1 NASA/JPL; 84t and 84br Steve Lee (University of Colorado), Phil James (University of Toledo) and Mike Wolff (University of Toledo), and NASA, **84** NASA and the Hubble Heritage Team (STScl/AURA) Acknowledgment: J. Bell (Cornell U.), P. James (U. Toledo), M. Wolff (SSI), A. Lubenow (STScI), J. Neubert (MIT/Cornell); 85tl NASAJPL/MSSS, 85tr NASA, 85bl NASA/JPL/MSSS, 85br NASA/JPL; 86 NASA/JPL; 87tl NASA/JPL/MSSS, 87tr NASA, 87b NASA/JPL/USGS; **88** NASA/JPL; **89**tr Mars Exploration Rover Mission/JPL/NASA, **89**tl ESA/DLR/FU Berlin (G. Neukum), **89**c ESA/DLR/FU Berlin (G. Neukum), **89**b NASA/JPL/Cornell; **90**t NASA/JPL, **90**I PM, **90**r NASA; **91**t B. Zellner/NASA, **91**bl NASA, **91**br B. Zellner, A. Sorrs, HSTI/NASA; **93**t PM, **93**c EROS NASA/JHU Applied Physics Laboratory, TOUTATIS NASA/NSSDC, **93**b ESO; **94**tl NASA/JPL/CICLOPS/University of Arizona, 94bl Damian Peach, **94**br PM; **95** NASA/JPL/CICLOPS/University of Arizona; **97** NASA/JPL/CICLOPS/University of Arizona; **97** NASA/JPL/CICLOPS/University of Arizona; **98–9** NASA/JPL; **100** HST Comet Team/NASA; **101**tl, tr, cl, b Dr H. Weaver & T. Ed Smith (STScl)/NASA **101**cr PM; **102**t NASA/JPL, IO NASA/JPL, EUROPA NASA/JPL/DLR, GANYMEDE NASA/JPL, CALLISTO NASA/JPL/DLR; **103** NASA/JPL; **104–5** NASA/JPL; 109t Charles Capen (Lowell Observatory, Arizona), 109b NASA/Hubble Heritage Team (STScl/AURA)/R.G. French (Wellesley College)/J. Cuzzi and J. Lissauer (NASA/Ames Research Center)/L. Dones (SwRI); **110** NASA and The Hubble Heritage Team (STScI/AURA) Acknowledgment: R.G. French (Wellesley College), J. Cuzzi (NASA/Ames), L. Dones (SwRI), and J. Lissauer (NASA/Ames), **110**r NASA/JPL; **111** Damian Peach; **112** NASA/JPL; **113**b NASA/JPL, 113t NASA/JPL/SSI; 114t NASA/JPL/SSI, 114b NASA/JPL; 115 NASA/JPL/SSI; 116 MIMA NASA/JPL/SSI, ENCELADUS NASA/JPL; **117** TETHYS NASA/JPL, DIONE NASA/JPL/SSI, RHEA NASA/JPL/SSI, HYPERION NASA/JPL, IAPETUS NASA/JPL/SSI, PHOEBE NASA/JPL/SSI; 120 ESA/NASA/University of Arizona, **120**r NASA/JPL/SSI; **121**tl ESA/NASA/JPL/University of Arizona, **121**tr NASA/JPL, **121**bl NASA/JPL/SSI, 121br NASA/JPL; 122 ESO; 123I PM, 123r Kenneth Seidelmann, US Naval Observatory/NASA; 124 NASA/JPL; 125t NASA/JPL/Caltech, 125b Erich Karkoschka (University of Arizona), and NASA; **126**t NASA/JPL, **126**bl NASA/JPL, **126**r NASA/JPL/Caltech; 127 NASA/JPL; 130 NASA/JPL; 131t L. Sromovsky (University of Wisconsin-Madison/NASA, 131b NASA/JPL; 132–3 NASA/JPL; 134 PM; 135t PM, 135c PM, 135b NASA; 136 A. Stern (SwRI), M. Buie (Lowell Observatory)/ESA/NASA; 137t Chad Trujillo & Michael Brown (Caltech), **137**1 (3) A. Smette, C. Vanderriest (La Silla), ESO, **137**br D. L. Rabinowitz (Kitt Peak National Observatory, Arizona); **138**I Akira Fujii/David Malin Images, **138**r Gordon Rogers; **139** NASA/JPL/Caltech; 140t Peter Carrington/PM, 140c (6) Mount Wilson and Las Campanas Observatories of the Carnegie Institution of Washington, **140**I ESA, **140**r Mount Wilson and Las Campanas Observatories of the Carnegie Institution of Washington; **141** ESA; **142–3** PM; **144** Akira Fujii/David Malin Images; **145**t NASA/JPL-Caltech, **145**c NASA/JPL, **145**I PM, **145**br NASA/JPL; **146** PM; **147**tl John Fletcher, **147**tr PM, **147**c PM, **147**b D.F. Trombino; **148–9** PM; **150**tl D.F. Trombino, 150bl PM, 150r PM; 151t David Parker/SPL, 151r Vic Urban; **152–3** Royal Swedish Academy of Sciences; **155**tl COBE/DIRBE/NASA/GSFC,

155tr PM, 155bl Kamioka Observatory, ICRR (Institute for Cosmic Ray Research) The University of Tokyo, 155br Brookhaven National Laboratory; **156**tr Kitt Peak National Observatory, Arizona, **156**br H.J.P. Arnold; **157**tr (3) Commonwealth Science and Industrial Research Organization, Sydney, Australia; **158**cl Göran Scharmer/Royal Swedish Academy of Sciences, **158**br D.F. Trombino; **159** Bill Livingston/NOAO/AURA/NSF; **161**t Henry Brinton, **161**c PM, **161**bl Akira Fujii/David Malin Images, 161br Bill Livingston/NSO/AURA/NSF; **162** Institute of Space and Astronautical Science, Japan; **163**t TRACE is a mission of the Stanford-Lockheed Institute for Space Research and part of the NASA Small Explorer pro gram, 163bl Courtesy SOHO/EIT Consortium, 163br Dominic Cantin; **164–5** Akira Fujii/David Malin Images; **166–7** PM; **169** PM; **170** PM; **172** PM; **174**b ESO; **177** Hubble Heritage Team (STScI/AURA/NASA); **179** Jon Morse (University of Colorado) and NASA; **180** PM; **181**t F. Paresce, R. Jedrzejewski (STScl), NASA/ESA, **181**c N.A. Sharp/WIYN/NOAO/NSF; **182**b NASA and The Hubble Heritage Team (STScl/AURA), **182**t PM; 183 R.W. Arbour, 183r G. Sonneborn (GSFC)/NASA and J. Pun (NOAO)/SINS Collaboration; **184** © Anglo-Australian Observatory, photograph by David Malin; **185**c NASA/ESA/A.M. Koekemoer (STScl), M. Dickinson (NOAO) and The GOODS Team, 185b Hubble Heritage Team (AURA/STScl/NASA); 186 © Anglo-Australian Observatory/Royal Observatory, Edinburgh, Photograph by David Malin; **187** Rebecca Elson and Richard Swird (Cambridge and NASA); original WFPC2 courtesy of J. Westphal (Caltech); 188t Matt Bobrowsky (Orbital Sciences Corporation) and NASA, **188**bl John Fletcher, **188**br H.R. Hatfield; **189** Gordon Rogers; **190** ESO; **191**tl ESO, **191**tr NOAO/AURA/NSF, **191**b ESO; **191**c ESO; **19** Infrared Processing and Analysis Center, Caltech/JPL. IPAC is NASA's Infrared Astrophysics Data Center; **198** NOAO/AURA/NSF, **198** r ESO; **199** r T.A. Rector (NRAO/AUI/NSF and NOAO/AURA/NSF) and M. Hanna (NOAO/AURA/NSF); 200bl Lick Observatory; 200bc Hale Observatories; 200br Hale Observatories; 201t Hale Observatories (3), 201bl Hale Observatories, 201bc Lick Observatory, 201br Hale Observatories; 202t PM, 202b ESO; 203tr J. Bahcall (Institute for Advanced Study, Princeton)/NASA, 203tl & 203bl J. Bahcall (Institute for Advanced Study, Princeton), M. Disney (University of Wales)/NASA, **203**cr NASA/ESA; **204** R. Williams (STScI), the Hubble Deep Field Team and NASA; **205** R. Windhorst, S. Pascarelle (Arizona State University)/NASA; 206 WMAP Science Team, NASA; 208 Chris Burrows, STScl, ESA, J. Krist (STScl), the WFPC2 IDT team, and NASA; **210–1** The Art Archive / Palazzo Farnese Caprarola / Dagli Orti (A); **219** T.A. Rector and Monica Ramirez/NOAO/AURA/NSF; **221** J.P. Harrington and K.J. Borkowski (University of Maryland), and NASA; **229** ESO; **231** B. Whitmore (STScI)/NASA; **236–7** John Fletcher; **243** Bernard Abrams; 245 Doug Williams, N.A. Sharp/NOAO/AURA/NSF; 247 NOAO/AURA/NSF; 251 Bernard Abrams; 253 T.A. Rector and B.A. Wolpa/NOAO/AURA/NSF; 260 W. Keel/ NOAO/AURA/NSF; 262–3 PM; 264tl PM, 264bl PM, 264r Derek St Romaine; 265 David Cortner/Galaxy, 265r PM; 266 Derek St Romaine; 267tl T.A. Rector, I.P. Dell'Antonio/NOAO/AUFA/NSF, 267tr NASA/JPL/USGS, 267b (3) Derek St Romaine; 268 PM; 269t PM, 269l Curtis MacDonald/Galaxy, 269r Jerry Gunn/Galaxy; Back endpaper Eagle Nebula NASA/ESA/Hubble Heritage Team (STScl/AURA).

Artwork Credits (© Philip's)

Paul Doherty, Raymond Turvey and Julian Baum (174–5)

Mapping Credits (© Philip's) MOON MAPS John Murray

WHOLE SKY MAPS AND SEASONAL CHARTS Wil Tirion STAR MAPS prepared by Paul Doherty and produced by Louise Griffiths